THE OAKLAND RAIDERS



THE TEAM OF THE DECADES

INDEX

All-Time Raider Coaches 257 Last All-Time Raider Drafts 274 Last All-Time Raider Players 260 Lead Attendance Records 206 Lead Branch, Calvin 20 Lead Brown, Willie 13 Long Cable, Tom 9 Long	Sanjay	Records, Individual 172 Records, Individual Postseason 190 Records, Team
All-Time Raider Drafts 274 Last All-Time Raider Players 260 Lead Attendance Records 206 Lead Branch, Calvin 20 Lead Brown, Willie 13 Long Cable, Tom 9 Long	Time by Raiders 169 ders By Years 178 gue vs. All Opponents . 214 gue Game Results 214	Individual Postseason 190 Records, Team 170
All-Time Raider Drafts 274 Last All-Time Raider Players 260 Lead Attendance Records 206 Lead Branch, Calvin 20 Lead Brown, Willie 13 Long Cable, Tom 9 Long	Time by Raiders 169 ders By Years 178 gue vs. All Opponents . 214 gue Game Results 214	Records, Team 170
All-Time Raider Players 260 Lead Attendance Records 206 Lead Branch, Calvin 20 Lead Brown, Willie 13 Long Cable, Tom 9 Long	lers By Years	,
Branch, Calvin 20 Leaç Brown, Willie 13 Lonç Cable, Tom 9 Lonç	gue Game Results 214	Records, Team Postseason. 201
Brown, Willie 13 Long Cable, Tom 9 Long	,	
Cable, Tom	gest Plays vs. Raiders . 176	Rings, World Championship . 8
		Roll, Brad 17
Caracciolo, Pete 27 Mars	gest Plays By Raiders . 176	Romanski, Bob 29
	shall, John 12	Romanski, Richard 29
Clark, Mike 27 Mart	in, H. Rod 26	Rookie, First Yr. Free Agents . 160
Club Directory 3 Man	vin, Mickey 22	Ross, Kevin 17
Coach of the Year 199 McC	loughan, Kent 22	Roster, 2010 164-165
Coia, Angelo 20 Med	ia, Bay Area 297	Rowen, Keith 22
	ia Information 296	Sanders, Eric 30
Corday, Dr. Stephen 25 Mich	alczik, Jim 16	Schedule, 2010 NFL 299-IBC
Cortez, Chris 26 Mon	day Night Record 204	Schedule, 2010 NFL Preseason .298
Crockett, Zack 20 Mor	gan, Chris 16	Schedule, 2010 Raiders 1
Davis, Al 6 Nas	n, Dave 28	Shutout Victories 205
Delaney, Tom 21 Nico	la, Dr. Fred 25	Skipper, Kelly 18
Dickenson, Craig 27 O'Bı	ien, Dr. Michael 25	Single Game Bests, 2009 . 168
Draftees 2010 Bios 151 Opp	onents By Series 228	Spanish/Navajo Radio 291
Draft List, 2010 151 Otte	n, Jim 28	Statistics, 2009 Raiders . 166-167
Fassel, John14 Otte	n, John 29	Strudwick, Dr. Warren 24
Greatness of the Raiders 4 Ove	time Game Results 205	Super Bowl Records 200
Hackett, Paul 15 Post	season Game Results. 200	Team Won-Lost Records 171
Hall of Fame Raiders 188 Pres	eason Game Results . 209	Thomas, William 23
Haluchak, Mike 14 Pres	eason vs.	Ticket Information 295
Henry, Adam	pponents 209	Tollner, Ted
Historical Highlights 280 Pro	Bowl Raiders 198	Training Camp 287
Home Records by Stadium . 207 Raid	ers Business Staff 31	Touchet, Scott 26
Interest Holders 8 Raid	ers.com 293	Trask, Amy
Jackson, Hue 11 Raid	ers Facility2	Veteran Bios 36
Jones, Tom		Washington Lional 10
Kebric, Bruce 21 Raid	er Image, The 294	Washington, Lionel 19
King, Dr. Warren 24 Raid	er Image, The 294 ers Radio Network 290	Waufle, Mike

THE OAKLAND RAIDERS

1220 Harbor Bay Parkway Alameda, CA 94502 PHONE: 510-864-5000 FAX: 510-864-5134

www.raiders.com

PRESEASON Thursday, August 12..... at Dallas Cowboys 6:00 p.m.

Saturday, August 21 at Chicago Bears 5:30 p.m.		
Saturday, August 28 SAN FRANCISCO 49ERS 6:00 p.m.		
Thursday, September 2 . SEATTLE SEAHAWKS7:00 p.m.		
REGULAR SEASON		
Sunday, September 12 at Tennessee Titans 10:00 a.m.		
Sunday, September 19 ST. LOUIS RAMS 1:05 p.m.		
Sunday, September 26 at Arizona Cardinals1:15 p.m.		
Sunday, October 3 HOUSTON TEXANS 1:05 p.m.		
Sunday, October 10 SAN DIEGO CHARGERS 1:15 p.m.		
Sunday, October 17 at San Francisco 49ers 1:05 p.m.		
Sunday, October 24 at Denver Broncos 1:15 p.m.		
Sunday, October 31 SEATTLE SEAHAWKS 1:15 p.m.		
Sunday, November 7 KANSAS CITY CHIEFS1:15 p.m.		
Sunday, November 14 BYE		
Sunday, November 21 at Pittsburgh Steelers 10:00 a.m.		
Sunday, November 28 MIAMI DOLPHINS 1:05 p.m.		
Sunday, December 5 at San Diego Chargers 1:05 p.m.		
Sunday, December 12 at Jacksonville Jaguars 10:00 a.m.		
Sunday, December 19 DENVER BRONCOS 1:15 p.m.		
Sunday, December 26 INDIANAPOLIS COLTS 1:05 p.m.		
Sunday, January 2 at Kansas City Chiefs 10:00 a.m.		
(All starting times are Pacific)		

THE OAKLAND RAIDERS FACILITY

he Oakland Raiders permanent facility sits on approximately 13 acres in the Harbor Bay Business and Research Park in Alameda. The state-of-the-art facility is located just west of the Oakland International Airport, about one mile from the team's former training facility on Doolittle Drive in Oakland and about three miles from the Oakland-Alameda County Coliseum.

The 100,000-square foot facility houses the team's executive and administrative offices as well as coaches offices, player meeting rooms, locker rooms, training facility, television and



radio studios and media center. Three full-sized practice fields are located on the property. The Silver and Black moved football and business operations into the facility in mid-June 1996 and in 1997, major improvements and renovations were made at the facility to suit the team's present needs. In 2002, the Raiders installed FieldTurf, an all-weather, state-of-the-art synthetic turf.

OAKLAND-ALAMEDA COUNTY COLISEUM

akland Raiders home games are played at the Oakland-Alameda County Coliseum in Oakland. The Coliseum opened on Sept. 18, 1966 with the Raiders playing host to the Kansas City Chiefs. The Coliseum, located three miles from Oakland International Airport, was built by the City of Oakland and Alameda County.

The all-time Coliseum record for football attendance is 62,748 fans on Jan. 14, 2001, when the Raiders played host to the Baltimore Ravens in the AFC Championship Game.




The Coliseum underwent a major renovation that began during the Raiders 1995 season. The remodeled Coliseum's capacity is now 63,132, including added suites, club levels, two new club lounges, new locker rooms, remodeled press box, new video scoreboards and additional amenities. The playing surface is natural grass. Nearly 100 million people have passed through the turnstiles of the Coliseum, which rests on 120 acres. Originally known as the Oakland-Alameda County Coliseum, it was re-named Network Associates Coliseum in October 1998, then was re-named McAfee Coliseum in 2005. The Oakland-Alameda County Coliseum reverted to its original name in 2008.

THE OAKLAND RAIDERS DIRECTORY

AL DAVIS	-
AL DAVIS	KRIS BAYLISS Raider Image
COACHING STAFF	JENNIFER BELLOTTI Ticketing
TOM CABLE	JEFF BIRREN
WILLIE BROWN Squad Development	TOM BLANDA Finance/Technology ROSIE BONE Youth Initiatives
JOHN FASSEL Special Teams	
PAUL HACKETT Quarterbacks	MORRIS BRADSHAW Senior Administrator ETHEL BRUAL Ticketing
MIKE HALUCHAK Linebackers	ESTEBAN CARBAJALTicketing
ADAM HENRY Tight Ends	SARAH CATTANEOTicketing
HUE JACKSON Offensive Coordinator	TERESA CETRARO Raider Image
SANJAY LAL Wide Receivers	JAY CHESSTicketing
JOHN MARSHALL Defensive Coordinator	VITTORIO DeBARTOLO Broadcasting
JIM MICHALCZIK Offensive Line	PAUL ENGL
CHRIS MORGAN Assistant Offensive Line	ADAM FELDMANTicketing
BRAD ROLL Strength & Conditioning	SCOTT FINK Business Affairs/Community Initiatives
KEVIN ROSS Defensive Backs	JENNIFER HAMILTONTicketing
KELLY SKIPPER	QIAVA HARPERTicketing
TED TOLLNER Passing Game Coordinator	JOHN HERRERA Senior Executive
LIONEL WASHINGTON Defensive Backs	BENNY HONGTechnology
MIKE WAUFLE Defensive Line	DEWAYNE HOSKIN
	COURTNEY JEFFRIESTicketing
FOOTBALL STAFF	CHRIS KENYONTicketing
WALE ADEFELA Equipment Assistant	ROBERT KINNARDSponsorships
NICK BEACH Football Operations	WILL KISS Public Relations
CALVIN BRANCH Player Personnel	JERRY KNAAK
PETE CARACCIOLO Football Operations	JONATHAN MARTINEZTicketing
MIKE CLARK Defensive Assistant	DONNA MENDOZAAdministration
ANGELO COIA Player Personnel	BRIAN MORAN Raider Image
CHRIS CORTEZ Athletic Trainer	BRANDI MOUNTPremium Seating
ZACK CROCKETT Player Personnel	CHERYL NICHOLS Special Projects
TOM DELANEY Player Personnel	JIM OTTO
CRAIG DICKENSON Special Teams Assistant	PANOS PAPPAS
CHRIS DISANTO Strength & Conditioning Assistant	MATTHEW PASCO
TOM JONES Assistant to Head Coach	VANDANA PATEL
BRAD KAPLAN Player Personnel	CAROLYN PAUL
BRUCE KEBRIC Player Personnel	RICK PELLUMTicketing
JON KINGDON Player Personnel	DEREK PERSON Finance
H. ROD MARTIN Head Athletic Trainer	BRAD PHINNEY
MICKEY MARVIN Player Personnel	LEE PIKE
KENT McCLOUGHAN Player Personnel	ANDREW RENTMEESTERTicketing
DANNY MOLINA Equipment Assistant	RYAN ROBBINS
DAVE NASH Video Director	JEFF ROMANSKI Raider Image
JIM OTTEN	SAMANTHA ROMERO
JOHN OTTEN	MARK SHEARERTicketing
CHRIS PEARSON Strength & Conditioning Assistant	ANDREA STAMPS Premium Seating DANIEL STEINTicketing
BOB ROMANSKI Equipment Manager	MONIKA SWEETWYNE Administration
RICHARD ROMANSKI Assistant Equipment Manager	KARLA TAI
KEITH ROWEN	MIKE TAYLOR
ERIC SANDERS Offensive Assistant	PAUL TAYLOR Raider Image
WILLIAM THOMAS Player Personnel	SHAWN TESTATechnology
SCOTT TOUCHET	JEANETTE THOMPSON
DANE VANDERNAT Player Personnel	MONICA TUCKER
ADMINISTRATIVE STAFF	ELENA VALENZUELAMulti-Cultural Initiatives
AMY TRASK Chief Executive	NATHAN VALERIO
LANGSTON ADAIRTicketing	PAT VALERIO Administration
JOHN ANDREWS Raider Image	DAN VENTRELLE
FARNOUSH ANSARISponsorships	ANDRES VILLALOBOSTicketing
FRANCISCO ASCENCIO Ticketing	ED VILLANUEVA Finance
MARC BADAIN Finance	JENNIFER VU
KRISTI BAILEY Administration	MEKA WHITE Sponsorships
CARSON BARNES Ticketing	CRYSTAL WILLIAMSTicketing
· ·	· · · · · · · · · · · · · · · · · · ·

THE GREATNESS OF THE RAIDERS



he Raiders — who began play in the American Football League in 1960 — enter their 51st year of professional football competition, including the last 40 as a member of the National Football League.

In five memorable decades — the 1960s, '70s, '80s, '90s and the 2000s — the Raiders have been dominant in professional football since Al Davis first pledged in 1963 to build the finest organization in pro sports.

During these Decades of Dominance, the Raiders have won an AFL Championship, four American Football Conference Championships, three World Championships of Professional Football, participated in five Super Bowls, played in 14 Championship Games, won or tied for 17 Division Championships, had 21 playoff seasons, finished 33 seasons at .500 or better and played in 40 postseason games.

Pro Football's Dynamic Organization placed first in the AFC West in 2000, 2001 and 2002 despite playing among the toughest schedules in the NFL in each of those seasons. With their appearance in Super Bowl XXXVII, the Raiders became the only NFL team to have had a season end in the Super Bowl in four different decades.

The Raiders are the only team to have been in Super Bowls in the '60s, the '70s, the '80s and the 2000s and have won the most games of any original AFL franchise.

The Silver and Black are the only AFC team — and one of just two NFL teams (Minnesota) — to have a season that advanced to the conference championship game in each of the last five decades.

The Raiders are one of only two original AFL teams to have captured three World Championships of Professional Football with Super Bowl victories. The Raiders are one of only four AFC teams to have won more than one Super Bowl since 1980.

In road games, the Raiders have the best record in the AFC at 182-188-8. In their five Super Bowl appearances, the Raiders have been led by four different head coaches and started four different quarterbacks.

The Raiders are the last AFC Western Division team to go to the Super Bowl. With four postseason victories, the Raiders are one of only two AFC West teams to win more than one playoff game in the new millennium.

Since 1963, when Al Davis first took over the failing Oakland franchise that had struggled to win only nine of 42 league games in the initial three seasons of the new AFL and pledged to build the finest organization in sports, the Raiders have totally dominated professional football in terms of consistent victory. During those memorable 47 years in Oakland and Los Angeles, the Raiders have won 401 league games, tied 11 and lost only 302.

"Commitment to Excellence" has never been an idle phrase to those who have proudly represented the Raider organization during the '60s, '70s, '80s, '90s and now the new millennium as shown by their domination of pro football.

Seventeen of the great players who proudly wore the Silver and Black, as well as Owner-Leader Al Davis and legendary Head Coach John Madden, have been enshrined in the Professional Football Hall of Fame. The Raiders have also produced five Pro Coaches of the Year.

In addition, 58 Pro Bowl players have made 172 Pro Bowl appearances representing the Silver and Black. In 1970, as the Raiders began their second decade of play, the merger between the AFL and NFL became a reality on the field. In the 1970 through 2009 period of interconference play, the Raiders have compiled a remarkable 88-61-1 record against present National Football Conference rivals.

Another innovation came to professional football in 1970 — "Monday Night Football." The Raiders total domination of this prime-time television series has seen the Silver and Black build an incredible 36-25-1 record in Monday night play. In the 39 years of this series, the Raiders are 15-7-0 in "Monday Night Football" games at home.

For their five decades — the '60s, '70s, '80s, '90s and now the 2000s — the Raiders have had the greatest players, the greatest coaches, the greatest plays and participated in the greatest games in the annals of professional sports.

Challengers to Raider domination of professional football will arise as they have in the '60s, '70s, '80s, '90s and the new millennium. The Raider organization will continue to meet these challenges. The past has been glorious, but THE TRUE GREATNESS OF THE RAID-ERS WILL CONTINUE IN ITS FUTURE.

RAIDERS OWNERS

AL DAVIS OWNER

n unyielding total commitment to excellence has marked the three-time World Champion Raiders monumental rise during the last 47 years to the very top of the professional sports world.

In these memorable 47 years, the Raiders have had 28 winning seasons, including 16 in a row from 1965 through the 1980 World Championship season. In 33 of those seasons, the Raiders earned a record of .500 or better.

Al Davis' six-decade professional football story, from assistant coach of the Chargers, to head coach and general manager of the Raiders, to Commissioner of the American Football League and finally to principal owner and president of the general partner of The Oakland Raiders — is a standard that no one in the history of professional football can match for winning and excellence.

In April 1966, the then 36-year-old Davis, head coach and general manager of the Raiders, became Commissioner of the American Football League. This was a post he accepted reluctantly, for first and foremost, Al Davis was a football coach and knew that assuming the Commissionership would in all probability mean an end to his coaching career.

But AFL owners, in their battle with the rival National Football League, prevailed on Davis to accept the position. He was described by AFL President and Buffalo Bills Owner Ralph Wilson as "a coaching genius and astute administrator."

Just eight weeks later, when pro football's two major leagues put an end to their six-year war, Davis was acclaimed nationally as the driving force who brought the leagues to merge. In 1969, he was once again a prime force in the dramatic realignment of professional football when two, 13-team conferences — the AFC and NFC — were formed for 1970.

As a member of the NFL Management Council's Executive Committee, Davis has been a major factor in achieving collective bargaining agreements with the players.

Al Davis first came to the Raiders in January 1963, dedicated to rescuing the faltering Oakland franchise and building the finest organization in professional sports. Just 33, Davis was the youngest man in pro football to hold the demanding dual positions of head coach and general manager.

But Davis already possessed 14 years coaching experience. He had been tabbed a "young coaching genius" by Sports Illustrated and "the most inventive mind in the country" by Scholastic Coach Magazine.

The Raiders — "picked to finish dead last" — thundered to a 10-4 record and just missed the Division Championship. In 1963, Davis was named Pro Football Coach of the Year.

Perhaps his most singular honor is having made a record nine presentations of inductees to the Pro Football Hall of Fame in Canton, Ohio. The nine great enshrinees to have selected Al Davis to make the presentation speeches on their behalf are Lance Alworth, Jim Otto, George Blanda, Willie Brown, Gene Upshaw, Fred Biletnikoff, Art Shell, Ted Hendricks and recently retired leading television football analyst John Madden.

Davis himself became enshrined on Aug. 1, 1992 when he was presented for induction into the Pro Football Hall of Fame by Madden.



In May of 1991, Al Davis became the very first recipient of the NFL Players Association's Retired Players Award of Excellence "for his contributions to the men who played the game."

Born July 4, 1929, Al Davis was raised in Brockton, Mass. and moved at an early age to Brooklyn, N.Y. He attended Wittenberg College and Syracuse University, earning a degree in English while participating in football, basketball and baseball.

Al Davis received a Letterman of Distinction Award from Syracuse University. In March of 1998, Davis was inducted into the NFL Alumni's "Order of the Leather Helmet," presented annually to "Individuals who have made significant contributions to the game of professional football."

On Dec. 29, 1999, the Oakland Tribune and the Alameda Newspaper Group named Al Davis as the Bay Area's most significant sports figure of the 20th Century on a list that included such greats as Joe Montana, Willie Mays, Joe DiMaggio and Bill Russell. The Orange Bowl inducted Davis into its Hall of Fame in 2001.

In 1950, Davis was named line coach at Adelphi College in New York. He then went into the Army, being assigned as head football coach at Ft. Belvoir, Va. There he molded a national power service team and capped one season by defeating the University of Maryland, National Collegiate Champions, in a squad game.

Davis next served on the staff of the NFL's Baltimore Colts in 1954, at age 24, concentrating on player personnel work. During 1955-56, he was line coach and chief recruiter at The Citadel. He then spent three years at the University of Southern California as line coach.

In 1960, Head Coach Sid Gillman hired Davis as offensive end coach of the newly formed Los Angeles Chargers. After two Division Championships in just three years there, it was on to meet the challenges with the Raiders of Oakland in 1963.

Based on personal achievement, team achievement and contributions to the game, no one has had a more profound and lasting impact on professional football. In recognition of his status in pro football annals, NFL Films produced a film entitled, "AL DAVIS, NO. 1 FOR ALL TIME."

INTEREST HOLDERS

Ginny Boscacci Bob Seaman Rita Boscacci Doray Vail

Jack Hartman Gertrude Winkenbach

SUPER BOWL RINGS

he Raiders World Championship rings — awarded to players, coaches, staff and owners after the dominating victories in Super Bowl XI, Super Bowl XV and Super Bowl XVIII — are renowned as the most memorable pieces of championship team jewelry ever produced.

The rings were produced by Lenox Awards of St. Charles, Ill., whose staff developed creative concepts incorporating the explicit guidelines established by the Raiders — white gold, a raised football-shaped crest of diamonds on a black surface and a design based on "massive excellence" that would recognize these crowning achievements by the Raider organization.


The Super Bowl XI ring design, featuring a large center diamond and 26, five-point diamonds on the ring face, was developed by Raiders Managing General Partner Al Davis, Head Coach John Madden, Executive Assistant Al LoCasale and Lenox Awards artist Elliot Ingberg.

The Super Bowl XV ring design, featuring two large center diamonds to symbolize the two World Championships won within five years and 33, five-point diamonds on the ring face, was developed by Al Davis, Head Coach Tom Flores, Al LoCasale and Lenox Awards President Tom Brasher.

The Super Bowl XVIII ring design features three large diamonds to represent the three World Championships won within eight years, each centered in a football-shaped crest plus an additional 20, five-point diamonds.

The ring was developed by Al Davis, Tom Flores, Al LoCasale and Lenox Awards President Tom Marzullo.







RAIDERS COACHES

TOM CABLE Head Coach

om Cable is in his second full season as head coach of The Oakland Raiders and is in his fourth season overall with the Silver and Black.

In 2009, Cable led the Raiders to victories over two teams that qualified for the postseason as well as a road win over the defending Super Bowl champions. In addition, the Raiders recorded four dramatic come-from-behind victories in 2009 under Cable's direction.



Cable was named the 17th head coach of The Oakland Raiders by Owner Al Davis on Feb. 3, 2009. Cable served as the interim head coach for 12 games of the 2008 season following his appointment on Sept. 30, 2008 and led the Raiders to victories in the campaign's final two games.

In addition to his duties as head coach, Cable tutored an offensive line that helped the Raiders rank 10th in the NFL in rushing in 2008.

"He was steadfast in his belief for the Raiders, steadfast in his passion for the Raiders," Davis said. Cable, who has 23 years of coaching experience, including four as a head coach at the college level, joined the Raiders in 2007 as the offensive line coach. In 2007, Cable coached a Raiders offensive line that contributed to the Silver and Black finishing sixth in the NFL in both rushing and Inside-the-20 touchdown percentage.

"I'm honored to have the privilege and the responsibility to be the head coach of the Oakland Raiders," Cable said while being introduced as permanent head coach of the Silver and Black. "I look forward to getting to work and working hard to bringing a championship to Oakland. It is something that is dear to all of us, dear to the city and it is something that we will set out to do beginning now."

Cable, 45, spent the 2006 season as offensive line coach for Atlanta, where he tutored a unit that was the driving force behind helping the Falcons lead the NFL in rushing. From 2004-05, Cable was both the offensive coordinator and offensive line coach at UCLA, where he helped develop one of the most productive offensive units in the nation. In 2005, Cable coordinated a UCLA offense that averaged 431 yards in total offense per game while earning 10 wins and a bowl berth. In 2004, the Bruin offense under Cable improved by more than 1,000 yards from the previous season while averaging 410 yards per game.

Cable was head coach of the University of Idaho from 2000-03. During his tenure at Idaho, his teams averaged 424.1 yards of total offense per game. Cable also spent two years at the University of Colorado. In 1998, he served as the offensive line coach and the following year was promoted to offensive coordinator. Under his direction, the Buffaloes offense was ranked 14th in the nation in 1999, averaging 424.9 yards per game.

He spent six seasons (1992-97) as offensive line coach at the University of California, where he tutored four first team All-Pac-10 selections, including Jeremy Newberry, who played for the Raiders in 2007. Cable began his coaching career at his alma mater, serving as a graduate assistant at Idaho in 1987 and 1988. He was a graduate assistant at San Diego State in 1989, defensive line coach at Cal State Fullerton in 1990 and offensive line coach at Nevada-Las Vegas in 1991.

The Merced, Calif. native played four years at Idaho, three as a starting guard, and spent one season with the Indianapolis Colts before beginning his coaching career. Cable and his wife Carol have four children: Ryan, Amanda, Alex and Zach.



TOM CABLE'S FOOTBALL CAREER

2008-10	Head Coach, Oakland Raiders
2007-08	Offensive Line Coach, Oakland Raiders
2006	Offensive Line Coach, Atlanta Falcons
2004-05	Offensive Coordinator/Offensive Line Coach, UCLA
2000-03	Head Coach, Idaho
1998-99	Offensive Coordinator/Offensive Line Coach, Colorado
1992-97	Offensive Line Coach, California
1991	Offensive Line Coach, UNLV
1990	Defensive Line Coach, Cal State Fullerton
1989	Graduate Assistant, San Diego State
1987-88	Graduate Assistant, Idaho

HUE JACKSONOffensive Coordinator

ue Jackson joins The Oakland Raiders in 2010 as offensive coordinator. Jackson has 24 years of coaching experience in college and professional football and has been an offensive coordinator at both levels. The 44-year-old Jackson spent the past




two seasons as Baltimore's quarterbacks coach and helped the Ravens advance to the postseason in 2008 and 2009. In 2008, Jackson tutored Joe Flacco, who became the first rookie quarterback to win two playoff games in NFL history as the Ravens advanced to the AFC Championship Game. In 2007, Jackson was an NFL offensive coordinator for the second time when he served in that capacity for the Atlanta Falcons. He was offensive coordinator for the Washington Redskins in 2003 and also held that post twice at the college level — the University of Southern California from 1997-00 and the University of California in 1996. Under Jackson's tutelage in Cincinnati (2004-06), Chad Ochocinco and T.J. Houshmandzadeh became one of the most prolific wide receiving tandems in NFL history. In 2006, as wide receivers coach for Cincinnati, Ochocinco (1,369 yards) and Houshmandzadeh (1,081) became the first pair of Bengals to eclipse the 1,000-yard receiving mark in a single season. Ochocinco led the NFL in receiving yards and for the fourth consecutive season, he topped the AFC in yardage. It marked the first time a player had led his conference in receiving yards in four straight seasons. He established an NFL record for most receiving yards in consecutive games (450) and a Bengals record for most single-game receiving yards (260 against Chargers). The Pro Bowl receiver also set the top four marks for receiving yards in a single season. Houshmandzadeh peaked in Jackson's final year when he totaled then-career highs (90 receptions and 1,081 yards). In 2005 under Jackson, the Ochocinco-Houshmandzadeh tandem combined to total 175 receptions for 2.388 yards, while helping the team secure the AFC North title and a playoff berth for the first time in a decade. In Washington, Jackson was promoted to offensive coordinator by Head Coach Steve Spurrier in 2003 and handled team's offensive play-calling, becoming the only coach to perform that duty other than Spurrier. In 2002, with Jackson as running backs coach, Pro Bowl RB Stephen Davis was on pace for another 1,000-yard rushing season before suffering a season-ending injury. Davis posted a career-high 1,432 rushing yards in 2001. Jackson served as USC's offensive coordinator from 1997-00, helping to recruit and develop players, including QB Carson Palmer, with whom he was reunited with in Cincinnati (Palmer was the NFL's No. 1-overall draft pick by the Bengals in 2003). As Cal's offensive coordinator in 1996, Jackson helped lead the Golden Bears to an Aloha Bowl berth. He coached running backs at Arizona State from 1992-95. He was a minority fellowship coaching intern in training camp with the Washington Redskins in 1995, the Arizona Cardinals in 1992 and the Los Angeles Rams in 1990. From 1990-91, Jackson was running backs coach and special teams coordinator at Cal State Fullerton. He gained pro coaching experience as a running backs/wide receivers/special teams coach for the London Monarchs of the World League of American Football in the spring. Jackson launched his career as a running backs coach at Pacific from 1987-89. As a quarterback at Pacific from 1985-86, Jackson threw for 2,544 yards and 19 TDs. He also lettered in basketball in 1986 and earned his degree in Physical Education. Jackson is a Los Angeles native who was a star quarterback at Dorsey High School in his hometown, where he also lettered in basketball. Jackson and Raiders Head Coach Tom Cable previously worked together on two college staffs — as assistants at Cal State Fullerton in 1990 and at the University of California in 1996.

JOHN MARSHALL

Defensive Coordinator

ohn Marshall, who enters his 31st season as an NFL assistant coach, is in his second season with The Oakland Raiders as defensive coordinator. In 2009, Marshall coached a unit that ranked ninth in the NFL in pass defense (220.7 ypg.) and tied for 11th in the league in sacks (37.0). Before joining the Raiders, Marshall



served in the same capacity with the Seattle Seahawks. Since beginning his coaching career in 1967, Marshall has helped coach two Super Bowl Champions and one National Champion at the collegiate level. Since entering the NFL ranks in 1980, Marshall has assumed the defensive coordinator role five times: Atlanta (1983-85), San Francisco (1997-98), Carolina (1999-01), Seattle (2006-08) and now with the Raiders. Marshall began his tenure with the Seahawks as linebackers coach from 2003-05 before moving to defensive coordinator. He helped tutor a defense that ranked second in the NFL in sacks from 2005-07 with 136. In 2007, Marshall's defense led the NFL in touchdown passes allowed (15) and ranked fourth in the NFL with 20 interceptions. His defensive unit boasted four Pro Bowlers and two Associated Press First Team All-Pros. Two players earned Pro Bowl selections under Marshall's tutelage in 2006 and one player earned a Pro Bowl spot in 2005. Marshall was elevated to the defensive coordinator position before the 2005 season. His defense led the NFL with 50 sacks, allowed only one 100-yard rusher, finished second in the NFL in red zone defense (40.4 percent) and rushing touchdowns allowed (five) en route to a berth in Super Bowl XL. Marshall joined the Seahawks after one season as an assistant defensive line coach for the Detroit Lions in 2002. Before Detroit, Marshall spent three seasons (1999-01) as the assistant head coach/defensive coordinator of the Carolina Panthers. His defense ranked fourth in the NFL with 105 takeaways over his three-year tenure. Before Carolina, Marshall was part of two Super Bowl squads in San Francisco from 1989-98, working with the defensive line from 1989-93, linebackers from 1994-96 and two years as defensive coordinator from 1997-98. As defensive coordinator in 1997, he spearheaded the NFL's top-rated defense, second against the rush and pass and helped send five players to the Pro Bowl. Marshall coached nearly a decade in the NFL before going to San Francisco, starting as the Green Bay Packers special teams coach in 1980 and taking over as linebackers coach in 1981. He served as defensive coordinator for the Atlanta Falcons from 1983-85 and coached the defensive line of the Indianapolis Colts from 1986-88. Marshall's coaching career started as an assistant at Hancock (Calif.) Junior College in 1967 before holding several positions for the University of Oregon from 1968-76: freshman assistant coach (1968), freshman head coach (1969-71) and offensive line coach (1972-76). He then moved to the University of Southern California, where he coached linebackers from 1977-79 and helped lead the Trojans to two Rose Bowl victories and the 1978 National Championship. In 1964, Marshall began his college playing career at Washington State before having his playing career cut short due to a neck injury. He went on to major in Health Education at the University of Oregon in 1969. Marshall and his wife, Becky, have two daughters, Sarah and Meg.

WILLIE BROWN

Squad Development

Pro Football Hall of Famer Willie Brown is in his 40th year with the Raiders and 16th season as director of squad development. Brown coached the Raiders for the past 15 straight seasons. He was secondary coach for the Raiders from 1979-88, during which the team won two World Championships of Professional Football in Super Bowls XV and XVIII. He also coached the secondary in 1997



while serving as director of squad development. Brown was an assistant at Long Beach State before taking over as head coach in 1991. In 1994, he was head coach at Los Angeles Jordan High. Brown earned his master's degree in Education at Long Beach State. He starred for the Raiders from 1967-78, beginning his pro career as a free agent with Houston. He spent 1963-66 with Denver before being traded to the Raiders. He played in 205 games and was chosen for three AFL All-Star Games and four NFL Pro Bowls. He shares the Raider career interceptions record with 39, holds the Super Bowl record for the longest interception return with a 75-yard TD in Super Bowl XI and is one of only two players to have intercepted at least one pass in 16 straight seasons. He intercepted 54 passes in his pro career and was selected to the AFL-NFL 25-year All-Star team. The Yazoo City, Miss. native starred at Grambling from 1959-62 and is a member of the Louisiana Sports, Grambling State, Southwestern Athletic Conference, Mississippi Sports, Black Sports and Bay Area Sports Halls of Fame. He was inducted into the Pro Football Hall of Fame in 1984. The Brown family includes wife Yvonne, two daughters and one son.

JOHN FASSEL Special Teams Coordinator

ohn Fassel is in his third year with the Raiders coaching staff, the second in his current capacity. In 2009, under Fassel's tutelage, punter Shane Lechler earned a Pro Bowl spot and led the NFL with a Raider record 51.1-yard average per attempt (just shy of Sammy Baugh's NFL record). His net average of 43.9 yards per punt also led the



NFL and surpassed his own record set in 2008. In addition, kicker Sebastian Janikowski achieved a career single-season high 89.7 field goal percentage, missing only three attempts (47, 57 and 66 yards). Janikowski also converted on the third-longest field goal in NFL history, a Raiders team record 61-yarder at Cleveland last December. Under Fassel's direction, long snapper Jon Condo earned his first Pro Bowl berth as a "need" player following the 2009 season. Fassel served in a special teams quality control role in 2008, where he helped tutor one of the top units in the NFL as the Raiders ranked ninth in the league in kickoff returns (receiving team) with an average start of 28.8 and 10th in the league in kickoff coverage (kicking team) with a 26.4 average start for opponents. As for the punt return unit, he helped guide the Raiders to the second-best punt return average in the NFL at 13 yards per return. In addition, Fassel's unit contributed five touchdowns on returns and included Lechler, who led the NFL with a 41.2 net punting average and earned a Pro Bowl berth. From 2005-07, Fassel was Baltimore's assistant special teams coach. He helped the Ravens to top-10 finishes in punt and kickoff return average in 2006 and 2007 and his units returned five kicks for touchdowns in two seasons. From 2003-04, he was the head coach and assistant athletic director at New Mexico Highlands University. Fassel also served six months as the school's interim athletic director and taught undergraduate and graduate courses. In 1999 and 2001, Fassel coached wide receivers and recruited for Bucknell. In Spring 2000, Fassel was the strength and conditioning and wide receivers coach for the Amsterdam Admirals of NFL Europe. After graduating from Weber State in 1999 with a degree in Exercise Science, Fassel signed as a rookie free agent wide receiver with the Indianapolis Colts. He earned a master's degree in Athletic Administration at Idaho State University, where he was a graduate assistant and sports science instructor from 2000-01. Fassel is also a triathlete who has finished three Ironman distance triathlons. His father, Jim, is a longtime NFL assistant and head coach who served as an assistant with the Raiders in 1995. The Fassel family includes wife Elizabeth.

PAUL HACKETT

Quarterbacks

Paul Hackett is in his third year on the Raiders staff and second as quarterbacks coach. Hackett, who assisted the Raiders coaching staff with special projects in 2008, enters his 41st season as a coach at the college and NFL levels. Hackett has served on a Super Bowl and an NCAA National Championship staff during



his career. He has been with four division winners as an NFL offensive coordinator, helping lead teams to seven playoff appearances and a 90-54 record in nine seasons. In his last 14 seasons as an NFL assistant coach, Hackett helped nine teams reach the playoffs. Before coming to Oakland, Hackett was quarterbacks coach at Tampa Bay from 2005-07 and helped the Buccaneers to two playoff appearances. Hackett was the New York Jets offensive coordinator from 2001-04, helping the Jets make the playoffs in three of his four seasons. Hackett joined the Jets after three seasons as head coach for the University of Southern California (1998-00). Before USC, Hackett was Kansas City's offensive coordinator (1993-97). Hackett also spent four years at the University of Pittsburgh (1989-92), including three as head coach. He began his pro coaching career with Cleveland (1981-82) and later served as an assistant with San Francisco (1982-85) and Dallas (1986-88). Before entering the NFL, Hackett spent five years at USC (1976-80) as quarterbacks coach, wide receivers coach and passing game coordinator. During his tenure, the Trojans won the 1978 National Championship and played in four bowl games, including three Rose Bowls. Hackett began his coaching career at his alma mater, UC Davis, in 1969 and later served as an assistant coach at California (1972-75). As a player, Hackett was a three-year starter at quarterback for UC Davis (1966-68). A graduate of Miramonte High School in Orinda, Calif., he and his wife Elizabeth have two sons, David and Nathaniel.

MIKE HALUCHAK

Linebackers

Ike Haluchak is in his second year as Raiders linebackers coach. The Concord, Calif. native has served 24 years as an assistant coach in the NFL, including four as linebackers coach with the Cleveland Browns. In Cleveland, Haluchak developed a number of young linebackers including 2006 first round draft pick



Kamerion Wimbley, who now plays for the Raiders. In 2008, Haluchak's unit helped the Cleveland defense rank 14th in the NFL against the pass and 12th in the league in defense inside the 20-yard line. Before his stint in Cleveland, Haluchak spent two seasons (2003-04) as linebackers coach for the Jacksonville Jaguars. He joined Jacksonville from St. Louis, where he coached for three seasons (2000-02) and helped the Rams to an appearance in Super Bowl XXXVI. Second round draft choice Tommy Polley was named to the NFL All-Rookie Team under Haluchak's guidance in 2000. Haluchak began his NFL coaching career with San Diego in 1986 and spent six seasons with the Chargers. He has also coached with the Cincinnati Bengals (1992-93), Washington Redskins (1994-96), and New York Giants (1997-99). During his 23 seasons in the NFL, Haluchak has coached three players to six Pro Bowl selections, including San Diego's Junior Seau (1991), Washington's Ken Harvey (1995-96) and New York's Jesse Armstead (1997-99). Haluchak was a high school coach in Southern California from 1972-75 and entered the collegiate ranks as a graduate assistant at USC from 1976-77. He moved to Cal State Fullerton in 1978 as the defensive backfield coach and his first tour as a linebackers coach was at Pacific (1979-80). Haluchak also coached at California (1981), North Carolina State (1982) and spent three seasons with the Oakland Invaders of the USFL (1983-85). He played linebacker and safety at USC and saw action in the 1969 and 1970 Rose Bowl games against Ohio State and Michigan. He holds a degree in History from USC and a master's degree in Secondary Education from California Lutheran. Haluchak's wife's name is Carol.

ADAM HENRY Tight Ends

dam Henry is in his fourth year with the Raiders, the second in his present capacity, coaching the Silver and Black's tight ends. Last year, Henry coached a tight ends unit that included the team's leading receiver, Zach Miller, who logged career highs in



receptions (66) and receiving yards (805). In 2009, Miller became the first Raiders tight end since Todd Christensen (1982-86) to lead the Raiders in receiving in back-to-back seasons. Henry spent his first two years with the Raiders as an offensive quality control assistant. Before joining the Raiders, Henry was an assistant head coach, offensive coordinator and receivers coach at McNeese State University. Henry spent 10 seasons at McNeese State, where he coached several NFL players, conference players of the year and the school's all-time leading receiver. One of his receivers was named the team's most valuable player for five seasons. Henry, 38, also served a coaching internship with Cleveland. The Beaumont, Texas native was an all-conference wide receiver at McNeese State and remains in the school's all-time top-10 among receivers. He signed with New Orleans as a free agent in 1994 and also spent training camp and the preseason with the Saints in 1995 and 1996. He was on the Saints practice squad in 1995. Henry has a master's degree in Education with an emphasis in Instructional Technology. He has three children: Darian, Kynidee and Ava.

SANJAY LAL **Wide Receivers**

anjay Lal is in his fourth season with The Oakland Raiders, the second in his present capacity coaching wide receivers for the Silver and Black. Lal joined the Raiders in 2007 working with the wide receivers and operating as the offensive quality control assistant. In 2009, Lal tutored Darrius Heyward-Bey and Louis Murphy,



the first rookie tandem to start at WR in the NFL since 2000. Before joining the Raiders, Lal spent three seasons as an offensive assistant-quarterbacks coach at Cal, following one season on the football staff at St. Mary's College as quarterbacks and strength, speed and conditioning coach. The Bears played in bowl games in each of Lal's seasons at Cal and captured a share of the school's first Pac-10 title (tied with USC) in 2006. He was the wide receivers coach at Los Medanos College (2003) and was passing game coordinator and wide receivers coach at Miramonte High (1996-02) when the school won five North Coast Section Championships and one state title, including a 13-0 record in 2001. Lal played wide receiver at the University of Washington and was a Husky Hall of Fame selection. He was on the Huskies 1992 National Championship team and a member of two Rose Bowl teams. Before transferring to Washington, he was a member of the 1989 UCLA Cotton Bowl Championship team. Lal signed as a free agent with the St. Louis Rams in 1998 and was with the Scottish Claymores of NFL Europe in 1999.

JIM MICHALCZIK Offensive Line

im Michalczik is in his second year as Raiders offensive line coach. Michalczik has 19 seasons of college coaching experience, including seven at the University of California and a short stint as offensive coordinator at the University of Washington before joining the Raider staff. The Port Angeles, Wash. native was assistant



head coach, co-offensive coordinator and offensive line coach at Cal in 2008 and helped lead the Bears to a Bowl win over Miami (Fla.). Under his tutelage, center Alex Mack won two consecutive Morris Trophies, given to the top offensive and defensive linemen in the Pac-10 and was selected in the first round of the NFL Draft. While at Cal, he mentored seven first team all-conference selections. In all. 24 Bears offensive linemen earned some level of All-Pac-10 honors during his tenure, Additionally, Cal produced seven 1,000-yard rushers. including one 2,000-yard rusher, in his seven seasons and were Conference Co-Champions in 2006. Before joining California in 2002. Michalczik spent three seasons as offensive line. tight ends and special teams coach coordinator at Oregon State. In his first season at Corvallis, the Beavers completed their first winning season in 29 years. The following year, OSU went 11-1, tied for the Pac-10 Conference Championship and finished with the No. 4 spot in the final AP ranking. Michalczik was the offensive line coach at Montana State from 1992-98. From 1990-91. Michalczik was assistant defensive line coach on Dennis Erickson's coaching staff at Miami (Fla.) that won a share of the National Championship in his final season with the Hurricanes. Michalczik earned three letters as an offensive guard at Washington State and honorable mention All-America from The Sporting News. After completing his WSU career, he signed a free agent contract with the Arizona Cardinals. Michalczik and his wife Jennifer have two sons, Max and Chase.

CHRIS MORGAN Assistant Offensive Line

hris Morgan is in his second season with the Raiders as assistant offensive line coach. Morgan, 33, was an offensive lineman at the University of Colorado, where he was tutored by Raiders Head Coach Tom Cable. He also served as an offensive graduate assistant while Cable was head coach at the University of Idaho in



2003, earning a master's degree in Educational Leadership. Morgan spent the previous five seasons coaching at the high school level in his native Texas, serving as offensive line coach, special teams coordinator, offensive coordinator and assistant head coach at Westfield High in Houston. Before his stint as a graduate assistant at Idaho, Morgan was an assistant at Copperas Cove High School in Copperas from 2001-02. As a prep coach, Morgan tutored more than a dozen players who have gone on to play at NCAA FBS institutions. Morgan played guard at Colorado from 1995-99, helping the Buffaloes to a 4-0 record in bowl games including victories in the Cotton, Holiday, Aloha and Insight Bowls. He was named the program's most improved offensive player in 1998. A native of Killeen, Morgan helped Killeen High School to the Texas 5A-1 State Championship in 1991. Morgan and his wife, Holly, have a daughter.

BRAD ROLLStrength and Conditioning

Prad Roll is in his third season with The Oakland Raiders as strength and conditioning coach. Roll, who has 17 years of procoaching experience, spent 2006-07 with the St. Louis Rams after two years as strength and conditioning coordinator for the Buffalo Bills. He spent eight seasons as the assistant strength and con-



ditioning coach for the Miami Dolphins (1996-03). From 1993-95, Roll was the head strength coach for the Tampa Bay Buccaneers after serving as strength and conditioning coach at the University of Miami (Fla.) from 1989-92, when the Hurricanes won two National Championships. Roll was strength and conditioning coach at Kansas from 1987-88, working closely with the National Championship basketball team in 1988. He worked at Louisiana-Lafayette from 1981-86 after beginning his coaching career in 1980 as a graduate assistant at Stephen F. Austin. The Houston native played center in football at Blinn (Texas) Junior College and Stephen F. Austin, where he earned his bachelor's and master's degrees in Education. He also studied at the Moscow (Russia) Sports Institute during the summers of 1985 and 1986, as well as with the German Olympic weightlifting coaching and training staff in Leipzig in 1987. In 2003, Roll was inducted into the professional category of the USA Strength & Conditioning Coaches Hall of Fame and in 2004, he was inducted into the Stephen F. Austin Ring of Honor. He serves on the executive committee of the NFL Coaches Association.

KEVIN ROSS Defensive Backs

evin Ross, who played defensive back in the NFL for more than a decade, is in his first year with the Raiders. Ross has five years of coaching experience in the NFL and last year was an assistant for the New York franchise in the United Football League. From 2007-08, Ross assisted in coaching defensive backs for San



Diego. In 2007, the Chargers led the NFL in interceptions during both the regular season (30) and postseason (six). Ross was secondary coach for the Minnesota Vikings from 2003-05. Ross played defensive back for 14 seasons (1984-97) and was a two-time Pro Bowl selection. He was drafted by the Kansas City Chiefs in the seventh round of the 1984 NFL Draft and as a rookie had a career-high six interceptions to earn consensus All-Rookie honors. He played 11 seasons in Kansas City (1984-93 and 1997), earning Pro Bowl honors in 1989 and 1990. He played two seasons in Atlanta (1994-95) and one with San Diego. He retired from the NFL in 1997 with 1,142 tackles, 38 interceptions and two touchdowns. Ross then spent four years coaching high school football, two at Camden High School (1999-00) and two at Woodrow Wilson High (2001-02) in his native Camden, N.J. In 2002, he went to training camp with the Vikings as part of the NFL's Minority Fellowship Coaching Internship Program and in 2003 he was hired as Minnesota's assistant secondary coach. In his first season in Minnesota, the Vikings ranked second in the NFL with 28 interceptions. In Ross' second season in Minnesota, the Vikings advanced to the NFC Divisional Playoffs. Ross was an allstate and all-conference linebacker and running back at Paulsboro (N.J.) High School and a four-year letterman at Temple. Ross has three daughters (Celia, Cherrelle and Kassidy) and two sons (Jovair and Kevin Jr.).

KELLY SKIPPER

Running Backs

elly Skipper is in his fourth season with the Raiders, the second in his present capacity after two years as tight ends coach. Skipper, 43, has 22 years of coaching experience and has served as an offensive coordinator at the NCAA Division I level. In 2009, Raiders running backs averaged more than four yards per carry



under Skipper's coaching. Under Skipper's guidance in 2008, tight end Zach Miller led the Raiders in receptions (56) and receiving yards (778) to place eighth in the NFL among tight ends. Skipper tutored a Raider tight ends unit in 2007 that included Miller, who led all rookie tight ends in receptions and ranked fourth in the NFL among all rookie pass catchers with 44. Before joining the Raiders, Skipper spent four seasons coaching running backs and special teams at Washington State. He also spent two summers, one with Seattle and one with Washington, as an NFL minority fellowship coaching intern. From 1998-02, Skipper was on the coaching staff at UCLA, where he was offensive coordinator from 2001-02. He has tutored a number of players who went on to the NFL — including Lorenzo Neal, Michael Pittman and DeShaun Foster, Skipper also coached Jerome Harrison, who broke Washington State's single season rushing record after running for 1,900 yards. He was an assistant at Fresno State, his alma mater, from 1989-97, beginning his coaching career as a graduate assistant before becoming a full-time assistant in 1991. He handled running backs, return specialists and served as recruiting coordinator on the Bulldog staff. Skipper's father, Jim, is a longtime NFL assistant and was head coach of the Xtreme Football League's San Francisco Demons. The Brawley, Calif. native played running back at Fresno State and rushed for 2,237 career yards to rank on the Bulldog top-10 list. He also scored 28 touchdowns during his college career as Fresno State went 36-9-1. As a senior, Skipper was a first team All-Big West running back and earned Associated Press All-America honorable mention honors. He earned a degree in Business from Fresno State in 1989. He was inducted into his high school's — Churchill in Eugene, Ore, — Hall of Fame in 2008, Skipper and his wife, Mary, have two children. Kaelen and Darius.

TED TOLLNERPassing Game Coordinator

Veteran coach Ted Tollner joined The Oakland Raiders coaching staff in 2009 as passing game coordinator. Tollner — who has 47 years of coaching experience at the high school, college and pro levels — spent 2007-08 as an offensive assistant and quarterbacks coach in his second stint with the San Francisco 49ers. He



joined the 49ers as quarterbacks coach in 2002 and was promoted to offensive coordinator in 2004. In 2005, Tollner joined the Detroit Lions coaching staff, where he served as offensive coordinator and tight ends coach. Tollner was the Buffalo Bills wide receivers coach from 1987-88, the San Diego Chargers offensive coordinator from 1989-91 and the quarterbacks coach for the Los Angeles (now St. Louis) Rams from 1992-93. Tollner joined the staff at USC in 1982 and became head coach in 1983, posting a 26-20-1 record from 1983-86 and led the Trojans to three straight bowl appearances. Tollner was named Pac-10 Coach of the Year after leading the Trojans to the conference title and a win in the 1985 Rose Bowl. Tollner also led USC to appearances in the Aloha and Citrus Bowls. In 1994, he returned to San Diego State and was head coach for eight years through 2001. The former Cal Poly quarterback coached at the College of San Mateo from 1968-72 and was the offensive coordinator at San Diego State from 1973-80. In 1981, Tollner tutored quarterbacks at BYU. He began his coaching career as the offensive coordinator (and later head coach) at Woodside High School in Redwood City, Calif. in 1963. Tollner and his wife Barbara have three children — Linda, Tammy and Bruce — and 10 grandchildren.

LIONEL WASHINGTON

Defensive Backs

ionel Washington, who played cornerback for nine seasons with the Raiders from 1987-94 and 1997, returns for a second season tutoring defensive backs. Washington is in his 27th year in the NFL as a player or coach. Cornerback Nnamdi Asomugha earned a Pro Bowl spot, safety Tyvon Branch broke the 100-tackle mark (124,



which led all NFL DBs) and CB Chris Johnson led the team in passes defensed (18) in 2009 under Washington's coaching. Before coming to Oakland, he spent 10 seasons with the Green Bay Packers tutoring defensive backs. Packer cornerbacks Al Harris and former Raider Charles Woodson earned Pro Bowls berths under Washington's tutelage. In 2005, Washington's defensive backs helped Green Bay lead the league in fewest passing yards allowed per game (167.5) as well as fewest passing first downs (143). Washington entered the NFL in 1983 as a fourth round choice of the St. Louis (now Arizona) Cardinals out of Tulane. He played cornerback in the NFL for 15 seasons, one of the longest playing careers for a defensive back in pro football history. He played in 205 NFL games with 165 starts and recorded 37 interceptions, returning four for touchdowns. In his career, Washington intercepted at least one pass in 13 of his 15 pro seasons, with at least three in five different years, including a career-high eight as a rookie in 1983. After playing four years with the Cardinals (1983-86), Washington was traded to the Los Angeles Raiders in 1987 and played for the Silver and Black through 1994. He spent two years with the Broncos before returning to the Raiders in 1997 for one final season. Washington is the father of Deron, a professional basketball player who was selected in the second round of the 2008 NBA Draft by the Detroit Pistons following a stellar college career at Virginia Tech. Washington and his wife Karen also have two daughters: Lakaia and Jordan.

MIKE WAUFLE Defensive Line

Ike Waufle returns for his second stint with the Raiders after spending the past six years as defensive line coach for the New York Giants. Waufle served in the same capacity for the Silver and Black from 1998-03. He has an outstanding record of success as a defensive line coach and has participated in Super Bowls



with the Raiders and Giants and has tutored six All-Pro performers in Oakland and with the Giants. The Giants Super Bowl victory over New England featured dominating defensive line play. Waufle was defensive line coach at the University of California at Berkeley for six years. He and Raiders Head Coach Tom Cable spent six years together at the University of California. While an assistant at Cal, Waufle was also recruiting coordinator. Waufle helped develop a number of NFL defensive linemen, including two first rounders in 1996 — Duane Clemons and Regan Upshaw, who went on to play for the Raiders — during his coaching career at Cal. Waufle was defensive line coach at Oregon State from 1990-91 and at UCLA in 1989. He served as defensive line and special teams coach for former Raiders assistant Jim Sweeney's Fresno State staff from 1985-88. From 1980-84, he was an assistant at Utah State, his alma mater, working one season as secondary coach, two years as offensive line coach and two seasons as defensive line coach. The Hornell, N.Y. native began his coaching career at Alfred University in New York. After serving three years in the United States Marine Corps, Waufle played at Bakersfield Junior College, where the football team won the iunior college national title and played in the Junior Rose Bowl in 1976. He then played on the defensive line at Utah State, where he was named captain as a senior. The Waufle family includes his wife Kathy and two daughters. Michele and Marsha.

RAIDERS PLAYER PERSONNEL

CALVIN BRANCHPlayer Personnel

alvin Branch first joined the Raiders as a sixth round pick in 1997 out of Colorado State. He played defensive back and was a valuable member of the Silver and Black's special teams from 1997-01. The Louisville, Ky. native also played in NFL Europe in 2002. Branch began his college career at Iowa State as a running



back before transferring to Colorado State, where he ranked third in the nation in scoring (132 points) as a senior. His wife's name is Michele. His brother, Colin, also played defensive back in the NFL for the Carolina Panthers.

ANGELO COIA Player Personnel

former NFL standout wide receiver, Angelo Coia is now in his 26th season with the Raiders. Coia, 72, played in the NFL from 1960-66 with Chicago, Washington and Atlanta. He was a member of the Bears 1963 NFL Champions. Coia was a football and track All-American at Northeast High in his native Philadelphia.



He attended The Citadel before transferring to USC, where he was an all-conference wide receiver. He has one son

ZACK CROCKETTPlayer Personnel

ack Crockett is in his second year as a member of the Raiders player personnel department. He played 14 NFL seasons, including eight with the Silver and Black (1999-06). Crockett was a productive, versatile veteran performer as halfback, fullback, short yardage back and a key member on special teams. Crockett led the



team in rushing touchdowns twice. In 2003, he led the Raiders with eight touchdowns while in 2001, he had six. His 35 career rushing touchdowns as a Raider ties him for third place in club history with Mark van Eeghen. Crockett began his NFL career as a third round draft choice of Indianapolis in 1995 and played for the Colts through 1998. During the 1995 AFC Wild Card Game against the San Diego Chargers, where he started in place of the injured Marshall Faulk, Crockett rushed for 147 yards and scored two touchdowns to help the Colts win their first playoff game in 24 years. He also played for the Jacksonville Jaguars in 1998 and culminated his NFL career with brief stints with the Tampa Bay Buccaneers and Dallas Cowboys in 2007. Crockett was a two-year letterman at Florida State after transferring from Hinds Community College. The Pompano Beach, Fla. native was all-district and all-state at Ely High as two-way performer. His brother, Henri, also played at Florida State and played linebacker in the NFL.

TOM DELANEY

Player Personnel

om Delaney is in his 11th year with the Raiders. The Pleasanton, Calif. native holds a math degree from U.C. Davis. Before joining the Raiders, Delaney, 34, worked in asset management and as a financial analyst. His wife's name is Evelyn.



BRUCE KEBRIC Player Personnel

Pruce Kebric is in his 30th year with the Raiders. He was assistant general manager/player personnel director for the USFL's Oklahoma/Arizona Outlaws from 1983-86. From 1978-83, Kebric worked in player personnel for the Raiders. He spent



1972-77 as director of scouting for the Houston Oilers. Kebric, 66, was an administrative assistant for San Diego from 1968-70. He was an assistant sports information director at Stanford from 1965-66 and a researcher for the NASA Space Center in 1969. Kebric earned a Political Science degree from Stanford and a master's degree from San Diego State. He played basketball at Stanford and coached JV basketball as a senior. He and his wife Liz have two daughters.

JON KINGDON

Player Personnel

on Kingdon is in his 32nd year with the Raiders. Kingdon, 57, received his bachelor's degree in English from Oberlin College in Ohio, where he played tight end. In addition, he was sports editor for the school newspaper. He has a master's degree in Sports



Administration from the University of Massachusetts. Born in Brooklyn, Kingdon grew up in Roslyn, N.Y. The Kingdon family includes wife Karen, daughter Kelly and son Stephen.

MICKEY MARVIN Player Personnel

ickey Marvin is in his 34th year with the Raiders, first as a player and now as a scout. The Hendersonville, N.C. native played 11 seasons (1977-87) at guard for the Raiders, with starts in two Raiders World Championship wins in Super Bowls XV



and XVIII. Marvin was a three-year starter at Tennessee and an All-American in 1975. Marvin was an all-state lineman at Hendersonville and Brevard High Schools. Marvin and his wife Lisa, a former Raiderette, have one son and one daughter.

KENT McCLOUGHAN Player Personnel

ent McCloughan is in his 45th season with the Raiders, first as a player and now as a scout. The Broken Bow, Neb. native began scouting in 1972 after retiring. He was a standout cornerback for the Raiders from 1965-70, earning All-AFL honors in



1966 and 1967 and played for the Raiders in Super Bowl II. He attended Nebraska, where he played offense and defense, leading the Big Eight in scoring as a senior. McCloughan, 66, attended Broken Bow High and was all-state in basketball and All-America in both football and track and set a state record in the 220. McCloughan and his wife Elnora have three sons — including David, who played in the NFL, and Scot, both of whom were player personnel executives for the San Francisco 49ers.

KEITH ROWENPlayer Personnel


eith Rowen is in his third year in player personnel with the Raiders and his fifth season overall with the Silver and Black. Rowen, who coached offensive line for the Raiders from 1997-98, was tight ends coach for Atlanta in 2007. He also coached tight ends



as well as offensive line and special teams for the Falcons from 1990-93. He was offensive coordinator for Arizona from 2005-06 and guided the Cardinals to the NFL's top rated passing offense in 2005. He coached tight ends for Kansas City from 1999-04 and the Minnesota Vikings offensive line from 1994-96. He was a three-year letterman at Stanford and was drafted by Philadelphia as an offensive lineman. Rowen began his coaching career at Stanford in 1975 and coached offensive line at Long Beach State (1978) and Arizona (1974-77). He coached the USFL's Boston/New Orleans Breakers from 1983-84 before joining Cleveland as running backs coach for one season. He then coached offensive line/special teams for Indianapolis from 1985-88 before spending a season with New England. Rowen, whose father, Vic, was a legendary coach at San Francisco State, holds a master's from Stanford and a doctorate from the University of Southern California. His family includes wife Kimberly and four children: Mandee, Holly, Kelly and Michael.

WILLIAM THOMAS Player Personnel

illiam Thomas, who played 11 seasons in the NFL including his last two with the Raiders, re-joined the Silver and Black in 2008. Before re-joining the Raiders, Thomas was on the coaching staff at La Salle University as a volunteer assistant



working with linebackers. Thomas entered the NFL as a fourth round pick by Philadelphia in 1991 and spent nine seasons with the Eagles. He ended his career with 37 sacks and 27 interceptions and was a two-time Pro Bowler (1995-96). Thomas was the Southwest Conference Defensive Player of the Year and an All-American honorable mention pick as a senior when he led Texas A&M with 13 sacks. As a junior, he was All-American honorable mention after finishing second on the team with 8.5 sacks. A three-year starter, he played his final two seasons at linebacker after beginning as a free safety. Thomas was an all-conference defensive back as a senior while also seeing time on offense at Palo Duro High School in Amarillo, Texas. He was a sprinter in track and a member of the school's relay team. He's married with three children.



BRAD KAPLAN PLAYER PERSONNEL



DANE VANDERNAT PLAYER PERSONNEL

RAIDERS MEDICAL STAFF

he Raider Medical Director is Dr. Warren King. The Raider medical consultants are Dr. Warren J. Strudwick, Dr. Michael O'Brien, Dr. Fred Nicola and Dr. Stephen Corday.

DR. WARREN KING Medical Director

r. Warren King, in his 15th year with the Raiders organization, earned his undergraduate degree from the University of Southern California. The Bay Area native completed his residency at the University of Southern California-Los Angeles Coun-



ty Medical Center. Dr. King completed his sports medicine fellowship with the Kerlan-Jobe Orthopedic Group in Inglewood, Calif. Dr. King is presently serving as orthopedic consultant for professional baseball and hockey teams in the Bay Area — the San Francisco Giants and the San Jose Sharks. He was also an orthopedic consultant for the United States Olympic Soccer and the U.S. Rugby teams. Dr. King is presently in practice in the sports medicine department of the Palo Alto Medical Association in the Bay Area. He's a member of the American College of Sports Medicine, National Football League Team Physician's Association, Major League Baseball Team Physician's Society and the National Hockey League Team Physician's Society.

DR. WARREN STRUDWICK Medical Consultant

r. Warren Strudwick is in his 15th year with the Raiders organization. Dr. Strudwick completed his undergraduate work at Brown University and received his medical degree from Howard University in Washington, D.C. Dr. Strudwick completed his



residency at Stanford and his fellowship in France. Dr. Strudwick is presently in private practice in Oakland specializing in knee and shoulder injuries. Dr. Strudwick has also served as orthopedic consultant for the Golden State Warriors, United States Track and Field Association as well as to the United States Boxing Association and the United States Weightlifting Association. In addition, he was a member of the United States Medical Team for the 1996 Olympic Games in Atlanta. Dr. Strudwick is a member of the Major League Baseball Team Physician's Society and the National Hockey League Team Physician's Society.

DR. MICHAEL O'BRIEN Medical Consultant

r. Michael O'Brien is in his first season with the Raiders organization. The Bay Area native earned his undergraduate degree from Cal State Hayward and received his medical degree from the Boston University School of Medicine. O'Brien served his family practice residency at UC Irvine and served an internship at



the VAMC in Long Beach. He has been in private medical practice since 1989 and is on staff at Eden Hospital in Castro Valley, Calif. He also serves as medical director at Valley Pointe Rehab in Castro Valley.

DR. FRED NICOLA Medical Consultant

r. Fred Nicola has been associated with the Raiders organization since 1983. The Los Angeles native earned his undergraduate degree from UCLA and received his medical degree from Rush Medical School in Chicago. Dr. Nicola served his residency



at UCLA and fellowship at Johns Hopkins Medical Center in Baltimore. He previously served as chief of orthopedic clinical services at Cedars-Sinai. He is presently in private practice in West Los Angeles and is an attending orthopedic surgeon at both Cedars-Sinai and Century City Hospitals in Southern California. Dr. Nicola is a member of the Arthroscopy Association of North America, the National Football League Team Physician's Association and the American Society for Sports Medicine.

DR. STEPHEN CORDAY Medical Consultant

r. Stephen Corday, who joined the Raiders medical staff in 1990, earned both his undergraduate and medical degrees from Stanford University. The Los Angeles native did his residency and fellowship at the UCLA Center for the Health Sciences. Dr. Corday is presently an assistant clinical professor at UCLA. Dr.



Corday is also a research scientist and attending physician at both Cedars-Sinai and UCLA Medical Centers. In addition, Dr. Corday conducts a private practice in West Los Angeles.

RAIDERS TRAINERS

H. ROD MARTIN Head Athletic Trainer

And the Silver and Black as a trainer in 1980 after having served two years as an assistant trainer at the University of Maryland. Before



coming to the Raiders, Martin served one year at the University of Kentucky as a graduate assistant trainer. The 58-year-old native of Lawrenceberg, Ky. graduated in 1975 from Morehead State University in Kentucky with a bachelor's degree in Recreation. In 1977, Martin received a master's degree in Education from Morehead State. Martin is a member of the National Athletic Trainers Association. Martin and his wife Donna have two children, Rodman and Jenna.

CHRIS CORTEZ Athletic Trainer

hris Cortez is in his fourth year as a full-time member of the Raiders athletic training staff. He previously served a summer internship with the Raiders as well as with the Dallas Cowboys. The 2004 Texas State University graduate with a bachelor's degree in Exercise Science with an emphasis in athletic training also interned



for a season with the Arena Football League's Austin Wranglers. While earning his master's degree from Oklahoma State, Cortez was a graduate assistant athletic trainer for the men's track and field and cross country teams and received the 2006 Graduate Assistant of the Year Award. The Cortez family includes wife Keely.

SCOTT TOUCHETAthletic Trainer

Scott Touchet is in his 16th season with the Raiders, having completed his master's degree requirements in Certified Athletic Training from the University of Arizona in 1995. Touchet, 40, graduated with a bachelor's degree in Health Education from La-



mar University in Beaumont, Texas in 1993, where he also served as a student athletic trainer for the football, baseball, volleyball and basketball teams. A native of Corpus Christi, Texas, Touchet served athletic trainer internships during summer preseason training camp with the Washington Redskins in 1991 and in 1992 with the Dallas Cowboys. Touchet is a member of the National Athletic Trainers Association. The Touchet family includes wife Gloria, daughter Katrice, and sons Jordan and Wyatt.

RAIDERS FOOTBALL STAFF

PETE CARACCIOLO Football Operations

ete Caracciolo is in his 13th season with the Raiders. Caracciolo, 34, started with the Raiders video department before moving into football operations in 2004 and also works in player development. He received his bachelor's of science from Springfield College. The Oceanside, N.Y. native and his wife Maggie have two children, Mackenzie and Peter.



MIKE CLARK Defensive Assistant

Ike Clark is in his first season with The Oakland Raiders and initial season on an NFL staff. Clark spent the past five seasons at the University of Texas as a graduate assistant. Clark was a two-year letterman at quarterback at Arkansas State and graduated with a degree in Exercise Science in 2004. The Vallejo, Calif. native attended St. Patrick-St. Vincent High School, where he was a four-year letterman in football and basketball.



CRAIG DICKENSON Special Teams Assistant

raig Dickenson is in his first season on The Oakland Raiders staff after spending seven years with the Canadian Football League's Calgary Stampeders. Dickenson was the Stampeders special teams coach for the past five seasons after handling receivers and running backs in 2004. He spent the 2003 season with the CFL's Montreal Alouettes and coached Calgary's receivers in 2002. From



2000-01, Dickenson was quality control assistant for offense and special teams for the San Diego Chargers after serving a brief stint at Utah State. Dickenson coached kickers and running backs at his alma mater, the University of Montana, from 1993-99 where in 1995, the Grizzlies won the NCAA Division 1-AA National Championship. He lettered as a place kicker and punter at Montana from 1991-92, earning all-league honors both seasons while graduating with a degree in History. He later earned a master's degree in Educational Leadership.

TOM JONES Assistant to Head Coach

om Jones is in his fourth year with the Raiders and second in his present capacity. Jones, 27, was a coaches assistant for two seasons before assuming his current role, in which he works directly with Head Coach Tom Cable organizing day-to-day football operations for the Raiders. The Bay Area native earned a bachelor's



degree in Political Science from Chico State before earning his master's degree in Sport Management at the University of San Francisco in 2007.

DAVE NASHVideo Director

ave Nash is now in his 26th year with the Raiders. The Kingsport, Tenn. native graduated from El Dorado High School in Placentia, Calif. where he lettered in football as a running back and defensive back and in baseball as an infielder. Nash at-



tended Fullerton College, where he majored in Communications. Nash and his wife Sabrina have five children: Montana, Clint, Chad, Dominic and Alana.

JIM OTTEN Video Operations

im Otten is now in his 25th year with the Raiders. Otten attended Bishop O'Dowd High School in Oakland, lettering three years in baseball. He also played baseball at Chabot College in Hayward as a first baseman and was team captain as a sophomore. His wife Fudgie is also employed by the Raiders.



JOHN OTTEN Video Operations

ohn Otten is now in his 42nd year with the Raiders and his 32nd in a fulltime capacity. The 53-year-old Oakland native attended Bishop O'Dowd High School in Oakland. He studied computer data processing at Chabot College and at Cal State Hayward. At



Bishop O'Dowd, Otten was a varsity quarterback for three seasons and threw the shot and discus in track. Otten and his wife Suzanne have one son.

BOB ROMANSKIEquipment Manager


Bob Romanski is now in his 42nd year with the Raiders and 29th in a full-time capacity. Romanski, 48, was a field house aide in 1969 before becoming a full-time equipment assistant in 1980. A graduate of Marina High in his hometown of San Leandro,



Romanski and his wife Cecilia have one son, Lucas, and one daughter, Abbey.

RICHARD ROMANSKI Assistant Equipment Manager

ichard Romanski is in his fifth decade with the Raiders, having joined the organization in 1963. During two years in the Army at Ft. Belvoir, Va., he was a quarterback and later a coach for Al Davis' outstanding service teams. The Milwaukee native was



all-league in his final two years at Messmer High in football, hockey, boxing, basketball and baseball. He was inducted into the school Hall of Fame in 2002. He was a Catholic All-America at St. Norbert College and was inducted in the school's Hall of Fame in 1988. He taught and coached at a high school in Milwaukee following his Army tour of duty. Romanski has two daughters and two sons, including Bob, who's the Raiders equipment manager.

ERIC SANDERS

Offensive Assistant

ric Sanders is in his first season with The Oakland Raiders after coaching linebackers for the past two years at UC Davis. In 2007, Sanders was a graduate assistant at Utah State. Sanders was involved with the UC Davis program as an undergraduate



and after earning his bachelor's degree in Psychology in 2005. From 2003-05, he was the team's video coordinator and assisted in coaching the offensive line in 2006. A native of San Francisco, Sanders traveled to the Far East in 2005 for coaches clinics with the American Football in China Exchange Association.



WALE ADEFELA EQUIPMENT ASSISTANT



NICK BEACH FOOTBALL OPERATIONS



CHRIS DISANTO STRENGTH & CONDITIONING ASSISTANT



DANNY MOLINA
EQUIPMENT ASSISTANT



CHRIS PEARSON STRENGTH & CONDITIONING ASSISTANT


RAIDERS BUSINESS STAFF

AMY TRASK Chief Executive

my Trask is now in her 23rd season with the Raiders. Trask holds a bachelor's degree in Political Science from the University of California at Berkeley and a Juris Doctorate from the University of Southern California. Trask is the club's chief executive and oversees business operations for the Silver and Black. Her husband's name is Rob.



LANGSTON ADAIR
TICKETING
JOHN ANDREWS
RAIDER IMAGE
FARNOUSH ANSARI
SPONSORSHIPS







FRANCISCO ASCENCIO
TICKETING
MARC BADAIN
FINANCE
KRISTI BAILEY
ADMINISTRATION







CARSON BARNES
TICKETING
KRIS BAYLISS
RAIDER IMAGE
JENNIFER BELLOTTI
TICKETING







JEFF BIRREN
GENERAL COUNSEL
TOM BLANDA
FINANCE/TECHNOLOGY
ROSIE BONE
YOUTH INITIATIVES





VITTORIO DEBARTOLO
BROADCASTING
PAUL ENGL
SPONSORSHIPS
ADAM FELDMAN
TICKETING

SCOTT FINK
BUSINESS AFFAIRS/
COMMUNITY INITIATIVES
JENNIFER HAMILTON
TICKETING
QIAVA HARPER
TICKETING









JOHN HERRERA SENIOR EXECUTIVE BENNY HONG TECHNOLOGY DEWAYNE HOSKIN TICKETING





DONNA MENDOZA
ADMINISTRATION
BRIAN MORAN
RAIDER IMAGE
BRANDI MOUNT
PREMIUM SEATING

CHERYL NICHOLS
SPECIAL PROJECTS
JIM OTTO
SPECIAL PROJECTS
PANOS PAPPAS
TICKETING































MATTHEW PASCO TECHNOLOGY VANDANA PATEL RAIDERETTES CAROLYN PAUL ADMINISTRATION



LEE PIKE
PREMIUM SEATING
ANDREW RENTMEESTER
TICKETING
RYAN ROBBINS
PREMIUM SEATING

JEFF ROMANSKI RAIDER IMAGE SAMANTHA ROMERO TICKETING MARK SHEARER TICKETING

ANDREA STAMPS
PREMIUM SEATING
DANIEL STEIN
TICKETING
MONIKA SWEETWYNE
ADMINISTRATION









KARLA TAI
RAIDER IMAGE
MIKE TAYLOR
PUBLIC RELATIONS DIRECTOR
PAUL TAYLOR
RAIDER IMAGE







SHAWN TESTA
TECHNOLOGY
JEANETTE THOMPSON
BROADCASTING
MONICA TUCKER
TICKETING







ELENA VALENZUELA
MULTI-CULTURAL INITIATIVES
NATHAN VALERIO
RAIDER IMAGE
PAT VALERIO
ADMINISTRATION







DAN VENTRELLE
COUNSEL
ANDRES VILLALOBOS
TICKETING
ED VILLANUEVA
FINANCE








JENNIFER VU
PREMIUM SEATING
MEKA WHITE
SPONSORSHIPS
CRYSTAL WILLIAMS
TICKETING







2010 RAIDERS VETERANS



NNAMDI ASOMUGHA 21 CB

BORN: 7/6/81 6-2 210 RAIDERS: 8 NFL: 8

COLLEGE: CALIFORNIA

Raiders 1st round pick in 2003.

PRO: Raiders top pick in 2003 has established himself as one of the NFL's elite cornerbacks...A three-time AFC Pro Bowl selection...Followed his first Pro Bowl selection as a starter in 2008 with his second straight bid following the 2009 season...Is the sixth cornerback in franchise history to earn three Pro Bowl selections... Has played in 108 games with 85 starts and has 11 interceptions in seven seasons...2009: Named AFC Pro Bowl starter for the second straight season...Tabbed second team All-Pro by the Associated Press...Totaled 34 tackles (30 solo) and seven tackles for a loss...Recorded his 11th career interception and was credited with four passes defensed...Started all 16 games for the second time in his career and the first time since 2005...(9/14) vs. SD: Had two solo tackles, including one for a loss...(9/20) @ KC: Made three solo tackles and had one for a loss...(9/27) vs. DEN: Two solo tackles...(10/4) @ HOU: Credited with two tackles...(10/11) @ NYG: Assisted on one tackle...(10/18) vs. PHI: Made one solo tackle...(10/25) vs. NYJ: Had three solo tackles and assisted on another...(11/1) @ SD: Three solo tackles...(11/15) vs. KC: Had three solo tackles, one for a loss...(11/22) vs. CIN: Had three total tackles (two)...Broke up two passes...Recorded an interception on the game's final play to seal a 20-17 Raider victory...(11/26) @ DAL: Totaled four solo tackles, with one tackle for a loss...(12/6) @ PIT: Recorded two solo tackles...(12/13) vs. WAS: Recorded two solo tackles, including one for a loss...Added a pass defensed...(12/20) @ DEN: Made two solo tackles, including one for a loss...2008: Named All-Pro by the Associated Press...Started 15 games at CB...Inactive (12/28) @ TB due to injury...Collected 40 tackles, had a team-high nine passes defensed and one interception...Received his second Commitment To Excellence Award (2006)...(9/8) vs. DEN: Four solo tackles...(9/14) @ KC: One solo tackle...Defensed a team-high three passes...(9/21) @ BUF: Four solo tackles and assisted on an additional stop...Forced a fumble to thwart a potential scoring drive deep in Raiders territory just before halftime...(9/28) vs. SD: Started at CB but saw limited action due to elbow injury...(10/12) @ NO: One solo tackle...(10/19) vs. NYJ: Made two solo tackles...(10/26) @ BAL: Recorded a solo tackle...(11/2) vs. ATL: Made a season-high seven tackles, four solo...Had one tackle for a loss...(11/9) vs. CAR: Intercepted a pass in the first quarter, had two passes defensed and added a tackle...(11/16) @ MIA: Had two solo tackles, including one for a loss...(11/23) @ DEN: One pass defensed...(11/30) vs. KC: Five solo tackles and one assist...(12/4) @ SD: Made two solo tackles and an assist...One pass defensed...(12/14) vs. NE: Made four solo tackles and defensed two passes...(12/21) vs. HOU: Contributed three tackles (two)...2007: Started 15 games at CB...Inactive (11/11) vs. CHI due to injury...Tallied 34 tackles, defensed seven passes and had an interception, which came against the Vikings (11/18) and resulted in a touchback...(9/9) vs. DET: Made two tackles...(9/16) @ DEN: Five solo tackles and a team-high three passes defensed...(9/23) vs. CLE: Recorded three solo tackles and an assist...(9/30) @ MIA: Had three solo tackles...(10/14) @ SD: Recorded four solo tackles...(10/21) vs. KC: Made two solo tackles...(10/28) @ TEN: One solo tackle...(11/4) vs. HOU: Assisted on one tackle...(11/18) @ MIN: Recorded two solo tackles...Intercepted a pass to halt a Vikings drive at the Raiders 3-yard line...(11/25) @ KC: One pass defensed...(12/2) vs. DEN: Totaled two solo tackles and two passes defensed...(12/9) @ GB: Had three solo tackles...(12/16) vs. IND: Recorded three solo tackles...(12/30) vs. SD: Two

solo tackles...2006: Tied for third in the NFL with eight interceptions...Selected as a Pro Bowl alternate...Named AP Second Team All-Pro...Named to the Sports Illustrated Dr. Z All-Pro Team...Received his first Raiders Commitment to Excellence Award...Started 15 games at CB, recording 50 tackles (48) and led the team with 19 passes defensed...(9/11) vs. SD: Recorded three tackles...(9/17) @ BAL: Inactive, did not play due to injury...(10/1) vs. CLE: Recorded three tackles and his first two career interceptions...(10/8) @ SF: Made three tackles...(10/15) @ DEN: Recorded three tackles...(10/22) vs. AZ: Two tackles and two passes defensed...(10/29) vs. PIT: Had nine tackles, a pass defensed and a 24-yard interception return for a touchdown, the first score of his pro career...(11/6) @ SEA: Recorded one tackle...(11/12) vs. DEN: Had three tackles, one interception and two passes defensed...(11/19) @ KC: Recorded six tackles, one sack, a pass defensed and a forced fumble...(11/26) @ SD: Posted one tackle, an interception and three passes defensed...(12/3) vs. HOU: Recorded two tackles...(12/10) @ CIN: Had two tackles, two interceptions and three passes defensed...(12/17) vs. STL: Recorded one tackle and three passes defensed...(12/23) vs. KC: Four tackles, one interception and one pass defensed...(12/31) @ NYJ: Seven tackles and one pass defensed...2005: Started all 16 games at CB and recorded 60 tackles (55) and led the team with 14 passes defensed...Set a career-high with three pass deflections in Week 3 at Philadelphia and tied it in Week 8 at Tennessee...(9/8) @ NE: Registered eight tackles (seven)...Also played on special teams...(9/18) vs. KC: Contributed two solo tackles...Also played on special teams...(9/25) @ PHI: Recorded three solo tackles and three passes defensed...Also played on special teams...(10/2) vs. DAL: Registered four solo tackles and played on special teams...(10/16) vs. SD: Contributed three solo tackles and an assist... Played on special teams...(10/23) vs. BUF: Three solo tackles and one pass defensed...Also played on special teams...(10/30) @ TEN: Recorded one tackle and three passes defensed...Played on special teams...(11/6) @ KC: Registered five solo tackles and a pass defensed...(11/13) vs. DEN: Contributed four solo tackles and played on special teams...(11/20) @ WAS: Tallied five solo tackles, an assist and one pass defensed...Also played on special teams...(11/27) vs. MIA: Had pair of solo tackles and played on special teams...(12/4) @ SD: Registered five solo tackles, a pass defensed and played on special teams...(12/11) @ NYJ: Contributed four solo tackles and played on special teams...(12/18) vs. CLE: Three solo tackles and one pass defensed...Also played on special teams...(12/24) @ DEN: Recorded four total tackles, three solo, and one pass defensed...Played on special teams...(12/31) vs. NYG: Registered a pair of solo tackles and two passes defensed...Also played on special teams...2004: Played in all 16 games, starting seven...Totaled 39 tackles (33) on defense...Picked up first NFL sack in Week 2 against Buffalo...Forced an interception in Week 16 at Kansas City...(9/12) @ PIT: Played at CB and on special teams...Recorded one special teams tackle...(9/19) vs. BUF: Played at CB, making two tackles, and teamed on a sack for an 8-yard loss...Also played on special teams...(9/26) vs. TB: Played at CB, recording three tackles and one pass defensed and played on special teams...(10/3) @ HOU: Started at SS when team opened in "nickel" package, recording two tackles...Also played on special teams...(10/10) @ IND: Played at CB, making two tackles...Played on special teams...(10/17) vs. DEN: Played at CB, making three tackles...Recorded a tackle on special teams...(10/24) vs. NO: Played at CB, making one tackle...Also played on special teams...(10/31) @ SD: Started at SS, making six tackles and recorded one tackle on special teams...(11/7) @ CAR: Started at CB, making two tackles...Recorded his first career blocked punt in the first quarter, setting up a touchdown...(11/21) vs. SD: Played at CB and on special teams...(11/28) @ DEN: Started at CB when the team opened in a "dime" package and recorded two tackles...Also played on special teams...(12/5) vs. KC: Played at CB, making one stop...Recorded one pass defensed and played on special teams...(12/12) @ ATL: Played at CB and on special teams...(12/19) vs. TEN: Started at CB, making 10 solo tackles...Also recorded a tackle on special teams...(12/25) @ KC: Started at CB, making five tackles... Forced an interception on the second play of the game when he hit the WR as the ball arrived, causing the ball to bounce up and into the arms of a teammate...Credited with a halfsack...Also played on special teams...(1/2/05) vs. JAX: Started at CB, making three solo tackles and one pass defensed...Also played on special teams...2003: Played in 15 games with one start at FS...Tallied 25 tackles on defense, with three stops and a fumble recovery on special teams...(9/7) @ TEN: Inactive...(9/14) vs. CIN: Played at CB for the first time in his pro career and made four tackles...Also played on special teams...(9/22) @ DEN: Played at

DB and on special teams...(9/28) vs. SD: Played at CB and on special teams, making one stop...(10/5) @ CHI: Played on special teams, making one stop...(10/12) @ CLE: Played at DB, making two tackles...Also played on special teams...(10/20) vs. KC: Played at DB and on special teams, making one stop...(11/2) @ DET: Played on special teams, recovering one fumble...(11/9) vs. NYJ: Played at DB, making two stops, and played on special teams...(11/16) vs. MIN: Played at DB and on special teams...(11/23) @ KC: Played at DB, making three tackles...Also played on special teams...(11/30) vs. DEN: Made his first career start at FS, making four stops...(12/7) @ PIT: Played at DB, had two stops...Also played on special teams...(12/14) vs. BAL: Played at DB, making four tackles...Also played on special teams...(12/22) vs. GB: Played at CB, had three tackles...Also played on special teams...(12/28) @ SD: Saw action at DB, making one tackle...Also played on special teams...Selected by the Raiders in the first round (31st overall) of the 2003 NFL Draft.

COLLEGE: Finished his career with 187 tackles (133 solo), three sacks, 19 stops behind the line of scrimmage, seven interceptions for 134 yards in returns, 15 pass deflections, two fumble recoveries and a forced fumble in 41 games...Returned three interceptions for touchdowns...As a senior, finished fourth on the team with 53 tackles (42), including five stops for losses of 21 yards...Gained 85 yards on three interception returns and led Cal with 10 pass deflections...Caused a fumble and recovered two others...Deflected a pass and returned an interception 85 yards for a touchdown vs. Arizona State...Recorded 54 tackles (40) with three interceptions for 11 yards, a pass deflection and had seven stops for losses of 15 yards as a junior free safety...Also blocked a field goal attempt vs. Arizona...Collected seven tackles (five), including two stops for minus-3 yards and picked off two passes, returning one 16 yards for a touchdown in the Big Game against Stanford...As a sophomore, started at free safety, leading the team with 76 tackles (48), including three sacks for minus-16 yards and seven stops for losses of 31 yards...Returned an interception 31 yards and deflected five passes...Caused and recovered a fumble...Earned Pac-10 Conference Defensive Player of the Week honors as he returned an interception 31 yards for a touchdown, deflected two passes and totaled seven tackles (four) vs. UCLA...Saw action in eight games as a freshman reserve safety...Recorded four tackles (three)...Business Management major.

PERSONAL: One of the nation's most highly recruited defensive backs in 1999 as a senior at Narbonne High School in Los Angeles...First team all-state selection by Student Sports Magazine and one of the top-20 defensive backs in the country by Super Prep as a member of its All-American team...Finished his senior year with 86 tackles and seven interceptions, returning one 98 yards for a school record...Caused eight fumbles and recovered six others as a senior...Also returned two kickoffs and one punt for touchdowns...Had 23 receptions for 408 yards and six touchdowns on offense...Saw action at quarterback, completing 14 of 22 passes for 192 yards and two scores...Played in the California-Texas Shrine All-Star Game...Also a standout basketball player who earned all-league honors as a junior and senior guard...Nigerian name means "Jesus Lives"...Older brother, Chijioke, was a cornerback at Stanford...Cousin is former California teammate and ex-Raiders running back Adimchinobi Echemandu...Also a cousin of former California and San Francisco 49ers wide receiver lheanyi Uwaezuoke.

YEAR	TEAM	GP	GS	SACKS	YDS	FF	FR	INT	YDS	PD
2003	OAK	15	1	0.0	0.0	0	0	0	0	0
				0.0		U	U	U	U	
2004	OAK	16	7	1.0	8.0	0	0	0	0	3
2005	OAK	16	16	0.0	0.0	0	0	0	0	14
2006	OAK	15	15	1.0	11.0	1	0	8	59	11
2007	OAK	15	15	0.0	0.0	0	0	1	10	7
2008	OAK	15	15	0.0	0.0	1	0	1	0	9
2009	OAK	16	16	0.0	0.0	0	0	1	0	4
NFL TO	TALS	108	85	2.0	19.0	2	0	11	69	48

CAREER SINGLE GAME HIGHS

Interceptions: 2, twice, last (12/10/06) @ CIN

Return Yards: 24 (10/29/06) vs. PIT

Forced Fumbles: 1, twice, last (9/21/08) @ BUF

Tackles: 11 (12/19/04) vs. TEN

Passes Defensed: 3, six times, last (9/16/07) @ DEN

Sacks: 1, twice, last (11/19/06) @ KC **Touchdowns:** 1 (10/29/06) vs. PIT

ON THE PICK

No Oakland Raider has picked off more passes over the last four years than Nnamdi Asomugha:

PL	AYER	POS	INT
1)	Nnamdi Asomugha	СВ	11
2)	Thomas Howard	LB	7
3)	Kirk Morrison	LB	7
4)	Chris Johnson	CB	6
5)	Michael Huff	FS	4



KHALIF BARNES

6-5 325

RAIDERS: 2 NFL: 6
COLLEGE: WASHINGTON

Jacksonville, 2005-08.

BORN: 4/21/82


Signed by Raiders as a free agent in March, 2009.

PRO: Veteran offensive lineman spent four seasons with Jacksonville before joining the Raiders in 2009...Career totals include 66 games played with 59 starts...2009: Saw action in six games with two starts in first season with the Raiders...Inactive for nine contests...(9/27) vs. DEN: Made Raiders debut, playing on special teams...(10/4) @ HOU: Played on special teams...(10/11) @ NYG: Played at T and contributed on special teams...(10/18) vs. PHI: Played at T and on special teams...Helped Raiders total 116 rushing yards...(10/25) vs. NYJ: Made first start of the season at RT...(11/1) @ SD: Started at RT...2008: Started all 16 games at LT with Jacksonville...Helped two running backs rank among the AFC's top-20 rushers...(9/21) @ IND: Part of an offensive line that allowed no sacks...Helped RB rush for a season-high 121 yards...(10/12) @ DEN: Helped pave the way for RB to rush for 125 yards and two touchdowns...Pass blocking helped QB throw for 276 yards and a touchdown on 25 completions...(11/9) @ DET: Blocking allowed RBs to rush for a combined 150 yards and three touchdowns...Part of an offensive line that allowed just one sack...(11/23) vs. MIN: Pass blocking helped QB throw for a career-high 317 yards...2007: Played in a career-high 16 games with 14 starts...Only Jacksonville offensive lineman to play in all 16 games...Part of an offensive line that allowed only 31 sacks, the third-fewest in team history...Helped QB set single-season franchise records for passer rating (102.2) and highest completion percentage (64.0)...Jaguars ranked second in the NFL with 2,391 rushing yards (149.4 per game), the second-most in team history...Helped pave the way for a 4.7-yard average per rush, which ranked first in the AFC and third in the NFL...Jaguars also led the NFL with six rushes of 50-plus yards and ranked second with 68 rushes of 10-plus yards...(9/23) @ DEN: Suffered ankle injury in the second quarter...(10/7) @ KC: Played only on FG/PAT unit due to ankle injury...(10/14) vs. HOU: Blocked for running game that produced 244 yards on 26 carries (9.4), the highest single-game average in franchise history...Member of an offensive

line that didn't allow a sack in consecutive games for the first time in franchise history... Also accomplished the feat on (12/9) vs. CAR and (12/16) @ PIT...Postseason: (1/5/08) @ PIT: Started AFC Wild Card Game at left tackle...(1/12/09) @ NE: Starter in AFC Divisional Playoff Game...2006: Started 15 games at left tackle...Helped Jaguars set a single-season franchise record with 2,541 rushing yards (158.8 per game)...Helped pave the way for a franchise record 5.0-yard rushing average...Part of an offensive line that allowed only 30 sacks, the second-fewest in team history...(11/12) vs. HOU: Inactive, ending a streak of 20 consecutive starts...(12/10) vs. IND: Part of an offensive line that led Jaguars to a franchise-record 375 rushing yards, one of two 200-yard rushing games on the season...2005: Played in 13 games with 12 starts at left tackle as a rookie...Did not allow a sack in his first 11 starts... Postseason: (1/7/06) @ NE: Started in the AFC Wild Card Game...Played the entire second half with a broken leg...Selected by the Jaguars in the second round (52nd overall) of the 2005 NFL Draft.

COLLEGE: Started at both right and left tackle at Washington...Moved from defensive tackle as a redshirt freshman...Allowed just three sacks in final two seasons...Anchored offensive line at left tackle for the first five games of senior season before fracturing his wrist...An All-Pac-10 Conference honorable mention selection as a junior at left tackle...Criminal Justice major.

PERSONAL: Attended Mount Miguel (Spring Valley, Calif.) High School...Recorded 120 tackles and nine sacks as a defensive lineman as a senior...Member of the San Diego Union-Tribune's All-Academic first team...Named all-league and All-CIF in 1998 and 1999...Voted the conference's defensive most valuable player...Also lettered in basketball...Sister, Ijlal, played basketball at San Diego State and brother, Ahmad, played football at Texas Southern.



MICHAEL BENNETT

32 RB

BORN: 8/13/78 5-9 205

RAIDERS: 1 NFL: 10
COLLEGE: WISCONSIN

Minnesota, 2001-05; Kansas City, 2006-07; Tampa Bay, 2007-08; San Diego, 2008-09.

Signed by Raiders as a free agent in May, 2010.

PRO: Former Pro Bowl running back enters 10th NFL season, first with Raiders...Career totals include 3,692 rushing yards on 840 carries (4.4 avg.) and 13 touchdowns in 100 career games...Also has 157 career receptions for 1,285 yards and six touchdowns...Earned Pro Bowl selection after rushing for 1,296 yards with Minnesota in 2002...2009: Played in six games with the San Diego Chargers...Rushed for 65 yards on 23 carries...Also had six receptions for 65 yards (10.8)...(1/3/10) vs. WAS: Played in 100th career game...Had four receptions for 62 yards, including a season-long 33-yard catch...2008: Signed with San Diego, but did not play after seeing action in five games with Tampa Bay...(10/12) vs. CAR: Had five carries for 11 yards...2007: Split the season between Kansas City and Tampa Bay...Played in 14 games with one start...Rushed for 189 yards on 41 carries and one touchdown in eight games with the Buccaneers...(10/28) vs. JAX: Started 50th career game at RB...Had a 19-yard touchdown run...(12/16) vs. ATL: Rushed for a season-high 65 yards on 10 carries (6.5), including a 28-yard run...(12/30) vs. CAR: Had a 23-yard touchdown reception...Postseason: (1/6/08) vs. NYG: Saw action in NFC Divisional Playoff Game...2006: Played in 11 games with Kansas City...Rushed for 200 yards on 36 carries (5.6)...Also had nine receptions for 77 yards...(11/23) vs. DEN: Rushed twice for 56 yards, including a season-long 41-yard run...(12/3) @ CLE: Had four receptions for 33 yards...Postseason: (1/6/07) @ IND: Had a 12-yard reception in AFC Wild Card Game...2005: Played in all 16 games with six starts in final season with Minnesota...Rushed 126 times for 473 yards and three touchdowns...Caught 27 passes for 124 yards and two scores...(11/6) vs. DET: Rushed for 106

yards on 18 carries (5.9)...Had a long run of 31 yards...Also caught a 5-yard touchdown pass...(12/4) @ DET: Totaled 79 rushing yards on a season-high 22 carries with one touchdown...Also caught a 5-yard touchdown pass...(12/11) vs. STL: Carried the ball 18 times for 70 yards and one touchdown...(1/1/06) vs. CHI: Broke off a 61-yard touchdown run...Totaled 82 rushing vards on six carries (13.7)...2004; Saw action in 11 games with seven starts...Accumulated 276 yards on 70 carries with one touchdown...Also had 21 receptions for 207 yards and one touchdown...(10/31) vs. NYG: Had a 10-yard touchdown run...Registered a career-high six receptions for 18 yards...(12/19) @ DET: Rushed 13 times for 51 yards...Also totaled three receptions for 51 yards (17.0), including a 30-yard catch...(12/24) vs. GB: Set season-highs with 92 rushing yards on 17 carries (5.4)...Also had three catches for 67 yards (22.3), including a 38-yard touchdown reception...Postseason: (1/9/05) @ GB: Made postseason debut, starting at RB in NFC Wild Card Game...Carried the ball nine times for 31 yards...(1/16/05) @ PHI: Started at RB in NFC Divisional Playoff Game...Rushed for 37 yards on eight carries...2003: Played in eight games with seven starts...Missed first half of the season due to injury...Totaled 447 rushing yards on 90 carries (5.0) and one touchdown...Also had 12 receptions for 132 yards (11.0)...(11/16) @ OAK: Hauled in two passes for 59 yards including a season-long 40-yard reception on a screen pass...(11/23) vs. DET: Had 15 carries for 73 yards and one touchdown...Scored on a 25-yard run...(11/30) @ STL: Totaled 98 yards on 14 carries (7.0)...Had a season-long 28-yard run...(12/7) vs. SEA: Set season highs with 25 carries for 103 yards...Added two receptions for 12 yards...2002: Earned Pro Bowl bid after establishing career highs with 1,296 rushing yards on 255 carries (5.1) and five touchdowns...Rushing total marked the second highest in franchise history...Added 37 receptions for 351 yards (10.3)...Ranked third in the NFC with 1,647 yards from scrimmage...Posted four straight 100-yard rushing games...Started all 16 games at RB...(9/29) @ SEA: Carried the ball 15 times for 91 yards (6.1), including a 22-yard run...(10/13) vs. DET: Totaled 68 yards on 16 carries...Also had four receptions for 70 yards (17.5), including a 45-yard touchdown...(10/27) vs. CHI: Rushed for 106 yards on a career-high 29 carries... Matched a career high with six receptions for 30 yards...(11/3) @ TB: Ran for 114 yards on just 10 carries (11.4)...Scored on a career-long 85-yard touchdown run...Rushing average was the third highest single-game mark in franchise history...(11/10) vs. NYG: Rushed for a career-high 167 yards on 15 carries (11.1)...Broke off a 78-yard touchdown run...Yardage total was the second most in Vikings history...(11/17) vs. GB: Posted fourth straight 100-yard rushing effort...Registered 130 rushing yards on 20 carries (6.5)...Had a 62-yard run...(12/1) vs. ATL: Carried the ball 18 times for 86 yards and a touchdown...(12/8) @ GB: Notched fifth 100-yard rushing game of the season...Totaled 120 yards on 19 carries (6.3)...(12/15) @ NO: Registered three receptions for 61 yards (20.3), including a 35-yard catch...(12/29) @ DET: Rushed for 82 yards on 19 carries...Caught three passes for 31 yards (10.3)...2001: Started 13 games as a rookie...Totaled 682 rushing yards on 172 carries...Also had 29 receptions for 226 yards and one touchdown...(9/9) vs. CAR: Made NFL debut and first career start at RB...Rushed for 37 yards on 11 carries...(11/25) vs. CHI: Registered 75 yards on 12 carries (6.3)...(12/2) @ PIT: Had a career-long 80-yard touchdown reception...(12/9) vs. TEN: Posted first career 100-yard rushing game...Totaled 113 yards on 16 carries (7.1) with two touchdowns...Scored on a 31-yard touchdown run...(12/30) @ GB: Registered 104 rushing yards on 25 carries...Had a 23-yard run...Selected by the Vikings in the first round (27th overall) of the 2001 NFL Draft.

COLLEGE: Played 23 games at Wisconsin, totaling 1,979 yards on 367 carries (5.4 avg.) with 15 touchdowns...Member of three Big Ten title teams...Started 11 games as a junior, rushing 310 times for 1,681 yards, the third-highest single season total in Badgers history... Rushed for 100 or more yards in eight of 11 games...Played in 12 games as a sophomore, recording 57 carries for 298 yards (5.2) with four touchdowns and one reception for 29 yards...Won the Big Ten track & field indoor 60-meter and 200-meter titles and the outdoor 100-meter and 200-meter titles in 2000...Named Big Ten track & field indoor Athlete of the Year in 2000...Consumer Science major.

PERSONAL: All-state selection at Milwaukee Tech (Wisc.) High School...Ranked as the top player in Wisconsin as a senior by USA Today...Rushed for 4,200 yards and had 20 interceptions...Set state records in the 100-meter and 200-meter dashes during the 1998 state meet...Ranked second nationally among high school athletes in the 100 and 200 meters

according to Track & Field News...Uncle, Tony Bennett, was an NFL linebacker, playing for Indianapolis and Green Bay.

RUSHING									RECEIVING							
YEAR	TEAM	GP	GS	ATT	YDS	AVG	LG	TD	NO	YDS	AVG	LG	TD			
2001	MIN	13	13	172	682	4.0	31	2	29	226	7.8	80	1			
2002	MIN	16	16	255	1,296	5.1	85	5	37	351	9.5	45	1			
2003	MIN	8	7	90	447	5.0	28	1	12	132	11.0	40	0			
2004	MIN	11	7	70	276	3.9	25	1	21	207	9.9	38	1			
2005	MIN	16	6	126	473	3.8	61	3	27	124	4.6	20	2			
2006	KC	11	0	36	200	5.6	41	0	9	77	8.6	14	0			
2007	KC/TB	14	1	61	241	4.0	28	1	15	101	6.7	23	1			
2008	TB/SD	5	0	7	12	1.7	4	0	1	2	2.0	2	0			
2009	SD	6	0	23	65	2.8	14	0	6	65	10.8	33	0			
NFL T	OTALS	100	50	840	3,692	4.4	85	13	157	1,285	8.2	80	6			

CAREER SINGLE GAME HIGHS

Rushing Attempts: 29 (10/27/02) vs. CHI* Rushing Yards: 167 (11/10/02) vs. NYG* Rushing Touchdowns: 2 (12/9/01) vs. TEN*

Longest Rush: 85 (11/3/02) @ TB*

Receptions: 6, three times, last (10/31/04) vs. NYG*

Receiving Yards: 80 (12/2/01) @ PIT*

Receiving Touchdowns: 1, six times, last (12/30/07) vs. CAR**

* — with Minnesota ** — with Tampa Bay



SHAUN BODIFORD

I U WF

BORN: 5/4/82 5-11 185
RAIDERS: 1 NFL: 4
COLLEGE: PORTLAND STATE

Detroit, 2006; Green Bay, 2006-07.

Signed by Raiders as a free agent in November, 2009.


PRO: Receiver with NFL experience has seen time with five teams in four seasons...2009: Spent training camp with the New York Giants...Signed to Raiders practice squad on 11/4...Did not see time on the active roster...2008: Placed on Injured Reserve during training camp with Green Bay...2007: Played in six games with the Packers, making first career reception for 13 yards and returning two kickoffs for 41 yards...Released by Green Bay following training camp, but re-signed after a brief stint on Washington's active roster...(12/30) vs. DET: Made first career reception for 13 yards...2006: Played in six games as a rookie, three each with Green Bay and Detroit...Totaled five kickoff returns for 81 yards and six punt returns for 25 yards with the Packers...Made three tackles on special teams...(10/1) @ STL: Made NFL debut with Detroit...Signed by the Lions as an undrafted rookie free agent.

COLLEGE: Played two seasons at Portland State...Started all 22 games, making at least one catch in every game...Totaled 91 receptions for 1,132 yards and 10 touchdowns... Returned 48 kickoffs for 1,091 yards...Named first team All-Big Sky Conference as a senior...Led Vikings with 51 receptions and 545 yards with five touchdowns...Returned 30 kickoffs for 724 yards, averaging 24.1 yards per return...Had 13 touchdowns in 110 total touches receiving and rushing...A team captain...Originally signed with Portland State out

of high school but first attended Butte (Calif.) Junior College for two years...Communications Studies major.

PERSONAL: Lettered in football and track at Federal Way (Wash.) High School...Named team's offensive player of the year as a senior...Rushed for 970 yards and 12 touchdowns on 133 carries to earn second team All-League honors...Also named All-League as a cornerback with 65 tackles, 10 passes defensed and five interceptions.

RECEIVING													
YE	AR	YDS	ΑV	G	LG	TD							
20	06	DET/GB		6	()	0	0	0	.0	0	0	
20	07	WAS/GB		6	C)	1	13	13	.0	13	0	
20	08	GB		-		-	-	-		-	-	-	
20	09	DNP		-		•	-	-		-	-	-	
NF	L TOTALS			12	C)	1	13	13	.0	13	0	
PUNT RETURNS KICKOFF RETURNS													
YEAR	TEAM	NO	FC	YDS	AVG	LG	TD	- 1	NO	YDS	AVG	LG	TD
2006	DET/GB	6	1	25	4.2	16	0		5	81	16.2	22	0
2007	WAS/GB	0	0	0	0.0	0	0		2	41	20.5	22	0
2008	GB	-	-	-	-	-	-		-	-	-	-	-
2009	DNP	-	-	-	-	-	-		-	-	-	-	-
NFL TO	TALS	1	25	4.2	16	0		7	122	17.4	22	0	



KYLE BOLLE

6-3 220

BORN: 6/17/81 NFL: 8 **RAIDERS: 1 COLLEGE: CALIFORNIA**

Baltimore, 2003-08: St. Louis, 2009.

Signed by Raiders as a free agent in April, 2010.

PRO: Veteran quarterback and former first round draft pick enters eighth NFL season, first with the Raiders...Has played in 60 games with 46 starts in seven seasons with Baltimore and St. Louis...Still ranks as Baltimore's all-time passing leader with 746 completions, 1,311 attempts and 7,846 passing yards...Career totals include 8,745 yards on 844 for 1,487 passing and 48 touchdowns...2009: Totaled 899 yards on 98-for-176 passing and three touchdowns with St. Louis...Played in seven games with four starts...(9/27) vs. GB: Made Rams debut, completing 16 of 31 pass attempts for 164 yards and two touchdowns...Also rushed for 31 yards on four carries...(10/4) @ SF: Started at QB...Totaled 108 yards on 13-for-24 passing...(10/11) vs. MIN: Completed 20 of 31 attempts for 209 yards...(11/29) vs. SEA: Started at QB...Set career highs by completing 28 of 46 attempts...Passed for 282 yards and a touchdown...(12/6) @ CHI: Started at QB...Passed for 113 yards, completing 17 of 32...2008: Placed on Injured Reserve by Baltimore during the preseason...2007: Saw action in 12 games with eight starts for the Ravens...Completed 168 of 275 passes for a career-best 61.1 completion percentage...Passed for 1,743 yards and nine touchdowns...Also rushed 19 times for 89 yards...(9/16) vs. NYJ: Completed 23 of 35 passes for 185 yards and two touchdowns...Posted a 97.9 QB rating...(10/14) vs. STL: Totaled 184 yards on 18-for-30 passing...Piloted six scoring drives in a Baltimore win...(11/18) vs. CLE: Started at QB, completing 22 of 41 passes for 279 yards and one touchdown...(12/3) vs. NE: Posted a 105.3 QB rating...Completed 15 of 23 passes for 210 yards and two touchdowns...(12/16) @ MIA: Tossed a touchdown pass for the fifth straight game...Totaled 159 yards on 10for-19 passing...2006: Played in five games...Was 33 of 55 passing for 485 yards and five

touchdowns...Posted a career-best 104.0 QB rating...(9/10) @ TB: Saw action but did not attempt a pass in season opener...(10/15) vs. CAR: Entered game for an injured Steve Mc-Nair and completed 17 of 31 passes for 226 yards and three touchdowns...Also rushed six times for 27 yards...Had a 62-yard touchdown pass, which marked the third longest of his career...(11/26) vs. PIT: Completed all three pass attempts for 21 yards...(12/17) vs. CLE: Posted a 112.8 QB rating, passing for 238 yards and two touchdowns...Completed 13 of 21 attempts...Had a career-long 77-yard touchdown pass and a 42-yard completion to set up a Ravens field goal...2005: Started nine games, missing seven contests due to an injury suffered in the season opener...Totaled 1,799 yards on 171-for-293 passing and 11 touchdowns...Inactive from 9/18-11/6...Named FedEx Air NFL Player of the Week for his performance (12/25) vs. MIN...Also rushed 23 times for 66 yards and one touchdown...(9/11) vs. IND: Was 15 of 23 passing for 141 yards...(11/13) @ JAX: Returned to starting lineup, completing 19 of 33 attempts for 142 yards...(11/20) vs. PIT: Completed 21 of 36 attempts for 163 yards and one touchdown...Also rushed six times for 17 yards...Led Ravens on four scoring drives...(11/27) @ CIN: Was 18 of 32 passing for 211 yards and three touchdowns... Completed 14 passes for 174 yards and all three scores in the second half...(12/4) vs. HOU: Totaled 198 yards on 17-for-33 passing...Guided an eight-play, 67-yard drive that led to a game-winning field goal near the end of regulation...(12/19) vs. GB: Completed 19 of 27 attempts for 253 yards and three touchdowns...Posted a career-high 136.8 QB rating...(12/25) vs. MIN: Named FedEx Air NFL Player of the Week after passing for 289 yards and three touchdowns...Completed 24 of 34 attempts and posted a 113.5 QB rating...Set a career high with a 70.6 completion percentage...Led Ravens on touchdown drives of 73, 75 and 79 yards...Had touchdown passes of 39 and 47 yards...2004: Started all 16 games, becoming first Ravens QB since 1996 to start every regular season game...Established career highs by completing 258 of 464 attempts for 2,559 yards and 13 touchdowns...Also rushed 53 times for 189 yards and one touchdown...Set franchise record with a 2.4 interception percentage...(9/26) @ CIN: Totaled 126 yards and one touchdown on 11-for-18 passing...Ran for his first career rushing touchdown in the second quarter...(10/4) vs. KC: Posted a 108.5 QB rating...Completed 10 of 17 attempts for 154 yards and a touchdown...(11/14) @ NYJ: Was 19-for-33 passing for 213 yards and two touchdowns...Completed passes to eight different receivers...Rushed twice for five yards...(11/21) vs. DAL: Was 23 of 34 passing for 232 yards and two touchdowns...Marked second straight game with two touchdown passes...(12/12) vs. NYG: Set a career high with four touchdown passes...Completed 18 of 34 attempts for 219 yards...2003: Saw action in 11 games as a rookie, starting the first nine games...Season totals included 1,260 yards on 116 of 224 attempts and seven touchdowns...Also rushed 30 times for 62 yards...Inactive due to injury from 11/16-12/14...(9/7) @ PIT: Made his NFL debut and first career start...Completed 22 of 43 passing for 152 yards and a touchdown...Also rushed five times for 14 yards...First career touchdown pass was a 5-yard strike...(9/14) vs. CLE: Went 7-for-17 passing for 78 yards...(10/19) @ CIN: Set a career high with 302 yards on 15 of 27 passing and two touchdowns...Had a career-long 73-yard touchdown pass in the fourth quarter...Became just the fourth Ravens QB to pass for 300 or more yards in a game...Selected by the Ravens in the first round (19th overall) of the 2003 NFL Draft.

COLLEGE: Had a breakout senior campaign at California, completing 225 of 421 passes for 2,815 yards, 28 touchdowns and 10 interceptions for a 126.8 QB rating...Started every game, with only former Raider Pat Barnes (3,499) throwing for more yards in a season and more touchdown passes (31) in a season...Had an outstanding game against Washington, going 13 of 24 passing for 266 yards and five touchdowns, which ranked third on the school's game record list...Also tossed five touchdowns against Arizona State...In 42 games, completed 622 of 1,301 passes for 7,980 yards, 64 touchdowns and 48 interceptions...Finished college career ranked second in California program history in passing yards...His 64 touchdowns topped the previous school career record of 54 set by Barnes (1993-96)...Gained 7,811 yards in total offense, the second best total in school annals...All-Pac 10 second team selection as a senior...Named California's Offensive MVP...Academic All-Pac 10 honorable mention as a junior...Recipient of the team's Ken Cotton Award (most courageous) and the Frank Schlessinger Coaches Award (athletic, academic excellence and community service)...Finished season in seventh place on the Bears career passing list with 5,147 yards...Carried the ball 77 times for 191 yards (2.5) and a score...American Studies major with emphasis in Education.

PERSONAL: Earned California State Player of the Year honors after an outstanding 1998 season at Hart (Newhall, Calif.) High School...Led Hart to the Southern Section Division IV title with a 13-1 record...Passed for a single season state record of 4,838 yards, including 59 touchdowns (second most in California history) and just three interceptions his senior season, en route to earning the California State Player of the Year Award...Ended the season completing 290 of 454 passes (63.9)...Considered the best prospect to emerge from the San Fernando Valley since John Elway (Granada Hills High School) in the late 1970s...Rated the No. 1 QB prospect in the nation by PrepStar and was that publication's national Offensive Co-Player of the Year...SuperPrep Far West Offensive Player of the Year, ranking as the region's No. 1 overall prospect in the West...Earned Parade All-American honors...Member of the Long Beach Press-Telegram "Best in the West" team...Started at safety as a junior... Played defense the last few games of the 1998 season, registering a crucial interception in the final minute of the section championship game...Father, Bob Boller, is a former nationally-ranked high jumper who cleared the 7-foot barrier.

					F	PASSING	G						
YEAR	TEAM	GP	GS	ATT	CMP	PCT	YDS	YDS/ATT	TD	INT	LG	RATING	
2003	BAL	11	9	224	116	51.8	1,260	5.6	7	9	73	62.4	
2004	BAL	16	16	464	258	55.6	2,559	5.5	13	11	57	70.9	
2005	BAL	9	9	293	171	58.4	1,799	6.1	11	12	47	71.8	
2006	BAL	5	0	55	33	60.0	485	8.8	5	2	77	104.0	
2007	BAL	12	8	275	168	61.1	1,743	6.3	9	10	53	75.2	
2008	BAL	-	-	-	-	-	-	-	-	-	-	-	
2009	STL	7	4	176	98	55.7	899	5.1	3	6	35	61.2	
NFL TO	TALS	60	46	1,487	844	56.8	8,745	5.9	48	50	77	70.6	
	RUSHING												
	YEAR	TEAN	/		ATT	YDS	Δ	VG	LG		TD		
	2003	BAL			30	62		2.1	15		0		
	2004	BAL			53	189		3.6	19		1		
	2005	BAL			23	66		2.9	9		1		
	2006	BAL			22	34		1.5	10		0		
	2007	BAL			19	89		4.7	15		0		
	2008	BAL			-	-		-	-		-		
	2009	STL			13	76		5.8	16		0		
	NFL TOTALS 160					516		3.2	19		2		

CAREER SINGLE GAME HIGHS

Passing Attempts: 46 (11/29/09) vs. SEA** Passing Completions: 28 (11/29/09) vs. SEA**

Passing Yards: 302 (10/19/03) @ CIN* Passing Touchdowns: 4 (12/12/04) vs. NYG* Longest Completion: 77 (12/17/06) vs. CLE* Rushing Attempts: 9 (12/17/06) vs. CLE* Rushing Yards: 34 (9/19/04) vs. PIT* Longest Rush: 19 (9/26/04) @ CIN*

Rushing Touchdowns: 1, twice, last (12/4/05) vs. HOU*

* — with Baltimore ** — with St. Louis



RYAN BOSCHETTI

73 DT

BORN: 10/7/81

6-4 310

RAIDERS: 1

NFL: 6

COLLEGE: UCLA

Washington, 2004-08; New York (UFL), 2009. Signed by Raiders as a free agent in May, 2010.

PRO: Bay Area native was in training camp with the Raiders in 2009...Spent five seasons as a reserve for the Washington Redskins, seeing action in 22 career games with two starts...2009: In training camp with the Raiders...Played with the New York Sentinels of the United Football League (UFL)...2008: Saw action in three games with Washington, making a pair of tackles...Released by Redskins before regular season, but re-signed on 11/25...(11/30) vs. NYG: Collected one solo tackle...(12/7) @ BAL: Posted one solo tackle...2007: Played in one game...Inactive for 15 contests...2006: Appeared in two regular season games...Collected three tackles, including two solo stops...Inactive for 13 contests...2005: Saw action in 13 games and one postseason contest at DT...Made one start...Posted seven tackles, including four solo stops...(12/4) @ STL: Started at DT...Postseason: (1/14/06) @ SEA: Appeared in NFC Divisional Playoff Game...2004: Split time between the practice squad and active roster as a rookie...Saw action in three games...(11/28) @ PIT: Made his NFL debut and collected four tackles...(12/12) vs. PHI: Made his first career start...Signed by the Redskins as an undrafted rookie free agent.

COLLEGE: Played in all 13 games as a senior at UCLA and finished the season ranked eighth on the Bruins with 43 tackles (32 solo)...Also recorded 2.5 sacks, eight tackles for a loss and a blocked punt...Recorded 23 tackles as a junior to rank fourth among Bruin defensive linemen...Made his first career start against Oregon and was credited with four tackles, including one sack and a tackle for a loss...Played two seasons (2000-01) of junior college football at College of San Mateo...Political Science major.

PERSONAL: Attended Carlmont (Belmont, Calif.) High School...Lettered three times in football and named first team all-league, all-county and all-state as a defensive lineman...Served as team captain in football, baseball and basketball...Earned two letters in track and was named Carlmont's Athlete of the Year for football, basketball and baseball as a senior... Active in his hometown community of Belmont...Married with a daughter and son.

YEAR 2004	TEAM WAS	GP 3	GS	SACKS	YDS	FF	FR
		3	- 1	0.0			
0005				0.0	0.0	0	0
2005	WAS	13	1	0.0	0.0	0	0
2006	WAS	2	0	0.0	0.0	0	0
2007	WAS	1	0	0.0	0.0	0	0
2008	WAS	3	0	0.0	0.0	0	0
2009	DNP	-	-	-	-	-	-
NFL TOTALS		22	2	0.0	0.0	0	0

CAREER SINGLE GAME HIGHS

Tackles: 4, twice, last (10/15/06) vs. TEN



JEROME BOYD

BORN: 5/26/86

225 6-2

RAIDERS: 1 NFL: 1


COLLEGE: OREGON

Signed by Raiders as a free agent in May, 2009.

PRO: Young defensive back spent majority of 2009 on Raiders practice squad...Saw action in one game...2009: Signed to active roster on 12/30...(1/3/10) vs. BAL: Made NFL debut, seeing time on special teams...Posted two special teams tackles in kickoff coverage...Signed by the Raiders as an undrafted rookie free agent.

COLLEGE: Two-year starter at Oregon...Two-time honorable mention All-Pac-10...Had 80 tackles as a senior...Posted three sacks, including two against UCLA...Tallied a career-high 13 tackles vs. Arizona...Started all 13 games as a junior...Credited with 11 tackles at Stanford and recorded his first career interception against Washington State...Named team's Most Improved Player as a junior... Appeared in nine games as a sophomore and tallied five special teams tackles...Had a half-sack against Arizona State...Played in 12 games as a redshirt freshman and posted seven tackles...Political Science major.

PERSONAL: A PrepStar All-American at Dorsey (Los Angeles) High School...Rated among the top-40 prep prospects in California by SuperPrep Magazine... Tabbed as the sixth-best high school safety in the country by Rivals.com...Named first team All-Coliseum League... Earned first team all-state, all-city and all-area acclaim for the Dons, who posted a 12-1 record in 2003.



TYVON **BRANCH**

33 s

30 s

BORN: 12/11/86 6-0 205 **RAIDERS: 3** NFL: 3

COLLEGE: CONNECTICUT

Raiders 4th round pick in 2008.

PRO: Talented defensive back enjoyed a breakout 2009 season, starting all 16 games and leading all NFL defensive backs with 124 total tackles (98 solo)...Ranked 10th overall in the NFL in tackles...2009: One of six Raider defenders to start all 16 games...Tackle total ranked second on the team...Had eight passes defensed, one sack, six tackles for a loss and two forced fumbles...Also notched four special teams tackles...(9/14) vs. SD: Made first career start at SS...Led team with eight solo tackles and tied for team lead with nine total stops...Had a tackle for loss and one pass defensed...(9/20) @ KC: Totaled seven tackles (six)...(9/27) vs. DEN: Posted a game-high 10 total tackles (eight)...Added a pass defensed...(10/4) @ HOU: Registered four total tackles (three)...(10/11) @ NYG: Had 10 total tackles (seven)...(10/18) vs. PHI: Four solo tackles...Added a pass defensed...(10/25) vs. NYJ: Led team with seven solo tackles... Assisted on another stop... Recorded his first career forced fumble...(11/1) @ SD: Posted a team-high six total tackles (four)...Made two tackles on special teams...(11/15) vs. KC: Had eight solo tackles and assisted on two others for 10 total tackles...Also had two passes defensed...(11/22) vs. CIN: Recorded a career-high 12 total tackles (11)...Had two tackles for a loss — including first career sack, dropping QB for a

12-vard loss...Forced a second quarter fumble that was recovered by the Raiders...(11/26) @ DAL: Recorded two total tackles and a pass defensed...(12/6) @ PIT: Led team with 11 total tackles (six)...(12/13) vs. WAS: Tied for team lead with five solo tackles...(12/20) @ DEN: Racked up a team-best 11 total tackles (eight)...Had one tackle for a loss...Made tackle on Denver TE on game's final play to seal the 20-19 Raider victory...(12/27) @ CLE: Recorded eight total tackles on defense and two on special teams...(1/3/10) vs. BAL: Had three total tackles and a quarterback hurry...2008: Saw action at S and on special teams in eight games...Collected 10 tackles, one interception and had one fumble recovery...Returned six kickoffs for 89 yards (14.8 avg.)...(9/8) @ DEN: Made NFL debut, seeing action at S...(9/14) @ KC: Made first NFL interception, returning it 36 yards in the first quarter to set up a Raiders field goal...Assisted on a special teams tackle...(9/21) @ BUF: Recorded two solo tackles and had an assist...Had one special teams tackle...(9/28) vs. SD: Recorded one tackle on defense and two on special teams...(10/12) @ NO: Returned first career kickoff for 11 yards...Also had two tackles...(10/19) vs. NYJ: Handled all kickoff return duties...Returned a season-high four kicks for 62 yards...Recorded first career fumble recovery on special teams...(11/2) vs. ATL: Returned one kickoff for 16 yards...Selected by the Raiders in the fourth round (100th overall) of the 2008 NFL Draft.

COLLEGE: Played in 48 games with 31 starts in the secondary and was UConn's primary kick returner...Made 230 career tackles (133 solo) with 7.5 tackles for loss, including a halfsack...Intercepted three passes and broke up 18 more...Also returned 37 kickoffs for 980 yards (26.5 avg.) and a pair of scores...Helped UConn to its first Big East Championship in 2007 and a spot in the 2004 Motor City Bowl and the 2007 Meineke Car Care Bowl...Following his senior season, played in the Hula Bowl and was invited to the NFL Scouting Combine where he topped all defensive backs with a 4.31-second time in the 40-yard dash...As a senior, started all 13 games, 12 at cornerback, with one start at safety against West Virginia...Named second team All-Big East...Was team's Special Teams MVP after leading the Big East in kickoff returns, returning 27 for 780 yards (28.9) with two touchdowns...The 780 yards are second-best in UConn history and the average per return set a school record...Became the first Husky to ever return two kickoffs for touchdowns in the same season and one of just seven players in Big East history to do so... Twice named Big East Special Teams Player of the Week...Also made 89 total tackles on defense and in both punt and kickoff coverage...Returned a kickoff 97 yards for a touchdown against both Rutgers and Akron...His 184 kickoff return yards against Rutgers set a school record and also had a season-high 13 stops in UConn's 38-19 win over the Scarlet Knights...As a junior, started all 12 games at cornerback and led all UConn defensive backs with 79 total tackles... Had 47 solo tackles, an interception and four pass break-ups while also both forcing and recovering two fumbles...Was one tackle off a career high with 10 against Pittsburgh, a game where he forced a fumble and had a half-tackle for loss...Responsible for two turnovers at Rutgers with both an interception and a fumble recovery to accompany his team-high nine tackles...Appeared in all 11 games on defense and special teams, starting the last five contests at cornerback as a sophomore...Had 42 tackles (21) while making a half-tackle for a loss, two interceptions and broke up four other passes...Made a career-high 11 stops against Louisville, which was second on the team...In his first start of the season, recorded nine tackles against Rutgers and intercepted a pass...Appeared in all 12 games as a freshman...Earned a start at cornerback at Georgia Tech, becoming the only true freshman to start a game all season...Returned 10 kickoffs for a 20-yard average...Made 20 tackles (12)...Exploratory major.

PERSONAL: Earned second team all-state honors at Cicero-North Syracuse (N.Y.) High School...Named second team All-Central New York and second team all-area...A tailback and outside linebacker for the Northstars...Won the 2004 National Indoor Track Championship in the 60 meters (6.82)...Gatorade New York State Track Athlete of the Year...Finished first in the state in the 100 and 200 meters as a senior, setting a school record in the 100-meter with a time of 10.60.

YEAR	TEAM	GP	GS	SACKS	YDS	FF	FR	INT	YDS	PD	
2008	OAK	8	0	0.0	0.0	0	1	1	36	1	
2009	OAK	16	16	1.0	12.0	2	0	0	0	8	
NFL TO	TALS	24	16	1.0	12.0	2	1	1	36	9	
KICKOFF RETURNS											
	YEAR	TEA	M	NO	YE	os	AVG	LG	TD		
	2008	OAŁ	(6		89	14.8	20	0		
	2009	OAŁ	(-		-	-	-	-		
	NFL TOTA	LS		6	;	89	14.8	20	0		

CAREER SINGLE GAME HIGHS

Interceptions: 1 (9/14/08) @ KC Return Yards: 36 (9/14/08) @ KC

Forced Fumbles: 1, twice, last (11/22/09) vs. CIN Fumble Recoveries: 1 (10/19/08) vs. NYJ

Tackles: 12 (11/22/09) vs. CIN

Kick Returns: 4 (10/19/08) vs. NYJ


Kick Return Yards: 62 (10/19/08) vs. NYJ

Longest Kick Return: 20 (10/19/08) vs. NYJ

HIT MAN

Tyvon Branch was the leading tackler among NFL defensive backs in 2009.

	PLAYER	POS	TTL	SOLO	AST
1)	Tyvon Branch, OAK	s	124	98	26
2)	Erik Coleman, ATL	S	116	82	34
3)	Brian Dawkins, DEN	S	116	95	21
4)	Yeremiah Bell, MIA	S	114	92	22
5)	Jordan Babineaux, SEA	S	104	75	29



RICKY BROWN

57 LB

BORN: 12/27/83 6-2 235 RAIDERS: 5 NFL: 5 COLLEGE: BOSTON COLLEGE

Signed by Raiders as a free agent in May, 2006.

PRO: Productive linebacker has been slowed by injuries over the last two seasons...Has played in 41 games with 12 starts in four years with the Raiders...2009: Started five games at OLB before suffering injury...Was inactive for four games before being placed on Injured Reserve on 11/21...Totaled 31 tackles (24 solo), two passes defensed and one forced fumble...(9/14) vs. SD: Recorded seven solo tackles...(9/20) @ KC: Had seven total tackles (six)...(9/27) vs. DEN: Had seven tackles (four)...Forced a third quarter fumble that was recovered by the Raiders...(10/4) @ HOU: Established a career high with two passes defensed...Added seven tackles (five)...(10/11) @ NYG: Recorded three tackles before leaving the game due to injury...2008: Played in seven games, six starts...Tallied 37 tackles with one pass defensed and one forced fumble...Inactive due to injury from 11/2-12/21...Placed on Injured Reserve on 12/26...(9/8) vs. DEN: Made two solo tackles...(9/14) @ KC: Made

first start of the season...Recorded three tackles, including one for a loss...(9/21) @ BUF: Collected seven tackles...(9/28) vs. SD: Registered three solo tackles...Had one pass defensed and one forced fumble...(10/12) @ NO: Posted four tackles...(10/19) vs. NYJ: Totaled eight tackles...Had seven solo tackles and one assist...(10/26) @ BAL: Collected a career-high 10 total tackles (six solo and four assists)...Missed the remainder of the season with an injury...2007: Played in 16 games, mostly on special teams...Recorded nine tackles...(9/30) @ MIA: Made one special teams tackle...(10/14) @ SD: Made one special teams tackle...(10/28) @ TEN: Made one special teams tackle...(11/11) vs. CHI: Made one special teams tackle...(11/18) @ MIN: Assisted on two special teams tackles...(12/2) vs. DEN: Played on special teams...(12/9) @ GB: Recorded two special teams tackles...(12/16) vs. IND: Saw time at LB and on special teams... Assisted on one tackle...(12/23) @ JAX: Made first NFL start at LB and saw time on special teams...Recorded two solo tackles and had one on special teams...(12/30) vs. SD: Saw time at LB and on special teams...Assisted on one tackle...2006: Played in 13 games as a rookie...Spent the first three games on the practice squad before being promoted...(10/8) @ SF: Signed to active roster from practice squad and saw action on special teams...(10/15) @ DEN: Had one tackle on special teams...(10/22) vs. AZ: Recorded one special teams tackle...(11/05) @ SEA: Posted one special teams tackle...(11/12) vs. DEN: Made one special teams tackle...(11/19) @ KC: Recorded three special teams tackles...(12/23) vs. KC: Had one special teams tackle...(12/31) @ NYJ: Saw action on special teams...Signed by the Raiders as an undrafted rookie free agent.

COLLEGE: As a senior, had 69 solo tackles and 42 assists at Boston College...Led team with 81 tackles in 2004, with four tackles for losses of seven yards...Registered two quarterback hurries, forced two fumbles, had three fumble recoveries and broke up a pass...Moved from outside to middle linebacker in Spring 2003...Made Big East All-Freshman Team...Finance major.

PERSONAL: Two-time all-city and All-Greater Catholic League first team at Elder (Cincinnati, Ohio) High School...Logged 176 tackles (21 for loss), nine sacks and five fumbles...Returned one kickoff 84 yards for a touchdown...Set Elder High record for career kickoff returns (23) and kickoff return average (26.7)...Captain on football and track teams as a senior... Participated in track and field and chosen most valuable sprinter in junior and senior years.

2006 OAK 13 0 0.0 0.0 0 0 0 2007 OAK 16 1 0.0 0.0 0 0 0 2008 OAK 7 6 0.0 0.0 1 0 2009 OAK 5 5 0.0 0.0 1 0	YEAR	TEAM	GP	GS	SACKS	YDS	FF	FR
2008 OAK 7 6 0.0 0.0 1 0 2009 OAK 5 5 0.0 0.0 1 0	2006	OAK	13	0	0.0	0.0	0	0
2009 OAK 5 5 0.0 0.0 1 0	2007	OAK	16	1	0.0	0.0	0	0
	2008	OAK	7	6	0.0	0.0	1	0
NEL TOTAL C 41 10 00 00 0	2009	OAK	5	5	0.0	0.0	1	0
NFL TOTALS 41 12 0.0 0.0 2 0	NFL TOTALS		41	12	0.0	0.0	2	0

CAREER SINGLE GAME HIGHS Tackles: 10 (10/26/08) @ BAL

Passes Defensed: 2 (10/4/09) @ HOU

Forced Fumbles: 1, twice, last (9/27/09) vs. DEN



DESMOND BRYANT

90 DT

BORN: 12/15/85 6-5 290

RAIDERS: 2 NFL: 2

COLLEGE: HARVARD

Signed by Raiders as a free agent in May, 2009.

PRO: Young defensive lineman who contributed immediately as a rookie...2009: Saw action in all 16 games as a reserve defensive tackle...Totaled 32 tackles (24 solo) and recorded one forced fumble and one fumble recovery...Ranked third among NFL rookie DTs in tackles...(9/14) vs. SD: Made NFL debut, seeing time at DT and on special teams...(9/20) @ KC: Posted first career tackle...(9/27) vs. DEN: Made one solo tackle...(10/4) @ HOU: Collected five total tackles...(10/11) @ NYG: Had one solo tackle and assisted on two others...(10/25) vs. NYJ: Recorded a career-high seven total tackles (five)...(11/1) @ SD: Totaled three solo tackles...(11/22) vs. CIN: Recorded three solo tackles...Forced and recovered a fourth quarter fumble...(12/13) vs. WAS: Had two solo tackles on defense...(12/20) @ DEN: Recorded three solo tackles...(12/27) @ CLE: Had three solo tackles...(1/3/10) vs. BAL: Assisted on a tackle...Signed by the Raiders as an undrafted rookie free agent.


COLLEGE: Appeared in 32 games in four seasons at Harvard...Named second team All-Ivy League as a senior after leading the team with eight quarterback hurries and 4.5 tackles for a loss in 10 games...Recorded a sack against Dartmouth and a half-sack at Princeton...Took a leave of absence from school in 2007...Appeared in 10 games as a junior in 2006...Collected 19 tackles with 11 stops behind the line of scrimmage...Ranked second on the team with eight sacks...Appeared in two games as a sophomore...Played in 10 games as a freshman...Had two sacks in a win over Dartmouth...Economics major.

PERSONAL: Captain of the football team at East Bladen (Elizabethtown, N.C.) High School...All-conference pick for three consecutive seasons...Earned all-region honors as a senior...Won four letters in track and three in basketball...Member of the National Honor Society...Brother, Brenton, played defensive tackle at Harvard.

YEAR	TEAM	GP	GS	SACKS	YDS	FF	FR
2009	OAK	16	0	0.0	0.0	1	1
NFL TOTA	LS	16	0	0.0	0.0	1	1

CAREER SINGLE GAME HIGHS Forced Fumbles: 1 (11/22/09) vs. CIN Fumble Recoveries: 1 (11/22/09) vs. CIN

Tackles: 7 (10/25/09) vs. NYJ



MICHAEL BUSH

29 RB

BORN: 6/16/84 6-1 245 RAIDERS: 3 NFL: 3

COLLEGE: LOUISVILLE

Raiders 4th round pick in 2007.

PRO: Physical running back followed an impressive 2008 season by leading the Raiders in rushing in 2009...Has rushed for 1,010 yards on 218 carries (4.6 avg.) and six touchdowns in two seasons...Spent 2007 on Injured Reserve, rehabbing from a broken leg suffered during his final college season...2009: Played in all 16 games with seven starts at RB...Led the team with 589 rushing yards on 123 carries (4.8) and tied for the team lead with three rushing touchdowns... Posted two 100-yard rushing games...Also had 17 receptions for 105 yards...(9/14) vs. SD: Made first career start at RB...Carried the ball 12 times for 55 yards...Scored a first quarter touchdown on a 4-yard run...Added one reception for four yards...(9/20) @ KC: Had nine carries for 35 yards...Also had one reception for 17 yards...(9/27) vs. DEN: Had six carries for 20 yards and added a team-high four receptions for 20 yards...(10/4) @ HOU: Carried the ball three times for 10 yards...Also caught one pass for four yards...(10/11) @ NYG: Started at RB...Led team with 12 carries and 37 yards...Scored second touchdown of the season on a 5-yard run in the second guarter...Had one reception for six yards...(10/18) vs. PHI: Carried the ball six times for 22 yards...(10/25) vs. NYJ: Carried the ball eight times for 25 yards...Added a reception for six yards...(11/1) @ SD: Had seven carries for 27 yards...Caught two passes for 14 yards...(11/15) vs. KC: Became first Raider running back to crack the 100-yard rushing mark on the season with 119 yards on 14 carries (8.5)...Broke free on the game's first play from scrimmage for a 60-yard run, helping set up a Raiders touchdown...(11/22) vs. CIN: Started sixth straight game at RB...Carried the ball four times for 27 yards...(11/26) @ DAL: Rushed for eight yards on three attempts...(12/6) @ PIT: Carried the ball once for one yard...(12/13) vs. WAS: Saw time on special teams...(12/20) @ DEN: Notched his third career 100-yard rushing game with a season-high 133 yards on 18 carries (7.4) and a touchdown...Scored on a 23-yard run in the second guarter... Added a reception for 11 yards... (12/27) @ CLE: Led team with 10 carries for 52 yards... Also had a reception for seven vards...(1/3/10) vs. BAL: Carried the ball 10 times for 18 vards...Had a reception for four yards...2008: Saw action in 15 games, finishing third on the team with 421 yards rushing on 95 carries (4.4)...Tied for fourth on the team with 19 receptions for 162 yards...Also attempted two passes, completing one for eight yards...Saw time at RB and FB...(9/8) vs. DEN: Made NFL debut, playing at RB and on special teams...(9/14) @ KC: Rushed for 90 yards on 16 carries...Scored first career touchdown on a 32-yard run in the fourth quarter...(9/21) @ BUF: Led team with 55 yards rushing on 14 carries...(9/28) vs. SD: Carried the ball a team-high 14 times for 48 yards...Also led the team with seven receptions for 80 yards...(10/12) @ NO: Rushed three times for nine yards...Had one reception for four yards...(10/19) vs. NYJ: Saw action on special teams...(10/26) @ BAL: Had six carries for 10 yards...Had one reception for nine yards...(11/2) vs. ATL: Had three carries and three receptions for 15 yards...(11/9) vs. CAR: Rushed eight times for 30 yards...Led team with five catches for 43 yards...(11/23) @ DEN: Saw action at FB...Completed first career pass, connecting with TE Zach Miller for an 8-yard gain...(11/30) vs. KC: Saw time at FB and on special teams...(12/4) @ SD: Carried the ball two times for four yards...(12/14) vs. NE: Saw time at FB and on special teams...Had one kickoff return for 14 yards...Also attempted a pass...(12/21) vs. HOU: Saw time at FB and on special teams...(12/28) @ TB: Rushed 27 times for a career-high 177 yards and a pair of touchdowns...Rushing yards marked a Raiders season high and stands as the seventh-highest single-game total in Raiders history...Had a career-long run of 67 yards for a touchdown in the fourth guarter...Added one reception for six yards...2007: Spent season on Injured Reserve...Selected by the Raiders in the fourth round (100th overall) of the 2007 NFL Draft.

COLLEGE: Ended his University of Louisville career ranked seventh all-time in rushing yards (2,508) and rushing attempts (435)...Average of 5.8 yards per rushing attempt ranks fourth in

school history...His 39 rushing touchdowns were four shy of the school career record...His string of nine consecutive games with at least one rushing touchdown in 2005 is the second longest streak in Louisville history...Ran for more than 100 yards in 10 games during his career...His 23 rushing touchdowns in 2005 set a school single-season record, breaking the previous mark of 20, and rank third on the Big East Conference single-season record list...His 1,143 yards rushing in 2005 rank seventh on the school's single-season record list...His 144 points scored in 2005 set a school single-season record...His 246 points scored rank third in Louisville history...As a senior, named consensus All-American and was an All-Big East Conference first team preseason selection...Saw his senior campaign come to an end midway through the season opener vs. Kentucky when he suffered a broken bone in his right leg...In slightly over two quarters, he rushed for 128 yards and three touchdowns on 17 carries (7.5 avg.)...As a junior, named first team All-Big East Conference...Played in 10 games, starting eight, as he led the nation in scoring (14.4 points per game)...Ranked 13th nationally and second in the Big East (114.3 yards per game rushing)...Finished second in the conference and 23rd in NCAA Division I-A (139.6 all-purpose yards per game)...Led the team with 205 carries for a career high 1,143 yards (5.6) and a school single-season record 23 touchdowns...Finished fifth on the squad with 21 receptions for 253 yards (12.0) and a score...His 144 points scored set another school single-season record...Ran for more than 100 yards in six contests and scored at least two touchdowns in nine consecutive games...Played in every game as a sophomore...Ranked second on the team with 132 carries for 734 yards (5.6) and seven touchdowns, adding 155 yards on 11 receptions (14.1)...Returned two kickoffs for 40 yards (20.0) and recorded three tackles (two solo)...He also completed one of two pass attempts for a 48-yard touchdown...Saw action in 13 games as a freshman...Finished third on the team with 81 carries for 503 yards (6.2) and six touchdowns...Also caught 17 passes for 240 yards (14.1) and a score...Named to the Conference USA All-Freshman team...Credited with two 100-yard rushing games during the season...Gained 48 yards on three kickoff returns (16.0) and made two solo tackles...Completed 4 of 11 passes (36.4 percent) for 67 yards and two scores...Communications major.

PERSONAL: At Male (Louisville, Ky.) High School, spent his senior season playing quarterback... Also saw action at running back, wide receiver, defensive back, linebacker and defensive end... Finished his prep career ranked fourth in the state record books in career receiving yards (3,031) on 180 catches (16.8) and 37 touchdowns...Also rushed 256 times for 1,581 yards (6.2) and 25 scores and completed 221 of 385 passes (57.4 percent) for 3,379 yards and 40 touchdowns.

			REC	EIVING	ì								
YEAR	TEAM	GP	GS	ATT	YDS	AVG	LG	TD	NO	YDS	AVG	LG	TD
2008	OAK	15	0	95	421	4.4	67	3	19	162	8.5	25	0
2009	OAK	16	7	123	589	4.8	60	3	17	105	6.2	17	0
NFL TO	TALS	31	7	218	1,010	4.6	67	6	36	267	7.4	25	0

CAREER SINGLE GAME HIGHS


Michael Bush has rushed

Rushing Attempts: 27 (12/28/08) @ TB Rushing Yards: 177 (12/28/08) @ TB Rushing Touchdowns: 2 (12/28/08) @ TB Longest Rush: 67 (12/28/08) @ TB Receptions: 7 (9/28/08) vs. SD Receiving Yards: 80 (9/28/08) vs. SD Longest Reception: 25 (9/28/08) vs. SD

for 100 yards with the Deiders three times trying in 2000	
for 100 yards with the Raiders three times — twice in 2009.	

	ATT	YDS	AVG	LG	TD
12/28/08 @ TB	27	177	6.6	67	2
12/20/09 @ DEN	18	133	7.4	40	1
11/15/09 vs. KC	14	119	8.5	60	0

THE CENTURY MARK



JASON CAMPBELL

6-5 230

RAIDERS: 1 NFL: 6

COLLEGE: AUBURN

Washington, 2005-09.

BORN: 12/31/81

Acquired by Raiders via trade with Washington in April, 2010.

PRO: Productive veteran quarterback joined the Raiders after spending his first five seasons with the Washington Redskins...Has improved statistically in each season since entering the NFL...Has completed 1,002 of 1,637 career passing attempts (61.2) for 10,860 yards, 55 touchdowns and a career passer rating of 82.3... Holds highest career completion percentage (61.2) in Redskins history...Set franchise record with 271 consecutive passes without an interception, marking the fifth-longest streak in NFL history...2009: Started all 16 games... Served as team captain...Finished season with career highs in passing yards (3,618), touchdown passes (20), completion percentage (64.5) and passer rating (86.4)...(9/13) @ NYG: Completed 19 of 26 pass attempts for 211 yards and a touchdown...(9/20) vs. STL: Completed 23 of 35 passes for 242 yards...(9/27) @ DET: Was 27-for-41 passing for 340 yards and two touchdowns...(10/4) vs. TB: Completed 12 of 22 passes for 170 yards and two touchdowns...(10/11) @ CAR: Was 17-for-23 passing for 145 yards and one touchdown...(10/18) vs. KC: Passed for 89 yards on 9-for-16 passing...(10/26) vs. PHI: Went 29for-43 passing for 284 yards and two touchdowns...(11/8) @ ATL: Completed 15 of 22 pass attempts for 196 yards and a touchdown...Also rushed for a career-high 40 yards on five carries (8.0 avg.)...(11/15) vs. DEN: Completed 17 of 26 pass attempts for 193 yards and a touchdown...(11/22) @ DAL: Completed 24 of 37 pass attempts for 256 yards...(11/29) @ PHI: Was 22-for-37 passing for 231 yards and two touchdowns...(12/6) vs. NO: Passed for a career-high 367 yards and three touchdowns...Completed 30 of 42 pass attempts...(12/13) @ OAK: Completed 16 of 28 passes for 222 yards and two touchdowns...(12/21) vs. NYG: Completed 15 of 28 pass attempts for 192 yards and a touchdown...(12/27) vs. DAL: Threw for 199 yards on 24-for-39 passing...(1/3/10) @ SD: Completed 28 of 42 pass attempts for 281 yards and two touchdowns...Connected on a career-long 84-yard pass...2008: Started all 16 games for the first time in his career...Season totals included 3,245 passing yards and 13 touchdowns...Completed 315 of 506 pass attempts...Posted an 84.3 QB rating...Also rushed for 258 yards on 47 carries (5.5 avg.)...(9/4) @ NYG: Completed 15 of 27 pass attempts for 133 yards and one touchdown...(9/14) vs. NO: Went 24-for-36 passing for 321 yards and a touchdown...(9/21) vs. AZ: Totaled 193 passing yards on 22 of 30 attempts for two touchdowns...(9/28) @ DAL: Completed 20 of 31 passes for 231 yards and two touchdowns...(10/5) @ PHI: Went 16-for-29 passing for 176 yards...(10/12) vs. STL: Completed 18 of 26 pass attempts for 208 yards...(10/19) vs. CLE: Was 14-for-23 passing for 164 yards and a touchdown...(10/26) @ DET: Completed 23 of 28 pass attempts for a new career-high completion percentage (82.1)...Threw for 328 yards and a touchdown...(11/3) vs. PIT: Passed for 206 yards on 24 of 43 attempts...(11/16) vs. DAL: Completed 22 of 34 passes for 162 yards and one touchdown...(11/23) @ SEA: Completed 20 of 33 pass attempts for 206 yards and a touchdown...(11/30) vs. NYG: Went 23-for-38 passing for 232 yards ...(12/7) @ BAL: Completed 21 of 37 for 218 yards and a touchdown...(12/14) @ CIN: Completed 17 of 28 passing for 167 yards and a touchdown...(12/21) vs. PHI: Went 18-for-33 passing for 144 yards...(12/28) @ SF: Completed 18 of 30 pass attempts for 156 yards and one touchdown...2007: Started 13 games, missing the final three due to injury...Completed 250 of 417 pass attempts for 2,700 yards and 12 touchdowns in first full season as Redskins starter...(9/9) vs. MIA: Completed 12 of 21 pass attempts for 222 yards, with a season-long completion of 54 yards...(9/17) @ PHI: Threw for 209 yards on 16-for-29 passing and one touchdown...(10/7) vs. DET: Had a then career high completion percentage of 79.3 (23 of 29)...Threw for 248 yards and two touchdowns...(10/14) @ GB: Totaled 217

vards and a touchdown on 21-for-37 passing...(10/28) @ NE: Completed 21 of 36 pass attempts for 197 yards and a touchdown...(11/4) @ NYJ; Went 12-for-23 passing and threw for 142 yards...(11/11) vs. PHI: Completed 23 of 34 pass attempts for 215 yards and three touchdowns...(11/18) @ DAL: Threw for a career high 348 yards on 33 of 54 passing with two touchdowns...(11/25) @ TB: Completed 30 of 49 pass attempts for 301 yards and a touchdown... (12/2) vs. BUF: Went 21-for-37 passing and threw for 216 yards...(12/6) vs. CHI: Was 10-for-16 passing with 100 yards passing before departing the game in the second quarter with an injury...Inactive for the final three regular season games and the NFC Wild Card Game (1/5/08) @ SEA...2006: Started final seven games of the season...Totaled 1,297 passing yards and 10 touchdowns on 110-for-207 passing...(11/19) @ TB: Made first career start...Completed 19 of 34 pass attempts for 196 yards and two touchdowns...Connected on first career touchdown pass...(11/26) vs. CAR: Completed 11 of 23 pass attempts for 118 yards and two touchdowns...(12/3) vs. ATL: Was 18 of 38 passing for 217 yards and one touchdown...Threw a season-long 66-yard pass...(12/10) vs. PHI: Completed 15 of 27 passes for 182 yards and a touchdown...(12/17) @ NO: Was 13-for-28 passing for 204 yards and a touchdown...(12/24) @ STL: Went 13-for-26 passing for 160 yards and a touchdown...(12/30) vs. NYG: Completed 21 of 31 pass attempts for 220 yards and two touchdowns...2005: Inactive as the third quarterback for all 16 games...Selected by the Redskins in the first round (25th overall) of the 2005 NFL Draft.

COLLEGE: Etched his name into SEC lore by leading a talented Auburn squad to an undefeated season in 2004...Was named SEC Offensive Player of the Year and Player of the Year... Selected to the coaches' All-SEC First Team and Associated Press All-SEC First Team...Finalist for the Johnny Unitas Golden Arm Award and the inaugural Manning Award, given to the nation's best collegiate quarterback...Semifinalist for the Davey O'Brien Award and was named one of the 10 players to watch for the Walter Camp Award...Finished career as the all-time winningest quarterback at Auburn...Named MVP of the Sugar Bowl after passing for 189 yards on 11 of 16 passing and one touchdown against Virginia Tech (1/3/05)...Finished senior season starting in all 13 games and completing 188 of 270 passes for a 69.6 completion percentage, which ranked fourth nationally...Threw for 20 touchdowns, which tied a school record, in his senior season...Named MVP of the SEC Championship Game after going 27 of 35 for 374 yards and three touchdowns against Tennessee (12/4/04)...Finished 2003 season 181 of 293 for 2,276 yards, 10 touchdowns and seven interceptions...Was MVP of the Music City Bowl after leading the Tigers to a winning drive in the fourth quarter against Wisconsin (12/31/03)...Public Administration major.

PERSONAL: Prepped at Taylorsville (Miss.) High School...A Parade All-American and Gatorade Player of the Year in Mississippi...A two-time all-state selection in football and district MVP...Selected for the Alabama-Mississippi All-Star Game...All-state in basketball.

					Р	ASSIN	G					
YEAR	TEAM	GP	GS	ATT	СМР	PCT		YDS/ATT	TD	INT	LG	RATING
2005	WAS	0	0									
2006	WAS	7	7	207	110	53.1	1,297	6.3	10	6	66	76.5
2007	WAS	13	13	417	250	60.0	2,700	6.5	12	11	54	77.6
2008	WAS	16	16	506	315	62.3	3,245	6.4	13	6	67	84.3
2009	WAS	16	16	507	327	64.5	3,618	7.1	20	15	84	86.4
NFL TO	TALS	52	52	1,637	1,002	61.2	10,860	6.6	55	38	84	82.3
						USHIN						
YE	EAR	TEAM		AT	Т	YDS		AVG	L	G	Т	D
20	05	WAS		-	-							
20	06	WAS		24	4	107	•	4.5	1	5		0
20	07	WAS		36	6	185	,	5.1	2	9		1
20	800	WAS		47	7	258	1	5.5	2	3		1
20	09	WAS		46	6	236	i	5.1	2	1		1
N	FL TOTA	LS		153	3	786	;	5.1	2	9		3

CAREER SINGLE GAME HIGHS

Passing Attempts: 54 (11/18/07) @ DAL Passing Completions: 33 (11/18/07) @ DAL

Passing Yards: 367 (12/6/09) vs. NO

Passing Touchdowns: 3, twice, last time (12/6/09) vs. NO

Longest Completion: 84 (1/3/09) @ SD

Rushing Attempts: 7, twice, last (10/4/09) vs. TB

Rushing Yards: 40 (11/8/09) @ ATL Longest Rush: 29 (11/4/07) @ NYJ

(all with Washington)

		2009	9 GAME-	BY-GA	ME STA	TISTICS				
		PAS	SING					RUSH	ING	
OPPONENT	ATT	COMP	YDS	TD	INT	LG	ATT	YDS	AVG.	TD
9/13 @ NYG	26	19	211	1	1	35	1	16	16.0	0
9/20 vs. STL	35	23	242	0	0	25	7	28	4.0	0
9/27 @ DET	41	27	340	2	1	57	1	21	21.0	0
10/4 vs. TB	22	12	170	2	3	59	7	20	2.9	0
10/11 @ CAR	23	17	145	1	0	23	2	4	2.0	0
10/18 vs. KC	16	9	89	0	1	25	2	6	3.0	0
10/26 vs. PHI	43	29	284	2	1	24	4	8	2.0	0
11/8 @ ATL	22	15	196	1	1	47	5	40	8.0	0
11/15 vs. DEN	26	17	193	1	0	27	2	15	7.5	0
11/22 @ DAL	37	24	256	0	1	36	-	-	-	-
11/29 @ PHI	37	22	231	2	2	35	2	2	1.0	1
12/6 vs. NO	42	30	367	3	1	44	1	-1	-1.0	0
12/13 @ OAK	28	16	222	2	0	42	4	20	5.0	0
12/21 vs. NYG	28	15	192	1	2	51	2	36	18.0	0
12/27 vs. DAL	39	24	199	0	1	29	3	13	4.3	0
1/3 @ SD	42	28	281	2	0	84	3	8	2.7	0
TOTAL	507	327	3,618	20	15	84	46	236	5.1	1



COOPER CARLISLE

BORN: 8/11/77 6-5 295 RAIDERS: 4 NFL: 11 66 G

COLLEGE: FLORIDA

Denver, 2000-06.


Signed by Raiders as a free agent in April, 2007.

PRO: Durable, veteran blocker has started 47 of 48 games since joining the Raiders in 2007... Has played in 142 games with 85 starts over a 10-year NFL career...Helped pave the way for an Oakland rushing attack that finished sixth in the league in rushing in 2007 and 10th in 2008...2009: Started all 16 games at RG, marking the fifth straight season that he has started every game in which he was active...(9/14) vs. SD: Part of an offensive line that allowed just one sack...(9/20) @ KC: Started at RG...Blocked successfully on game-winning drive that culminated in a 5-yard touchdown run by RB Darren McFadden with just over a minute remaining in the game...(10/11) @ NYG: Blocked on a 5-yard touchdown run by RB Michael Bush...(10/18) vs. PHI: Held the line as Raiders passed for 224 yards...Helped Raiders rush for 116 yards as a team...(10/25) vs. NYJ: Part of a line that helped the Raiders average 6.3 yards per rushing attempt...(11/1) @ SD: Blocked on a 3-yard touchdown dive...(11/15) vs. KC: Contributed to a running game that amassed 182 yards on the ground — including a 119-yard performance by Bush...Blocked on 1-yard touchdown dive ...(11/22) vs. CIN: Part

of a unit that didn't allow a sack or tackle for a loss...(11/26) @ DAL: Led the way for an offense that totaled 124 rushing yards (5.2 avg.)...(12/6) @ PIT: Anchored the line as QB Bruce Gradkowski passed for 308 yards and three touchdowns...Part of an offensive unit that drove 88 vards to score the game-winning touchdown with nine seconds left in game...(12/13) vs. WAS: Blocked on a 1-vard touchdown run ...(12/20) @ DEN: Aided Raiders running backs in racking up a season-high 241 yards rushing on 34 carries (7.1)...Helped Bush total 133 yards on the ground... Part of a line that limited the Broncos to just one sack...Blocked on a gamewinning 62-yard touchdown drive late in the fourth quarter...(12/27) @ CLE: Provided protection as QB Charlie Frye passed for a career-high 333 yards...(1/3/10) vs. BAL: Started at RG as Raider QBs combined to pass for 282 yards...2008: Started all 15 games in which he was active...(9/8) vs. DEN: Helped Raiders rush for 150 yards...(9/14) @ KC: Paved the way for Raiders running backs to rush for 300 yards, the most by a Raiders team since 1987...Helped block for McFadden, who gained 164 yards...Part of an offensive line that didn't allow a sack...(9/21) @ BUF: Cleared a path for a 1-yard touchdown dive in the third quarter...(9/28) vs. SD: Inactive due to injury, missing his first league game since 2002...(10/12) @ NO: Returned to action and started at G...(10/19) vs. NYJ: Blocked for a Raiders offense that gained 153 yards rushing...Also blocked for a six-play, 42-yard drive that set up game-winning field goal in overtime...(10/26) @ BAL: Started at G...(11/2) vs. ATL: Started at G...(11/9) vs. CAR: Helped Raiders rush for 147 yards, including an 89-yard effort from a Raiders RB...(11/16) @ MIA: Started at G...(11/23) @ DEN: Blocked for Raiders rushing attack that gained 158 vards...Part of an offensive line unit that didn't allow a sack...(11/30) vs. KC: Started on an offensive line that didn't allow a sack for the second straight week and the third time in 2008... Helped pave the way for an Oakland ground attack that gained 139 yards rushing...Helped block on a 1-yard touchdown run in the third guarter...(12/4) @ SD: Started at G...(12/14) vs. NE: Blocked on a line that enabled two Raiders RBs to combine for 116 yards rushing...(12/21) vs. HOU: Part of an outstanding all-around effort that allowed running backs to gain 139 rushing yards and enabled QB to complete 18 of 25 pass attempts for 236 yards and two touchdowns...(12/28) @ TB: Started on an offensive line that helped the Raiders rush for 192 yards, the second-highest ground yardage total of the season...Helped Bush rush for a career-high 177 yards...Helped limit the Buccaneers defense to just one sack...2007: Started all 16 games...Played an important role in a Raiders RB rushing for 1,009 yards...(9/9) vs. DET: Blocked for three Raider TD drives including a six-play, 62-yard drive and an eight-play, 70vard drive...Helped create a hole up the middle for a 12-yard score in third guarter...(9/16) @ DEN: Pushed the defensive line back to allow RB to convert a key fourth-and-one on a 10-yard pass play in the third quarter...(9/23) vs. CLE: Blocked for an eight-play, 93-yard touchdown drive and a 15-play, 80-yard touchdown drive...Held the line to allow QB to throw a 41-yard touchdown strike...Created a hole up the middle for a 1-yard touchdown run...(9/30) @ MIA: Part of unit that allowed just one sack and blocked for five touchdown drives and 299 rushing yards...(10/14) @ SD: Blocked for a 17-play, 60-yard fourth quarter touchdown drive...(10/21) vs. KC: Held the line to give QB time to hit WR on a 59-yard pass as part of a two-play, 80-yard touchdown drive...(11/4) vs. HOU: Started at RG...Blocked for a 14-play, 85-yard touchdown drive...Created a hole up the middle for a 1-yard touchdown plunge...Gave QB time to hit WR for a 28-yard touchdown late in the fourth quarter...(11/18) @ MIN: Blocked for a five-play, 67-yard drive that was capped off by a touchdown reception...(11/25) @ KC: Blocked for an eight-play, 65-yard touchdown drive...Created a hole up the middle for the eventual gamewinning 14-yard touchdown run to cap off a three-play, 77-yard drive...(12/2) vs. DEN: Helped to pave the way for four Raider touchdown drives, including the team's 10-play, 83-yard opening drive...Helped create a hole on the right side for a 5-yard touchdown plunge...Part of an offensive line that allowed no sacks...(12/9) @ GB: Blocked for a four-play, 67-yard touchdown drive that was capped off by a touchdown reception...Part of an offensive line that allowed no sacks...(12/16) vs. IND: Blocked for a 20-play, 99-yard touchdown drive and a 13play, 60-yard touchdown drive...Helped create a hole on the right side for a 2-yard touchdown run...Part of an offensive line that allowed no sacks...(12/23) @ JAX: Helped lead the way for a Raider RB to run for 115 yards...(12/30) vs. SD: Helped lead the way for a Raiders RB to run for 122 yards...2006: Started all 16 games and was one of three players to take all 1,002 offensive snaps...Contributed to an offensive line that blocked for a 1.000-vard Denver rusher... Line allowed only 31 sacks...Helped the Broncos eclipse 100 rushing yards 14 times, en route to placing eighth in the league with 2,152 rushing yards...In his two seasons as a starter, the team allowed the fifth-fewest sacks (54) in the league...(9/17) vs. KC: Helped clear the way for 145 rushing vards without allowing a sack in the home opener...(9/24) @ NE: Started on an offensive line that paved the way for Denver running back's 100-yard performance and didn't allow a sack...(10/15) vs. OAK: Helped pave the way for the team's 144 rushing yards while yielding only two sacks on "Sunday Night Football"...(10/29) vs. IND: Contributed as a starter to the team's 227-yard performance, including a 136-yard outing for a Denver running back, while allowing only one sack...(11/19) vs. SD: Contributed towards the team's 158 rushing vards on 35 carries (4.5 avg.) on "Sunday Night Football"...(12/24) vs. CIN: Helped clear the way for 127 rushing yards, including 101 in the second half...2005: Started all 16 regular season games and both playoff contests...The Broncos offensive line helped the club rank second in the NFL in rushing (158.7 ypg) and also yielded the third-fewest sacks (23) in the league and in team history...Helped to pave the way for a franchise-record 145 rushing first downs...Also was a factor in the team having two 900-plus yard rushers, a 1,000-yard receiver and a 3,000-yard passer in the same season...(9/26) vs. KC: The team allowed only one sack and rushed for 221 yards on "Monday Night Football"...(10/30) vs. PHI: Aided in two running backs reaching 100 yards rushing in a single game and helped QB pass for 300 yards...(11/24) @ DAL: Played on an offensive line that paved the way for 144 rushing yards on Thanksgiving Day...(12/17) vs. BUF: Blocked for a rushing attack that amassed 178 yards and allowed just one sack...(12/24) vs. OAK: Cleared the way for 155 rushing yards...Postseason: (1/14/06) vs. NE: Started at G in AFC Divisional Playoff...(1/22/06) vs. PIT: Started at G in AFC Championship Game...2004: Played in all 16 regular season games on special teams and started four at guard...Helped Denver set a franchise record by allowing only 15 sacks...(12/12) vs. MIA: Made his first start of the season at right guard...(12/19) KC: Started his second consecutive game...(12/25) @ TEN: Started third consecutive game...(1/2/05) IND: Started in the season finale, helping the Broncos post their second highest rushing total of the year (214 yards)...Postseason: (1/9/05) @ IND: Made his first postseason start at right guard in the AFC Wild Card Game...2003: Saw action in all 16 regular season games and started two...His play as a reserve helped Denver rush for a franchise-record 2,629 yards...Saw majority of action on special teams...Also contributed in a reserve role and at tackle in goal-line situations in several games...(9/14) @ SD: Became the first Broncos offensive lineman to catch a touchdown pass since 1986 with a 6-vard scoring reception for his first career touchdown...(10/26) @ BAL: Saw action at LT...(11/3) vs. NE: Played several series at T...(12/21) @ IND: Made first career start, replacing the starting RG and played a key role in the Broncos rushing for 227 yards and three touchdowns...Postseason: (1/4/04) @ IND: Saw action as a reserve in AFC Wild Card Game...2002: Inactive for 15 of 16 games...(9/30) @ BAL: Saw action on special teams...2001: Played on special teams in all 16 regular season games...(12/9) vs. SEA: Saw action at RT for several plays as reserve...2000: Played primarily on special teams...(9/17) @ OAK: Played in his first NFL contest on special teams...(10/22) @ CIN: Saw his first action on offense...Postseason: (12/31) @ BAL: Saw action on special teams in AFC Wild Card Game...Selected by the Broncos in the fourth round (112th overall) of the 2000 NFL Draft.

COLLEGE: Played in 48 games with 32 starts in his four-year career at the University of Florida...Started at the four guard and tackle positions on the offensive line...Four-year Southeastern Conference Academic Honor Roll selection...Named All-American and All-SEC as a senior in 1999 when he started all 13 games as a team tri-captain...Also was a co-recipient of the team's Leadership Award...As a junior, was co-recipient of the Gators Most Consistent Award and received the James Kyne Award as Florida's offensive lineman "Iron Man," playing 12 games and starting nine...Received the Dr. Lombardi GPA Award during the spring before his sophomore season and went on to play all 12 games with four starts at LT...Played in all 11 games and started six at LT as a redshirt freshman in 1996, helping the Gators to a National Championship with a 52-20 win against Florida State in the Sugar Bowl...Co-recipient of the offensive squad's Most Improved Freshman Award during the spring...Business/Finance major.

PERSONAL: Blue Chip Illustrated All-America selection, a USA Today honorable mention selection and a first team all-state choice during his three years starting at McComb (Miss.) High School...Rated one of the nation's top-15 offensive linemen by Blue Chip Illustrated and chosen to play in the Mississippi-Alabama All-Star Game...Brother Will played on the offensive line at Tulane...Married with one daughter.



ROCK CARTWRIGHT 25 RB

BORN: 12/3/79 5-8 215

RAIDERS: 1 NFL: 9
COLLEGE: KANSAS STATE

Washington, 2002-09.

Signed by Raiders as a free agent in April, 2010.

PRO: Versatile special teams standout joined Raiders after eight seasons with the Washington Redskins...Has played in 123 career games...Career totals include 222 kick returns for 5,332 yards (24.0 avg.) and one touchdown...Has also rushed for 889 yards on 215 carries (4.1) and six touchdowns...Totaled 67 career special teams tackles...2009: Saw action in 16 games...Totaled 228 rushing yards on 64 carries (3.6)...Returned 39 kickoffs for 868 yards (22.3)...Posted career highs with 27 receptions for 242 yards (9.0)...(9/27) @ DET: Returned four kickoffs for 92 yards (23.0)...Also had three receptions for 12 yards...Had a 4-yard touchdown reception from QB Jason Campbell in the fourth quarter...(10/26) vs. PHI: Returned six kickoffs for 161 yards (26.8) including a season-high 42-yard return...Return yardage marked second most of his career...(11/22) @ DAL: Combined for 140 yards of total offense...Rushed 13 times for 67 yards (5.2)...Also had a season-high seven receptions for 73 yards...(11/29) @ PHI: Had a season-high 15 carries for 38 yards...(12/6) vs. NO: Gained 39 yards on 13 carries...Had three receptions for 31 yards...(12/21) vs. NYG: Had a 51-yard reception...(1/3/10) @ SD: Returned six kickoffs for 127 yards...2008: Saw action in all 16 games, serving as team captain...Totaled 1,307 yards on 51 kickoff returns (25.6)...Ranked fourth in the NFC in return yards and sixth in return average...Had 14 special teams tackles...(9/4) @ NYG: Returned five kickoffs for 145 yards (29.0)...Had a 50-yard return...(11/16) vs. DAL: Returned three kickoffs for 80 yards (26.7), including a 58-yard return...(12/14) @ CIN: On five kick returns, set season highs with 182 return yards, an average of 36.4 yards per return and an 87-yard return – the second-longest of his career...(12/28) @ SF: Returned five kickoffs for 143 yards (28.6)...2007: Played in 15 games...Totaled 52 kickoff returns for 1,339 yards (25.8)...Accumulated 100 or more return yards in six games...(9/17) @ PHI: Returned five kickoffs for 130 yards (26.0)...(9/23) vs. NYG: Posted 140 yards on five kickoff returns (28.0)...(10/21) vs. AZ: Had one kickoff return for 80 yards...(11/11) vs. PHI: Returned a season-high six kickoffs for 141 yards (23.5)...(11/18) @ DAL: Totaled 145 yards on five kickoff returns (29.0)...(12/2) vs. BUF: Had five kickoff returns for 134 yards (26.8)...Postseason: (1/5/08) @ SEA: In NFC Wild Card Game, returned six kickoffs for a season-high 176 yards (29.3) including a 55-yard return...2006: Assumed full-time kick return duties, returning kickoffs in all 16 games...Established a franchise record with 1,541 kickoff return yards on 64 returns (24.1)...(9/17) @ DAL: Set career highs with 163 return yards, including a 100-yard kickoff return for a touchdown...Averaged 40.8 yards on four kickoff returns...Also rushed five times for 15 yards...(10/1) vs. JAX: Returned five kickoffs for 150 yards (30.0)...(10/22) @ IND: Set a career high with seven kickoff returns for 152 yards (21.7)...(11/12) @ PHI: Returned five kickoffs for 123 yards (24.6)...(12/24) @ STL: Returned five kickoffs for 111 yards (22.2)...(12/30) vs. NYG: Had six kickoff returns for 135 yards (22.5)...2005: Rushed for 199 yards on 27 carries (7.4)...Finished third on team with 22 special teams tackles...(11/20) vs. OAK: Had one reception for 17 yards...(11/27) vs. SD: Had a 13-yard touchdown run...(12/4) @ STL: Rushed nine times for a career-high 118 yards (13.1)...Had a career-long 52-yard run...Also returned four kickoffs for 82 yards (20.5)...Postseason: (1/7/06) @ TB: Saw action on special teams in NFC Wild Card Game...(1/14/06) @ SEA: Played on special teams in NFC Divisional Playoff Game...2004: Played in 13 regular season games...Credited with 15 special teams tackles...(1/2/05) vs. MIN: Had a 2-yard rushing attempt...2003: Saw action in 15 games with three starts...Set career highs with 107 rushing attempts for 411 yards and three touchdowns...Also had 18 receptions for 176 yards...(9/14) @ ATL: Scored first career touchdown on a 1-yard carry...(9/28) vs. NE: Had a 3-yard touchdown run...(11/9) vs. SEA:

Rushed 13 times for 81 yards (6.2) with a long run of 21 yards...(11/30) vs. NO: Gained 27 yards on four carries (6.8) and one touchdown...(12/14) vs. DAL: Made first career start at RB...Set a career high with 21 rushing attempts for 94 yards...(12/27) vs. PHI: Rushed for 43 yards and a touchdown...2002: Played in all 16 games as a rookie...Had 11 receptions for 121 yards (11.0)...(9/8) vs. AZ: Made NFL debut on special teams...(9/22) @ SF: Had first two career receptions for 29 yards (14.5)...(12/8) vs. NYG: Had first career rush for one yard...(12/22) vs. HOU: Had a 12-yard touchdown reception...Selected by the Redskins in the seventh round (257th overall) of the 2002 NFL Draft.

COLLEGE: An All-Big 12 honorable mention selection as a senior at Kansas State...Had 66 carries for 292 yards and two touchdowns as a senior fullback...Caught 15 passes for 108 yards...Totaled 46 carries for 278 yards (6.0 avg.) and six touchdowns as a junior...Attended Trinity Valley (Athens, Texas) Community College, earning honorable mention All-Conference honors twice...Helped lead team to Southwest Junior College Conference Championship...Social Science Education major.

PERSONAL: Attended Conroe (Texas) High School...Started all four seasons in football... Named Parade All-American...Set school record with 2,060 yards as a senior...Finished prep career with 5,231 rushing yards...District 15-5A MVP and second team all-state as a junior and senior...Also lettered four years in track and field and two years in baseball.

				RUSH	ING					R	ECEIVII	NG	
YEAR	TEAM	GP	GS	ATT	YDS	AVG	LG	TD	NO	YDS	AVG	LG	TD
2002	WAS	16	0	3	22	7.3	20	0	11	121	11.0	22	1
2003	WAS	15	3	107	411	3.8	22	4	18	176	9.8	40	0
2004	WAS	13	0	2	0	0.0	2	0	0	0	0.0	0	0
2005	WAS	16	0	27	199	7.4	52	2	2	23	11.5	17	0
2006	WAS	16	0	5	15	3.0	9	0	0	0	0.0	0	0
2007	WAS	15	0	2	0	0.0	1	0	0	0	0.0	0	0
2008	WAS	16	0	5	14	2.8	7	0	1	-7	-7.0	-7	0
2009	WAS	16	2	64	228	3.6	34	0	27	242	9.0	51	1
NFL TO	DTALS	123	5	215	889	4.1	52	6	59	555	9.4	51	2
					KI	CKOFF	RET	URNS					
Υ	EAR	TEAM			1	10	YD	S	AVG	1	LG	TD	
2	002	WAS				10	16	9	16.9		32	0	
2	003	WAS				2	2	6	13.0		13	0	
2	004	WAS				0		0	0.0		0	0	
2	005	WAS				4	8	2	20.5		25	0	
2	006	WAS				64	1,54	1	24.1	1	00	1	
2	007	WAS				52	1,33	9	25.8		80	0	
2	800	WAS				51	1,30	7	25.6		87	0	
2	009	WAS				39	86	8	22.3		42	0	
N	IFL TOTA	ALS			2	22	5,33	2	24.0	1	00	1	

CAREER SINGLE GAME HIGHS

Rushing Attempts: 21 (12/14/03) vs. DAL Rushing Yards: 118 (12/4/05) @ STL

Rushing Touchdowns: 1, six times, last (11/27/05) vs. SD

Longest Rush: 52 (12/4/05) @ STL Receptions: 7 (11/22/09) @ DAL Receiving Yards: 73 (11/22/09) @ DAL

Receiving Touchdowns: 1, twice, last (9/27/09) @ DET

Longest Reception: 51 (12/21/09) vs. NYG

Kick Returns: 7 (10/22/06) @ IND Kick Return Yards: 163 (9/17/06) @ DAL Longest Kick Return: 100 (9/17/06) @ DAL Kick Return Touchdowns: 1 (9/17/06) @ DAL

(all with Washington)



CONDO

59 LB/LS

BORN: 8/26/81 6-3 250

RAIDERS: 4 NFL: 5

COLLEGE: MARYLAND

Dallas, 2005.

Signed by Raiders as a free agent in November, 2006.

PRO: Athletic specialist earned his first Pro Bowl selection following 2009 season...Has handled all long-snapping duties for the Raiders for the last three seasons...Began his NFL career with Dallas in 2005...2009: Added to the AFC roster as a "need" player and snapped on punts and place kicks during the Pro Bowl in South Florida...Snapped for P Shane Lechler, who posted a 51.1-yard average on the season, the second-best mark in NFL history...Tied for third on the team with a career-high 10 special teams tackles...(9/14) vs. SD: Handled all long-snapping duties...Posted a special teams tackle...(9/20) @ KC: Snapped on a 54yard field goal by K Sebastian Janikowski...Snapped on Lechler's season-high 70-yard punt...Made a tackle on special teams...(9/27) vs. DEN: Snapped on all punts and place kicks...(10/4) @ HOU: Handled all long-snapping duties...Posted two tackles (one solo) on special teams...(10/11) @ NYG: Handled all long-snapping duties...Recorded a tackle on special teams...(10/18) vs. PHI: Snapped on all punts and place kicks...(10/25) vs. NYJ: Posted one special teams tackle...(11/1) @ SD: Handled all long snapping duties...Snapped on three successful field goal attempts...(11/15) vs. KC: Assisted on two tackles on special teams...Snapped on a 50-yard field goal by Janikowski...(11/22) vs. CIN: Snapped on all punts and place kicks...Part of two Janikowski field goals including the 33-yard game-winner with just 15 seconds left in the contest...(11/26) @ DAL: Snapped on all punts...(12/6) @ PIT: Handled all long snapping duties...(12/13) vs. WAS: Successfully snapped on a 54-yard field goal by Janikowski...(12/20) @ DEN: Posted a special teams tackle...Snapped on a 54-yard Janikowski field goal...(12/27) @ CLE: Snapped on Janikowski's 61-yard field goal, setting a Raiders record and marking the third longest field goal in NFL history...(1/3/10) vs. BAL: Successfully snapped on two field goals as Janikowski became the first Raider to reach 1,000 career points...2008: Played in 16 games, handling all long-snapping duties and contributing on special teams...Also collected four special teams tackles...(9/8) vs. DEN: Handled all snaps on punts and place kicks...(9/14) @ KC: Snapped on a then-franchise record 56-yard field goal by Janikowski...(9/21) @ BUF: Saw action as the long snapper...(9/28) vs. SD: Snapped on Lechler's season-high 70-yard punt...(10/12) @ NO: Handled all long-snapping duties...(10/19) vs. NYJ: Snapped on Janikowski's 57-yard game-winning field goal that set a Raiders record and an NFL record for longest overtime field goal...(10/26) @ BAL: Handled all snaps on punts and place kicks...(11/2) vs. ATL: Handled all long snapping duties...(11/9) vs. CAR: Snapped on a season-high 11 punts...(11/16) @ MIA: Handled all snaps on punts and place kicks...Contributed two special teams tackles...(11/23) @ DEN: Handled all long snapping duties...(11/30) vs. KC: Saw action as the long snapper...(12/4) @ SD: Handled all snaps on punts and place kicks...(12/14) vs. NE: Handled all long snapping duties...(12/21) vs. HOU: Saw action as the long snapper...Collected two tackles on special teams...(12/28) @ TB: Handled all long snapping duties...2007: Played in 16 games and also contributed to the kick coverage units...(9/9) vs. DET: Handled all snaps on punts and place kicks...Tackled Detroit return specialist on a punt return...(9/16) @ DEN: Handled all snaps on punts and place kicks...(9/23) vs. CLE: Handled all snaps on punts and place kicks...(9/30) @ MIA: Handled all snaps on punts and place kicks...(10/14) @ SD: Handled all snaps on punts and place kicks...Assisted on a special teams tackle...(10/21) vs. KC: Handled all snaps on punts and place kicks...Recorded one special teams tackle and assisted on another...(10/28) @ TEN: Handled all snaps on punts and place kicks...(11/4) vs. HOU: Handled all snaps on punts and place kicks...Recorded one special teams tackle...(11/11) vs. CHI: Handled all snaps on punts and place kicks...(11/18) @ MIN: Handled all snaps on punts and place

kicks...(11/25) @ KC: Handled all snaps on punts and place kicks...(12/2) vs. DEN: Handled all snaps on punts and place kicks...(12/9) @ GB: Handled all snaps on punts and place kicks...Recorded one special teams tackle...(12/16) vs. IND: Handled all snaps on punts and place kicks...Recorded one special teams tackle...(12/23) @ JAX: Handled all snaps on punts and place kicks...(12/30) vs. SD: Handled all snaps on punts and place kicks...(12/30) vs. SD: Handled all snaps on punts and place kicks...Had one special teams tackle...2006: In training camp with the New England Patriots...Signed to Raiders practice squad on 11/29...2005: Played in three games for the Cowboys...Signed by Dallas as an undrafted rookie free agent.

COLLEGE: Served as Maryland's long snapper and was a reserve defensive end...Was atop the depth chart at long snapper for 38 straight games...Played in all 13 games as a senior... Earned the team award as "Top Special Teams Performer," the first pure long snapper to earn the honor in Maryland history...Majored in Science Education.

PERSONAL: A 2000 graduate of Philipsburg-Osceola (Pa.) High School...Named first team all-state by the Pittsburgh Post-Gazette as a senior after rushing for nearly 1,000 yards and totaling more than 100 tackles, including 13 sacks...Also had three interceptions...Unanimous All-Big 8 Conference selection as a running back, linebacker and punter...Nominated to play in the Big 33 All-Star Game...As a junior, was a first team all-conference selection as a running back, linebacker and punter after rushing for 1,008 yards and nine touchdowns while averaging 17 tackles per game...Set school career records for rushing yards (2,700) and tackles (374).



CHRIS COOPER

BORN: 12/27/77

78

285

RAIDERS: 4 NFL: 8

COLLEGE: NEBRASKA-OMAHA

Oakland, 2001-03; Dallas, 2004; San Francisco, 2004-05; Seattle, 2006; Arizona, 2006-07; California (UFL), 2009.

6-5

Raiders 6th round pick in 2001; Re-joined Raiders as a free agent in April, 2010.

PRO: Versatile defensive lineman returned to the Raiders in 2010...Entered NFL as Raiders sixth round draft pick in 2001...Has played in 78 league games with 13 starts...Career totals include 8.5 sacks, 132 tackles (99 solo), one interception and two forced fumbles in six seasons...2009: Recorded 2.5 sacks and nine tackles with the California Redwoods of the United Football League (UFL)...2008: Spent training camp with the Seattle Seahawks...Placed on Injured Reserve on 8/30...2007: Saw action in 12 games with the Arizona Cardinals...Totaled six tackles...(9/30) vs. PIT: Posted two tackles, helping limit NFL's leading rusher to just 37 yards...2006: Released by Seattle after being inactive for two games...Signed with Arizona on 9/26 and played in 13 contests...Totaled 21 tackles (14) and set a career high with three passes defensed...Posted two sacks for losses totaling 15 yards...(10/22) @ OAK: Recorded a season-high five tackles (four)...(11/19) vs. DET: Posted a sack...(12/3) @ STL: Notched a sack and was credited with two passes defensed...(12/10) vs. SEA: Recovered a fumble on defense...2005: Placed on Injured Reserve with the San Francisco 49ers...2004: Split the season between Dallas and San Francisco...Joined Cowbovs via trade with Raiders on 9/11...Released by Dallas on 11/2 and signed by 49ers on 11/9...Played in 10 games with two starts...Recorded 15 tackles (11) and one sack...(11/21) @ TB: Sacked QB for a 7-yard loss...(12/26) vs. BUF: Started at DE...Recorded six tackles (three)...(1/2/05) @ NE: Started at DE...Made one solo tackle...2003: Played in all 16 games with the Raiders, making a career-high nine starts...Established career highs with 49 tackles (40), 2.5 sacks for 18 vards in losses, two passes defensed and three fumble recoveries...(9/22) @ DEN: Recorded three solo tackles and recovered a fumble...(11/2) @ DET: Made first start of the season at DT...Posted four solo tackles...(11/16) vs. MIN: Totaled five tackles (three)...Recorded a sack for a loss of 12 vards...Added a forced fumble and a fumble recovery...(11/23) @ KC: Posted three tackles and notched a sack for a loss of two yards...Also credited with a

pass defensed...(11/30) vs. DEN: Recorded a career-high seven tackles (six)...(12/7) @ PIT: Totaled three tackles (two) and recovered a fumble...(12/14) vs. BAL: Started at DE...Posted five tackles (four)...(12/28) @ SD: Made ninth straight start...Posted six tackles (four)...Credited with a half-sack for a loss of four yards...2002: Played in all 16 games with one start...Totaled 19 tackles (14) with one sack, one pass defensed and one forced fumble...Part of a defensive unit that ranked second in the AFC and sixth in the NFL in points allowed per game (19.0), third in the NFL in rushing yards allowed per game (90.8) and third in the NFL in rushing defense (1.453 yards)...(10/13) @ STL: Started at DE...(11/3) @ SF: Recorded three tackles...(11/17) vs. NE: Recorded three solo tackles...Sacked QB for a loss of four yards...Forced a fumble that was recovered by the Raiders...(12/2) vs. NYJ: Posted three solo tackles...Postseason: (1/12/03) vs. NYJ: Collected three tackles in AFC Divisional Playoff Game...(1/19/03) vs. TEN: Posted three tackles in AFC Championship Game...Credited with a half-sack...Super Bowl XXXVII (1/26/03) vs. TB: Notched three tackles...2001: Saw action in 11 games with one start in rookie season...Posted 22 tackles (14), two sacks for nine yards in losses and one interception...(9/23) @ MIA: Made NFL debut...Posted first career tackle...(9/30) vs. SEA: Recorded first career interception...(11/18) vs. SD: Made first career start at DE...Posted a tackle...(12/2) vs. AZ: Credited with five tackles (four)...(12/9) vs. KC: Made a season-high six tackles (five)...Recorded first career sack for a loss of three yards...(12/22) vs. TEN: Made five tackles and posted second sack for a loss of six yards... Postseason: (1/12/02) vs. NYJ: Made playoff debut in AFC Wild Card Game...Recorded two solo tackles...(1/19/02) @ NE: Posted four tackles (three) and one sack for a loss of eight yards in AFC Divisional Playoff Game...Selected by the Raiders in the sixth round (184th overall) of the 2001 NFL Draft.

COLLEGE: Four-year starter at Nebraska-Omaha...Division II All-American selection as a senior after leading the team in sacks with 11 for 75 yards in losses...Ranked fourth on team in tackles with 44 and had 20 tackles for a loss...Added five passes defensed, four fumble recoveries and two forced fumbles...Earned second team all-conference honors as a junior after making 26 solo tackles and leading the team with 17 tackles for a loss and nine sacks...In sophomore season, played in all 12 games and had 29 total tackles...Second on the team with 10 tackles for losses and led the team with seven sacks...Emerged as a starter during redshirt freshman season, playing in every game...Had 21 tackles with six for a loss and four sacks, tied for best on the team...Criminal Justice Psychology major.

PERSONAL: All-state performer as a two-way lineman at Southeast (Lincoln, Neb.) High School...Also lettered two years in basketball as a forward and center.

YEAR	TEAM	GP	GS	SACKS	YDS	FF	FR	PD	
2001	OAK	11	1	2.0	9.0	0	0	0	
2002	OAK	16	1	1.0	4.0	1	0	1	
2003	OAK	16	9	2.5	18.0	1	3	2	
2004	DAL/SF	10	2	1.0	7.0	0	0	0	
2005	SF	0	0	0.0	0.0	0	0	0	
2006	SEA/AZ	13	0	2.0	15.0	0	1	3	
2007	AZ	12	0	0.0	0.0	0	0	0	
2008	SEA	0	0	0.0	0.0	0	0	0	
2009	DNP	-	-	-	-	-	-	-	
NFL TO	OTALS	78	13	8.5	53.0	2	4	6	

CAREER SINGLE GAME HIGHS

Tackles: 7 (11/30/03) vs. DEN*

Sacks: 1, eight times, last (12/3/06) @ STL**

Interceptions: 1 (9/30/01) vs. SEA*
Passes Defensed: 2 (12/3/06) @ STL**

Forced Fumbles: 1, twice, last (11/13/03) vs. MIN*

Fumble Recoveries: 1, four times, last (12/10/06) vs. SEA**

* — with Oakland ** — with Arizona



ISAIAH EKEJIUBA

50 LB

BORN: 10/5/81 6-4 240

RAIDERS: 6 NFL: 6

COLLEGE: VIRGINIA

Signed by Raiders as a free agent in October, 2005.

PRO: Key special teams contributor has played in 64 games and recorded 49 total tackles... Named Pro Bowl alternate following the 2008 season... 2009: Excelled on kickoff and punt coverage duty, leading the team with 15 special teams tackles...(9/14) vs. SD: Posted one tackle on special teams...(9/27) vs. DEN: Had a solo tackle on special teams...(10/4) @ HOU: Made one special teams stop...(10/11) @ NYG: Recorded one special teams tackle...(10/18) vs. PHI: Had a solo tackle on special teams...(10/25) vs. NYJ: Saw time at LB...Posted one special teams tackle and one stop on defense...(11/1) @ SD: Assisted on a special teams tackle...(11/15) vs. KC: Posted two tackles on special teams...(11/22) vs. CIN: Had one tackle in punt coverage...(12/6) @ PIT: Notched two special teams tackles...Stopped punt return for no gain with a solo stop...(12/27) @ CLE: Recorded two special teams tackles (one solo)...(1/3/10) vs. BAL: Assisted on a special teams tackle...2008: Saw special teams duty in all 16 games...Tied for third on the team with eight special teams tackles...Also blocked a field goal and a punt...Forced a fumble on special teams...(9/14) @ KC: Made one special teams tackle...(9/21) @ BUF: Had two tackles on special teams...(9/28) vs. SD: Blocked his first career field goal, a 44-yard attempt in the second quarter...(11/2) vs. ATL: Recorded a special teams tackle and blocked a Falcon punt...(12/4) @ SD: Had two solo tackles on special teams and forced a fumble that was recovered by the Raiders...(12/14) vs. NE: Had one tackle on special teams...(12/21) vs. HOU: Recorded a special teams stop...2007: Played in 10 games at LB and on special teams, collecting 11 solo tackles and one assist...Inactive for the first four weeks of the season and in Weeks 10 and 11...(10/14) @ SD: Made two special teams tackles...(10/21) vs. KC: Recorded one special teams tackle...(10/28) @ TEN: Made two special teams tackles...(11/4) vs. HOU: Recorded one special teams tackle...(11/11) vs. CHI: Made two special teams tackles...(12/2) vs. DEN: Recorded two special teams tackles...(12/16) vs. IND: Had one special teams tackle...(12/30) vs. SD: Saw time at LB and on special teams... Assisted on one tackle... 2006: Saw action in 12 games, contributing on special teams...(9/11) vs. SD: Saw action at LB and special teams...(9/17) @ BAL: Saw action at LB and special teams, recording one tackle...(10/22) vs. AZ: Saw action on special teams, making one tackle...(12/3) vs. HOU: Had one special teams tackle...(12/23) vs. KC: Recorded one special teams tackle...(12/31) @ NYJ: Recorded one special teams tackle...2005: In training camp with Arizona...Spent first seven weeks of the season on the Raiders practice squad after being signed on 9/6...Promoted to the active roster on 10/28... Played in the final 10 games of the year, seeing action exclusively on special teams and finishing the year with eight tackles (seven)...(10/30) @ TEN: Made his NFL debut and played on special teams...(11/6) @ KC: Played on special teams and recorded one tackle...(11/13) vs. DEN: Played on special teams, contributing one tackle...(11/20) @ WAS: Played on special teams and had one tackle...(12/18) vs. CLE: Played on special teams and recorded one tackle...(12/24) @ DEN: Played on special teams, contributing one tackle...(12/31) vs. NYG: Played on special teams, registering two solo tackles and one assist...Signed by the Cardinals as an undrafted rookie free agent.

COLLEGE: A walk-on at the University of Virginia...Originally joined the team as a wide receiver in 2002...Played in 25 career games for the Cavaliers, seeing extended playing time on special teams...Posted 15 total tackles in two seasons on kickoff and punt coverage...Emerged as a special teams standout as a junior in 2003, playing in all 13 games...Recorded seven tackles on kickoff coverage and finished third on the team in kickoff coverage

tackles...Awarded an athletic football scholarship as a senior before the 2004 season and became one of the team's leading special teams players...Played in 12 games and totaled eight tackles (six solo) as a senior...Added one tackle for a loss...Credited with one forced fumble...Electrical Engineering major.

PERSONAL: Born in Nigeria and lived in Africa, China and the United Kingdom while his mother worked for the United Nations...Eventually moved to upstate New York, as his mother was a college professor at Colgate University...Attended Suffield (Conn.) Academy...Did not play football in high school, but excelled in soccer, basketball and track...Earned all-league honors in soccer and in basketball as a forward...Competed in sprints and relays as a member of the track team.

,	YEAR	TEAM	GP	GS	SACKS	YDS	INT	FF	FR
:	2005	OAK	10	0	0.0	0.0	0	0	0
:	2006	OAK	12	0	0.0	0.0	0	0	0
:	2007	OAK	10	0	0.0	0.0	0	0	0
:	2008	OAK	16	0	0.0	0.0	0	1	0
:	2009	OAK	16	0	0.0	0.0	0	0	0
- 1	NFL TOT	ALS	64	0	0.0	0.0	0	1	0

CAREER SINGLE GAME HIGHS

Special Teams Tackles: 3 (12/31/05) vs. NYG

Blocked Punts: 1 (11/2/08) vs. ATL Blocked Kicks: 1 (9/18/08) vs. SD Forced Fumbles: 1 (12/4/08) @ SD



HIRAM EUGENE

BORN: 11/24/80

6-2 200

RAIDERS: 5 NFL: 5
COLLEGE: LOUISIANA TECH

Signed by Raiders as a free agent in September, 2005.

PRO: Athletic safety and proven special teams contributor has played in 46 league games with 19 starts in four seasons with the Raiders...Career totals include 131 tackles, six passes defensed, one interception and one forced fumble...2009: Played in 14 games with four starts...Recorded first career interception...Ranked second on the team with 12 special teams tackles...Posted 43 tackles (38 solo) and three passes defensed...(9/14) vs. SD: Started at FS...Had two solo tackles and one pass defensed...(9/20) @ KC: Started at FS... Totaled five tackles including one stop on special teams...(9/27) vs. DEN: Inactive...(10/4) @ HOU: Inactive...(10/11) @ NYG: Returned to starting lineup at FS...Totaled seven tackles (four)...(10/18) vs. PHI: Started at FS...Made two tackles...(10/25) vs. NYJ: Made one tackle...(11/1) @ SD: Totaled two tackles, including one on special teams...(11/15) vs. KC: Had two solo tackles...(11/22) vs. CIN: Had two tackles on defense and one stop on special teams...(11/26) @ DAL: Made one special teams tackle...(12/6) @ PIT: Recorded first career interception, picking off a second quarter pass in the end zone to halt a potential scoring drive...Credited with two passes defensed...(12/13) vs. WAS: Tied for team lead with six solo tackles...Added a stop on special teams...(12/20) @ DEN: Had one tackle...(12/27) @ CLE: Recorded five solo tackles...(1/3/10) vs. BAL: Tied a season high with six solo tackles, including a special teams stop...2008: Saw action in all 16 games...Started 10 games at FS...Collected 57 total tackles (46)...Also contributed three passes defensed and one forced fumble...Had six tackles on special teams...(9/8) vs. DEN: Recorded one tackle and forced

a fumble on special teams...(9/28) vs. SD: Collected a tackle on special teams...(10/12) @ NO: Tallied two special teams tackles...(10/19) vs. NYJ: Made first start at FS...Recorded four solo tackles...(10/26) @ BAL: Racked up seven total tackles (four)...(11/2) vs. ATL: Set a season high with nine total tackles (six)...(11/9) vs. CAR: Had one tackle and one pass defensed...(11/16) @ MIA: Made one solo tackle and had one assist...(11/23) @ DEN: Had two solo tackles...(11/30) vs. KC: Collected six total tackles...(12/4) @ SD: Tied a season high with nine total tackles (eight)...(12/14) vs. NE: Notched two special teams tackles...(12/21) vs. HOU; Had six solo tackles...(12/28) @ TB; Recorded two solo tackles and one assist... Had one pass defensed...2007: Played in 16 games and started five...Finished the season with 31 total tackles...(9/9) vs. DET: Played S and recorded two tackles...(9/23) vs. CLE: Saw time at S and on special teams... Assisted on one tackle and made a special teams tackle...(9/30) @ MIA: Recorded one special teams tackle...(11/4) vs. HOU: Recorded one special teams tackle...(11/11) vs. CHI: Made one special teams tackle...(11/18) @ MIN: Played at S and on special teams...Recorded three tackles and one assist...(11/25) @ KC: Started at S and had four solo tackles...(12/2) vs. DEN: Started at S and recorded three tackles and an assist...(12/9) @ GB: Started at S and had three solo tackles and three assists...(12/16) vs. IND: Played S and recorded one solo tackle and an assist...(12/23) @ JAX: Saw time at S...Had two solo tackles and an assist...(12/30) vs. SD: Started at S and assisted on one tackle...2006: Spent the majority of the season on the practice squad before being elevated to the active roster...(12/31) @ NYJ: Inactive...Played in NFL Europa in 2006 with the Berlin Thunder as a defensive back and on special teams...2005: Assigned to practice squad after joining the Silver and Black following start of the regular season.


COLLEGE: Recorded 29 tackles (12 solo) with a sack in 12 games as a senior at Louisiana Tech...Had three tackles for losses totaling 12 yards...Added a pass defensed...His sack went for a 6-yard loss...Played two seasons at Pearl River Community College prior to transferring to Louisiana Tech...Named second team All-South Division of the Mississippi Junior Colleges following the 2002 season...Helped lead Pearl River to the 2002 South Division Championship.

PERSONAL: Lettered three years at Jeanerette (La.) High School...Earned all-district and all-state honors in 1997 and 1999 at free safety and wide receiver...Was all-state in basketball and track and field (high jump and long jump) in 1999.

YEAR	TEAM	GP	GS	SACKS	YDS	FF	FR	INT	YDS	PD
		GF	us	SACKS	103	FF	FR	114.1	103	FD
2006	OAK	0	0	0.0	0.0	0	0	0	0	0
2007	OAK	16	5	0.0	0.0	0	0	0	0	0
2008	OAK	16	10	0.0	0.0	1	0	0	0	3
2009	OAK	14	4	0.0	0.0	0	0	1	0	3
NFL TO	TALS	46	19	0.0	0.0	1	0	1	0	6

CAREER SINGLE GAME HIGHS

Interceptions: 1 (12/6/09) @ PIT Tackles: 9, twice, last (12/4/08) @ SD Forced Fumbles: 1 (9/14/08) vs. DEN Passes Defensed: 2 (12/6/09) @ PIT



YAMON FIGURS

13 WR

BORN: 1/10/82 5-11 185

RAIDERS: 1 NFL: 4
COLLEGE: KANSAS STATE

Baltimore, 2007-08; Detroit/Tampa Bay, 2009. Signed by Raiders as a free agent in January, 2010.

PRO: Explosive athlete with great speed has appeared in 32 league games in three seasons...Career totals include 80 kick returns for 1,851 yards (23.1 avg.) with one touchdown and 41 punt returns for 330 yards (8.0) and a touchdown...2009: Saw action in six games, three each with Detroit and Tampa Bay...Returned five kickoffs for 105 yards (21.0) with the Buccaneers...(9/13) @ NO: Had one reception for seven yards for the Lions in season opener...2008: Played in 12 games, returning 29 kickoffs for 608 yards (21.0) and 23 punts for 138 yards (6.0) with Baltimore...Also had five special teams tackles...(11/9) @ HOU: Caught a 43-yard touchdown pass, marking his first career score...Also had three kick returns for 66 yards (22.0)...(11/23) vs. PHI: Returned one kickoff for 25 yards and four punts for 30 yards...Also had a career-high three special teams tackles...Postseason: (1/18/09) @ PIT: Returned two kickoffs for 19 yards in the AFC Championship Game...2007: Named to the Pro Football Weekly/Pro Football Writers of America All-Rookie Team...Played in 14 games and returned 46 kickoffs for 1,138 yards (24.7)...Also returned 16 punts for 171 yards (10.7)...Scored one touchdown each on kickoff and punt return duty...Became first Raven with a punt return and kickoff return for a touchdown in the same season...(9/16) vs. NYJ: Made NFL debut...Had two kickoff returns for 89 yards (44.5)...Had a long return of 61 yards...Also had three punt returns for 29 yards...(9/23) vs. AZ: Named AFC Special Teams Player of the Week after returning two punts for 75 yards, including a career-long 75-yard return for a touchdown...Added two kickoff returns for 64 yards (32.0)...(11/25) @ SD: Returned six kickoffs for 153 yards, including a long return of 57 yards...(11/25) vs. NE: Had five kickoff returns for 104 yards (20.8)...Also had two punt returns for 35 yards...(12/9) vs. IND: Returned seven kickoffs for 196 yards (28.0) including a 94-yard return for a touchdown, marking the third-longest in Ravens history...(12/16) @ MIA: Recorded first career reception for 36 yards...Selected by the Ravens in the third round (74th overall) of the 2007 NFL Draft.

COLLEGE: One of the nation's premier return specialists and a dangerous deep threat during three seasons at Kansas State...Earned first team All-Big 12 honors as a return specialist...Played in 34 games, starting 29 at WR...Finished his career with 73 catches for 1,144 yards...Also posted five rushes for 79 yards...Registered 48 punt returns for 553 yards and 21 kickoff returns for 499 yards...Totaled 2,275 career all-purpose yards during his career...Finished fifth in program history in career punt returns (48) and yards (553), sixth in punt return average (11.5) and sixth with two career punt return touchdowns...Scored 11 TDs during his career...Also tallied 19 tackles and three fumble recoveries on special teams ...Earned first team All-Big 12 honors as a return specialist and honorable mention honors at WR from the conference's coaches as a senior...Also a first team All-Big 12 selection by the Houston Chronicle and an honorable mention choice by the Associated Press...Selected to play in the Hula Bowl...Posted a career-high 123 receiving yards and two touchdowns against Texas...Also had a 52-yard punt return that set up a score against the Longhorns, en route to earning Big 12 Special Teams Player of the Week honors...Earned All-Jayhawk Conference honorable mention at WR as a redshirt freshman in 2003 at Garden City (Kan.) Community College...Majored in Social Science.

PERSONAL: Attended Westwood (Fort Pierce, Fla.) High School, where he was a three-year starter...Earned All-Conference and All-Area honors as a senior...Also lettered in track and field and basketball...Ran an 11.01 into a still headwind to place second in the 100-meter dash at the 2001 Florida State 2A meet.

			KICK	RETURN	IS			
YEAR	TEAM	G	GS	NO	YDS	AVG	LG	TD
2007	BAL	14	0	46	1,138	24.7	94	1
2008	BAL	12	0	29	608	21.0	39	0
2009	DET/TB	6	0	5	105	21.0	27	0
NFL TO	ΓALS	32	0	80	1,851	23.1	94	1
			PUNT	RETURN	IS			
YEAR	TEAM	NO	YDS	AVG	LG	FC	TD	
2007	BAL	16	171	10.7	75	9	1	
2008	BAL	23	138	6.0	35	11	0	
2009	DET/TB	2	21	10.5	12	2	0	
NFL TO	ΓALS	41	330	8.0	75	22	1	
			RE	CEIVING				
YEAR	TEAM	NO	YDS	AVG	LG	TD		
2007	BAL	1	36	36.0	36	0		
2008	BAL	1	43	43.0	43	1		
2009	DET/TB	1	7	7.0	7	0		
NFL TO	TALS	3	86	28.7	43	1		

CAREER SINGLE GAME HIGHS

Kick Returns: 7 (12/9/07) vs. IND

Kick Return Yards: 196 (12/9/07) vs. IND Kick Return Touchdowns: 1 (12/9/07) vs. IND Longest Kick Return: 94 (12/9/07) vs. IND Punt Returns: 4, three times, last (11/23/08) vs. PHI Punt Return Yards: 75 (9/23/07) vs. AZ

Punt Return Touchdowns: 1 (9/23/07) vs. AZ Longest Punt Return: 75 (9/23/07) vs. AZ

(all with Baltimore)



CHARLIE FRYE

BORN: 8/28/81 6-4 220

RAIDERS: 2 NFL: 6

COLLEGE: AKRON

Cleveland, 2005-07; Seattle, 2007-08. Signed by Raiders as a free agent in June, 2009.

PRO: Veteran quarterback enters his sixth NFL season, second with the Raiders...Made three starts in first season with the Silver and Black...Has seen action in 26 league games with 23 starts...Career totals include 4,154 yards on 419-for-677 passing and 17 touchdowns...Started 13 games with the Cleveland Browns in 2006...2009: Started final three games of the season...Completed 53 of 87 pass attempts for 581 yards and a touchdown...Set a career-high with 333 passing yards at Cleveland on 12/27...Inactive as third QB in 12 of the first 13 games of the season...(12/20) @ DEN: Made first start as a Raider...Completed nine of 17 pass attempts for 68 yards before leaving the game due to injury in the fourth quarter...Also had a scramble for 26 yards, the second longest of his career...(12/27) @ CLE: Competed 26 of 45 passes for career-high 333 yards...Yardage total marked the most for a Raiders QB since 2007 ...Connected with WR Johnnie Lee Higgins for a season-long 33-yard completion...(1/3/10) vs. BAL: Completed 18 of 25 pass attempts for 180 yards including a 12-yard touchdown strike to TE Zach Miller...2008: Saw action in two games (one start) for the Seattle Seahawks...Completed 12 of 23 attempts for 83 yards and two touchdowns...(10/12) vs. GB: Made first start

as a Seahawk...Threw for 84 yards on 12 of 23 passing with two touchdowns...Also rushed for 30 yards on two attempts including a career-long 27-yard run...(12/14) @ STL; Saw action as a reserve...2007: Acquired by Seattle in a trade with the Cleveland Browns following Week One of the regular season...Inactive as third QB in 15 games...(9/9) vs. PIT: Started the season opener for the Browns...Completed 4 of 10 attempts for 34 yards...2006: Started 13 games and completed 252 of 393 passes for 2,454 yards and 10 touchdowns with Cleveland...Posted a 72.0 quarterback rating and a 64.1 completion percentage, the second-highest percentage in franchise history...(9/10) vs. NO: Started season opener and was 16 of 27 passing for 132 yards and one touchdown...Also rushed for 44 yards and a touchdown on six carries...(9/17) @ CIN: Completed 20 of 33 attempts for 244 yards...Rushed four times for 10 yards and a touchdown...(9/24) vs. BAL: Completed 21 of 33 passes for 298 yards and a touchdown... Rushed for six yards and a touchdown on two carries...(10/1) @ OAK: Established a career high with three touchdown passes...Threw for 192 yards on 22 of 32 passing...(10/8) @ CAR: Completed 26 of 43 attempts for 173 yards...(10/22) vs. DEN: Completed 19 of 33 passes for 149 yards and a touchdown...(11/29) vs. NYJ: Threw for 141 yards and a touchdown on 15 of 22 passing...(11/5) @ SD: Attempted 44 passes, completing 26 for 241 yards and a touchdown...(11/12) @ ATL: Was 16 of 22 passing for 165 yards and a touchdown...(11/19) vs. PIT: Completed 17 of 27 passes for 224 yards...Rushed five times for 27 yards...(11/26) vs. CIN: Threw for 186 yards on 18 of 29 passing...(12/3) vs. KC: Completed 11 of 13 passes for 122 yards and a touchdown...(12/31) @ HOU: Threw for 187 yards on 25 of 35 passing...Also rushed for 36 yards on five carries... 2005: Saw action in seven contests, starting the season's final five games...Was 98 of 164 passing for 1,002 yards and four touchdowns...Posted a 72.8 quarterback rating...Named Diet Pepsi Rookie of the Week three times — (12/4) vs. JAX, (12/18) @ OAK and (1/1/06) vs. BAL...(11/20) vs. MIA: Made NFL debut...Completed 6 of 11 passes for 58 yards...(11/27) @ MIN: Attempted one pass...(12/4) vs. JAX: Made first career start...Established a franchise single-game rookie record with a 136.7 quarterback rating...Was 13 of 20 passing for 226 yards and two touchdowns...(12/11) @ CIN: Passed for 138 yards and a touchdown...Completed 16 of 24 passes...(12/18) @ OAK: Completed 21 of 32 passes for 198 yards...(12/24) vs. PIT: Was 20 of 39 passing for 183 yards...(1/1/06) vs. BAL: Threw for 199 yards and a touchdown on 22 of 37 passing... Selected by the Browns in the third round (67th overall) of the 2005 NFL Draft.

COLLEGE: Finished collegiate career at Akron with 54 school passing and offensive records... Played in 46 games and completed 63.6 percent of his passes for 11,049 yards and 64 touchdowns...Only third QB in Mid-American Conference history to throw for at least 2,000 yards in four consecutive seasons...His 11,049 yards passing ranks third in conference annals...His 11,478 yards of total offense ranks second on the MAC career record list and 10th in NCAA history...In 2004, named an All-Mid American Conference first team choice and recipient of the MAC's Verne Smith Leadership Award, given to the top player in the conference as a senior... Completed 220 of 346 passes for 2,623 yards and 18 TDs...As a junior in 2003, ranked fifth in the country in total offense (319.8 ypg) and 10th in passing...Education major.

PERSONAL: Attended Willard (Ohio) High School and finished his career with 17 school records, including pass completions (482), passing yards (6,209) and touchdown passes (54)... Named Northwest District Player of the Year as a senior, leading Willard to a 10-2 mark and a playoff berth...Earned first team All-Ohio Division III honors.

						PASS	ING					
YEAR	TEAM	GP	GS	ATT	CMP	PCT	YDS	YDS/ATT	TD	INT	LG	RATING
2005	CLE	7	5	164	98	59.8	1,002	6.1	4	5	45	72.8
2006	CLE	13	13	393	252	64.1	2,454	6.2	10	17	75	72.0
2007	CLE/SEA	1	1	10	4	40.0	34	3.4	0	1	15	10.0
2008	SEA	2	1	23	12	52.2	83	3.6	2	2	19	53.4
2009	OAK	3	3	87	53	60.9	581	6.7	1	4	33	65.3
NFL TO	TALS	26	23	677	419	61.9	4,154	6.1	17	29	75	69.7

		R	USHING				
YEAR	TEAM	ATT	YDS	AVG	LG	TD	
2005	CLE	18	60	3.3	16	1	
2006	CLE	47	215	4.6	17	3	
2007	CLE/SEA	1	1	1.0	1	0	
2008	SEA	2	30	15.0	27	0	
2009	OAK	4	41	10.3	26	0	
NFL TO	ΓALS	72	347	4.8	27	4	

CAREER SINGLE GAME HIGHS

Passing Attempts: 45 (12/27/09) @ CLE***

Passing Completions: 26, three times, last (12/27/09) @ CLE***

Passing Yards: 333 (12/27/09) @ CLE***
Passing Touchdowns: 3 (10/1/06) @ OAK*

Longest Completion: 75 (9/17/06) @ CIN*
Rushing Attempts: 6, twice, last (9/10/06) vs. NO*

Rushing Yards: 44 (9/10/06) vs. NO* Longest Rush: 27 (10/12/08) vs. GB**

Rushing Touchdowns: 1, four times, last (9/24/06) vs. BAL*

* — with Cleveland ** — with Seattle *** — with Oakland



ROBERT GALLERY

6-7 325

76 G

RAIDERS: 7 NFL: 7
COLLEGE: IOWA


Raiders 1st round pick in 2004.

BORN: 7/26/80

PRO: Physical offensive lineman endured injuries last year after starting 73 of 74 games in his first five professional seasons...2009: Started six games at left guard...Inactive due to injury from 9/27-11/1...Placed on Injured Reserve on 12/12...(9/14) vs. SD: Started the season opener on the Raiders line for the fifth straight season...Part of a unit that allowed just one sack...(9/20) @ KC: Started at G...Left game due to injury...(11/15) vs. KC: Returned to action after being inactive for six games...Contributed to a running game that totaled 182 yards on the ground, including a 119-yard performance by RB Michael Bush...Blocked on a 1-yard touchdown dive...(11/22) vs. CIN: Part of an offensive line that didn't allow a sack or tackle for a loss...(11/26) @ DAL: Blocked for an offense that totaled 124 rushing yards (5.2 avg.)...(12/6) @ PIT: Started at G...Left game due to injury...2008: Started 16 games at left guard for the second straight season...Part of a unit that helped the Raiders rank 10th in the NFL in rushing with 124.2 yards per game and 4.3 yards per attempt...Helped pave the way for three different running backs that each rushed for more than 400 yards...(9/8) vs. DEN: Helped Raiders rush for 150 yards on the ground...(9/14) @ KC: Paved the way for Raiders running backs to rush for 300 yards, the most by a Raider team since 1987...Helped block for RB Darren McFadden, who gained 164 rushing yards...Part of an offensive line that didn't allow a sack...(9/21) @ BUF: Cleared a path for a 1-yard touchdown dive in the third quarter...(9/28) vs. SD: Provided pass protection for Raiders QB, who completed 22 of 37 pass attempts for 277 yards and a touchdown...(10/12) @ NO: Started at G...(10/19) vs. NYJ: Blocked for a Raider offense that accumulated 153 yards on the ground...Also blocked for a six-play, 42-yard drive that set up game-winning field goal in overtime...(10/26) @ BAL: Started at G...(11/2) vs. ATL: Started at G...(11/9) vs. CAR: Helped Raiders rush for 147 vards. including an 89-yard effort from a Raiders rusher...(11/16) @ MIA: Started at G...(11/23) @ DEN: Blocked for Raiders rushing attack that gained 158 yards...Helped a Raiders RB rush for 107 yards...Part of an offensive line that didn't allow a sack...(11/30) vs. KC: Started on an offensive line that didn't allow a sack for the second straight week and the third time in 2008...Helped the Raiders rush for 139 yards...Helped clear the way on a 1-yard touchdown run in the third guarter...(12/4) @ SD: Started at G...(12/14) vs. NE: Blocked on a line that enabled two Raiders running backs to combine for 116 yards rushing...(12/21) vs. HOU: Part of an outstanding all-around effort on offense...Raider running backs combined for 139 rushing yards...Part of a unit that allowed just one sack and enabled QB to complete 18 of 25 pass attempts for 236 yards and two touchdowns...(12/28) @ TB: Started on an offensive line that helped the Raiders rush for 192 yards, the second-highest total of the season... Helped Bush rush for a career-high 177 yards...Helped limit the Buccaneer defense to just one sack...2007: Started 16 games at left guard...Contributed to an offensive line that ranked sixth in the NFL in total rushing yards with 2,086...Helped pave the way for one Raiders RB to gain 1,009 yards rushing...(9/9) vs. DET: Helped block for three Raider touchdown drives including a six-play, 62-yard drive and an eight-play, 70-yard drive...Created a hole up the middle for a 12-yard touchdown run in the third quarter...(9/16) @ DEN: Blocked for the team's seven-play, 65-yard drive that culminated in a 46-yard touchdown reception...Pushed the defensive line back that allowed Raiders to convert a key fourth-and-one on that drive...(9/23) vs. CLE: Blocked for an eight-play, 93-yard touchdown drive and a 15-play, 80yard touchdown drive...Held the line to allow a 41-yard touchdown pass...Created a hole up the middle for a 1-yard touchdown run...(9/30) @ MIA: A crucial part of the offensive line that allowed just one sack and blocked for five Raider touchdown drives...Led the way for the team's 299 rushing yards and three rushing touchdowns by the QB...(10/14) @ SD: Blocked for a 17-play, 60-yard fourth guarter touchdown drive...(10/21) vs. KC: Held the line to give QB time to complete a 59-yard pass as part of a two-play, 80-yard touchdown drive...(11/4) vs. HOU: Blocked for a 14-play, 85-yard touchdown drive...Created a hole up the middle for a 1-yard touchdown plunge...Helped Raiders score on a 28-yard pass play late in the fourth quarter...(11/18) @ MIN: Blocked for a five-play, 67-yard drive that was capped off by a pass for a touchdown...(11/25) @ KC: Blocked for an eight-play, 65-yard touchdown drive...Created a hole up the middle for a game-winning 14-yard touchdown run to cap off a three-play, 77-yard drive...(12/2) vs. DEN: Blocked for four Raider touchdown drives — including the team's 10-play, 83-yard opening drive...Part of an offensive line that allowed no sacks...(12/9) @ GB: Blocked for a four-play, 67-yard touchdown drive that was capped off by a touchdown reception...Part of an offensive line that allowed no sacks...(12/16) vs. IND: Blocked for a 20-play, 99-yard touchdown drive and a 13-play, 60-yard touchdown drive...Helped create a hole on the right side for a 2-yard touchdown run...Part of an offensive line that allowed no sacks...(12/23) @ JAX: Helped lead the way for RB to rush for 115 yards...(12/30) vs. SD: Helped lead the way for RB to run for 122 yards...2006: Changed positions from RT to LT... Started at LT in 10 games while battling injuries... Was inactive on (9/17) @ BAL, (11/12) vs. DEN, (11/26) @ SD, (12/3) vs. HOU, (12/7) @ CIN and (12/14) vs. STL...(10/1) vs. CLE: Started at LT, helping the team accumulate 194 yards rushing...(10/8) @ SF: Contributed to an offense that gained 370 yards...(10/15) @ DEN: Helped QB throw for 189 yards...(10/22) vs. AZ: Contributed to an offensive line that helped produce 395 total yards of offense...(11/6) @ SEA: Started at LT, helped QB throw for 166 yards...(11/19) @ KC: Started at LT, contributed to a 57 percent third down conversion percentage...(12/23) vs. KC: Part of an offensive line that helped produce 307 total offensive yards...2005: Started 15 games at RT...Part of an offensive line that helped produce a 3,500-yard passer, a 1,000-yard receiver and a 1,000yard rusher...Also played on the kick protection unit on special teams...(9/8) @ NE: Helped the team gain more than 350 yards of total offense...(9/18) vs. KC: Started at RT as part of an offensive line that allowed the team to amass more than 300 yards of total offense...(9/25) @ PHI: Part of an offensive line that allowed QB to throw for more than 300 yards and two touchdowns...(10/2) vs. DAL: Aided an offensive line that allowed RB to rush for 126 yards...(10/16) vs. SD: Part of an offensive line that allowed the team to tally more than 300 yards of total offense...(10/23) vs. BUF: Aided an offensive line that allowed RB to rush for 122 yards and three touchdowns...(10/30) @ TEN: Helped the offense generate more than 300 total yards...(11/13) vs. DEN: Aided an offensive line that allowed QB to throw for more than 300 yards and two touchdowns...(12/18) vs. CLE: Helped pave the way for RB to rush for 132 yards...(12/31) vs. NYG: Sat out after suffering an injury the previous week...2004: Played in every game and started the last 15 at RT...Protected two Raiders QBs who combined to throw for more than 4,000 yards...Part of an offensive line that surrendered the fifth-fewest sacks (30) in the NFL...Played on the kick protection unit on special teams...(9/12) @ PIT: Made his professional debut on the offensive line at both RT and LG, helping QB pass for 305 yards...(9/19) vs. BUF: Made his first career start at RT...(10/3) @ HOU: Started at RT, helping RB rush for 117 yards on just 14 carries...(10/24) vs. NO: Gave QB time to throw for 350 yards...(11/28) @ DEN: Helped Raiders pass for more than 330 yards...(12/5) vs. KC: Helped Raiders throw for more than 340 yards...(12/12) @ ATL: Helped the team rush for more than 130 yards....(12/19) vs. TEN: Helped QB throw for more than 370 yards and five touchdowns...(1/2/05) vs. JAX: Helped RB rush for more than 130 yards...Selected by the Raiders in the first round (second overall) of the 2004 NFL Draft.

COLLEGE: Outland Trophy winner in 2003 as the nation's best interior lineman at lowa... Unanimous All-America first team selection...Rated the best prospect for the 2004 NFL Draft...Received the highest rating of any offensive lineman (perfect 9.0 score) since Southern California's Tony Boselli (8.8) in 1995 by The NFL Draft Report...The Big Ten's Offensive Lineman of the Year...Didn't allow a sack in his last 36 college games...Team captain also excelled in the team's weight room, winning Iron Hawk Award honors in 2003, along with earning the Hayden Fry "Extra Heartbeat" Award...Named to the Big Ten's Academic All-Conference squad as a senior...Against Michigan State, made one of his best plays of the game, a touchdown-saving tackle following an Iowa fumble...Helped Iowa offense rush for 212 yards and gain 386 yards in total offense in a win over Penn State...Helped the lowa offense gain a season-best 505 yards, including 244 rushing yards and 261 passing yards, in a win over Illinois...In the Outback Bowl win over Florida, helped offense rush for 238 yards and gain 408 yards total offense... As a junior in 2002, he was a member of an lowa offense that set season records for total points (484), scoring average (37.2) and touchdowns (60)... Part of Iowa offense that totaled 593 yards total offense, including 376 net rushing yards and 217 passing yards, in win over Akron...Played every offensive down in a win at Miami, as lowa rushed for 188 yards and had 256 yards passing...Played every offensive down in a win at Penn State as Iowa scored 42 points and gained 470 yards total offense...Opened at left tackle vs. USC in Orange Bowl...As sophomore in 2001, was key member of offensive line as Iowa led the Big Ten Conference in scoring with an average of 32.6 points per game...lowa's offense averaged 393.5 yards per game, including 175.3 yards rushing and 218.2 yards passing...Helped pave the way for a 1,000-yard rusher for the second straight season...As redshirt freshman in 2000, had three catches for 52 yards as starting tight end before moving to tackle before first Big Ten game at Indiana...Started final six games of the season at right tackle...Elementary Education major.

PERSONAL: Attended East Buchanan (Winthrop, Iowa) High School...Three-year starter at tight end with 33 catches for 604 yards and three touchdowns, adding totals of 86 solo tackles and 90 assists, with three recovered fumbles and two interceptions as an outside line-backer during his career...Caught 11 passes for 207 yards and posted 76 tackles and two interceptions during his senior season...Also handled punting and kickoff duties...Helped the team compile a three-year record of 24-8, including a 19-2 mark in district play...Lettered in basketball and track...Placed second in the high jump (6-foot-5) at the Class 1A state meet as a junior...Named to the Des Moines Register Class 1A All-State first team, adding all-conference first team honors as a junior after earning honorable mention recognition as a sophomore...Honor roll student...Named to the academic all-state football team and was a member of the National Honor Society and senior class president...Brother, Nick, was an All-Big Ten Conference punter for the Hawkeyes from 1993-96 and briefly punted for the New York Jets...Younger brother, John, was a teammate and reserve punter at Iowa...Sister, Julie, competed on Iowa's track team...Married with a daughter.



BRUCE GRADKOWSKI 5 QB

BORN: 1/27/83 6-1 220

RAIDERS: 2 NFL: 5

COLLEGE: TOLEDO

Tampa Bay, 2006-07; Cleveland, 2008. Claimed by Raiders via waivers in February, 2009.

PRO: Mobile signal-caller made four starts in first season with the Raiders...Has seen action in 26 league games with 16 starts for three teams in four seasons...Completed 279 of 523 attempts for 2,824 yards and 15 touchdowns...2009: Saw action in seven games with four starts...Completed 82 of 150 attempts for 1,007 yards and a team-leading six touchdowns... Established career highs in completion percentage (54.7), yards per attempt (6.7) and QB rating (80.6)...Named AFC Offensive Player of the Week for his performance (12/6/09) @ PIT...Inactive due to injury from 12/20-1/3/10...(9/14) vs. SD: Made Raider debut...Completed both of his pass attempts for 17 yards...(10/25) vs. NYJ: Saw first extensive action of the season, entering game in the second guarter...Completed 10 of 19 passes for 97 yards...(11/15) vs. KC: Entered game in the third guarter...Completed five of nine pass attempts for 49 vards...(11/22) vs. CIN: Made first start of the season...Completed 17 of 34 passes for 183 yards...Tossed a 10-yard touchdown pass to TE Zach Miller and a 29-yard game-tying touchdown pass to WR Louis Murphy near the end of regulation...(11/26) @ DAL: Started at QB...Completed a season-high 18 passes on 35 attempts for 200 yards...Connected with WR Darrius Heyward-Bey on a 4-yard touchdown pass in the third guarter...Rushed for a career-high 30 yards on three carries including a career-long 21-yard gain...(12/6) @ PIT: Enjoyed a career game, completing 20 of 33 pass attempts for a career-high 308 yards and three touchdowns...All three touchdown completions came in the fourth quarter of a 27-24 victory...Connected with Murphy for a career-long 75-yard touchdown completion...Tossed a 17-yard touchdown pass to WR Chaz Schilens with nine seconds remaining in regulation to take the lead...Posted a QB rating of 121.8...Earned AFC Offensive Player of the Week honors...Became first Raider QB since Ken Stabler in 1979 to throw three fourth quarter touchdowns...(12/13) vs. WAS: Completed 10 of 18 passes for 153 yards before leaving the game at halftime due to injury...2008: Joined Cleveland after spending training camp with the St. Louis Rams...Saw action in two games with one start...Completed seven of 21 attempts for 26 yards...(12/21) vs. CIN: Saw first action of the season, completing two of five attempts for eight yards...(12/28) @ PIT: Started at QB and completed five of 16 attempts for 18 yards...2007: Played in four games as a reserve with the Buccaneers...Completed 13 of 24 attempts for 130 yards...(10/7) @ IND: Was three of four passing for 22 yards...(11/18) @ ATL: Completed only pass attempt for two yards...(11/25) vs. WAS: Saw extended action at QB in a 19-13 win...Completed nine of 19 attempts for 106 yards...Also rushed for 24 yards on two attempts, including a 13-yard run...(12/16) vs. ATL: Saw brief action at QB and didn't attempt a pass...2006: Played in 13 games with 11 starts as a rookie...Completed 177 of 328 attempts for 1,661 yards with nine touchdowns and nine interceptions...Passing yards, touchdowns, completions and attempts were the most by a rookie in Tampa Bay history...Became only third QB in NFL history to throw only one interception in first 150 pass attempts (Tom Brady, New England; Tim Rattay, San Francisco)...Set NFL record for most pass attempts (202) before throwing second interception of career...(9/10) vs. BAL: Saw first regular season action of his career after entering game in fourth quarter...Completed one pass for four yards...(9/24) vs. CAR: Saw limited action at QB and completed one pass for 16 yards...(10/8) @ NO: Made first career start and completed 21 of 31 attempts for 225 yards and two touchdowns...Finished game with a 107.6 QB rating...Rushed six times for 19 yards...(10/15) vs. CIN: Started at QB...Completed 25 of 44 passes for 184 yards and two touchdowns...Also rushed four times for 19 yards...Led Tampa Bay to a 14-13 comefrom-behind victory...(10/22) vs. PHI: Started at QB...Completed 13 of 26 passes for 104 yards...Also rushed three times for 11 yards...Led team on deciding drive with 27 seconds

remaining in game to set up game-winning field goal...(10/29) @ NYG: Started at QB...Attempted a career-high 48 passes, completing 20 for 139 yards...Also rushed three times for 18 yards...(11/5) vs. NO: Started at QB and completed 18 of 31 attempts for 185 yards and two touchdowns...Had two rushes for 12 yards...(11/13) @ CAR: Started at QB...Went 17-for-32 passing for 173 yards and one touchdown...Gained 22 yards on five rushing attempts...(11/19) vs. WAS: Started at QB and completed 14 of 21 for 178 yards and two touchdowns...Eclipsed Tampa Bay record for most touchdown passes and most passing yards for a rookie in a single season...Also rushed six times for nine yards...(11/23) @ DAL: Started at QB...Completed 10 of 20 pass attempts for 120 yards...Gained 17 yards on four rushing attempts...(12/3) @ PIT: Completed 20 of 34 attempts for 175 yards...Rushed six times for 26 yards...(12/10) vs. ATL: Completed 13 of 24 passes for 121 yards...Gained eight yards on two rushing attempts...(12/17) @ CHI: Started at QB...Completed five of 11 attempts for 37 yards...Selected by the Buccaneers in the sixth round (194th overall) of the 2006 NFL Draft.

COLLEGE: Played in 49 games, 36 starts, for Toledo...Completed 766 of 1,123 passes for 9,225 yards and 85 touchdowns and 27 interceptions while setting 19 school and three conference records, including Toledo marks for most pass completions, yards passing and touchdowns...Rushed for 1,018 yards with 14 touchdowns on 248 rushing attempts (4.1 avg.)...Became the first quarterback in NCAA Division 1-A history to complete more than 70 percent of his passes in consecutive seasons (71.2 in 2003 and 70.2 in 2004)...His career pass completion percentage of 68.2 set a Division 1-A all-time record, breaking the previous mark of 67.1 percent (795 of 1,184) set by Kentucky's Tim Couch ... Earned All-Mid-American Conference first team honors and was named co-recipient of the Vern Smith Award, given to the MAC's Most Valuable Player, as a senior in 2005...Set a MAC single season record as a sophomore and ranked second in the nation with a 71.2 percent completion rate...Ranked sixth in NCAA Division 1-A with a 161.5 passing efficiency rating...Named honorable mention All-American in 2004 when he ranked second in the nation with 70.2 pass completion percentage...Became the seventh player in MAC history to gain more than 10,000 yards in total offense in a career, coming up with 10,243 yards and 99 scores on 1,371 plays...Finished his career as Toledo's career leader in touchdown passes (85), completions (766) and passing yards (9,225)...Also holds the Toledo all-time records for passing efficiency (156.61), passing yards per attempt (8.2), touchdown pass percentage (7.57 percent) and 300-yard passing games (nine)...Ranked seventh on the all-time MAC list in passing yardage and fourth in touchdown passes...Majored in Business Marketing.

PERSONAL: Earned all-state and "Fab 22 Team" honors from the Pittsburgh Post-Gazette as a junior and senior at Seton-La Salle (Pittsburgh) High School...Threw for 2,978 yards with 30 touchdowns as a senior...Passing yardage was most in conference's 87-year history, surpassing prominent players such as Johnny Lujack, George Blanda, Joe Namath, Terry Hanratty, Joe Montana and Dan Marino.

	PASSING													
YEAR	TEAM	GP	GS	ATT	СМР	PCT	YDS	YDS/ATT	TD	INT	LG	RATING		
2006	TB	13	11	328	177	54.0	1,661	5.1	9	9	53	65.9		
2007	TB	4	0	24	13	54.2	130	5.4	0	1	20	52.4		
2008	CLE	2	1	21	7	33.3	26	1.2	0	3	12	2.8		
2009	,,,,													
NFL TO	NFL TOTALS 26 16 523 279 53.3 2,824 5.4 15 16 75 65.9													
						RUSH	HING							
	YEAR	•	TEAN	1		ATT	YDS	AVG		LG	TD			
	2006		ΤВ			41	161	3.9		14	0			
	2007		ΤВ			7	20	2.9		13	0			
	2008	(CLE			1	2	2 2.0		2	0			
	2009 OAK 18 108 6.0 21 0													
	NFL TO	OTAL	S			67	291	4.3		21	0			


CAREER SINGLE GAME HIGHS

Passing Attempts: 48 (10/29/06) @ NYG* Passing Completions: 25 (10/15/06) vs. CIN* Passing Yards: 308 (12/6/09) @ PIT** Passing Touchdowns: 3 (12/6/09) @ PIT** Longest Completion: 75 (12/6/09) @ PIT**

Rushing Attempts: 6, four times, last (11/22/09) vs. CIN**

Rushing Yards: 30 (11/26/09) @ DAL** Longest Rush: 21 (11/26/09) @ DAL**

* — with Tampa Bay ** — with Oakland



QUENTIN GROVES

52 LB

BORN: 7/5/84 6-3 265 RAIDERS: 1 NFL: 3

COLLEGE: AUBURN

Jacksonville, 2008-09.

Acquired by Raiders via trade with Jacksonville in April, 2010.

PRO: Athletic, versatile defender played in 32 games with seven starts in two seasons for Jacksonville...Career totals include 43 tackles (35 solo), 2.5 sacks, one interception and two forced fumbles...2009: Saw action in all 16 games with Jacksonville, making seven starts... Played both linebacker and defensive end...Posted 30 tackles (24), one interception and one forced fumble...Notched 11 special teams tackles...(9/13) @ IND: Established a career high with four solo tackles...Forced a fumble...(9/20) vs. AZ: Made first career start...(9/27) @ HOU: Made four tackles (two)...(10/18) vs. STL: Posted three solo tackles...(11/15) @ NYJ: Recorded first career interception...Returned third guarter pick 37 yards...Added one tackle...(12/6) vs. HOU: Totaled three tackles (two)...(12/27) @ NE: Posted four tackles (two)...2008: Saw action in all 16 games as a rookie...Totaled 17 tackles (12), 2.5 sacks, 11 QB hurries and one forced fumble...(9/7) @ TEN: Made NFL debut...Recorded one solo tackle...(9/14) vs. BUF: Totaled three tackles...Recorded first career sack, forcing a fumble...(10/5) vs. PIT: Made two tackles (one) and was credited with a half-sack...(10/12) @ DEN: Recorded two tackles and one QB hurry...(11/23) vs. MIN: Credited with one pass defensed...(12/1) @ HOU: Recorded two solo tackles...(12/14) vs. GB: Recorded two solo tackles...Notched a sack...Selected by the Jaguars in the second round (52nd overall) of the 2008 NFL Draft.

COLLEGE: Played in 49 games with 23 starts in four seasons at Auburn...Career totals included 117 tackles (74 solo), 26 sacks, 37 tackles for loss, eight forced fumbles and 38 QB pressures...Tied Auburn's 22-year-old career record of 26 quarterback sacks held by Gerald Robinson...One of four players in school history to record 20 or more career sacks...Named one of 10 finalists in 2007 for the Awards and Recognition Association (ARA) Sportsmanship Award, which is given annually to one outstanding NCAA Division I-A football player who best personifies the spirit of sportsmanship...Started seven of 11 games as a senior and recorded 38 tackles with three sacks and led SEC with 23 QB pressures...Started all 13 games as a junior at RDE and totaled 35 tackles, 9.5 sacks, 11 tackles for loss and three forced fumbles...Tied for sixth on school's single season record list with 9.5 sacks...All-SEC first team choice by the conference's coaches and Associated Press...Appeared in all 12 games as a sophomore with three starts at DE and finished with 21 tackles, six sacks, eight tackles for loss and one forced fumble...Played in all 13 games in DE rotation as a freshman...Recorded 23 tackles and tied for third in the SEC with 7.5 sacks and 10 tackles for loss...Saw action in two games in 2003 before being redshirted...Criminology major.

PERSONAL: Attended Greenville-Weston (Miss.) High School...Four-year starter and finished senior season with 86 tackles, 22 sacks and three fumble recoveries...Also played

tight end...Earned USA Today All-USA second team honors...Also lettered in basketball and competed in the discus and long jump in track and was a member of the powerlifting team... Wife, Treska, was a member of the Auburn track team.

YEAR	TEAM	GP	GS	SACKS	YDS	INT	YDS	FF	FR
2008	JAX	16	0	2.5	25.5	0	0	1	0
2009	JAX	16	7	0.0	0.0	1	37	1	0
NFL TO	TALS	32	7	2.5	25.5	1	37	2	0

CAREER SINGLE GAME HIGHS

Sacks: 1, twice, last (12/14/08) vs. GB **Tackles:** 4, three times, last (12/27/09) @ NE

Interceptions: 1 (11/15/09) @ NYJ

Forced Fumbles: 1, twice, last (9/13/09) @ IND

(all with Jacksonville)



GREYSON GUNHEIM

BORN: 4/4/86 6-5 265

RAIDERS: 2 NFL: 2 COLLEGE: WASHINGTON


Signed by Raiders as a free agent in May, 2008.

PRO: Promising defensive lineman spent majority of 2009 on the practice squad after playing three games in his first NFL season...2009: Signed to active roster from the practice squad on 12/30...(1/3/10) vs. BAL: Inactive...2008: Spent first half of the season on the practice squad before being signed to the active roster on 11/8...Posted two tackles and a sack... Also returned a kickoff for nine yards...Inactive for five games from 11/23-12/21...(11/9) vs. CAR: Saw time on special teams in his NFL debut...(11/16) @ MIA: Registered first career tackle...(12/28) @ TB: Recorded first career sack on final play of the game...Credited with one tackle and one quarterback hurry...Also returned his first career kickoff for nine yards... Signed by the Raiders as an undrafted rookie free agent.

COLLEGE: Played in 47 games at Washington, starting 41...Defensive captain in 2007... Finished season with 41 tackles, 11 for a loss, 6.5 sacks and one interception with a 5-yard return...In 2006, earned All-Pac-10 honorable mention after posting 44 tackles and six sacks...In 2005, led team with five sacks and 11 tackles for a loss...In 2004, was one of two freshman to see action in all 11 games.

PERSONAL: Named Defensive Player of the Year by the Petaluma Argus Courier and first team All-Empire as a running back at Analy (Sebastopol, Calif.) High School...Rushed for 1,700 yards and 25 touchdowns...On defense, had 55 tackles with 11 sacks...Chosen as a scholar-athlete by the Northern California chapter of the National Football Foundation and College Hall of Fame.

YEAR	TEAM	GP	GS	SACKS	YDS	INT	FF	FR
2008	OAK	3	0	1.0	9.0	0	0	0
2009	OAK	0	0	0.0	0.0	0	0	0
NFL TO	ΓALS	3	0	1.0	9.0	0	0	0



JOHN HENDERSON 79 DT

BORN: 1/9/79 6-7 335

RAIDERS: 1 NFL: 9

COLLEGE: TENNESSEE

Jacksonville, 2002-09.

Signed by Raiders as a free agent in June, 2010.

PRO: Two-time Pro Bowl defensive lineman is in first season with the Raiders after eight years with Jacksonville...Has played in 124 games with 120 starts...Career totals include 423 tackles (329 solo), 29 sacks for 178 yards in losses and 38 passes defensed...Played in 82 straight games with 78 starts from 2002-07...Entered NFL as the ninth overall selection in the 2002 NFL Draft...2009: Started 15 games with Jacksonville...Totaled 36 tackles (26), three sacks, three passes defensed and two forced fumbles...(9/13) @ IND: Posted three tackles (one) in season opener...(9/20) vs. AZ: Had three solo tackles...Registered a pass defensed...(10/4) vs. TEN: Credited with a pass defensed...(11/1) @ TEN: Totaled five tackles (three)...(11/22) vs. BUF: Had three solo tackles and forced a fumble...(12/17) vs. IND: Registered a pass defensed...(12/27) @ NE: Forced a fumble...(1/3/10) @ CLE: Set a season high with seven tackles (five)...2008: Started 14 games at DT...Logged 44 tackles (34), two sacks, 13 QB hurries and two passes defensed...(9/7) @ TEN: Tied for the team lead with eight tackles (five) in season opener...(9/28) vs. HOU: Recorded two tackles (one)...(10/5) vs. PIT: Played in 100th career game...Collected first sack of the season...(11/2) @ CIN: Recorded two solo tackles, including a 2-yard sack...(11/23) vs. MIN: Made 100th career start...Totaled four tackles (three)...(12/18) vs. IND: Posted two QB hurries...(12/28) @ BAL: Finished with four tackles (three) and three QB hurries...2007: Started 15 games...Totaled 38 tackles (28), two sacks, three passes defensed, one forced fumble and 13 QB hurries...Anchored a defense that ranked sixth in the AFC and 12th in the NFL by allowing just 313.8 yards per game...(9/9) vs. TEN: Had three solo tackles in season opener...(9/16) vs. ATL: Posted first sack of the season...(9/23) @ DEN: Missed first career game due to injury, snapping a streak of 82 consecutive games played...(10/28) @ TB: Had three QB hurries...(12/2) @ IND: Made a season-high seven tackles (six)...(12/9) vs. CAR: Forced a fumble that was recovered by the Jaguars...(12/16) @ PIT: Recorded second sack of the season...Totaled five tackles (three)...Postseason: (1/5/08) @ PIT: Started at DT and notched first postseason sack in AFC Wild Card Game...(1/12/08) @ NE: Posted eight tackles (seven) and recorded a sack in AFC Divisional Playoff Game...2006: Earned second Pro Bowl selection...Started all 16 games for the third time in five seasons...Registered 51 tackles (38), 3.5 sacks and six passes defensed...Part of a defensive unit that finished second in the NFL in total defense...Ranked fifth among AFC defensive tackles in sacks...(9/18) vs. PIT: Recorded first sack of the season...(9/24) @ IND: Recorded a sack for the second straight game...(10/8) vs. NYJ: Posted a sack...(10/22) @ HOU: Recorded a season-high seven tackles (six)...(10/29) @ PHI: Recorded a half-sack and two passes defensed...(11/12) vs. HOU: Registered six tackles (four) and one pass defensed...(12/10) vs. IND: Made four solo tackles...(12/24) vs. NE: Registered four solo tackles...2005: Made 15 starts, leading the Jaguars defensive line with 70 tackles (52)...Tied for third on the team with seven passes defensed...Also recorded three sacks for 21 yards in losses and one forced fumble...(9/18) @ IND: Tallied a career-high 11 tackles (eight) and had two passes defensed...(10/9) vs. CIN: Recorded eight tackles (seven) and one pass defensed...(11/20) @ TEN: Posted seven tackles (four) and one pass defensed...(11/27) @ AZ: Registered two passes defensed...(12/4) @ CLE: Recorded first sack of the season...Had six tackles (five)...(12/24) @ HOU: Had two sacks and forced a fumble...Posted four tackles (three)...Postseason: (1/7/07) @ NE: Totaled three tackles (two) in AFC Wild Card Game...2004; Started all 16 games for the second straight season...Named to first Pro Bowl...Ranked fourth on the team with a career-high 75 tackles (62)...Tied for the team lead with 5.5 sacks...Also had 39 QB hurries, four passes defensed and a fumble recovery...(9/26) @ TEN: Credited with seven tackles (three) and a halfsack...(10/31) @ HOU: Totaled six tackles (five)...(11/14) vs. DET: Had three solo tackles, a sack, two passes defensed and three QB hurries...(11/28) @ MIN: Registered second career multiple sack game with two...Also had seven tackles (five)...(12/12) vs. CHI: Tallied six tackles (five), one sack and two QB hurries...(12/26) vs. HOU: Had six solo tackles, one sack and two QB hurries...(1/2/05) @ OAK; Recovered a fumble...2003; Started all 16 games in second pro season...Ranked sixth on the team with 56 tackles (45)...Led team with 13 tackles for a loss...Had 3.5 sacks for 21 yards in losses and seven passes defensed...(9/7) @ CAR: Recorded one sack in season opener...(9/28) @ HOU: Made seven tackles (three), including a half-sack...Also forced a fumble...(10/12) vs. MIA: Recorded a forced fumble and totaled four solo tackles...(12/14) @ NE: Racked up 10 tackles (eight) and recorded a sack...2002: Played in all 16 games with 13 starts as a rookie...Totaled 53 tackles (44), 6.5 sacks and six passes defensed...Sack total led all NFL rookie DTs...Added one forced fumble...(10/6) vs. PHI: Posted a career-high three sacks in first NFL start...Totaled six solo tackles...(10/27) vs. HOU: Registered seven solo tackles and one sack...(12/8) vs. CLE: Recorded two passes defensed...(12/15) @ CIN: Totaled four tackles (three) and a half-sack...Also had two passes defensed...(12/29) @ IND: Had three solo tackles...Selected by the Jaguars in the first round (ninth overall) of the 2002 NFL Draft.

COLLEGE: Three-year starter at Tennessee...Finished career with 165 career tackles (130 solo) and 20.5 sacks, fifth on the school's all-time list...Also registered 39 stops behind the line and defensed seven passes, while recovering five fumbles and causing four others...Played in three bowl games -- including the 2001 Citrus Bowl, 2000 Cotton Bowl and 1999 Fiesta Bowl...A consensus first team All-American selection as a senior...Started 10 games at DT and recorded 48 tackles with 4.5 sacks and nine tackles for a loss...Outland Trophy Winner as a junior and earned All-American first team selection by Associated Press...Recorded 71 tackles with a career-high 12 sacks and 21 tackles for loss...Only Jonathan Brown (13.5 in 1997) and Reggie White (15 in 1983) had more sacks in a single season at Tennessee...Started the last seven games at DT as a sophomore and finished with 43 tackles and four sacks...Psychology major.

PERSONAL: Attended Pearl-Cohn (Nashville, Tenn.) High School where he was an All-American selection as a senior by Parade, USA Today, Blue Chip Illustrated, National Recruiting Advisor and Super Prep...Ranked No. 7 in The Sporting News Top 100...Ranked No. 1 in Tennessee by Knoxville News-Sentinel and Chattanooga Times...First team all-state as picked by the Associated Press and state sports writers...Named Gatorade Player of the Year for Tennessee...As a senior, made 150 tackles and recorded two sacks...Also played tight end, catching 45 passes for 560 yards and 11 touchdowns...Helped school win back-to-back state championships his final two years...All-state as a junior, making 145 tackles and totaling 15 sacks, while adding 37 catches for 470 yards and nine touchdowns at tight end...Also earned all-state honors in basketball.

YEAR	TEAM	GP	GS	SACKS	YDS	FF	FR
2002	JAX	16	13	6.5	42.0	1	2
2003	JAX	16	16	3.5	21.0	3	1
2004	JAX	16	16	5.5	26.0	0	1
2005	JAX	16	15	3.0	21.0	1	0
2006	JAX	16	16	3.5	24.0	0	0
2007	JAX	15	15	2.0	15.0	1	0
2008	JAX	14	14	2.0	15.0	0	0
2009	JAX	15	15	3.0	16.0	2	1
NFL T	OTALS	124	120	29.0	178.0	8	5

CAREER SINGLE GAME HIGHS

Tackles: 11 (9/18/05) @ IND **Sacks:** 3 (10/6/02) vs. PHI

Passes Defensed: 2, eight times, last (10/29/06) @ PHI Forced Fumbles: 1, eight times, last (12/27/09) @ NE Fumble Recoveries: 1, five times, last (11/15/09) @ NYJ

(all with Jacksonville)



MARIO HENDERSON

75 T

BORN: 10/29/84 6-7 300 RAIDERS: 4 NFL: 4

COLLEGE: FLORIDA STATE

Raiders 3rd round pick in 2007.

PRO: Athletic offensive lineman with impressive size and strength...Has appeared in 28 games with 21 starts in three seasons with the Silver and Black...2009: Enjoyed first season as full-time starter at left tackle, starting all 16 games...(9/14) vs. SD: Started first career season opener...Part of an offensive line that allowed just one sack...(9/20) @ KC: Blocked successfully on game-winning drive that culminated in a 5-yard touchdown run by RB Darren McFadden with just over a minute remaining...(9/27) vs. DEN: Started at LT...(10/4) @ HOU: Started at LT...(10/11) @ NYG: Blocked on a 5-yard touchdown run by RB Michael Bush...(10/18) vs. PHI: Held the line as Raiders passing game produced 224 yards...Helped Raiders rush for 116 yards as a team...(10/25) vs. NYJ: Part of a line that helped the Raiders average 6.3 yards per rushing attempt...(11/1) @ SD: Blocked on a 3-yard touchdown dive...(11/15) vs. KC: Contributed to a running game that amassed 182 yards, including a 119-yard performance by Bush...Blocked on 1-yard touchdown dive...(11/22) vs. CIN: Part of a unit that did not allow a sack or tackle for a loss...(11/26) @ DAL: Led the way for an offense that totaled 124 rushing yards (5.2 avg.)...(12/6) @ PIT: Excelled in pass protection as QB Bruce Gradkowski passed for 308 yards and three touchdowns...Part of an offensive unit that drove 88 yards to score the game-winning touchdown with nine seconds left in the game...(12/13) vs. WAS: Blocked on a 1-yard touchdown run...(12/20) @ DEN: Helped Raiders running backs gain a season-high 241 yards rushing on 34 carries (7.1)...Helped Bush total 133 yards on the ground...Part of a line that limited the Broncos to just one sack... Blocked on a game-winning 62-yard touchdown drive late in the fourth guarter...(12/27) @ CLE: Provided protection as QB Charlie Frye passed for a career-high 333 yards...(1/3/10) vs. BAL: Started at LT as Raider QBs combined to pass for 282 yards...2008: Appeared in 11 games with five starts, including starts in the final three games at left tackle...Part of a unit that helped the Raiders rank 10th in the NFL in per game rushing average (124.2) and average per attempt (4.3)...(9/8) vs. DEN: Inactive for the season opener...(9/14) @ KC: Made his first career start at LT and paved the way for Raiders running backs to rush for 300 yards. the most by a Raiders team since 1987...Helped block for McFadden, who gained 164 rushing yards...Part of an offensive line that didn't allow a sack...(9/21) @ BUF: Made second straight start at LT...(9/28) vs. SD: Saw action as a reserve...(11/9) vs. CAR: Saw significant action in a reserve role on the offensive line...Helped Raiders rush for 147 yards, including an 89-yard effort from one running back...(11/16) @ MIA: Saw time on special teams...(11/23) @ DEN: Saw action on special teams...(11/30) vs. KC: Appeared in a reserve role...(12/4) @ SD: Saw limited action on offensive line...Made first appearance at RT following an injury to the starter...(12/14) vs. NE: Started at LT...Blocked on a line that enabled McFadden and another back to combine for 116 yards rushing...(12/21) vs. HOU: Started at LT...Part of an outstanding all-around effort on offense...Raiders running backs combined for 139 yards on the ground...Part of a unit that allowed just one sack and enabled guarterback to complete 18 of 25 attempts for 236 yards and two touchdowns...(12/28) @ TB: Started on an offensive line that helped the Raiders rush for 192 yards, the season's second-highest total...Helped RB Michael Bush rush for a career-high 177 yards...Helped limit the Buccaneer defense to just one sack...2007: Spent his rookie season on inactive list and was primarily a reserve...(11/25) @ KC: Saw time on special teams...Selected by the Raiders in the third round (91st overall) of the 2007 NFL Draft.

COLLEGE: As a senior at Florida State, provided solid protection for an offense that ranked fourth in the Atlantic Coast Conference in scoring, averaging 25.1 points per game in 2006...

One of four offensive linemen to start all 13 games for the Seminoles...Lined up at left offensive tackle, registering 34 knockdowns for an offense that ranked fourth overall in the ACC (315.9 yards per game), second in passing (222.8) and fourth in scoring (25.1 points per game)...During junior year, moved into the starting lineup in the final two games of the season and played extremely well...Saw action in all 13 games, on special teams and at tackle... Played in all 12 games as a sophomore and served as a back-up...Earned playing time as a reserve offensive tackle and on special teams as a member of the kicking units...Saw time in practice as a blocking tight end in situational offensive formations...Also earned practice playing time at right tackle late in the season just before the Gator Bowl...Saw action in 11 of 12 games and earned the first starting assignment of his career in the Orange Bowl against Miami...Earned most of his playing time in the field goal and extra point units...Worked on the line for an offense that finished second in the ACC in scoring, third in pass offense, third in total offense and fourth in passing efficiency...One of only five true freshmen to see playing time in 2003...Social Science major.

PERSONAL: Attended Lehigh (Lehigh Acres, Fla.) High School as a senior...Rated a three-star player by Rivals.com and one of the Top-40 offensive guards in the country...One of Florida's Top-100 according to the Orlando Sentinel and earned all-district, all-region and all-county honors as a senior, leading his team to an 8-3 record...Averaged 14 points and 11 rebounds as a member of the Lehigh basketball team.



DARRIUS HEYWARD-BEY 85 WR

BORN: 2/26/87 6-2 210

RAIDERS: 2 NFL: 2 COLLEGE: MARYLAND

Raiders 1st round draft pick in 2009.

PRO: Talented, young receiver was the seventh overall pick in the 2009 NFL Draft by the Raiders...2009: Started 11 games as a rookie...Had nine receptions for 124 yards and a touchdown...Also rushed twice for 20 yards...Inactive due to injury from 12/6-1/3/10...(9/14) vs. SD: Made NFL debut, starting at WR...Along with WR Louis Murphy, became the first rookie receiver duo to start in the NFL since 2000 and just the third since 1977...(9/20) @ KC: Recorded first career reception for 18 yards...Catch helped set up a second quarter field goal...(10/4) @ HOU: Had one reception for 18 yards...Rushed once for 20 yards...(10/25) vs. NYJ: Totaled two receptions for 28 yards with a long catch of 24...(11/1) @ SD: Had one catch for 10 yards...Catch helped set up a second quarter field goal...(11/15) vs. KC: Had one reception for 22 yards...(11/22) vs. CIN: Had one reception for seven yards...(11/26) @ DAL: Matched a season high with two receptions for 21 yards including his first touchdown... Caught a 4-yard touchdown pass from QB Bruce Gradkowski in the third quarter...Selected by the Raiders in the first round (seventh overall) of the 2009 NFL Draft.

COLLEGE: Two-time All-ACC performer at Maryland...Two-time member of the Biletnikoff Award watch list (2007-08)...Freshman All-American in 2006 and honorable mention All-American in 2007...Finished career ranked second in Maryland football history in career receiving yards (2,089), third in receptions (138), tied for third in touchdown catches (13) and tied for sixth in 100-yard receiving games (four)...Also 17th in Maryland history in career all-purpose yards (2,403) despite never returning a punt or kickoff...Caught at least one pass in 34 of his last 37 contests...Posted 228 receiving yards in his three bowl game appearances...His 40-yard dash time of 4.23 in 2006 set the school record among WRs...Started all 12 games he appeared in as a junior...Led the team and ranked ninth in the ACC in receiving yards (50.8 ypg)...Among the nation's leaders in rushing by a wide receiver with a careerhigh 202 yards...Had two plays of 75 yards or longer...His 609 receiving yards rank 18th on Maryland's single season list...A preseason honorable mention All-American choice by The


Sporting News...Member of the watch list for the Maxwell Award...Named the team's offensive MVP...Took a catch and run for 80 yards and a touchdown against MTSU, the team's longest play of the season and the second-longest play of his career...Rushed for a career-high 81 vards against Eastern Michigan...Had a career-long 76-vard run on a reverse at Clemson. the longest run by a Maryland player since 2003...Recorded a career-high 11 receptions for a season-high 101 yards and a 9-yard TD reception vs. Wake Forest...Had four receptions for 48 yards vs. Nevada in the Humanitarian Bowl...An honorable mention All-America choice at wide receiver by Pro Football Weekly as a sophomore...Led the team in receptions (51) and receiving yards (786)...His 51 receptions were tied for 10th on Maryland's all-time singleseason list, while his 786 receiving yards ranked seventh... Started all 13 games... Earned the team's Most Valuable Offensive Player Award...Made the watch list for the Biletnikoff Award... Caught a season-high six passes for 81 yards against Villanova...Took a hand-off on a reverse and ran a season-long 54 yards against Wake Forest...Led the team with four catches for a season-high 109 yards, including one for 47 against Georgia Tech...It marked the third time in his career he had surpassed 100 yards receiving in a game...Had a season-high 112 all-purpose yards and caught five passes for 75 yards receiving, scoring on a 37-yard run off a reverse against Boston College...Matched a season high with six catches against North Carolina State...Had three receptions for 99 yards, his second-highest total of the season, against Oregon State in the Emerald Bowl...Scored on a 63-yard reception at the end of the first quarter — the second-longest by a Maryland player in a bowl game...His 99 receiving yards ranked fourth on the Maryland single-game bowl list...Named first team freshman All-American by The Sporting News and Rivals.com as a redshirt freshman...Also a second team All-ACC honoree...Played in all 13 games, including 10 starts...Led the team in receptions (45) and posted a Maryland freshman record 694 receiving yards...The receiving yards ranked ninth on the Maryland all-time single season list and third on the ACC all-time freshman single season chart...Had two, 100-yard receiving games...Named the team's freshman of the year...Caught a season-high five passes for 49 yards against West Virginia...Matched his season best with five receptions for 111 yards against Georgia Tech...Caught the first two touchdown passes of his career with 57 yards receiving on three receptions against Florida State...Tied a season high with five catches and had a career-best 175 yards against Miami...Scored touchdowns of 65 and 96 yards...His 96-yard TD reception was the longest in school history, eclipsing a 92-yarder in 1949...Majored in American Studies.

PERSONAL: A three-year letterwinner and two-year starter at McDonogh (Owings Mills, Md.) High School...Played wide receiver and outside linebacker...Had 47 receptions for 821 yards and 10 touchdowns as a senior and 40 for 802 yards and 12 TDs as a junior...Consensus first team all-state as a senior...A PrepStar All-American and a SuperPrep All-American...A four-star player by Rivals.com and was picked as the fourth-best player overall in Maryland and the 12th-best wide receiver in the country...An all-area and all-conference selection as a junior...A first team All-American in the indoor 60-meter dash...Was fifth at nationals as a junior as well as MIAA champ in the 100- and 200-meters.

					RE	CEIVIN	IG			R	USHING		
YEAR	TEAM	GP	GS	NO	YDS	AVG	LG	TD	ATT	YDS	AVG	LG	TD
2009	OAK	11	11	9	124	13.8	24	1	2	19	9.5	20	0
NFL TO	TALS	11	11	9	124	13.8	24	1	2	19	9.5	20	0

CAREER SINGLE GAME HIGHS

Receptions: 2, twice, last (11/26/09) @ DAL Receiving Yards: 28 (10/25/09) vs. NYJ Longest Reception: 24 (10/25/09) vs. NYJ Receiving Touchdowns: 1 (11/26/09) @ DAL



JOHNNIE LEE HIGGINS 15 WR

BORN: 9/8/83 5-11 185 RAIDERS: 4 NFL: 4

COLLEGE: UTEP
Raiders 3rd round pick in 2007.

PRO: Exciting playmaker is a dangerous receiver and return specialist...Tied for Raiders alltime lead in punt return touchdowns (three)...Enters season ranked sixth on Raiders all-time punt return list (98)...Has played in 47 games with 10 starts...Career totals include 47 receptions for 676 yards and four touchdowns...Named AFC Special Teams Player of the Week after his performance (11/23/08) @ DEN...Named to 2008 Sports Illustrated All-Pro Team as a punt returner...2009: Handled punt return duties for third straight season...Started last five games of the season at WR...Totaled 19 receptions for 263 yards...Had 34 punt returns for 177 yards...(9/14) vs. SD: Returned three punts for 36 yards...Carried the ball on a reverse for 19 yards in the third quarter...(9/20) @ KC: Inactive due to injury, missing first career game...(9/27) vs. DEN: Had one punt return for seven yards...(10/4) @ HOU: Returned two punts...Had four fair catches...(10/11) @ NYG: Had one punt return...(10/18) vs. PHI: Had one reception for two yards...Returned four punts...(10/25) vs. NYJ: Returned one punt...(11/1) @ SD: Returned one punt for nine yards...Recorded a 6-yard reception...(11/15) vs. KC: Led team with a season-high four receptions for 41 yards...(11/22) vs. CIN: Returned three punts for 17 yards...(11/26) @ DAL: Had three punt returns for 10 yards...(12/6) @ PIT: Made first start of the season at WR...Matched a season high with four receptions for 63 yards...(12/13) vs. WAS: Had three receptions for 35 yards...Returned four punts for 47 yards with a season-long 19-yard return...(12/20) @ DEN: Had four punt returns for 48 yards...Added one reception for 12 yards...(12/27) @ CLE: Had a season-long 33-yard reception...(1/3/10) vs. BAL: Made fifth straight start at WR...Had four receptions for 71 yards...Returned two punts for seven yards...2008: Played in all 16 games with three starts at WR...Led the team with seven touchdowns...Excelled as a punt returner after handling both punt and kickoff return duties early in the season...Set a Raiders franchise record with three punt returns for touchdowns...Became first Raider to return punts for touchdowns in back-to-back games, bringing back punts at Miami (11/16) and at Denver (11/23)...Led the NFL with 570 punt return yards...Fourth in the NFL with an average of 13.0 yards per punt return...Also ranked third on the team with 22 receptions for 366 yards...Scored a team-high four receiving touchdowns...Led Raiders with an average of 16.6 yards per catch...Returned 36 kickoffs for 842 yards...Averaged 23.4 yards per kick return, with a long of 69 yards...Also had three rushes for 34 yards...(9/8) vs. DEN: Returned six kickoffs for 154 yards (25.7 avg.)...Had a 54-yard kickoff return in the first quarter...Also returned two punts for three yards...(9/14) @ KC: Returned six punts for 46 yards...Returned a pair of kickoffs for 75 yards, including a 42-yard return...(9/21) @ BUF: Caught first career touchdown on an 84-yard pass...Had three kickoff returns for 98 yards, including a career-high 69-yard return...Also returned three punts for 36 yards...(9/28) vs. SD: Had six kickoff returns for 129 yards...Returned three punts for 33 yards...Had four receptions for 35 yards...(10/12) @ NO: Returned four kickoffs for 73 yards...Fielded one punt and returned it for 35 yards...Also added one reception for 35 yards...(10/19) vs. NYJ: Returned three punts for 33 yards...Had a career-long rush of 18 yards on a reverse...(10/26) @ BAL: Returned six kickoffs for 109 yards...Returned three punts for five yards...Added two catches for 16 yards...(11/2) vs. ATL: Fielded four kickoffs and accumulated 107 return yards...(11/9) vs. CAR: Returned four kickoffs for 72 yards... Added seven punt returns for 17 yards...(11/16) @ MIA: Returned a fourth quarter punt 93 yards for a touchdown, marking the second-longest punt return in Raiders history...Totaled 113 yards on four punt returns (23.8)...Also returned a kickoff for 25 yards...(11/23) @ DEN: Returned a punt for a touchdown for the second straight game, returning a second quarter punt 89 yards for his third touchdown of the season...The punt return was the third longest in

Raiders history...Also ran the ball once for a 9-yard gain...Named AFC Special Teams Player of the Week...(11/30) vs. KC: Made first start of the season at WR...Ran the ball once for seven yards...Had two fair catches on punts...(12/4) @ SD: Started at WR...Had two catches for 22 yards...Returned three punts for three yards...(12/14) vs. NE: Had three receptions for 66 yards, including a 56-yard touchdown catch in the first guarter...Returned one punt for nine yards...(12/21) vs. HOU: Started at WR...Had three receptions for 56 yards, including a 29-yard touchdown reception in the third quarter...Returned two punts for 80 yards, including an 80-yard punt return for a touchdown...Became the first Raider to return three punts for touchdowns in a single season...(12/28) @ TB: Started at WR...Had a career-high six receptions for 52 yards...Scored his seventh touchdown on a 12-yard scoring strike in the fourth guarter...Also returned four punts for 67 yards...2007: Played in 16 games with two starts...Finished the season with six receptions for 47 yards...Also returned 20 punts for 103 yards...(9/9) vs. DET: Saw time at WR and PR and returned two punts...(9/16) @ DEN: Saw time at WR and PR, returning one punt for six yards...(9/23) vs. CLE: Saw time at WR and PR...Returned two punts for one yard...(9/30) @ MIA: Saw time at WR and PR, returning two punts for nine yards...(10/14) @ SD: Saw time at WR...Caught two passes for 14 yards, including his first career NFL reception in the first guarter...(10/21) vs. KC: Started at WR...(10/28) @ TEN: Saw time at WR and PR and returned one punt for nine yards...(11/4) vs. HOU: Saw time at WR and PR...Had one carry for eight yards...Returned one punt for three yards...(11/11) vs. CHI: Saw time at WR and PR...Returned three punts for two yards... Made one special teams tackle...(11/18) @ MIN: Saw time at WR...(11/25) @ KC: Saw time at WR...(12/2) vs. DEN: Saw time at WR and on special teams...Made one special teams tackle...(12/9) @ GB: Saw time at WR...Had one reception for five yards...(12/16) vs. IND: Saw time at WR and PR and returned two punts for 12 yards...(12/23) @ JAX: Saw time at WR, PR and on special teams...Caught two passes for 21 yards...Had one carry...Returned two punts for two yards...Made one special teams tackle...(12/30) vs. SD: Caught one pass for seven yards...Returned four punts for 59 yards...His 54-yard punt return set up a 32-yard touchdown reception...Selected by the Raiders in the third round (99th overall) of the 2007 NFL Draft.

COLLEGE: Concluded UTEP career among the leaders in several categories, including career all-purpose yards (4,745 - second), single season all-purpose yards (1,468 in 2005 — seventh; 1,873 in 2006 — third), career receptions (190 — second), career receiving yards (3,218 — first), career touchdown receptions (32 — first), career 100-plus receiving yard games (11 — third), career points scored (210 — fourth), career punt return average (15.0 — second), career reception average (16.9 — seventh), career kickoff return yards (1,033 — seventh), single season receptions (82 in 2006 — first), single season touchdown receptions (13 in 2006 - first), single season average yards per reception (20.6 in 2005 - second)...Average of 23.4 yards per punt return in 2006 set a Conference USA single-season record and ranked second in school annals...Caught 13 passes vs. Texas Tech in 2006, the second-best game total in UTEP history...Gained a career-high 223 yards receiving vs. New Mexico State in 2006, the fifth-best game performance in Miners history...Semifinalist for the Biletnikoff Award, presented to the nation's top wide receiver...Two-time Conference USA Player of the Week during the season...Lined up at flanker, starting 11 of 12 games...Ranked second in the nation with 109.9 yards receiving per game and finished third in the nation with an average of 156.1 all-purpose yards...Tied for eighth in the nation with 6.8 catches per game...Set school single season record with 82 receptions and 13 touchdowns, good for 1,319 yards (16.1)...Had 12 punt returns for 281 yards and two touchdowns...Added 275 yards on 18 kickoff returns (15.3)...Amassed a career-high 1,873 all-purpose yards, the third-best season total in school history...Earned All-Conference USA second team honors as a junior...Led the team with 49 receptions for 837 yards (17.1) and nine touchdowns...His nine scores ranked seventh on the school's single-season record list...As a sophomore, was named second team All-Western Athletic Conference...Ranked second on the team with 34 receptions for 700 yards (20.6, the second-best season average in school history) and 10 touchdowns (tied for fourth on the school's single-season record list)...Appeared as a redshirt freshman in 13 games as a reserve flanker and finished third on the team with 25 receptions for 362 yards (14.5)...Also rushed eight times for 32 yards (4.0) and a score...Communications major.

PERSONAL: Named first team all-state by the Associated Press as a senior at Sweeny (Texas) High School...Named Team Offensive Most Valuable Player after collecting 48 catch-

es for 918 yards and 10 touchdowns...Also rushed 16 times for 113 yards (7.1) with three scores...Had a 38-yard interception for a TD and added a 75-yard kickoff return for another score...Overall, reached the end zone 15 times as a senior...On defense, tallied 55 tackles, three interceptions and a fumble recovery...Junior stats included 24 catches for 448 yards and eight touchdowns...Played wide receiver, cornerback and quarterback in both his junior and senior seasons...Saw time at cornerback and running back as a sophomore...Team Most Valuable Player on the basketball team, as well as a first team all-district and second team All-Brazoria County player...Competed in the high jump and triple jump...Honor roll student.

					RUSHING								
YEAR	TEAM	GP	GS	NO	YDS	AVG	LG	TD	ATT	YDS	AVG	LG	TD
2007	OAK	16	2	6	47	7.8	16	0	2	3	1.5	8	0
2008	OAK	16	3	22	366	16.6	84	4	3	34	11.3	18	0
2009	OAK	15	5	19	263	13.8	33	0	2	21	10.5	19	0
NFL TO	TALS	47	10	47	676	14.4	84	4	7	58	8.3	19	0
			PU	NT RE	TURNS					KICKO	FF RET	URNS	
YEAR	TEAM	NO	FC	YDS	AVG	LG	TD		NO	YDS	AVG	LG	TD
2007	OAK	20	6	103	5.2	54	0		0	0	0.0	0	0
2008	OAK	44	12	570	13.0	93	3		36	842	23.4	69	0
2009	2009 OAK 34 21 177 5.2 19 0								0	0	0.0	0	0
NFL TOTALS 98 39 850 8.7 93 3									36	842	23.4	69	0

CAREER SINGLE GAME HIGHS

Receptions: 6 (12/28/08) @ TB

Receiving Yards: 84 (9/21/08) @ BUF

Receiving Touchdowns: 1, four times, last (12/28/08) @ TB

Longest Reception: 84 (9/21/08) @ BUF Punt Returns: 7 (11/9/08) vs. CAR Punt Return Yards: 113 (11/16/08) @ MIA

Punt Return Touchdowns: 1, three times, last (12/21/08) vs. HOU

Longest Punt Return: 93 (11/16/08) @ MIA Kick Returns: 6, three times, last (10/26/08) @ BAL

Kick Return Yards: 109 (10/26/08) @ BAL Longest Kick Return: 69 (9/21/08) @ BUF

BIG PLAYS

Johnnie Lee Higgins' plays of 50 yards or more:

93 — Punt Return TD (11/16/08) @ MIA

89 - Punt Return TD (11/23/08) @ DEN

84 — Reception TD (9/21/08) @ BUF

80 — Punt Return TD (12/21/08) vs. HOU

69 — Kick Return (9/21/08) @ BUF

56 — Reception (12/14/08) vs. NE

54 — Kick Return (9/8/08) vs. DEN

54 — Punt Return (12/30/07) vs. SD

THE LONGEST IN RAIDERS HISTORY

Johnnie Lee Higgins has two of the longest punt returns in Raiders history.

97 yards — Greg Pruitt, 10-3-83 @ WAS

93 yards — Johnnie Lee Higgins, 11-16-08 @ MIA

89 yards — Johnnie Lee Higgins, 11-23-08 @ DEN

88 yards - Tim Brown, 12-9-01 vs. KC

86 yards — George Atkinson, 9-15-68 @ BUF



JONATHAN HOLLAND

17 WR

BORN: 2/18/85 6-1 195

RAIDERS: 3 NFL: 3 COLLEGE: LOUISIANA TECH

Raiders 7th round pick in 2007.

PRO: Versatile performer has played both receiver and cornerback and handled kick return duties for Raiders last season...2009: Played in 14 games, primarily on special teams...Returned 28 kickoffs for 550 yards (19.6 avg.) with a long return of 60 yards...Also contributed six special teams tackles and recovered a fumble...Signed to the active roster from the practice squad on 9/26...(9/27) vs. DEN: Handled all kick returns...Returned three kickoffs for 66 vards...(10/4) @ HOU: Saw action on special teams...(10/11) @ NYG: Returned six kickoffs for 102 yards...Added a fumble recovery on punt coverage...(10/18) vs. PHI: Returned two kickoffs for 34 yards...(10/25) vs. NYJ: Had four kick returns for 60 yards...(11/1) @ SD: Returned five kickoffs for a career-high 145 yards...Had a career-long 60-yard return to help set up a second quarter field goal...(11/15) vs. KC: Returned five kicks for 96 yards...Recorded two tackles on special teams...(11/22) vs. CIN: Had four kick returns for 47 yards...(11/26) @ DAL: Recorded a solo tackle on special teams...(12/27) @ CLE: Had a special teams tackle...2008: Spent first 12 games of the season on the practice squad before being signed to the active roster on 12/4...Saw action in three games, collecting five special teams tackles and recovering a fumble...(12/4) @ SD: Saw time at WR and special teams...Recovered a fumble on kickoff coverage...(12/14) vs. NE: Inactive...(12/21) vs. HOU: Saw time at WR and on special teams...Had two special teams tackles...(12/28) @ TB: Made a team-high three special teams tackles...2007: Injured early in preseason workouts and was placed on Injured Reserve...Selected by the Raiders in the seventh round (254th overall) of the 2007 NFI Draft.

COLLEGE: Ended collegiate career by recording at least one reception in 23 consecutive games at Louisiana Tech...As a senior, started all 12 games, catching 33 passes for 503 yards (15.2 avg.) and three touchdowns...Led the punt coverage unit with 11 tackles (eight solo) and a fumble recovery...His 11 tackles in 2006 led all Western Athletic Conference punt coverage defenders...Also gained 12 yards on a kickoff return...Started 10 of 11 games as a junior, coming up with 29 receptions for 421 yards (14.5) and two touchdowns...Rushed three times for 34 yards (11.3) and gained 16 yards on a kickoff return...Also recorded two solo tackles...As a sophomore, started seven of 12 games, collecting 19 passes for 422 yards (22.2) and a touchdown...Added 61 yards and a score on four carries (15.3)...Returned two kickoffs for 25 yards and recorded a solo tackle...Played in 12 games as a freshman reserve, catching four passes for 80 yards (20.0)...Ran for 23 yards and a touchdown on three carries (7.7) and returned four kickoffs for 76 yards (19.0)...Member of the Louisiana Tech track and field team...An All-WAC performer at the 2005 WAC Outdoor Championships in both the 100- and 200-meters...NCAA Mideast Regional qualifier in both events...Participant in the NCAAs in the 100-meters...Liberal Arts major.

PERSONAL: Attended Mangham (Monroe, La.) High School...Earned all-district honors as a tight end in 2000 and 2001, as a free safety in 2001 and as a wide receiver in 2002...Named all-state by the state coaches in 2001 and by the Louisiana Sports Writers Association in 2002...Also named All-Northeast Louisiana in 2001 and 2002...Returned nine kicks for touchdowns in his career (five punt returns and four kickoffs)...Caught 95 passes for 1,457 yards and 24 touchdowns in high school.

		KICK	OFF RETUI	RNS		
YEAR	TEAM	NO	YDS	AVG	LG	TD
2008	OAK	-	-	-	-	-
2009	OAK	28	550	19.6	60	0
NFL TO	TALS	28	550	19.6	60	0

CAREER SINGLE GAME HIGHS Kick Returns: 6 (10/11/09) @ NYG Kick Return Yards: 145 (11/1/09) @ SD Longest Kick Return: 60 (11/1/09) @ SD



THOMAS HOWARD

6-3 240

BORN: 7/14/83 RAIDERS: 5 NFL: 5

COLLEGE: UTEP Raiders 2nd round pick in 2006. 53 LB

PRO: Playmaking outside linebacker with outstanding speed has started 62 of 64 games in four seasons with the Raiders...Career totals include 381 tackles (317 solo), seven interceptions, four sacks and 23 passes defensed...2009: Saw action in all 16 games with 15 starts...Recorded a career-high two sacks and was credited with six passes defensed...Totaled 79 tackles (72), including 11 tackles for a loss...(9/14) vs. SD: Started his fourth straight season opener at OLB...Tied for the team lead with nine tackles (seven)...(9/20) @ KC: Had eight solo tackles, including two for a loss...(9/27) vs. DEN: Posted eight tackles (seven)...(10/4) @ HOU: Recorded five total tackles...Posted first sack of the season...(10/11) @ NYG: Had five solo tackles...(10/18) vs. PHI: Had four solo tackles...Sacked QB for an 8yard loss...Two of his four tackles were for a loss...(10/25) vs. NYJ: Recorded seven tackles (six)...(11/1) @ SD: Had three solo tackles...(11/15) vs. KC: Had four total tackles (three)... Recovered a fumble in the third quarter...(11/22) vs. CIN: Had five solo tackles...Forced a fumble...(11/26) @ DAL: Did not start, snapping a streak of 52 straight starts...Had three solo tackles...(12/6) @ PIT: Returned to starting lineup at OLB...Recorded three tackles including one stop for a loss...(12/13) vs. WAS: Had four tackles and one pass defensed...(12/20) @ DEN: Recorded four solo tackles and had one pass defensed...(12/27) @ CLE: Recorded four solo tackles and one pass defensed...(1/3/10) vs. BAL: Totaled three tackles and one pass defensed...2008: Started all 16 games for the second straight year...Ranked third on the team with 97 tackles (80)...Also recorded one sack, one quarterback hurry, one interception, five passes defensed and two forced fumbles...(9/8) vs. DEN: Collected four tackles...(9/14) @ KC: Tallied a team-high five solo tackles and assisted on two additional tackles...Sacked Chiefs QB for an 8-yard loss...Also recorded two passes defensed and forced a fumble...(9/21) @ BUF: Notched four solo tackles and two assists...(9/28) vs. SD: Racked up four solo tackles...(10/12) @ NO: Tied a career high and led team with 11 tackles...(10/19) vs. NYJ: Recorded seven total tackles (five)...(10/26) @ BAL: Racked up seven total tackles...(11/2) vs. ATL: Recorded seven solo tackles...(11/9) vs. CAR: Had three solo tackles and two assists...Had one tackle for a loss...(11/16) @ MIA: Tallied seven solo tackles...Had one pass defensed...(11/23) @ DEN: Made seven solo tackles and an assist...Intercepted a pass and had one pass defensed...(11/30) vs. KC: Had five total tackles, including two for a loss...(12/4) @ SD: Made four tackles (three)...(12/14) vs. NE: Contributed four total tackles...(12/21) vs. HOU: Had five solo tackles, including one tackle for a loss...(12/28) @ TB: Had five solo tackles and one assist...2007: Started all 16 games at outside linebacker...Had a team and career high in interceptions with six and led the AFC in interception return yard-

age (172) while returning two for scores...Racked up 76 tackles, one sack and defensed 11 passes...Also recovered one fumble...(9/9) vs. DET: Had five solo tackles and an assist...In the fourth quarter, sacked Detroit QB on third-and-goal to hold the Lions to a field goal...(9/16) @ DEN: Intercepted a pass and returned it 44 yards for a touchdown to give the Raiders an 18-17 fourth guarter lead...Led the team with nine solo tackles and 10 total tackles...Also had two passes defensed and a fumble recovery...(9/23) vs. CLE: Intercepted pass in the second guarter and returned it 26 yards...Recorded five solo tackles and had three assists...(9/30) @ MIA: Returned an interception 28 yards to the Miami 11-yard line to set up a touchdown reception...Had four solo tackles and two passes defensed...(10/14) @ SD: Intercepted a pass for the fourth consecutive game and returned it 66 yards for a touchdown...Recorded two solo tackles and an assist...(10/21) vs. KC: Recorded six solo tackles, assisted on two others and had a pass defensed...(10/28) @ TEN: Recorded four solo tackles and assisted on two...Had one pass defensed...(11/4) vs. HOU: Had six solo tackles and an assist...(11/11) vs. CHI: Recorded seven solo tackles and an assist...(11/18) @ MIN: Had three solo tackles...(11/25) @ KC: Recorded two solo tackles and had three assists...(12/2) vs. DEN: Had five solo tackles and assisted on two...Intercepted a pass in Denver territory to set up a Sebastian Janikowski field goal...(12/9) @ GB: Recorded three solo tackles...(12/16) vs. IND: Had five solo tackles and two passes defensed...Intercepted pass in the second quarter...(12/23) @ JAX: Recorded seven solo tackles...(12/30) vs. SD: Had four solo tackles and assisted on another...2006: Played in all 16 games, starting 15 at outside linebacker...Recorded 110 tackles (88), 4.5 tackles for a loss and two passes defensed...(9/11) vs. SD: Led team with nine tackles...(9/17) @ BAL: Recorded seven tackles...(10/1) vs. CLE: Started at LB, recorded six tackles...(10/8) @ SF: Played on special teams, recorded seven tackles...(10/15) @ DEN: Played on special teams, recorded five tackles...(10/22) vs. AZ: Recorded five tackles and a pass defensed...(10/29) vs. PIT: Recorded seven tackles and deflected a pass that was intercepted by CB Nnamdi Asomugha and returned for a TD...(11/6) @ SEA: Recorded seven tackles...(11/12) vs. DEN: Started at LB and played on special teams, recording eight tackles...(11/19) @ KC: Recorded two tackles...(11/26) @ SD: Recorded five tackles...(12/3) vs. HOU: Led team with 10 tackles...(12/10) @ CIN: Collected 10 tackles...(12/17) vs. STL: Recorded four tackles...(12/23) vs. KC: Notched six tackles...(12/31) @ NYJ: Recorded a career-high 11 tackles...Selected by the Raiders in the second round (38th overall) of the 2006 NFL Draft.

COLLEGE: Former strong safety at UTEP moved into the starting lineup midway through his redshirt freshman season at weakside linebacker before shifting to the strongside as a junior...In 48 games with the Miners, the defensive captain recorded 296 tackles (182 solo) with 13 sacks...40 of his tackles stymied opposing scoring drives, coming on third down plays...Added three more drive-killing stops on fourth down plays...His 34.5 stops behind the line of scrimmage ranked third on the school's career record list...Registered a touchdown on a fumble recovery and added another touchdown on an interception return...As a senior in 2005, was an All-Conference USA second team selection after ranking third on the team with 85 tackles (44)...Had three sacks for minus-21 yards and seven stops for losses of 30 yards...Credited with three quarterback pressures and recovered a fumble...Deflected seven passes and gained 20 yards on an interception return...In 2004, All-Western Athletic Conference first team pick by The NFL Draft Report, adding second team honors from the league's media and coaches...Ranked third on the team with 62 tackles (48)...Second in the WAC with eight sacks for minus-59 yards (fourth-best season total in school history)...Collected 14 stops for losses of 74 yards, the ninth-best season total in UTEP annals...Also caused three fumbles, recovered two others, intercepted two passes and deflected four others...As a sophomore in 2003, started 11 games at weakside linebacker and finished second on the team, collecting a career-high 118 tackles (67) with two sacks and 11.5 stops behind the line of scrimmage...Also returned an interception 56 yards for a touchdown and deflected a pass...Played in 11 games at weakside linebacker in 2002 as a redshirt freshman and started four times, recording 31 tackles (23) with two stops for losses and a pass breakup...Recovered a fumble that he returned 54 yards for a touchdown to help him earn The Sporting News All-WAC Freshman Team honors...Communications major.

PERSONAL: All-district honorable mention at Estacado (Lubbock, Texas) High School, adding all-city honors as a senior...Named team's Outstanding Defensive Back after registering

100 tackles and two interceptions his senior year as a strong safety...Also lettered in track and was a member of the National Honor Society...Father, Thomas Sr., was an All-American at Texas Tech who went on to play in the NFL for the Kansas City Chiefs and St. Louis Cardinals...Cousin, Terry Ellis, is a member of the singing group En Vogue.

YEAR	TEAM	GP	GS	SACKS	YDS	INT	YDS	FF	FR
2006	OAK	16	15	0.0	0.0	0	0	0	0
2007	OAK	16	16	1.0	0.0	6	172	0	1
2008	OAK	16	16	1.0	8.0	1	-3	2	0
2009	OAK	16	15	2.0	8.0	0	0	1	1
NFL TO	TALS	64	62	4.0	16.0	7	169	3	2
NFL 10	TALS	04	02	4.0	10.0	′	109	3	2

CAREER SINGLE GAME HIGHS

Tackles: 11, twice, last (10/12/08) @ NO **Sacks:** 1, four times, last (10/18/09) vs. PHI

Interceptions: 1, seven times, last (11/23/08) @ DEN Forced Fumbles: 1, twice, last (11/22/09) vs. CIN Fumble Recoveries: 1, twice, last (11/15/09) vs. KC



PAUL HUBBARD

16 WR

BORN: 6/12/85 6-2 225

RAIDERS: 1 NFL: 1
COLLEGE: WISCONSIN

Cleveland, 2008.

Signed by Raiders as a free agent in September, 2009.

PRO: Physical receiver has spent time on the practice squad with Cleveland and the Raiders...2009: In training camp with Cleveland...Signed to Raiders practice squad on 9/10...2008: On the Browns practice squad for the majority of the season...Signed to the active roster for the final two games, but was inactive for both contests...Selected by the Browns in the sixth round (191st overall) of the 2008 NFL Draft.

COLLEGE: Played in 35 games, including 21 starts, during his collegiate career at Wisconsin...Joined Badgers as a freshman walk-on...Recorded 53 receptions for 936 yards (17.7 avg.) and five touchdowns...His career average of 17.1 yards per reception tied for fourth on the school career-record list...Averaged 21.8 yards per reception in 2007 and was one of only three Badgers to average more than 20 yards per catch in a single season...All-Big Ten honorable mention as a senior despite missing five games with an injury...Started eight games at split end and ranked sixth on the team with 14 receptions for 305 yards (21.8)... Moved into the starting lineup at split end as a junior and started all 13 games, finishing second on the team with a career-high 38 catches for 627 yards (16.5) and five touchdowns... Lettered in track in 2003 and 2004...Won the Big Ten Conference long jump title and finished fourth in the triple jump during the indoor season...Placed second in the long jump at the USA Junior Nationals and won the Big Ten Championship long jump title during the outdoor season...Sociology major.

PERSONAL: Attended Widefield (Colorado Springs, Colo.) High School...Excelled in track, where he was a two-time state Division 4A champion in the long jump and triple jump...Won the long jump and triple jump at the 2003 USATF Junior Olympic Championships...A 2003 All-American selection by Track & Field News.



MICHAEL HUFF

6-1 205

RAIDERS: 5 NFL: 5

COLLEGE: TEXAS

BORN: 3/6/83

Raiders 1st round pick in 2006.

24 s

PRO: Talented defensive back has played in 64 games with 51 starts in four seasons with the Raiders...Career totals include 250 tackles, four interceptions, 1.5 sacks, two fumble recoveries and 31 passes defensed...2009: Saw action in all 16 games with 12 starts...Established career highs in interceptions (three) and passes defensed (14)...Also recorded 59 total tackles (54 solo), one fumble recovery and a half-sack...(9/14) vs. SD: Recovered a fumble...Intercepted a pass in the third guarter and returned it seven yards...(9/20) @ KC: Intercepted a career-high two passes...Both interceptions came in the second half, with the second pick halting a potential fourth quarter scoring drive in Raider territory...Credited with a career-high four passes defensed...(9/27) vs. DEN: Made first start of the season at FS...Had two solo tackles and one pass defensed...(10/4) @ HOU: Posted three solo tackles and one pass defensed...(10/11) @ NYG: Made one solo tackle...Added a solo stop on special teams...(10/18) vs. PHI: Had four tackles and an additional stop on special teams...(10/25) vs. NYJ: Posted six solo tackles...(11/1) @ SD: Registered five total tackles (three solo)...Credited with two passes defensed...(11/15) vs. KC: Had three solo tackles...(11/22) vs. CIN: Had eight tackles (six)...Added a special teams stop...(11/26) @ DAL: Recorded four solo tackles and two passes defensed...(12/6) @ PIT: Had six solo tackles and one pass defensed...(12/13) vs. WAS: Recorded one solo tackle...(12/20) @ DEN: Registered four tackles and two passes defensed...(12/27) @ CLE: Recorded two solo tackles...(1/3/10) vs. BAL: Had two tackles...Combined with S Mike Mitchell for a three-anda-half yard sack...2008: Appeared in all 16 games with seven starts...(9/8) vs. DEN: Started at FS...Made one tackle and assisted on another stop...(9/14) @ KC: Started at FS...Collected four tackles and credited with two passes defensed...(9/21) @ BUF: Started at FS... Registered two solo tackles and added an assist...(9/28) vs. SD: Started at FS...(10/12) @ NO: Started at FS and had three tackles...(10/19) vs. NYJ: Recorded two tackles and two passes defensed...(10/26) @ BAL: Logged two solo tackles...(11/2) vs. ATL: Collected three tackles...(11/9) vs. CAR: Assisted on one tackle...(11/16) @ MIA: Saw time at S and on special teams...(11/23) @ DEN: Made two tackles...(11/30) vs. KC: Contributed one special teams tackle...(12/4) @ SD: Had one solo tackle...(12/14) vs. NE: Started at SS...(12/21) vs. HOU: Logged two solo tackles and contributed two special teams stops...(12/28) @ TB: Started as an additional DB...2007: Started all 16 games at SS...Logged 62 tackles and defensed one pass...(9/9) vs. DET: Second on the team with six solo tackles...(9/16) @ DEN: Recorded five solo tackles and an assist...Sacked QB in the first quarter...(9/23) vs. CLE: Had five solo tackles and one assist...(9/30) @ MIA: Recorded three solo tackles...(10/14) @ SD: Recorded seven solo tackles and one pass defensed...(10/21) vs. KC: Recorded six solo tackles and two passes defensed...(10/28) @ TEN: Had six solo tackles and one pass defensed...(11/4) vs. HOU: Recorded one solo tackle and an assist...Forced a fumble and had a pass defensed...(11/11) vs. CHI: Recorded five solo tackles, assisted on another and had a pass defensed...(11/18) @ MIN: Had three solo tackles...(11/25) @ KC: Recorded seven solo tackles and assisted on two others...Intercepted a pass in Kansas City territory to set up K Sebastian Janikowski's first field goal...(12/2) vs. DEN: Had three solo tackles and assisted on another...Recorded three passes defensed...(12/9) @ GB: Recorded five solo tackles and two assists...(12/16) vs. IND: Had two solo tackles and two assists...(12/23) @ JAX: Recorded four solo tackles...(12/30) vs. SD: Had six solo tackles and one pass defensed...2006: Started all 16 games at SS...Recorded 78 tackles (64) one pass defensed and a safety...(9/11) vs. SD: Recorded three tackles...(9/17) @ BAL: Recorded two solo tackles...(10/1) vs. CLE: Notched seven tackles (five)...(10/8) @ SF: Totaled six solo tackles...(10/15) @ DEN: Recorded four tackles...(10/22) vs. AZ: Tallied four tackles and a safety...(10/29) vs. PIT: Started at SS and recorded four tackles...(11/6) @ SEA: Racked up six tackles...(11/12) vs. DEN: Recorded six tackles...(11/19) @ KC: Logged nine solo tackles and one assisted stop...(11/26) @ SD: Registered four tackles...(12/3) vs. HOU: Recorded one tackle...(12/10) @ CIN: Tallied eight tackles...(12/17) vs. STL: Started at SS, recording three tackles...(12/23) vs. KC: Collected six tackles...(12/31) @ NYJ: Recorded four tackles...Selected by the Raiders in the first round (seventh overall) of the 2006 NFL Draft.

COLLEGE: The first player in University of Texas history to win the Thorpe Award, given to the nation's top defensive back...Started 50 of 51 games during his career...In 51 games with the Longhorns, registered 318 tackles (191 solo) with two sacks for minus-18 yards and 26 stops for losses of 75 yards...Recovered three fumbles for 21 yards with a touchdown and also caused six fumbles...Set school career record with four interceptions returned for touchdowns, topping the previous mark of three...Only player to return two interceptions for scores in a season twice (2002-03)...His 162 yards on interception returns ranked fifth on the Longhorns all-time list...Ranked fourth in school history with three blocked kicks...His 44 pass deflections were sixth in Texas annals...First team All-American by The NFL Draft Report, American Football Coaches Association, Associated Press, Football Writers Association of America, The Sporting News and the Walter Camp Football Foundation...Started every game at strong safety as a senior while helping Longhorns to the National Championship and led a secondary that ranked fifth in the nation in pass defense (155.9 ypg) and second in lowest pass efficiency (91.3 rating)...Ranked second on the squad with 109 tackles (53) in 2005, including two sacks and 10 stops behind the line of scrimmage...Recovered two fumbles, returning one for a touchdown and also caused four fumbles...Picked off two passes, deflected 14 others and blocked a kick...As a junior, consensus All-Big 12 Conference choice after starting every game at strong safety in 2004...Posted 73 tackles (50) with 14 pass deflections and a pair of interceptions...In 2003 as a sophomore, saw action at cornerback while lining up mostly at strong safety and totaled 66 tackles (45) with four stops for losses...Blocked two kicks, batted away six passes and had two interceptions...Freshman All-American third team pick after starting every game as a redshirt freshman, lining up at strong safety in 10 contests and at cornerback in three others...Recorded 70 tackles (43) while his 10 stops behind the line of scrimmage were the fifth-best season total by a Texas freshman (top four were all defensive linemen)...Also had two interceptions and 10 pass deflections...Also competed in track for the Longhorns as a sprinter and member of the sprint relay teams...Youth and Community Services major.

PERSONAL: Excelled as a safety, cornerback and wide receiver during his three years at Nimitz (Irving, Texas) High School...Recorded 238 tackles and returned three of his nine interceptions for scores during his final two seasons...Posted 127 tackles and five interceptions (two returned for scores) as a senior...Registered a career-high 18 tackles and an interception in one game...Also scored on a 69-yard run and a 40-yard catch in that contest...Collected 111 tackles and four interceptions (one returned for a touchdown) as a junior and had 12 receptions for 220 yards as a sophomore receiver...Also a four-year letterman in track and finished seventh in the 100-meters at the 2000 USATF Junior Nationals...Brother, Marcus King, played at the University of Missouri while another brother, Terrence Holmes, played at Texas Southern.

YEAR	TEAM	GP	GS	SACKS	YDS	FF	FR	INT	YDS	PD
2006	OAK	16	16	0.0	0.0	0	0	0	0	1
2007	OAK	16	16	1.0	0.0	1	1	1	4	11
2008	OAK	16	7	0.0	0.0	0	0	0	0	5
2009	OAK	16	12	0.5	3.5	0	1	3	15	14
NFL TO	TALS	64	51	1.5	3.5	1	2	4	19	31

CAREER SINGLE GAME HIGHS

Tackles: 10 (11/19/06) @ KC Interceptions: 2 (9/20/09) @ KC

Passes Defensed: 4 (9/20/09) @ KC

Sacks: 1 (9/16/07) @ DEN

Forced Fumbles: 1 (11/04/07) vs. HOU

Fumble Recoveries: 1, twice, last (9/14/09) vs. SD



SEBASTIAN JANIKOWSKI

BORN: 3/2/78 6-2 250
RAIDERS: 11 NFL: 11
COLLEGE: FLORIDA STATE

Raiders 1st round pick in 2000.

PRO: Productive kicker with outstanding leg strength and accuracy became the Raiders alltime scoring leader in 2008 and reached the 1,000 career point mark last season...Kicked the longest field goal in franchise history, and the third-longest in NFL history, with a 61-varder (12/27/09) @ CLE...Received All-Pro honors from Sports Illustrated in 2009...Has led the team in scoring in each of his 10 seasons...Has played in 157 games and seven postseason contests, including Super Bowl XXXVII...Owns the highest field goal percentage in Raiders history at 78.4... Has made 229 of 292 FG attempts and is 313 of 316 on PATs... Has topped the century mark in scoring in four of his 10 professional seasons...Set an NFL record for longest overtime field goal, a 57-yarder (10/19/08) vs. NYJ, which also marked a then-franchise record...Also set a Raiders record with a 76-yard field goal attempt (9/28/08) vs. SD... Tied an NFL record with four field goals in one guarter (10/5/03) @ CHI...Has tied the team record for most field goals in a game (five) three times: (10/29/00) vs. DEN, (10/5/03) @ CHI and (11/18/07) @ MIN...Has made three or more field goals in a game 22 times and has booted four or more in a game eight times...Received AFC Special Teams Player of the Week honors following his overtime field goal against the Jets in Week 7 of 2008...Named AFC Special Teams Player of the Month in September 2001...Won AFC Special Teams Player of the Week following Week 9 of his rookie year in 2000 and after Week 4 of 2005...Just the fifth kicker drafted in the first round of the NFL Draft...2009: Played in all 16 games...Named All-Pro by Sports Illustrated...Led the team in scoring with 95 points...Good on 26 of 29 field goal attempts, making 15 from 40 yards or longer...One of just two NFL kickers to make six field goals of 50 yards or longer...Set a franchise record with a 61-yard field goal (12/27/09) @ CLE, the third-longest in NFL history...Converted all 17 PATs...Tied for sixth in the NFL with 17 touchbacks...(9/14) vs. SD: Perfect on two field goal attempts (35 and 37 yards)...Kicked off five times with one touchback...(9/20) @ KC: Good on field goal attempts of 48 and 54 vards...Converted lone PAT attempt...Had four touchbacks on kickoffs...(9/27) vs. DEN: Good on a 48-yard field goal attempt...Had one touchback...(10/4) @ HOU: Went 2-for-2 on field goal attempts from 46 and 33 yards...(10/11) @ NYG: Converted a second guarter PAT...(10/18) vs. PHI: Made field goals of 29 and 46 yards...Had one PAT...(11/1) @ SD: Perfect on three field goal attempts (28, 41 and 48)...Had two touchbacks on kickoffs...(11/15) vs. KC: Converted a 50-yard field goal attempt...Added a PAT...Missed first field goal attempt of the season from 47 yards...(11/22) vs. CIN: Made two of three field goal attempts, including a 33-yarder, to win the game at the end of regulation...Converted two PATs...Only miss was from 57 yards...Added a touchback...(11/26) @ DAL: Good on one PAT...Had two touchbacks on kickoffs...(12/6) @ PIT: Perfect on two field goals (43 and 48)...Had three PATs... Added a touchback...(12/13) vs. WAS: 2-for-3 on field goals (34 and 54)...Only miss was on a 66-yard attempt, the second-longest of his career...Added one PAT and one touchback...(12/20) @ DEN: Good on field goals of 28 and 54 yards...Two PATs...Tied a seasonhigh with four touchbacks...(12/27) @ CLE: Converted all three field goal attempts including a franchise-record 61-yarder at the end of the first half...Field goal marked the third-longest in NFL history...Eclipsed previous career long of 57 yards set in 2008...Also good on attempts from 34 and 44 yards...(1/3/10) vs. BAL: Converted two field goals (37 and 39)...Had one

PAT...Second field goal gave him 1.000 career points...2008: Played in all 16 games...Led the team in scoring with 97 points...Made 24 of 30 field goal attempts, making five from 40 yards or longer...Converted 25 of 26 PATs...Set a Raiders record with a 56-yard field goal (9/14) @ KC...Broke his own franchise distance record and set an NFL mark for longest overtime field goal with a 57-yarder (10/19) vs. NYJ...Tied for second in the NFL with 22 touchbacks on kickoffs...Helped the Raiders rank 10th in the NFL in kickoffs, limiting opponents to an average start of 26.4...Also collected two special teams tackles...(9/8) vs. DEN: Good on two PAT attempts...(9/14) @ KC: Made three field goals, including a then-Raiders record 56varder in the first guarter...Also good from 25 and 40 yards...Added two extra points...(9/21) @ BUF: Perfect on three field goals (23, 35 and 32)...Also made two PATs...(9/28) vs. SD: Good on three of four field goal attempts (22, 28 and 32)...Only miss came on a 76-yarder, which set a Raiders record for longest attempt...Added a PAT...(10/12) @ NO: 1-for-3 on field goal attempts...Good on a 24-yard attempt...Misses came on attempts of 57 and 59 yards...(10/19) vs. NYJ: Made three of four field goal attempts — including a career-long and Raider record 57-yarder to win the game in OT...Attempt marked the longest overtime field goal in NFL history...Also converted on attempts of 29 and 37 yards...Hit the upright on a 40-yard attempt in the second quarter...Also converted on a PAT...(10/26) @ BAL: Good on a 22-yard field goal and converted only PAT attempt...(11/2) vs. ATL: Handled kickoff duties...(11/9) vs. CAR: 2-for-3 on field goal attempts, converting from 38 and 45 yards...Broke the Raiders career scoring record with his 45-yard field goal in the third quarter...Increased his career points total to 865, eclipsing the Raiders record of 863 set by George Blanda...(11/16) @ MIA: Scored seven points...Good on two of three field goal attempts...Connected from 21 and 37 yards and hit the right upright on a 46-yard attempt...Added a PAT...(11/23) @ DEN: Totaled seven points...Contributed a 26-yard field goal...Perfect on four extra point attempts...(11/30) vs. KC: Made field goals from 25 and 51 yards...Added an extra point...(12/4) @ SD: Made one PAT...(12/14) vs. NE: Made two extra points...(12/21) vs. HOU: Good on field goals of 33 and 30 yards...Converted all three extra points...(12/28) @ TB: Good on a 25-yard field goal attempt...Tied a season high with four extra points...With seven points, surpassed the 900-point (905) plateau...2007: Played in all 16 games...Led the team in scoring with 97 points...Made 23 of 32 field goals, 13 of which were 40 yards or longer...Perfect in PATs (28-for-28)...Nearly connected on an NFL record long 64-yarder (11/4) vs. HOU...(9/9) vs. DET: Went 3-for-3 on PATs...Pushed a Detroit return man out of bounds on a kickoff...(9/16) @ DEN: Went 1-for-2 in field goal attempts and converted his lone PAT...Had successful onside kick in the third quarter...(9/23) vs. CLE: Made all four of his field goal attempts and both PATs...His 48-yard field goal in the fourth quarter proved to be the difference in the game...(9/30) @ MIA: Made all five of his PAT attempts...(10/14) @ SD: Made both of his PAT attempts...(10/21) vs. KC: Made a 37-yard field goal and his only PAT...(10/28) @ TEN: Went 3-for-3 in field goal attempts, including hitting a 54-yarder at the end of the first half...(11/4) vs. HOU: Made one of two field goal attempts and both PATs...(11/11) vs. CHI: Went 2-for-2 in field goal attempts — including a 52-yarder that gave the Raiders a fourth quarter lead...(11/18) @ MIN: 5-for-5 in field goal attempts, four of which were 42 yards or longer...Made his only PAT attempt...(11/25) @ KC: 2-for-2 in both field goal attempts and on PATs...(12/2) vs. DEN: Made two of his four field goal attempts and both PATs...(12/9) @ GB: Converted Ione PAT...(12/16) vs. IND: Made both PATs...(12/23) @ JAX: Converted Ione field goal attempt...(12/30) vs. SD: 1-for-2 in field goal attempts and was perfect on two PATs... Made a 53-yard field goal as time expired in the first half...2006: Played in all 16 games... Team's leading scorer for the seventh straight season with 70 points...Connected on 18 of 25 FG attempts, with a long of 55, and had seven touchbacks...Recorded three tackles...Tied his Raiders record (broken in 2008) with a 55-yard field goal (11/12) vs. DEN...(9/11) vs. SD: Had one kickoff...(9/17) @ BAL: Made two FGs (34 and 51)...(10/1) vs. CLE: Made three PATs...(10/8) @ SF: Made two FGs (33 and 36) and two PATs...(10/15) @ DEN: Made one FG from 47 yards...(10/22) vs. AZ: Made two FGs (31 and 35) and two PATs...(10/29) vs. PIT: Made two FGs on two attempts (19 and 41) and two PATs...(11/6) @ SEA: Had one touchback...(11/12) vs. DEN: Made two FGs, including a 55-varder that tied his Raiders record for longest FG (broken in 2008), plus one PAT...(11/19) @ KC: Made both FGs (41 and 36) and one PAT...(11/26) @ SD: Made both PAT attempts, missed one FG attempt...(12/3) vs. HOU: Made two PAT attempts, missed three FG attempts...(12/10) @ CIN: Made one PAT attempt and one of two FG attempts...(12/17) vs. STL: Had one kickoff...(12/23) vs. KC: Made all three

FGs (25, 37 and 53)...(12/31) @ NYJ: Made lone FG attempt...2005: Played in all 16 games... Led the team in scoring for the sixth straight season with 90 points...Connected on 20 of 30 FG attempts and was perfect on 30 PATs...Kicked off 70 times and put 22 in the end zone with 11 touchbacks...Named AFC Special Teams Player of the Week for Week 4 when he was perfect on four FG attempts and accounted for 13 points in a 19-13 victory over Dallas (10/2)... Made at least three FGs in three games...(9/8) @ NE: Kicked off four times, putting one into the end zone...Connected on both PATs...Missed only FG attempt from 43 yards...(9/18) vs. KC: Kicked off four times...Also hit both PATs and made one of two field goal tries, connecting from 29 yards in the second guarter...(9/25) @ PHI: Kicked off five times, putting three in the end zone with one touchback...Also converted on both PATs and made two of four field goals (28 and 26)...(10/2) vs. DAL: Made all four FG attempts, including two of more than 40 yards (one being a season-long 49-yarder)...Connected on only extra point attempt...Also kicked off six times, putting five in the end zone, four touchbacks...Earned AFC Special Teams Player of the Week honors...(10/16) vs. SD: Converted both PATs...(10/23) vs. BUF: Made only FG attempt (25)...Converted on all five PATs...Also kicked off seven times, placing one in the end zone...(10/30) @ TEN: Connected on both FG attempts (22 and 32) and was perfect on four extra points...Kicked off seven times, putting six into the end zone (four touchbacks)...(11/6) @ KC: Perfect on three FG attempts (32, 49 and 48) all in the first half...Kicked off six times... His "pooch" kicks helped limit Kansas City return specialist to just 15.8 yards per return...(11/13) vs. DEN: Kicked off four times, putting one in the end zone for a touchback... Also hit a 40-yard field goal in the fourth guarter and made both PATs...(11/20) @ WAS: Kicked the game-winning field goal from 19 yards in the fourth guarter to put the Raiders up by three points...Also connected on an extra point attempt and two other field goals (30 and 25)...Kicked off five times (one touchback)...(11/27) vs. MIA: Kicked off five times, putting three in the end zone...Also connected on all three PATs...(12/4) @ SD: Kicked off three times, putting one in the end zone...Hit a 37-yard field goal to score the first points of the game in the first quarter...Also converted only PAT...(12/11) @ NYJ: Connected on a 42-yard FG attempt in the second quarter and on only extra point try after a fourth quarter touchdown...Also kicked off three times...(12/18) vs. CLE: Connected on only PAT...Also kicked off twice...(12/24) @ DEN: Connected on a 43-yard field goal for the team's only score of the day in the fourth guarter...Also kicked off twice...(12/31) vs. NYG: Converted all three PATs...Also kicked off four times...2004: Played in all 16 games...Led the team in scoring for the fifth consecutive year and topped the century mark in scoring for the fourth time in five years (106 points)...Tallied his 100th field goal against Tampa Bay (9/26) when he drilled a 39-yarder in the third quarter...Recorded the most accurate season of his career, connecting on 89.3 percent of his FG attempts (25 of 28), while going 31 of 32 on extra points...Kicked off 76 times, putting 27 into the end zone (12 touchbacks)...Nailed a 19-yard field goal at Carolina (11/7) with nine seconds left to win the game...Also booted a game-winning field goal against Buffalo (9/19), connecting from 33 yards to put the Raiders ahead with 2:27 remaining...(9/12) @ PIT: Connected on field goals of 28 and 38 yards and made only PAT...Kicked off five times...(9/19) vs. BUF: Connected on field goals of 21 and 33 yards and made only PAT...33yard FG with 2:27 remaining in the game proved to be the game-winner...Also recorded one tackle...(9/26) vs. TB: Good on three of four FG attempts (23, 40 and 39)...The 39-yard field goal marked the 100th of his career...Perfect on three PATs...Kicked off seven times, putting three in the end zone (one touchback)...(10/3) @ HOU: Made one of two FG attempts, missing a 35-yarder, before connecting on a 50-yard attempt...Made both PAT attempts...Kicked off four times, placing one in the end zone...(10/10) @ IND: Perfect on two PATs...Kicked off three times, putting two in the end zone (one touchback)...(10/17) vs. DEN: Made his only FG attempt, a 35-yarder...Kicked off twice, putting one into the end zone for a touchback...(10/24) vs. NO: Scored a season-high 14 points, hitting all four field goals (28, 42, 44 and 40) and both PATs...Kicked off seven times and put three in the end zone with two touchbacks...(10/31) @ SD: Perfect on two PATs and put all three kickoffs into the end zone with one touchback...(11/7) @ CAR: Perfect on two FG attempts, connecting from 26 yards in the first quarter and on a game-winning 19-yarder with just six seconds left in the game...Made all three PATs...Kicked off six times, putting one in the end zone...(11/21) vs. SD: Connected on a 31-yard field goal, his only attempt of the game...Perfect on two PATs...Kicked off four times, putting two into the end zone (one touchback)...(11/28) @ DEN: Kicked off five times, putting two into the end zone (one touchback)...Missed on a 48-yard FG attempt and connected on one of two

PATs...(12/5) vs. KC: Connected on field goals of 27 and 36 vards and was perfect on three PATs...Kicked off six times, putting two into the end zone (one touchback)...(12/12) @ ATL: Connected on a season-long 52-yard field goal in the first quarter — his longest since making a then-career long 55-varder on 11/2/03 at Detroit...Also connected on only extra point... Kicked off three times, placing one in the end zone...(12/19) vs. TEN: Connected on his only FG attempt (42 yards) in the fourth guarter and was perfect on five PATs...Kicked off seven times, putting a season-high four into the end zone with two touchbacks...(12/25) @ KC: Perfect on three FG attempts (40, 45 and 46)...The 46-yarder put the Raiders ahead, 30-28, with just 1:03 left...Perfect on three PATs...(1/2/05) vs. JAX: Perfect on two FG attempts, connecting from 35 yards in the first guarter and from 27 on the last play of the first half...Kicked off three times...2003: Played in all 16 games and led the team in scoring for the fourth consecutive season with 94 points...Converted 88 percent (22 of 25) of FG attempts...Tied career and franchise single game highs with five FGs at Chicago (10/5)...(9/7) @ TEN: Converted on two FG attempts, both from 47 yards...Kicked off five times with two going into the end zone with one touchback...(9/14) vs. CIN: Converted all three FG attempts (26, 39 and 40), including the game-winner...Kicked off six times with two going into the end zone and one touchback...(9/22) @ DEN: Converted on only FG attempt of the game from 41 yards...Kicked off three times with two touchbacks...(9/28) vs. SD: Converted both FG attempts from 23 and 46 yards...Kicked off seven times with two going into the end zone and one touchback...(10/5) @ CHI: Converted on five of six FG attempts, tying a personal best for field goals made and attempts...Made field goals from 32, 33, 36, 39 and 49 yards with one blocked...Kicked off six times with four going into the end zone and one touchback...Missed his first PAT of his career following 147 straight...(10/12) @ CLE: Converted on lone PAT and kicked off twice with one going into the end zone...(10/20) vs. KC: Converted on only FG attempt from 27 yards and one PAT...Kicked off three times...(11/2) @ DET: Converted two of three FG attempts from 24 and a then-franchise record 55 yards...Kicked off three times and made lone PAT...(11/9) vs. NYJ: Converted only FG attempt from 22 yards...Kicked off six times with one going into the end zone for a touchback...(11/16) vs. MIN: Missed Ione FG attempt from 52 yards...Kicked off five times with one going into the end zone...(11/23) @ KC; Converted on only FG attempt from 41 yards...Made all three PATs and kicked off five times...(11/30) vs. DEN: Connected on both FG attempts (46 and 48)...Kicked off three times with one going into the end zone...(12/7) @ PIT: Made one PAT...Kicked off twice with one going into the end zone...(12/14) vs. BAL: Made both FG attempts (23 and 37)...Made both PATs while kicking off five times with one going into the end zone...(12/22) vs. GB: Kicked off twice and made only PAT of the game...(12/28) @ SD: Converted both PATs...Kicked off three times...2002: Played in all 16 games while leading the team in scoring for the third straight season with 128 points, secondhighest in team history behind Jeff Jaeger (132 in 1993)...The 128-point performance ranked first in the AFC and was tied for fourth in the NFL...Posted career highs in FG attempts with 33 and field goals made with 26... Also set career highs in kickoffs (97), kickoffs into the end zone (48) and touchbacks (22 — led NFL)...Finished the season by making 18 of his last 20 FGs...(9/8) vs. SEA: Converted on only FG attempt, a 27-yarder...Had six kickoffs with three going into the end zone and two touchbacks...Connected on all four PATs...(9/15) @ PIT: Connected on three of four FG attempts from 27, 41 and 45 while missing from 46...Had seven kickoffs with four going into the end zone...Made all three PATs...(9/29) vs. TEN: Converted on lone FG attempt from 28 yards...Had nine kickoffs with seven going into the end zone and six touchbacks...Made all seven PATs...(10/6) @ BUF: Had eight kickoffs with six going into the end zone and five touchbacks...(10/13) @ STL: Converted on two of three FG attempts from 32 and 45 while missing from 35...Had four kickoffs with two going into the end zone...(10/20) vs. SD: Had five kickoffs with one going into the end zone for a touchback... Made all three PATs and missed two FG attempts...(10/27) @ KC: Connected on one of two field goals from 32 yards and had a 44-yard attempt blocked, the first block of his career... Kicked off three times with two going into the end zone...(11/3) vs. SF: Connected on both FG attempts from 23 and 42...Had six kickoffs with two going into the end zone and one touchback...(11/11) @ DEN: Converted on both FG attempts from 32 and 47 yards...Made all three PATs...Had seven kickoffs with four going into the end zone with one touchback...(11/17) vs. NE: Converted on two of three FG attempts from 28 and 39 yards and had one blocked from 49 yards...Had six kickoffs with one going into the end zone...Made all three PATs...(11/24) @ AZ: Converted on both FG attempts from 37 and 51 and all five PATs...Had eight kickoffs

with four going into the end zone and one touchback... Also had one tackle... (12/2) vs. NYJ: Converted on all four FG attempts from 23, 29, 36 and 48 yards...Made both PATs...Kicked off seven times with two going into the end zone...(12/8) @ SD: Converted on two of three FG attempts from 20 and 51, tying a season-long, while missing from 49...Kicked off six times with four going into the end zone and two touchbacks to bring his total to an NFL season-high 19...Made all three PATs...(12/15) @ MIA: Converted all three FG attempts from 26, 38 and 45 yards...Kicked off five times with two going into the end zone...Made only PAT...(12/22) vs. DEN: Converted four PATs and kicked off five times with two going into the end zone with one touchback...(12/28) vs. KC: Converted sole FG attempt from 27 yards out and all three PATs...Postseason: (1/12/03) vs. NYJ: Converted three of four FG attempts (29, 31 and 34) in AFC Divisional Playoffs...Made all three PATs and kicked off seven times with none going into the end zone...(1/19/03) vs. TEN: Connected on both FG attempts from 32 and 43 yards... Made all five PATs in the AFC Championship Game...Kicked off seven times with no touchbacks...Super Bowl XXXVII (1/26/03) vs. TB: Made only FG attempt from 40 yards...Kicked off five times with one going into the end zone and one touchback...2001: Played in 15 games, missing the final regular season contest...Had 111 points to lead the team for the second straight season...Connected on 23 of 28 FG attempts...The 23 field goals were the most made since 1996 (Cole Ford, 24)...Converted on 11 of 12 attempts...Made at least two field goals in seven contests...Made at least three field goals in three games and four field goals in two games...Converted all 42 PATs to rank first in the AFC and fourth in the NFL...His 82 kickoffs tied for second in the AFC and third in the NFL...Of the 82 kickoffs, 23 were 70-plus yards to rank third in the AFC and fifth in the NFL...Had 12 touchbacks, tied for second in the NFL...Ranked fourth in the AFC and eighth in the NFL in touchback percentage (14.6)...Finished third in the AFC and tied for fifth in the NFL in kickoffs that reached the end zone with 23...Finished with 11 opponent possessions starting inside the opponents 20-yard line (second in the AFC and tied for third in the NFL)...(9/9) @ KC: Connected on all four FG attempts from 43, 42, 36 and one from 31 yards with 15 seconds remaining in the game for the win...(9/23) @ MIA: Connected on all three FG attempts (42, 25 and 45)...Connected on all eight FG attempts and six PATs in September to win AFC Special Teams Player of the Month honors...(10/14) @ IND: Converted on three of four FG attempts, missing a 59-yarder...Connected on field goals from 39, 42 and from 37 yards with 2:22 remaining in the game to extend the lead for the win...(12/15) @ SD: Made FG attempt from 20 and one from 31 yards with 1:11 remaining in the game for the win...Postseason: (1/12/02) vs. NYJ: Connected on all three FG attempts (21, 41 and 45) in AFC Wild Card Game...Had eight kickoffs with no touchbacks...Also made one tackle...Made all four PATs...(1/19/02) @ NE: Connected on both field goals from 38 and 45 yards in AFC Divisional Playoff Game...Had five kickoffs with no touchbacks...Made the game's only PAT...2000: Had a team-high 112 points to rank fifth in the AFC and ninth in the NFL...The 112 points were the most scored by a Raider since 1993 (Jeff Jaeger, 132)...Had 83 kickoffs with 23 going into the end zone and 14 touchbacks, good for second in the NFL...Connected on 22 of 32 field goals to rank ninth in the AFC...Tied for first in the AFC by making a then-career long 54-yard field goal...Connected on all 46 PATs to rank second in the AFC and NFL...The 46 PATs were the most by a Raider since 1983 (Chris Bahr, 51)...(9/10) @ IND: Had seven kickoffs, all going into the end zone with a season-high three touchbacks...Also made his first career field goal from 24 yards...(10/15) @ KC: Had five kickoffs with one touchback...Also connected on two of four FG attempts, including the game-winner from 43 yards...(10/29) @ SD: Connected on five field goals, tying Jaeger's franchise record...Converted on a 54-yard field goal to tie George Fleming (10/1/61) and Jaeger (10/4/92) for the club's record...Also connected on a 24-yarder to win the game... Postseason: (1/6/01) vs. MIA: Connected on two of three field goals from 33 and 36 yards in the AFC Divisional Playoff Game...Also had six kickoffs, four going into the end zone and one touchback...(1/14/01) vs. BAL: Connected on one field goal from 24 yards in AFC Championship Game...Selected by the Raiders in the first round (17th overall) of the 2000 NFL Draft.

COLLEGE: In only three seasons, left Florida State ranked second on the school's career scoring list with 324 points...In 1999, consensus All-American and All-Atlantic Coast Conference first team selection...Recipient of the Lou Groza Award, given to the nation's top kicking specialist...Led the team in scoring with 116 points, the third-highest season total in school history...Connected on 23 of 30 field goals and all 47 extra point attempts...His 23 field goals

rank behind his 1998 school season record of 27...Against North Carolina State, connected on field goals from 30, 47, 22, 31 and 47 yards and had three PATs...His five field goals tied the school game record, first set by Bill Capece vs. Pittsburgh in 1980 and matched his own mark set vs. Maryland in 1998...As a sophomore, won his first Lou Groza Award...Named All-American by the Associated Press, Football Writer's Association and Football News...First team All-ACC pick...Set school and ACC records for field goals in a season with 27...Made 27 of his 32 attempts (84.4 percent)...Set the ACC and Florida State season kicker scoring record with 123 points, which also ranked second on the FSU all-time season scoring list...Led the nation with an average of 2.25 field goals per game...Against Duke, made a career-high eight PATs to go with 35 and 40-yard field goals...As a freshman in 1997, led the Seminoles in scoring with 85 points...Began the season as the starter on kickoffs...Made 16 of 21 field goals and converted 37 of 39 extra points...Ranked sixth in the nation with 1.45 field goals per game and 30th with 7.64 points per game...His 56-yarder set a school record...General Studies major.

PERSONAL: Played football only in his senior season at Seabreeze (Daytona Beach, Fla.) High School...Was 31 of 31 on extra points and 9 of 15 on field goals...Nailed a career-long 60-yarder against Palatka, which was also the second-longest field goal in state history...Also hit field goals from 56, 53 and 51 yards...Had just two kickoffs returned and 80 percent went through the end zone...First team All-USA selection by USA Today and also earned All-American accolades...Selected to play in the Florida-Georgia All-Star Game...Listed as the state's top kicking prospect on the Florida Times-Union Super 75...Scored a state record 69 goals as a senior for the school's soccer team...Former member of the Polish national under-17 soccer team...Turned down various soccer contract offers in South America to enroll at Florida State.

					sco	RING						
YEAR	TEAM	GP	FG	FGA	PCT	LG	BLK	XP	XPA	PCT	BLK	PTS
2000	OAK	14	22	32	68.8	54	0	46	46	100.0	0	112
2001	OAK	15	23	28	82.1	52	1	42	42	100.0	0	111
2002	OAK	16	26	33	78.8	51	2	50	50	100.0	0	128
2003	OAK	16	22	25	88.0	55	1	28	29	96.6	0	94
2004	OAK	16	25	28	89.3	52	0	31	32	96.9	1	106
2005	OAK	16	20	30	66.7	49	1	30	30	100.0	0	90
2006	OAK	16	18	25	72.0	55	0	16	16	100.0	0	70
2007	OAK	16	23	32	71.9	54	1	28	28	100.0	0	97
2008	OAK	16	24	30	80.0	57	0	25	26	96.2	1	97
2009	OAK	16	26	29	89.7	61	0	17	17	100.0	0	95
NFL TO	OTALS	157	229	292	78.4	61	6	313	316	99.1	2	1,000

					FIELD G	OALS					
YEAR	TEAM	1-19	PCT	20-29	PCT	30-39	PCT	40-49	PCT	50+	PCT
2000	OAK	1/1	100.0	6/6	100.0	6/7	85.7	8/14	57.1	1/4	25.0
2001	OAK	0/0	0.0	7/7	100.0	9/10	90.0	6/9	66.7	1/2	50.0
2002	OAK	0/0	0.0	10/11	90.9	7/8	87.5	7/12	58.3	2/2	100.0
2003	OAK	0/0	0.0	6/6	100.0	6/6	100.0	9/10	90.0	1/3	33.3
2004	OAK	1/1	100.0	7/7	100.0	7/8	87.5	8/10	80.0	2/2	100.0
2005	OAK	1/1	100.0	7/8	87.5	5/6	83.3	7/12	58.3	0/3	0.0
2006	OAK	1/1	100.0	2/3	66.7	9/11	81.8	3/3	100.0	3/7	42.9
2007	OAK	0/0	0.0	4/4	100.0	6/7	85.7	7/10	70.0	6/11	54.5
2008	OAK	0/0	0.0	11/11	100.0	8/8	100.0	2/4	50.0	3/7	42.9
2009	OAK	0/0	0.0	3/3	100.0	8/8	100.0	9/10	90.0	6/8	75.0
NFL TO	TALS	4/4	100.0	63/66	95.5	71/79	89.9	66/94	70.2	25/49	51.0

2009 GAME-BY-GAME STATISTICS														
				KICKING	G									
OPPONENT	FGA	FGM	10-19	20-29	30-39	40-49	50-59	60+	PATS					
9/14 vs. SD	2	2	0-0	0-0	2-2	0-0	0-0	0-0	2-2					
9/20 @ KC	2	2	0-0	0-0	0-0	1-1	1-1	0-0	1-1					
9/27 vs. DEN	1	1	0-0	0-0	0-0	1-1	0-0	0-0	0-0					
10/4 @ HOU	2	2	0-0	0-0	1-1	1-1	0-0	0-0	0-0					
10/11 @ NYG	0	0	0-0	0-0	0-0	0-0	0-0	0-0	1-1					
10/18 vs. PHI	2	2	0-0	1-1	0-0	1-1	0-0	0-0	1-1					
10/25 vs. NYJ	0	0	0-0	0-0	0-0	0-0	0-0	0-0	0-0					
11/1 @ SD	3	3	0-0	1-1	0-0	2-2	0-0	0-0	1-1					
11/15 vs. KC	2	1	0-0	0-0	0-0	0-1	1-1	0-0	1-1					
11/22 vs. CIN	3	2	0-0	0-0	1-1	0-0	1-2	0-0	2-2					
11/26 @ DAL	0	0	0-0	0-0	0-0	0-0	0-0	0-0	1-1					
12/6 @ PIT	2	2	0-0	0-0	0-0	2-2	0-0	0-0	3-3					
12/13 vs. WAS	3	2	0-0	0-0	1-1	0-0	1-1	0-1	1-1					
12/20 @ DEN	2	2	0-0	1-1	0-0	0-0	1-1	0-0	2-2					
12/27 @ CLE	3	3	0-0	0-0	1-1	1-1	0-0	1-1	0-0					
1/3 vs. BAL	2	2	0-0	0-0	2-2	0-0	0-0	0-0	1-1					
TOTAL	29	26	0-0	3-3	8-8	9-10	5-6	1-2	17-17					

CAREER SINGLE GAME HIGHS

Kickoffs: 9 (9/29/02) vs. TEN

In End Zone: 7, twice, last (9/29/02) vs. TEN

Touchbacks: 6 (9/29/02) vs. TEN

Field Goals Made: 5, three times, last (11/18/07) @ MIN Field Goals Attempted: 6, twice, last (10/5/03) @ CHI

Field Goal Long: 61 (12/27/09) @ CLE

Field Goal Long Attempt: 76 (9/28/08) vs. SD

DIALING LONG DISTANCE

Sebastian Janikowski has five career field goals of 55 or more yards. In fact, his 57-yarder against the New York Jets on Oct. 19, 2008 is the longest field goal ever kicked in an overtime regular season game. His 61-yarder at Cleveland on Dec. 27, 2009 is the third-longest in NFL history.

- 1) 61 yards @ Cleveland, 12/27/09
- 2) 57 yards vs. N.Y. Jets, 10/19/08*
- 3) 56 yards @ Kansas City, 9/14/08
- 55 yards @ Detroit, 11/2/03
 55 yards vs. Denver, 11/12/06

* - NFL overtime record



CHRIS JOHNSON

37 CB

BORN: 9/25/79 6-1 200 RAIDERS: 4 NFL: 7

COLLEGE: LOUISVILLE

Green Bay, 2003-04; St. Louis, 2005. Signed by Raiders as a free agent in March, 2007.

PRO: Experienced, physical defensive back has six interceptions in 43 games over three seasons with the Raiders...Career totals include 36 passes defensed, two forced fumbles

and 140 total tackles (126 solo)...2009: Started 15 games at CB...Tied for the team lead with three interceptions...Recorded a team-high 18 passes defensed and 68 tackles (59 solo)...(9/14) vs. SD: Posted eight total tackles (seven)...Had two passes defensed...(9/20) @ KC: Recorded four solo tackles...(9/27) vs. DEN: Made two solo tackles...(10/4) @ HOU: Recorded first interception of the season, picking off a pass in the end zone to halt a potential scoring drive...Added five solo tackles...Credited with two passes defensed...(10/11) @ NYG: Had eight tackles (seven)...(10/18) vs. PHI: Posted four solo tackles and two passes defensed...(10/25) vs. NYJ: Had three solo tackles and a pass defensed...(11/1) @ SD: Picked off a first quarter pass and returned it for 20 yards, setting up a Raiders touchdown drive...Had five solo tackles...(11/15) vs. KC: Intercepted a pass on the first defensive series of the game...Credited with five total tackles and three passes defensed...(11/22) vs. CIN: Recorded five solo tackles and a pass defensed...(11/26) @ DAL: Had three solo tackles and a pass defensed...(12/6) @ PIT: Had seven tackles (four) and one pass defensed...(12/13) vs. WAS: Totaled four tackles (three) and tied a career high with three passes defensed...(12/20) @ DEN: Posted two tackles (one) and a pass defensed...(12/27) @ CLE: Recorded two solo tackles...(1/3/10) vs. BAL: Inactive due to injury...2008: Appeared in 15 games...Started seven contests at CB...Tied for the team lead and set a career high with three interceptions...Totaled 35 tackles, 12 passes defensed and one forced fumble...(9/8) vs. DEN: Saw action at CB and on special teams...(9/14) @ KC: Saw time in a reserve role...(9/21) @ BUF: Inactive...(9/28) vs. SD: Recorded first career interception...Credited with a pass defensed...Registered one solo tackle for a loss...(10/12) @ NO: Saw action at CB and on special teams...(10/19) vs. NYJ: Saw time in a reserve capacity...(10/26) @ BAL: Saw time at CB and on special teams...(11/2) vs. ATL: Appeared on special teams...(11/9) vs. CAR: Made first start of the season at CB...Had three solo tackles...Credited with a career-high three passes defensed...(11/16) @ MIA: Tied a career high with nine tackles...Forced a fumble...(11/23) @ DEN: Started at CB...Had two passes defensed...(11/30) vs. KC: Started at CB...Intercepted second pass of the season and returned it 44 yards...Credited with one pass defensed...(12/4) @ SD: Started at CB...Made two solo tackles...(12/14) vs. NE: Started at CB...Had six solo tackles and assisted on an additional stop...Recorded one pass defensed...(12/21) vs. HOU: Started at CB...Had three solo tackles and assisted on another stop...Intercepted a pass in the fourth guarter...Credited with three passes defensed...(12/28) @ TB: Started at CB and had four solo tackles...Added one pass defensed...2007: Saw action in 13 games at CB and special teams, contributing 10 special teams tackles...Was inactive 10/21-11/4...Recorded one solo tackle, two assists and two passes defensed at CB...(9/16) @ DEN: Recorded one special teams tackle...(9/23) vs. CLE: Recorded one special teams tackle...(11/11) vs. CHI: Assisted on two tackles and had a pass defensed...(11/18) @ MIN: Recorded two special teams tackles...(11/25) @ KC: Made one special teams tackle...(12/2) vs. DEN: Recorded two special teams tackles...(12/9) @ GB: Had one solo tackle and recorded one special teams tackle...(12/16) vs. IND: Had one pass defensed...(12/30) vs. SD: Had one special teams tackle...2006: Acquired by the Kansas City Chiefs and released before the start of the season...2005: Acquired by the St. Louis Rams in 2005 and saw action in 14 games, starting one... Inactive for two games with a back injury...Recorded 25 tackles (22)...Also had 38 kickoff returns for 857 yards (22.6 avg.) and a 99-yard touchdown return...(9/11) @ SF: Made NFL debut and had four kickoff returns for 55 yards...(9/18) @ AZ: Had two tackles and one pass defensed...(9/25) vs. TEN: Forced first career fumble...(10/2) @ NYG: Returned six kickoffs for 146 yards...(10/9) vs. SEA: Took back six kickoffs for 202 yards, including a career-best 99-yard return for his first career touchdown... (11/20) vs. AZ: Had a career-high nine tackles and had one pass defensed...(11/27) @ HOU: In his first NFL start, registered seven tackles...2004: Placed on physically unable to perform list by Green Bay on 8/30...Signed to active roster on 11/10...Inactive for eight games and the postseason...2003: Had rookie season cut short due to injury...Inactive for season opener (9/7) vs. MIN...Placed on Injured Reserve on 9/13...Selected by the Packers in the seventh round (245th overall) of the 2003 NFL Draft.

COLLEGE: A two-year letterwinner at Louisville after transferring from Blinn Junior College (Brenham, Texas)...Played in 26 games at Louisville with eight starts...Posted 44 total tackles (32 solo), one tackle for a loss and seven passes defensed...As a senior, played in all of Louisville's 13 games and started seven contests...Was a starter in seven of the last eight

games...Also a standout on both the punt and kickoff coverage units, which ranked among the nation's best...Provided depth to a talented secondary as a junior...Broke into the starting lineup at the Liberty Bowl against BYU...Had a fourth quarter interception in his first major bowl game, sealing the Cardinals 28-10 victory over the Cougars...Honorable mention junior college All-America choice following his sophomore season at Blinn JC...Logged seven interceptions and a pair of blocked field goals in 2000...Justice Administration major.

PERSONAL: Three-year starter in the secondary at Pinetree (Longview, Texas) High School... Two-time all-district selection in football...Picked off 12 passes as a senior, helping Pinetree to a 7-3 mark...Also earned three letters in track and field, making regionals in the 200, 4x100, long jump and triple jump.

YEAR	TEAM	GP	GS	SACKS	YDS	FF	FR	INT	YDS	PD
2003	GB	٠.	-	-	-	٠.		-	-	-
2004	GB	-	-	-	-	-	-	-	-	-
2005	STL	13	1	0.0	0.0	1	1	0	0	4
2006	DNP	-	-	-	-	-	-	-	-	-
2007	OAK	13	0	0.0	0.0	0	0	0	0	2
2008	OAK	15	7	0.0	0.0	1	0	3	68	12
2009	OAK	15	15	0.0	0.0	0	0	3	20	18
NFL TOTALS		56	23	0.0	0.0	2	1	6	88	36

CAREER SINGLE GAME HIGHS

Interceptions: 1, six times, last (11/15/09) vs. KC

Return Yards: 44 (11/30/08) vs. KC **Tackles:** 9, twice, last (11/16/08) @ MIA

Passes Defensed: 3, three times, last (12/13/09) vs. WAS

GOT YOU COVERED

Over the last three seasons, Chris Johnson has led the Raiders in passes defensed.

PLAY	PD	
1)	Chris Johnson	32
2)	Michael Huff	30
3)	Thomas Howard	22
4)	Nnamdi Asomugha	20
5)	Stanford Routt	19



WILLIAM JOSEPH

94 DT

BORN: 9/3/79 6-5 310 RAIDERS: 3 NFL: 7

COLLEGE: MIAMI

NY Giants, 2003-07.

Signed by Raiders as a free agent in March, 2008.

PRO: Veteran defensive lineman and former first round draft pick has played both tackle and end...Has played in 69 league games with 17 starts in six seasons...Recorded 88 tackles (60 solo), seven sacks, two forced fumbles and seven passes defensed...**2009:** In training camp with Raiders, but released prior to the regular season...Re-signed by Raiders on 11/9...Played in six games at DT...Totaled eight tackles (five)...Inactive for two games...(11/15) vs. KC: Saw first action of the season...Assisted on a tackle...(12/6) @ PIT: Assisted on one tackle...(12/20) @

DEN: Recorded one solo tackle...(12/27) @ CLE: Posted a solo tackle and assisted on another stop...(1/3/10) vs. BAL: Registered a season-high three solo tackles...2008; Saw action in eight games, contributing at DT and on special teams...Spent training camp with the Raiders and was released before the regular season...Signed to the active roster on 11/5...Collected eight tackles and added a quarterback hurry...(11/9) vs. CAR: Made Raiders debut on special teams...(11/16) @ MIA: Saw time at DT and on special teams...(11/23) @ DEN: Assisted on one tackle...(11/30) vs. KC: Recorded a solo tackle...(12/4) @ SD: Contributed one solo stop...(12/14) vs. NE: Assisted on a season-high three tackles...(12/21) vs. HOU: Had one solo tackle...(12/28) @ TB: Registered a quarterback hurry...Assisted on a special teams tackle...2007: Member of the Giants Super Bowl XLII Championship team, but didn't play during the regular season...Placed on Injured Reserve following Week One...2006: Played in all 16 games with three starts at defensive end...Finished the season with 21 tackles (13), two sacks, two passes defensed and one forced fumble...(10/23) @ DAL: Notched his first sack of the season...(11/12) vs. CHI: Started at left end and had four tackles (one)...(12/10) @ CAR: Recorded one sack and forced a fumble...2005: Started 10 games...Finished the season with 19 tackles (14), two sacks, three passes defensed and one fumble recovery...(9/11) vs. AZ: Had three tackles (two), one sack and one pass defensed...Broke up a pass in the first guarter and sacked Cardinals QB for a 9-yard loss...(11/13) vs. MIN: Logged four tackles...Played a key role in limiting the Vikings to 12 yards rushing...Postseason: (1/8/06) vs. CAR: Recorded five tackles (three) in the NFC Wild Card Game...2004: Played in 15 games with four starts...Finished the season with 25 tackles (20), two sacks and two passes defensed...(10/3) @ GB: Had one solo tackle and a pass defensed...(10/24) vs. DET: Made his first career start at right defensive tackle...Finished with two tackles...(12/26) @ CIN: Started at right defensive tackle and finished with four solo tackles...2003: Played in 14 games as a rookie, primarily as a reserve DT...Finished the season with six tackles, one sack and one forced fumble...(9/7) vs. STL: Recorded one tackle, one sack and a forced fumble...Made an immediate impact in his NFL debut by sacking the Rams QB in the end zone and forcing a fumble that was recovered by the Giants for their first touchdown of the season...Selected by the Giants in the first round (25th overall) of the 2003 NFL Draft.

COLLEGE: Started all 47 games, including bowl games, in four seasons at Miami, where he was credited with 199 tackles (87 solo), 19.5 sacks, 46 tackles for a loss and 75 quarterback pressures...All-Big East Conference first team selection as a senior in 2002...Started every game at left defensive tackle, recording 51 tackles (21) with five sacks for minus-35 yards...Led the team with 29 quarterback pressures and 15 stops for losses of 60 yards...Also deflected five passes... As a junior in 2001, earned third team All-American recognition by the Associated Press...Second team All-Big East Conference selection by the conference's head coaches...Led the team in sacks (10 for 69 yards) and tackles for a loss (19 for 85 yards)...His 10 sacks tied for 10th on the Miami single season sacks list with Kevin Patrick (1993)...Ranked fourth on the team in tackles with 59 (34) and caused four fumbles...Posted sacks in six games, including the last four straight...Had 17 quarterback pressures...Liberal Arts major.

PERSONAL: Named All-Southeast by National Recruiting Advisor, adding Florida SuperPrep Top 50, Florida Times-Union Super 75, St. Petersburg Times honorable mention, Florida Class 6A All-State second team and first team All-Dade County honors at Edison (Miami) High School...Also played at defensive tackle...As a defensive end, he recorded 109 tackles, 17 sacks, 12 stops for losses, six fumbles caused and four fumbles recovered as a senior...Totaled 90 tackles and 11 sacks as a junior...Began his high school career as an offensive lineman...Brother, Carlos, was a teammate and the starting left offensive tackle for the Hurricanes.

				0.4.01/0				
YEAR	TEAM	GP	GS	SACKS	YARDS	FF	FR	
2003	NYG	14	0	1.0	6.0	1	0	
2004	NYG	15	4	2.0	12.0	0	0	
2005	NYG	10	10	2.0	14.0	0	1	
2006	NYG	16	3	2.0	9.0	1	0	
2007	NYG	0	0	0.0	0.0	0	0	
2008	OAK	8	0	0.0	0.0	0	0	
2009	OAK	6	0	0.0	0.0	0	0	
NFL T	OTALS	69	17	7.0	41.0	2	1	

CAREER SINGLE GAME HIGHS

Tackles: 5 (10/16/05) @ DAL

Sacks: 1, seven times, last (12/10/06) @ CAR

Passes Defensed: 1, seven times, last (12/24/06) vs. NO

Forced Fumbles: 1, twice, last (12/10/06) @ CAR

Fumble Recoveries: 1 (9/19/05) @ NO

(all with New York Giants)



TOMMY KELLY

93 DT

BORN: 12/27/80 6-6 300 RAIDERS: 7 NFL: 7 COLLEGE: MISSISSIPPI STATE

Signed by Raiders as a free agent in May, 2004.

PRO: Productive, dependable defensive lineman has seen action in 81 games with 69 starts in six seasons...Led the team in sacks as a rookie...Career totals include 18.5 sacks for losses of 141 yards, seven forced fumbles, one fumble recovery and eight passes defensed...2009: Started all 16 games for the second straight season and third time in his career...Totaled 55 tackles (37 solo), one sack, six tackles for a loss, four quarterback hurries and two passes defensed...(9/14) vs. SD: Made one solo tackle and registered a quarterback hurry...(9/20) @ KC: Had four total tackles (three)...(9/27) vs. DEN: Totaled three tackles (one)...(10/4) @ HOU: Set a career high with 13 total tackles (nine)...(10/11) @ NYG: Had one solo tackle and assisted on five stops...(10/18) vs. PHI: Had three solo tackles, including one for a loss...(10/25) vs. NYJ: Posted five total tackles (three)...(11/1) @ SD: Recorded four solo tackles...(11/15) vs. KC: Recorded a sack, dropping QB for an 8-yard loss...Totaled three tackles...(11/22) vs. CIN: Registered two solo tackles...(11/26) @ DAL: Notched two tackles (one)...(12/6) @ PIT: Had three total tackles, including one for a loss...(12/13) vs. WAS: Had one solo tackle and assisted on another stop...(12/20) @ DEN: Had a solo tackle for a loss...(12/27) @ CLE: Posted one tackle for a loss...(1/3/10) vs. BAL: Recorded two tackles...2008: One of six Raiders to start all 16 games...Ranked third on the team with 4.5 sacks for losses totaling 26 yards...Accumulated 55 tackles (31)...Added eight guarterback hurries...(9/8) vs. DEN: Had three solo tackles and an assist...(9/14) @ KC: Had one solo tackle and an assist...(9/21) @ BUF: Recorded three tackles...(9/28) vs. SD: Racked up three tackles...(10/12) @ NO: Tallied four total tackles...Credited with one quarterback hurry...(10/19) vs. NYJ: Recorded his first sack of the season, tackling QB for an 8-yard loss... Notched four tackles...(10/26) @ BAL: Tallied four total tackles...(11/2) vs. ATL: Racked up four solo tackles and three assists...(11/9) vs. CAR: Sacked QB for a 7-yard loss...Tallied four tackles...(11/16) @ MIA: Credited with 1.5 sacks for losses totaling five yards...Made five solo tackles and an assist...Had two quarterback hurries...(11/23) @ DEN: Started at DT...(11/30) vs. KC: Collected four total tackles and a sack for a 6-yard loss...Credited with one quarterback hurry...(12/4) @ SD: Had two solo tackles and an assist...(12/14) vs. NE: Assisted on two tackles...(12/21) vs. HOU: Made three solo tackles...(12/28) @ TB: Had two solo tackles and an assist...2007: Played in seven games, starting six before suffering season ending injury...Recorded one sack and one pass defensed...Missed the final nine games of the season after being placed on Injured Reserve with a right knee injury...(9/9) vs. DET: Made two solo tackles...(9/16) @ DEN: Recorded six solo tackles and an assist...(9/23) vs. CLE: Had four solo tackles and a pass deflection...Blocked game-winning field goal attempt as time expired to preserve Oakland's first win...(9/30) @ MIA: Recorded three solo tackles and one sack...(10/14) @ SD: Recorded two solo tackles...(10/21) vs. KC: Saw time on the defensive line...Recorded six solo tackles and an assist...(10/28) @ TEN: Had four solo tackles and an assist...(11/4) vs. HOU: Placed on Injured Reserve for the remainder of the season...2006: Started all 16 games at both DT and DE, logged 3.5 sacks, forced

one fumble and defensed three passes...(9/11) vs. SD: Recorded three tackles...(9/17) @ BAL: Recorded one tackle...(10/1) vs. CLE: Recorded one tackle...(10/8) @ SF: Registered four tackles...(10/15) @ DEN: Started at defensive tackle, led team with seven tackles and defensed one pass...(10/22) vs. AZ: Tallied three tackles...(10/29) vs. PIT: Collected six tackles and two sacks...(11/6) @ SEA: Recorded 10 tackles...(11/12) vs. DEN: Logged two tackles...(11/19) @ KC: Collected three tackles...(11/26) @ SD: Recorded four tackles and a half-sack...(12/3) vs. HOU: Recorded seven tackles, one sack and defensed one pass...(12/10) @ CIN: Registered six tackles...(12/17) vs. STL: Tallied four tackles...(12/23) vs. KC: Recorded three tackles...(12/31) @ NYJ: Recorded four tackles...2005: Played in all 16 games with 12 starts, eight at DE and four at DT...Recorded 46 tackles, including 36 solo stops, along with 4.5 sacks for 39 yards in losses, three forced fumbles and a pass defensed...Tied a club single game record with a career-high three sacks in Week 9 @ KC (11/6)...Began the season playing primarily at end and moving inside on passing downs, but saw increased time at DT late in the year...Also saw action on special teams...(9/8) @ NE: Recorded one solo tackle...(9/18) vs. KC: Registered three solo tackles...(9/25) @ PHI: Played at DE and recorded one solo tackle...(10/2) vs. DAL: Contributed four solo tackles...(10/16) vs. SD: Tallied three solo tackles...(10/30) @ TEN: Lined up at DE and DT, registering three tackles (one)...(11/6) @ KC: Registered three solo tackles and a pair of forced fumbles...All three tackles were quarterback sacks, a career high...Knocked the ball out of QB's hand on Kansas City's opening possession, setting up a field goal...Caused another fumble in the third quarter when he again got to QB...Third sack came on Kansas City's final drive when he dropped QB for a 7-yard loss...(11/13) vs. DEN: Made one tackle...(11/20) @ WAS: Recorded two solo tackles and an assist...Had one forced fumble in the first quarter that set up the Raiders first score...(11/27) vs. MIA: Recorded two solo tackles and two assists...Also assisted on a sack for a 2-yard loss...(12/4) @ SD: Contributed three solo tackles...(12/11) @ NYJ: Registered four solo tackles and an assist...(12/18) vs. CLE: Started at DT and recorded a pair of tackles...(12/24) @ DEN: Recorded a season-high seven tackles (four)...(12/31) vs. NYG: Registered one tackle and an assist...Sacked NY QB for a 9-yard loss...Also had one pass defensed...2004: Played in 10 games, starting three at DT...Led team with four sacks for 35 yards in losses...Three of his sacks came in the first three games of his career...Also batted down two passes, forced three fumbles and recovered another... Inactive for the first six games of the season...(10/24) vs. NO: Made his professional debut at DT and made two tackles and a 2-yard sack...(10/31) @ SD: Made two tackles and had an 8yard sack...(11/7) @ CAR: Made three tackles...Recorded his third sack in as many games, dropping Carolina QB for a 15-yard loss and forcing a fumble...(11/21) vs. SD: Made first career start at DE...Recorded three tackles, one pass defensed and forced a fumble...Also played on special teams...(11/28) @ DEN: Recorded two tackles and one pass defensed... Also played on special teams...(12/12) @ ATL: Made three tackles...Also played on special teams...(12/19) vs. TEN: Made two tackles...Recorded his fourth sack of the season, dropping Tennessee QB for a 10-yard loss and forcing a fumble on the play...(12/25) @ KC: Made four tackles...(1/2/05) vs. JAX: Recorded his first career fumble recovery...Signed by the Raiders as an undrafted rookie free agent.

COLLEGE: Played in 22 games for Mississippi State, earning 16 starts along the defensive line following his transfer from junior college...Made 82 tackles while at MSU, including 15 for a loss (minus-37 yards), two of which were sacks (minus-12 yards)...As a senior, made move from DT to DE...Started nine of the 11 games in which he played during his junior campaign...Had 32 tackles, including seven for a loss (minus-19 yards), one of which was a sack (minus-7 yards)...Credited with one forced fumble...Made one tackle at Memphis in the Bulldogs 29-17 victory at the Liberty Bowl...Had five tackles, including one for a loss (minus-4 yards) in State's game vs. Kentucky...Played in all 11 games, starting seven, as a sophomore...Totaled 50 tackles on the year, including eight for a loss (minus-18 yards), one of which was a sack...Played one year at Hinds (Miss.) Community College...Interdisciplinary Studies major.

PERSONAL: Played just one year of football at Provine (Jackson, Miss.) High School...Two-way standout, playing both TE and DE...Selected to play in the Mississippi/Alabama High School All-Star Game following his senior season...During his only full season playing high school football, made 102 total tackles, including 11 sacks.

YEAR	TEAM	GP	GS	SACKS	YDS	FF	FR	PD
2004	OAK	10	3	4.0	35.0	3	1	1
2005	OAK	16	12	4.5	39.0	3	0	1
2006	OAK	16	16	3.5	24.0	1	0	3
2007	OAK	7	6	1.0	8.0	0	0	1
2008	OAK	16	16	4.5	26.0	0	0	0
2009	OAK	16	16	1.0	8.0	0	0	2
NFL TO	OTALS	81	69	18.5	140.0	7	1	8

CAREER SINGLE GAME HIGHS

Tackles: 13 (10/4/09) @ HOU **Sacks:** 3 (11/6/05) @ KC

Forced Fumbles: 2 (11/6/05) @ KC Fumble Recoveries: 1 (1/2/05) vs. JAX

Passes Defensed: 1, eight times, last (11/15/09) vs. KC



LUKE LAWTON

44 FB

BORN: 8/26/80 6-0 240
RAIDERS: 3 NFL: 5
COLLEGE: McNEESE STATE

NY Jets, 2005; Indianapolis, 2007.

Signed by Raiders as a free agent in August, 2008.

PRO: Veteran fullback has contributed on offense and special teams...Has seen action in 29 games with 10 starts in two seasons with the Raiders...Posted 11 special teams tackles in four seasons...2009: Played in 13 games with three starts...Had seven receptions for 31 yards and returned one kickoff for 17 yards...(10/11) @ NYG: Started at FB...Made first reception of the season for career-long 14-yard gain...(10/25) vs. NYJ: Returned one kickoff for 14 yards...(11/1) @ SD: Had one reception for one yard...Added a tackle on special teams...(11/22) vs. CIN: Started at FB...Matched a career high with three receptions for 14 yards...(11/26) @ DAL: Had one reception for one yard...(12/6) @ PIT: Started at FB...(12/20) @ DEN: Had a reception for one yard and recorded a tackle on special teams...2008: Appeared in all 16 games, making seven starts...Caught six passes for 30 yards...Returned a pair of kickoffs for 29 yards...Also contributed four tackles on special teams...(9/8) vs. DEN: Made Raiders debut on special teams...(9/14) @ KC: Made one tackle on special teams...(10/26) @ BAL: Recorded a team-high three special teams tackles...(11/2) vs. ATL: Made first career start at FB...(11/9) vs. CAR: Recorded two receptions for 16 yards...(11/16) @ MIA: Hauled in one reception...(11/23) @ DEN: Started at FB...(11/30) vs. KC: Started at FB...(12/4) @ SD: Started at FB...(12/14) vs. NE: Had one reception for three yards...(12/21) vs. HOU: Caught two passes for 13 yards...Returned a kickoff for 14 yards...2007: Appeared in 11 games for the Indianapolis Colts at FB and on special teams...Waived mid-season and was not with team from games 7-11...Rushed for 13 yards on five attempts...Had four receptions for 29 yards and a touchdown...Returned five kickoffs for 95 yards (19.0 avg.)...(9/6) vs. NO: Returned one kickoff for 22 yards...(9/23) @ HOU: Fielded one kickoff for 22 yards...(9/30) vs. DEN: Had four carries for 13 yards on the ground...(10/7) vs. TB: Had one rushing attempt...(12/2) vs. JAX: Returned to the Colts after being waived and re-signed...Scored his first career touchdown on a 1-yard shovel pass from QB Peyton Manning...Also returned a kickoff 18 yards...(12/9) @ BAL: Had a kickoff return for 20 yards...(12/23) vs. HOU: Returned a kickoff 13 yards...(12/30) vs. TEN: Had three receptions for a career-high 28 yards...Postseason: (1/13/08) vs. SD: Saw action on special teams in the AFC Divisional Playoff Game... Assisted on one tackle... 2006: Spent

majority of season on Colts practice squad...**2005:** Saw action in four games with the New York Jets...Made two tackles on special teams...(11/20) @ DEN: Made NFL debut...(12/4) @ NE: Fielded a kickoff...**2004:** In training camp with Buffalo...Signed to New York Jets practice squad on 10/15...Signed by the Bills as an undrafted rookie free agent.

COLLEGE: A three-year starter at McNeese State...Carried 246 times for 1,114 yards and 22 touchdowns...Added 569 receiving yards and nine touchdowns on 70 receptions...His 22 rushing touchdowns rank seventh on the school's all-time list, while his nine touchdown receptions rank eighth...All-American first team selection at FB by the NFL Draft Report as a senior...Named first team All-Southland Conference...Marketing major.

PERSONAL: Attended St. Thomas More (New Iberia, La.) High School...Earned all-district and all-parish honors in football and baseball.

			RECEIVING							RUSHING					
YEAR	TEAM	GP	GS	NO	YDS	AVG	LG	TD	ATT	YDS	AVG	LG	TD		
2005	NYJ	4	0	0	0	0.0	0	0	0	0	0.0	0	0		
2006	DNP	-	-	-	-	-	-	-	-	-	-	-	-		
2007	IND	11	0	4	29	7.3	11	1	5	13	2.6	4	0		
2008	OAK	16	7	6	30	5.0	12	0	0	0	0.0	0	0		
2009	OAK	13	3	7	31	4.4	14	0	0	0	0.0	0	0		
NFL TO	TALS	44	10	17	90	5.3	14	1	5	13	2.6	4	0		
					KICKO	FF RE	TURN	S							
	١		TEAM		NO	YDS	A	AVG	LG	TD					
		2005	NYJ		1	0		0.0	0	0					
		2006	DNP		-	-		-	-	-					
		2007	IND		5	95		19.0	22	0					
		2008	OAK		2	29		14.5	15	0					
		2009	OAK		1	17		17.0	17	0					
NFL TOTALS					9	141	1	15.7	22	0					

CAREER SINGLE GAME HIGHS

Receptions: 3, twice, last (11/22/09) vs. CIN**
Receiving Yards: 28 (12/30/07) vs. TEN*
Receiving Touchdowns: 1 (12/2/07) vs. JAX*
Longest Reception: 14 (10/11/09) @ NYG**
Rushing Attempts: 4 (9/30/07) vs. DEN*
Rushing Yards: 13 (9/30/07) vs. DEN*
Longest Rush: 4 (9/30/07) vs. DEN*

* — with Indianapolis ** — with Oakland



SHANE LECHLER

BORN: 8/7/76 6-2 225 RAIDERS: 11 NFL: 11

COLLEGE: TEXAS A&M

Raiders 5th round pick in 2000.

PRO: Premier punter has set league and franchise records since debuting in 2000...Five-time Pro Bowler (2001, 2004, 2007, 2008 and 2009)...Named an All-Pro in 2000, 2003, 2004, 2008 and 2009...Holds NFL record for best average per punt in a career (47.3), topping the legend-

104 OAKLAND RAIDERS

ary Sammy Baugh (45.1)...Holds the five best single-season punting averages in Raiders history, including a career-best 51.1 in 2009...Also set a Raider record for most punting yards in a season with 4,909 last year...Has punted 778 times for 36,811 yards in his 10-year career...Total punting vards is the second-highest total in Raiders history, behind Ray Guy (44,493)...Had at least one punt of 50 yards or more in 33 consecutive games from Week 13 of 2003 through Week 14 of 2005, the longest such streak by any player since the AFL/NFL Merger in 1970... Two-time AFC Special Teams Player of the Week...Has played in 158 regular season games and seven postseason contests, including Super Bowl XXXVII...2009; Named to third straight Pro Bowl, fifth overall, after leading the NFL in punting average (51.1) and net punting average (43.9)...Recipient of the PFW/PFWA Golden Toe Award, presented to the NFL's top punter or kicker...Tied a career high with 96 punts for a career-best 4,909 yards...Had 30 punts land inside the 20-yard line...Registered a punt of 50 or more yards in all 16 games...Posted 12 punts of 60 or more yards...(9/14) vs. SD: Punted four times for 195 yards...Placed two punts inside the 20...(9/20) @ KC: Had seven punts for 398 yards including a season-long punt of 70 yards...Had one punt inside the 20...(9/27) vs. DEN: Punted four times for 190 yards (47.3) with a long punt of 53 yards...(10/4) @ HOU: Had eight punts for 427 yards (53.4) including three inside the 20...Had a long punt of 67 yards...(10/11) @ NYG: Punted seven times for 361 yards...Had three punts land inside the 20...(10/18) vs. PHI: Punted seven times for 358 yards (51.1)...Had two punts land inside the 20...(10/25) vs. NYJ: Punted five times for 256 yards (53.0)...Placed two punts inside the 20 and had a long punt of 61 yards...(11/1) @ SD: Had four punts for 213 yards (53.3)...Had a long punt of 69 yards...(11/15) vs. KC: Tied a career high with 11 punts for 531 yards (48.3)...Also tied a career high with five punts inside the 20yard line...(11/22) vs. CIN: Punted four times for 202 yards (50.5)...Had one touchback and one punt inside the 20...(11/26) @ DAL: Punted nine times for 493 yards...Set a season high with a 54.8 punting average...Had a long punt of 69 yards...Placed four punts inside the 20...(12/6) @ PIT: Had six punts for 281 yards with a long punt of 58 yards...(12/13) vs. WAS: Punted six times for 297 yards (49.5) with a long punt of 68 yards...(12/20) @ DEN: Had four punts for 215 yards (53.8)...Long punt went for 65 yards...(12/27) @ CLE: Punted five times for 221 yards...Had two punts inside the 20...(1/3/10) vs. BAL: Had five punts for 262 yards (52.4)...2008: Named to his fourth Pro Bowl after leading the NFL in net punting average (41.2) and ranking second in the league in punting (48.8)...Punted 90 times for 4,391 yards...Had a career-high 33 punts land inside the 20-yard line...Registered a punt of 50 or more yards in all 16 games...Posted 14 punts of 60 or more yards...(9/8) vs. DEN: Punted five times for 255 yards (51.0)...Had two touchbacks and one punt inside the 20...(9/14) @ KC: Punted four times for 179 yards (44.8)...Booted a 67-yard punt in the second quarter...(9/21) @ BUF: Punted six times for 305 yards (50.8)...Had a long punt of 57 yards...Added one touchback and four punts inside the 20...(9/28) vs. SD: Had six punts for 302 yards (50.2)...Placed two punts inside the 20...Registered a season-long 70-yard punt...(10/12) @ NO: Punted four times for 199 yards (49.8)...Had a long punt of 65 yards...(10/19) vs. NYJ: Had seven punts for 303 yards (43.3) with a long of 60 yards...Had one touchback and tied a career high with five punts landing inside the 20...(10/26) @ BAL: Punted five times for 249 yards (49.8)...(11/2) vs. ATL: Had six punts for 301 yards...Boomed four punts for 50 yards or longer with a long punt of 64 yards...(11/9) vs. CAR: Set career highs with 11 punts for 556 yards...Eclipsed his previous career high of 10 punts set during his rookie season against San Diego...Averaged 50.5 yards per punt with a long of 63 yards...(11/16) @ MIA: Punted six times for 316 yards...Landed four punts inside the 20-yard line...Averaged 52.7 yards per punt with a long of 58 yards...(11/23) @ DEN: Had three punts for 176 yards (season-best 58.7) with a long of 59 yards...(11/30) vs. KC: Punted four times for 173 yards...Had one punt inside the 20...Had a long punt of 57 yards...(12/4) @ SD: Had seven punts for 328 yards (46.9) with a long of 59 yards...Had three punts inside the 20-yard line...(12/14) vs. NE: Punted six times for 269 yards (43.5) with a long of 66...(12/21) vs. HOU: Had four punts for 194 yards (48.5) with a long of 58...(12/28) @ TB: Punted six times for 286 yards (47.7)...Had a 69-yard punt, marking his second-longest of the season...2007: Earned his third Pro Bowl bid by leading the NFL in both punt average (49.1) and net punt average (41.1)...Registered a punt of 49 yards or more in all 16 regular season games...Punted for a then-career single-game high 461 yards (10/21) vs. KC...Had just seven touchbacks, the fewest in his career...(9/9) vs. DET: Punted three times for 149 vards...Punted 52 yards to pin Detroit at their own 1-yard line in the first guarter...(9/16) @ DEN: Punted four times for 194 yards...Twice pinned the Broncos inside their own 10-yard line, one of which led to a Raiders sack in the end zone for a safety...(9/23) vs. CLE: Punted three times for 165 yards...Had a 69-yard punt in the first quarter...Downed the Browns inside their own 10-yard line with just over one minute remaining in the game...(9/30) @ MIA: Punted three times for 133 yards...Did not allow a single punt return and downed one punt inside the 20...(10/14) @ SD: Punted four times for 172 yards, including a 62-varder...(10/21) vs. KC: Punted nine times for 461 yards...Six of his punts were 50 yards or longer — including a 66-yarder...Downed three punts inside the 20...(10/28) @ TEN: Punted six times for 311 yards...Downed one punt inside the 20...Booted a 70-vard punt into the end zone for a touchback...(11/4) vs. HOU: Punted two times for 126 yards...Netted 60 yards on a first guarter punt to pin Houston inside their own 20...(11/11) vs. CHI: Punted nine times for 433 yards...Pinned the Bears inside their own 20 four times...Held Bears top returner to a 2.3-yard return average...Made one special teams tackle...(11/18) @ MIN: Punted five times for 239 yards...Landed two punts inside the Vikings 20-yard line...(11/25) @ KC: Punted four times for 169 yards...(12/2) vs. DEN: Had one punt for 63 yards...(12/9) @ GB: Punted five times for 225 yards...(12/16) vs. IND: Punted five times for 248 yards...(12/23) @ JAX: Punted six times for 297 yards...Downed three punts inside the 20...(12/30) vs. SD: Punted four times for 200 yards...2006: Played in 16 games and punted 77 times for 3,660 yards, setting a club record for average (47.5)...(9/11) vs. SD: Punted nine times (46.7) with a long of 58, one touchback and four inside the 20...(9/17) @ BAL: Had four punts (53.5) with a long of 61, two touchbacks and one inside the 20...(10/1) vs. CLE: Recorded six punts (48.7) with a long of 58 and three inside the 20...(10/8) @ SF: Punted once for 65 yards...(10/15) @ DEN: Averaged 55 yards on four punts with a long of 67 and one touchback...(10/22) vs. AZ: Had three punts (45.0) with a long of 57...(10/29) vs. PIT: Punted seven times (48.1) with a long of 53, one touchback and three inside the 20...(11/6) @ SEA: Boomed a punt 61 yards, had three touchbacks and two inside the 20... Punted 10 times (45.0) average...(11/12) vs. DEN: Punted seven times (44.5) with a long of 57, two touchbacks and three inside the 20...(11/19) @ KC: Recorded three punts (44.8) with a long of 51, one touchback and one inside the 20...(11/26) @ SD: Had six punts (46.0) with a long of 59 and one touchback...(12/3) vs. HOU: Punted four times (56.8) with a long of 63 and two touchbacks...(12/10) @ CIN: Recorded two punts (51.0) and a long of 56...(12/17) vs. STL: Punted four times (42.8)...Had a long of 52 yards and two punts inside the 20...(12/23) vs. KC: Had two punts (39.5) with a long of 45...(12/31) @ NYJ: Punted three times (45.7) with a long of 59...2005: Played in all 16 games and punted 82 times for 3,744 yards (45.7)...Extended his streak of consecutive games with a punt of 50 yards or more to 33, surpassing Rick Tuten's mark of 30 straight games from 1993-95 with Seattle as the longest streak since the 1970 AFL/NFL Merger...Launched 34 punts of 50 vards or more and had two travel at least 60...Had his best season in terms of placement, downing a career-high 26 punts inside the opponent's 20-yard line...45.7 yards per attempt average was the second-highest in the NFL, just 0.003 yards per punt shy of the league lead...Also rushed one time for two yards...(9/8) @ NE: Punted eight times (44.5), including two of more than 50 yards...Had three punts downed inside the New England 20-yard line...(9/18) vs. KC: Punted four times for 204 yards...Recorded an AFC-leading average of 51.0 yards...Had one punt downed inside the Kansas City 20-yard line...Boomed three punts of more than 50 yards with a long of 56...(9/25) @ PHI: Punted six times for 248 yards, putting one inside the Eagles 20-yard line...Recorded a pair of 50-yard punts...(10/2) vs. DAL: Punted four times for 181 yards (45.3), including a 59-yarder...Also put at least one punt inside the opponent's 20-yard line for the fourth consecutive game...(10/16) vs. SD: Averaged 47.0 yards on six punts, totaling 282 yards...Placed three punts inside San Diego's 20-yard line...First punt of the game sailed 55 yards for a game-long kick, giving Raiders time to sprint down the field and tackle San Diego's returner and force a fumble as the ball arrived...(10/23) vs. BUF: Punted three times for 137 yards, including a game-long 54-yard kick...Averaged more than 45 yards per punt for the third consecutive game (45.7)...(10/30) @ TEN: Punted three times (52.0) with a long of 57 and downed one inside the Tennessee 20-yard line...(11/6) @ KC: Punted five times (47.0)...Extended his streak of games with a 50-plus yard punt to 29 with a 53-yarder in the first quarter...Helped limit Kansas City's return specialist to just 6.4 yards per return...(11/13) vs. DEN: Boomed a 59-yard kick in the third guarter...Punted five times for 233 yards (46.6) and put two inside the 20-yard line...(11/20) @ WAS: Totaled 209 yards on five punts (41.8)...Longest kick of the day came in the first guarter, sailing 50 yards...Placed three punts inside the 20-yard line...(11/27) vs. MIA: Punted six times for 205 yards (34.3)...Longest kick of the day sailed 56 yards...(12/4) @ SD: Tallied 150 yards over four punts (37.5)...Had a long of 52 yards...Placed one kick inside the 20-yard line...(12/11) @ NYJ: Kicked for 116 yards on three punts (38.7)...Placed two punts inside the 20-yard line...Longest kick of the day sailed 49 yards, snapping his streak of consecutive games with a 50-plus yard punt at 33...(12/18) vs. CLE: Punted six times for 296 yards (29.3), placing two kicks inside the 20-yard line...(12/24) @ DEN: Kicked for 295 vards on five punts (59.0)...Recorded longest kick of the season with a 64-yarder in the second quarter...(12/31) vs. NYG: Punted nine times for 421 yards, both season highs, averaging 46.8 yards per kick with a long of 57...Also placed a season-high four kicks inside the opponent's 20-yard line...2004: Named to the Pro Bowl for the second time after leading the NFL in punting for the second straight year (46.7)...Had a punt travel at least 50 yards in every game, booming 29 punts of 50 yards or longer...Had 10 punts of more than 60 yards...Downed 22 punts inside the opponent's 20-yard line...(9/12) @ PIT: Punted three times for 132 yards, including a 63-yarder, and had one kick downed inside the Pittsburgh 20-yard line...(9/19) vs. BUF: Punted five times (49.8) with a long of 62 yards...Had two punts downed inside the Buffalo 20-yard line...(9/26) vs. TB: Boomed a pair of 50-yard punts and had one punt downed at the Tampa Bay 7-yard line...(10/3) @ HOU: Punted three times (48.7)...(10/10) @ IND: Punted four times (55.5) including punts of 61 and 64 yards... Landed two punts inside the Colts 20-yard line...(10/17) vs. DEN: Punted seven times (47.6) and a long of 65, his fifth punt of the season of more than 60 yards...Landed one punt inside the Broncos 20-yard line...(10/24) vs. NO: Punted five times (39.0)...Landed two punts inside the New Orleans 20-yard line and had a long punt of 60 yards, his sixth of the season of at least 60 yards...(10/31) @ SD: Averaged 50.4 yards on five punts with a long of 59 and had one punt downed inside the San Diego 20-yard line...(11/7) @ CAR: Averaged a season-high 55.7 yards on three punts...Boomed his seventh punt of 60-plus yards with a season-long 67-yarder in the fourth guarter...Also launched a 56-yarder that landed at the Carolina 1-yard line before being downed at the three...(11/21) vs. SD: Punted six times (45.0) with a long of 57...(11/28) @ DEN: Punted six times (43.5) with a long of 57...Landed three of his six punts inside the Denver 20-yard line...(12/5) vs. KC: Punted three times (43.3)...Pinned the Kansas City offense on their own 12-yard line late in the game and boomed a 66-yarder in the third quarter, his eighth punt of more than 60 yards on the season...(12/12) @ ATL: Punted four times (49.3), including two of more than 50 yards...Boomed a 52-yarder in the second guarter and followed it up with a 67-yarder from the Raiders 19 to the Atlanta 14...The 67-yarder tied his season long...Landed two of his four punts inside the Atlanta 20-yard line, including one which was downed on the Falcons 10-yard line in the third guarter...(12/19) vs. TEN: Punted six times for 300 yards (50.0), with a long of 60...Boomed punts of 54, 55, 60 and 52 yards, marking the fifth game of the season in which he averaged at least 50 yards per kick...Had two punts downed inside the Tennessee 20-yard line, including pinning the Titans at their own 13-yard line with 25 seconds remaining in the game to set up a game-clinching safety...(12/25) @ KC: Punted five times (43.4) with a long of 58...Had two punts downed inside the Kansas City 20-yard line...(1/2/05) vs. JAX: Punted six times with an average of 39.7 yards per punt and a long of 50...Had one punt downed inside the 20-yard line and no touchbacks...50-yarder in the third guarter extended his streak of consecutive games with at least one punt of 50 yards or more to 21...In the Pro Bowl, punted twice for a 42.5-yard average, pinning both punts inside the NFC 20-yard line...2003: Had perhaps his best season as a professional...Posted career highs in attempts (96), punting yards (4,503-led NFL) and punts downed inside the 20-yard line (27)...Boomed eight punts of more than 60 yards and two of more than 70... Averaged more than 50 yards per punt in six games...Named to the Associated Press All-Pro team...46.9 yards per punt was the highest average in the NFL and his 73-yarder vs. San Diego on 9/28 was the NFL's longest punt of the season...96 punts tied Ray Guy (1981) for second highest total in Raider history behind Leo Araguz (98 in 1998)...(9/7) @ TEN: Punted seven times for 353 yards (50.4) with a long of 65...Placed two punts inside the 20...(9/14) vs. CIN: Punted six times for 325 yards (54.2) with two inside the 20 and a long of 61...(9/22) @ DEN: Punted eight times for 418 yards (52.3) with a long of 64 and two touchbacks...(9/28) vs. SD: Punted six times for 284 yards (46.5)...Had a career-long 73-yarder while placing two punts inside the 20...(10/5) @ CHI: Punted three times for 166 yards (55.3) with a long of 62...(10/12) @ CLE: Punted six times for 277 yards (46.2) with a long of 59 and placed two punts inside the 20...(11/2) @ DET: Punted four times for 205 vards (51.3) with a long of 59 yards and placed one inside the 20...(11/9) vs. NYJ: Punted four times for 178 yards with a long of 55...(11/16) vs. MIN: Punted four times for 154 yards (38.5) with a long of 49 and placed three punts inside the 20...(11/23) @ KC: Punted five times for 180

vards with a long of 42 and placed three inside the opponent's 20...(11/30) vs. DEN: Punted five times for 220 yards (44.0) and placed two inside the opponent's 20 with one touchback...(12/7) @ PIT: Punted nine times for 403 yards (44.8) with a long of 61...(12/14) vs. BAL: Punted nine times for 391 yards (43.4) with a long of 65...Placed two inside the 20...(12/22) vs. GB: Punted five times for 257 yards with a long of 57 to average 51.4 yards per attempt with three inside the 20 and one touchback...(12/28) @ SD: Had 424 yards on nine punts (47.1) with a long of 55...2002: Had another solid season, punting 53 times for 2,251 yards (42.5) while ranking fourth in the AFC and eighth in the NFL...Had a season-long punt of 70 yards while placing 18 punts inside the opponent's 20-yard line with 12 touchbacks...(9/8) vs. SEA: Inactive...(9/15) @ PIT: Inactive...(9/29) vs. TEN: Made regular season debut and punted three times for 134 yards (44.7) with a long of 57 yards...(10/6) @ BUF: Punted five times for 250 yards with a long of 70...Averaged 50 yards per punt with one inside the 20...(10/13) @ STL: Punted three times for 150 yards (50.0) for the second consecutive week...Placed one inside the 20 with a long of 56...(10/20) vs. SD: Punted four times for 181 yards, with a long of 51, to average 45.3 per attempt...(10/27) @ KC: Punted three times for 84 yards (28.0), with a long of 31, and placed one inside the 20...(11/3) vs. SF: Punted three times for 131 yards (43.7) with two inside the 20 and a long of 52 yards...(11/11) @ DEN: Punted twice for 95 yards (47.5) with a long of 55...(11/17) vs. NE: Punted three times for 113 yards with a long of 41 and placed all three inside the 20...(11/24) @ AZ: Punted five times for 211 yards with a long of 58...Averaged 42.2 yards per attempt with one inside the 20 and one touchback...(12/2) vs. NYJ: Punted four times for 150 yards with a long of 41...Placed two punts inside the 20 and had one touchback...(12/8) @ SD: Punted five times for 189 yards (37.8) with a long of 54...Placed one inside the 20 and had one touchback...Also made one tackle...(12/15) @ MIA: Punted five times for 243 yards (48.6) with a long of 61 and placed a season-high three inside the 20-yard line with one touchback...(12/22) vs. DEN: Punted six times for 244 yards (40.7) with a long of 51... Placed one inside the 20 and had three touchbacks...(12/28) vs. KC: Punted twice for 76 yards with a long of 49 and placed one inside the opponent's 20... Postseason: Played in all three playoff games...(1/12/03) vs. NYJ: Punted three times for 108 yards (36.0) with two placed inside the 20...(1/19/03) vs. TEN: Punted three times for 120 yards with a long of 46 and one punt inside the 20... Super Bowl XXXVII (1/26/03) vs. TB: Punted five times for 195 yards (39.0) with a long of 53 and two punts placed inside the 20...2001: Named to his first Pro Bowl following another spectacular season...Punted 73 times for 3,375 yards...46.2 average ranked first in the AFC and second in the NFL...Placed 23 of his 73 punts inside the 20-yard line...Tied for second in the AFC and third in the NFL on punts of more than 50 yards with 21...Finished first in the AFC and third in the NFL on punts of more than 60 yards with eight...(9/9) @ KC: Punted four times for 185 yards with two touchbacks and a season-high 65-yarder...(9/23) @ MIA: Punted a season-high seven times for 345 yards, another season high...(10/21) @ IND: Punted five times for 262 yards and a season-high 52.4 yards per attempt with a long of 59 yards...(10/28) @ PHI: Punted five times for 228 yards and placed four inside the Eagles 20-yard line...Also had a long of 59 yards...(11/18) vs. SD: Punted five times for 239 yards and placed two inside the 20-yard line to average 47.8 yards per attempt with a long of 63...(12/22) vs. TEN: Punted five times, putting four inside the opponent's 20 while averaging 45.4 yards per punt...Finished the season with a 45.0 average or better in 12 of 16 games, 47.0 yards or higher in four games and 52.4 in one contest...In the Pro Bowl, he punted four times for 243 yards to average 60.8 yards per attempt, the highest among players with four attempts (Darren Bennett, 55.5 in 1996)...Had a long punt of 73 yards, breaking the record of 64 yards (Tom Wittum, 1974 and Bennett, 1996)... Named to AP's All-Pro second team, Pro Football Weekly All-AFC Team, Football Digest All-Pro first team, College and Pro Football News Weekly All-Pro second team...Postseason: (1/12/02) vs. NYJ: Punted twice in the AFC Wild Card Game for 89 yards (44.5)...Had a long punt of 49 yards...(1/19/02) @ NE: Saw action in the AFC Divisional Playoff Game and tied Guy for the most punts in a Raider playoff game with nine for 352 yards...Had a long punt of 51 yards and placed one punt inside the 20-yard line...2000: Had a record-breaking rookie season by punting 65 times for 2,984 yards...Averaged 45.91 yards per punt for the second-best punting average by a rookie in NFL history (Frank Sinkwich with Detroit in 1943 averaged 45.92)...The 45.9 yards per punt ranked second in the NFL and was also a single season franchise record, breaking Guy's 45.3 per punt average (1973)...Finished first in the NFL in net average vards per punt (38.0)...Tied for second in the AFC and NFL with a 45.9 gross average per punt...Finished second in the NFL for the longest punt of the season, a 69-yarder...Tied for third in the AFC with 10

touchbacks...Tied for eighth in the AFC for inside-the-20 punts with 24...Recorded five punts of 60 yards or longer and 19 of 50 yards or longer...(9/3) vs. SD: Made NFL debut and amassed 10 punts for 424 yards with a season-high five being downed inside the opponent's 20-yard line and a long of 55 yards...(9/24) vs. CLE: Boomed six punts for 282 yards (47.0) and a seasonhigh 69-yard punt...(10/22) vs. SEA: Punted five times for 248 yards and tied a season high with a 69-yarder...(11/19) @ NO: Punted four times for 219 yards for a season-high 54.8-yard average and also placed two inside the 20-yard line to earn AFC Special Teams Player of the Week honors...(11/5) vs. KC: Filled the role of kicker, making eight kickoffs with two going into the end zone and one touchback...Connected on all seven PATs and missed one field goal attempt... Named AFC Special Teams Player of the Week for a second time after his performance (12/10) vs. NYJ, punting seven times for 311 yards and placing four inside the opponent's 20-yard line...Named to the 2000 AP All-Pro first team, Pro Football Weekly All-Rookie first team, College & Pro Football Newsweekly first team, The Sporting News All-Pro first team, Football News All-Rookie team, Football Digest second team and the USA Today All-Pro team... Postseason: (1/6/01) vs. MIA: Punted five times in the AFC Divisional Playoff Game for 234 yards (46.8) with a long of 54 yards and one inside the opponent's 20-yard line...(1/14/01) vs. BAL: Punted seven times in the AFC Championship Game for 315 yards (45.0)...Placed four punts inside the opponent's 20-yard line and had a long punt of 64 yards...Averaged 45.8 yards in the 2000 playoffs to rank first in team history with a minimum of 10 punts...Selected by the Raiders in the fifth round (142nd overall) of the 2000 Draft.

COLLEGE: Finished college career at Texas A&M with NCAA records in career punt average (44.7) and career games with a 40-yard-plus average (37)...Two-time All-American and a three-time All-Big 12 selection as a punter...Finished his career with 268 punts for 11,977 yards...Set school and Big 12 records for career punts, yardage, career gross and net average (40.6), career 40-yard and 50-yard (10) game averages and single season gross average (46.9, 1997)...Did not have a punt blocked and did not allow a punt return for a touchdown during his career...As a senior, earned first team All-America and All-Big 12 honors after averaging 46.5 yards on 60 punts...Posted 17 "coffin corner" kicks and nine fair catches...Posted nine 40yard-plus game averages and three 50-yard-plus game performances...Broke his own single game punt average record with a 57.2 performance against Texas Tech...Posted a 42.7 net punt average, which beat his own school record by over a yard...Gross average of 46.5 was No. 2 in school history behind his 46.9 effort in 1997...Also handled the kickoff duties and was the holder on placements before taking over the place kicker job for the final two games of the season...Connected on six of eight extra points and on his lone field goal attempt...In 1998, was first team All-Big 12 selection at punter for the second straight year after averaging 43.6 yards per boot and recording 21 "coffin corner" punts...Also named first team All-American... His net punt average was 39.2, while his 43.6 gross average was the No. 3 best single-season effort in A&M history behind his 1997 average of 47...Had single game averages more than 50 yards against Louisiana Tech and Southern Mississippi...Threw a touchdown pass on a fake field goal against Texas Tech...As sophomore, earned All-Big 12 honors and All-America mention after averaging 47.0 yards per punt...1997 average shattered the A&M record of 43.8 set by David Davis in 1992...His season net average was 41.3, which broke the school record of 40.1...Had three games with a 50-yard plus average...Booted 50-yard-plus punts in 10 of 12 contests...Earned Big 12 Special Teams Player of the Week honors after averaging 44.0 yards on six punts in the rain vs. Texas...In 1996 as redshirt freshman, earned Freshman All-America honors from The Sporting News after averaging an A&M freshman record 42.7 yards per boot on 72 punts...Average ranked No. 29 nationally and was the top average by a freshman...Set a single game school record by averaging 54.7 yards per punt against lowa State, including a pair of crucial 70-yarders...Had 50-yard plus punts in nine of 12 contests...Saw action at quarterback but did not throw a pass...History major.

PERSONAL: As starting quarterback, punter and place kicker, led East Bernard (Sealy, Texas) High School to a 12-2 record and the quarterfinals of the playoffs...Completed 87 of 101 (86.1 percent) passes for 1,640 yards and 11 touchdowns...Passed for nearly 5,000 yards and averaged 41.6 yards as a punter and had punts of 85 and 78 yards...Also lettered in baseball and basketball...Father played football while his mother played basketball at Baylor...Married, wife Erin was an All-American volleyball player at Texas A&M.

					P	UNTIN	G					
YEAR	TEAM	G	NO	YDS	AVG	RET	YDS	NET	TB	IN 20	LG	BK
2000	OAK	16	65	2,984	45.9	30	279	38.0	10	24	69	1
2001	OAK	16	73	3,375	46.2	34	502	35.6	12	23	65	1
2002	OAK	14	53	2,251	42.5	18	276	32.7	12	18	70	0
2003	OAK	16	96	4,503	46.9*	52	669	37.2	13	27	73	0
2004	OAK	16	73	3,409	46.7*	35	413	37.2	14	22	67	0
2005	OAK	16	82	3,744	45.7	39	460	37.9	9	26	64	0
2006	OAK	16	77	3,660	47.5	34	437	36.4	19	19	67	1
2007	OAK	16	73	3,585	49.1*	40	445	41.1*	7	25	70	0
2008	OAK	16	90	4,391	48.8	43	425	41.2*	13	33	70	0
2009	OAK	16	96	4,909	51.1*	63	459	43.9*	12	30	70	0
NFL TO	DTALS	158	778	36,811	47.3**	388	4,365	38.6	121	247	73	3
* — Le	d the NFL	- ** —	NFL F	Record								

	2	009 GAME-	BY-GAME S	TATISTICS			
			PUNTING				
OPPONENT	NO	YDS	AVG	TB	120	LG	BLK
9/14 vs. SD	4	195	48.8	1	2	55	0
9/20 @ KC	7	398	56.9	1	1	70	0
9/27 vs. DEN	4	190	47.5	0	1	53	0
10/4 @ HOU	8	427	53.4	0	3	67	0
10/11 @ NYG	7	361	51.6	0	3	59	0
10/18 vs. PHI	7	358	51.1	1	2	59	0
10/25 vs. NYJ	5	265	53.0	0	2	61	0
11/1 @ SD	4	213	53.3	1	0	69	0
11/15 vs. KC	11	531	48.3	0	5	57	0
11/22 vs. CIN	4	202	50.5	1	1	66	0
11/26 @ DAL	9	493	54.8	2	4	69	0
12/6 @ PIT	6	281	46.8	2	0	58	0
12/13 vs. WAS	6	297	49.5	2	1	68	0
12/20 @ DEN	4	215	53.8	0	1	65	0
12/27 @ CLE	5	221	44.2	0	2	53	0
1/3 vs. BAL	5	262	52.4	1	2	59	0
TOTAL	96	4,909	51.1	12	30	70	0

CAREER SINGLE GAME HIGHS

Punts: 11, twice, last (11/15/09) vs. KC **Punting Yards:** 556 (11/9/08) vs. CAR **Longest Punt:** 73 (9/28/03) vs. SD

Punts Inside 20-yard line: 5, three times, last (11/15/09) vs. KC

Punts Blocked: 1, three times, last (10/8/06) @ SF

SIMPLY THE BEST

Shane Lechler has established himself as the National Football League's all-time No. 1 punter (minimum of 250 punts).

	PLAYER, TEAM(S)	YEARS	AVG	
1)	Shane Lecher, OAK	2000-09	47.3	
2)	Donnie Jones, SEA/MIA/STL	2004-09	45.5	
3)	Jon Ryan, GB/SEA	2006-09	45.3	
4)	Sammy Baugh, WAS	1937-52	45.1	
5)	Matt McBriar, DAL	2004-09	45.0	



DANIEL LOPER

60 G/T

BORN: 1/15/82 6-6 320


RAIDERS: 1 NFL: 6
COLLEGE: TEXAS TECH

Tennessee, 2005-08; Detroit, 2009. Signed by Raiders as a free agent in May, 2010.

PRO: Experienced offensive lineman enters his sixth NFL season, first with the Raiders...Has played in 48 career games at both guard and tackle, making five career starts...2009: Saw action in eight games with five starts for Detroit...(9/13) vs. NO: Made first career regular season start at LG...(10/18) @ GB: Started at LG...(11/22) vs. CLE: Started at RG...Part of a unit that helped QB pass for 422 yards and one touchdown...(11/26) vs. GB: Made second straight start at RG...(1/3/10) vs. CHI: Started season finale at LG...2008: Played in all 16 games in final season with Tennessee...Saw action primarily on special teams...(10/19) @ KC: Saw action at LT as a reserve...(11/27) @ DET: Played at LT...(12/28) @ IND: Saw time at LT in a reserve role...Postseason: (1/10/09) vs. BAL: Saw action on special teams in AFC Divisional Playoff Game...2007: Played in all 16 games for the first time in his career...(12/6) @ KC: Played at RG in a reserve role...Helped Titans rush for 148 yards on 36 carries...(12/30) @ IND: Saw significant action at RG...Helped offense gain 356 total yards... Postseason: (1/6/08) @ SD: Made first career start at RG in AFC Wild Card Game...Blocked for a rushing attack that totaled 119 yards...2006: Played in eight games, primarily on special teams...Placed on Injured Reserve on 11/7...(9/10) vs. NYJ: Saw first NFL action in season opener...(9/24) @ MIA: Saw limited action at LG...(10/1) vs. DAL: Played in a reserve role at LG...2005: Inactive for 15 games as a rookie...(11/6) @ CLE: Suited up, but did not play... Selected by the Titans in the fifth round (150th overall) of the 2005 NFL Draft.

COLLEGE: Started 44 career games at Texas Tech...As a senior, earned second team All-Big 12 and ESPN.com All-Bowl Team honors...Blocked for QB Sonny Cumbie, who led the nation in passing...As a junior, earned second team All-Big 12 honors from the Associated Press and anchored the line for the nation's top passing attack...Named All-Big 12 honorable mention as a sophomore...Blocked for QB Kliff Kingsbury, who set NCAA records for single-season pass attempts (712) and completions (479)...Started five games as a redshirt freshman...Exercise and Sports Science major.

PERSONAL: Attended Episcopal (Houston, Texas) High School...All-conference tight end as a sophomore and senior...Pitched and played first base on the baseball team and played center on the basketball team...Uncle, Doug Cunningham, played wide receiver for the Minnesota Vikings.



DARREN McFADDEN

210

BORN: 8/27/87 6-2 210 RAIDERS: 3 NFL: 3

COLLEGE: ARKANSAS

Raiders 1st round pick in 2008.

PRO: Explosive, versatile running back was the fourth overall pick in the 2008 NFL Draft by the Raiders...Has played in 25 games with 12 starts in two seasons with the Silver and Black...Career totals include 217 carries for 856 yards and five touchdowns...**2009**: Saw

20 RB

action in 12 games with seven starts...Ranked third on the team with 357 rushing yards on 104 carries and one touchdown...Also ranked fourth on the team with 21 receptions for 245 yards...Inactive due to injury for four games from 10/11-11/1...(9/14) vs. SD: Started season opener at RB...Had a game-high 17 carries for 68 yards...Caught two passes for 25 vards...(9/20) @ KC: Scored game-winning touchdown on a 5-vard run with 1:07 remaining in regulation...Totaled 35 rushing yards on 12 carries...(9/27) vs. DEN: Had 12 rushes for 45 yards...Added two receptions...(10/4) @ HOU: Started at RB...Had one reception for five vards...(11/15) vs. KC: Returned to action after missing four games due to injury...Had four carries for 11 yards...(11/22) vs. CIN: Carried the ball six times for 25 yards...Also had three receptions for 10 yards...(11/26) @ DAL: Totaled 23 yards on six rushing attempts... Added a season-high four receptions for 43 yards...(12/6) @ PIT: Rushed nine times for 25 yards...(12/13) vs. WAS: Had three receptions for a career-high 84 yards, including a career-best 48-yard reception...Also had eight carries for 21 yards...(12/20) @ DEN: Set season highs with 12 carries for 74 yards...Had a season-long run of 28 yards...(12/27) @ CLE: Totaled 23 yards on seven carries...Caught four passes for 55 yards...(1/3/10) vs. BAL: Carried five times for nine yards...2008: Saw action in 13 games (five starts)...Inactive for three midseason games from 10/26-11/9...Second on the team with 499 rushing yards on 113 carries...Averaged 4.4 yards per rush...Led team with four rushing touchdowns... Also ranked second on the team with 29 receptions for 285 yards...Averaged 9.8 yards per catch...(9/8) vs. DEN: Started at RB in his NFL debut...Had nine carries for 46 yards...Also had one reception for 11 yards...(9/14) @ KC: Enjoyed a breakout game, rushing for 164 yards on 21 carries...Yardage total tied for 10th-highest in Raiders history...Scored first career touchdown on a 19-yard run in the third quarter... Also broke off a 50-yard run on a third quarter scoring drive...Added one catch for nine yards...Named FedEx Ground NFL Player of the Week...(9/21) @ BUF: Started at RB...Had 14 carries for 42 yards...Added a teamhigh three receptions for six yards...(9/28) vs. SD: Started at RB...Carried seven times for 20 yards...Caught two passes for 17 yards...(10/12) @ NO: Rushed for 30 yards on eight carries...(10/19) vs. NYJ: Had 39 yards rushing on eight carries...Added three catches for 50 yards...(11/16) @ MIA: Returned to action after being inactive for three weeks due to injury...Rushed three times for 13 yards...Caught two passes for one yard...(11/23) @ DEN: Had 10 carries for 38 yards...Had two 1-yard touchdown runs...Caught two passes for 14 yards...(11/30) vs. KC: Rushed for 13 yards on seven carries...Added three receptions for 50 yards...Had a gain of 20 yards on a lateral in the first quarter...(12/4) @ SD: Caught two passes for eight yards...(12/14) vs. NE: Ran the ball 12 times for 46 yards, including an 11-yard touchdown run in the fourth quarter...Added three receptions for a season-high 68 yards...Had a career-long 27-yard reception...(12/21) vs. HOU: Carried the ball 12 times for 46 yards...Added a team-high five receptions for 41 yards...(12/28) @ TB: Started at RB...Carried the ball once for a 2-yard gain...Had two receptions for 10 yards...Selected by the Raiders in the first round (fourth overall) of the 2008 NFL Draft.

COLLEGE: Two-time Heisman runner-up and two-time Doak Walker Award winner who shattered numerous school and Southeastern Conference records during his three seasons at Arkansas, establishing himself as one of the conference's elite all-time backs...In 38 games at Arkansas, carried 785 times for 4,590 yards (5.9 avg.) and 41 touchdowns...Caught 46 passes for 365 yards (7.9) and two scores, returned 38 kickoffs for 926 yards (24.4) and a touchdown...Completed 14 of 22 passes (63.6 percent) for 205 yards, seven touchdowns and one interception while recording five solo tackles with a fumble recovery...Totaled 268 points with 44 overall touchdowns and amassed 5,881 all-purpose yards (154.8 yards per game)...Ran for 100 or more yards in 22 games...By gaining 1,113 yards rushing in 2005, 1,647 in 2006 and a school-record 1,830 yards in 2007, joined Georgia's Herschel Walker (1980-82) as the only players in conference history to rush for more than 1,000 yards as a freshman, sophomore and junior...Ran for 41 touchdowns during his career, second in school history...Joined Walker (49, 1980-82), LSU's Kevin Faulk (46, 1995-98), Auburn's Carnell Williams (45, 2001-04), LSU's Dalton Hilliard (44, 1982-85), former Raider Bo Jackson of Auburn (43, 1982-85), Alabama's Shaun Alexander (41, 1996-99) and Charles Alexander of LSU (40, 1975-78) as the only players in SEC history to run for 40 or more touchdowns in a career...Became the first sophomore to win the Doak Walker Award and by winning in 2006 and 2007, joined Ricky Williams of Texas (1997-98) as the only player to win that

honor twice...The first player to twice finish second in the voting for the Heisman Trophy (2006-07)...McFadden (1,647 yards in 2006 and 1,830 in 2007) and Felix Jones (1,168 in 2006 and 1,162 in 2007) became the first teammates in SEC history to run for more than 1.000 vards in consecutive seasons and the third tandem to accomplish that feat in one campaign...Consensus All-American as a junior while again winning the Doak Walker Award and finishing second in the Heisman Trophy race...Gained more than 100 yards rushing 10 times, as he broke his own school record with 1,830 yards and 16 touchdowns on 325 rushes (5.6)...Had 21 catches for 164 yards (7.8) and a score, hit on 6 of 11 throws (54.5) for 123 yards and four touchdowns, scoring 102 points...Finished the season with 102 points scored and gained 2,310 all-purpose yards (177.69 ypg.) to set a conference mark and break his own school season record of 2,058 in 2006...His 355 all-purpose yards vs. South Carolina in 2007 set a school record, breaking his own previous mark of 315 yards vs. South Carolina in 2006...321 yards rushing vs. South Carolina in 2007 topped the old school record of 271 and tied the conference mark...His 325 runs in 2007 set the school's single-season record and his 4,590 yards rushing shattered the previous school all-time record of 3,570 yards and rank second in conference annals behind Walker (5,259 in 33 games, 1980-82)... His average of 120.8 yards per game rushing placed him third on the SEC's career record list behind Walker (159.4) and Florida's Emmitt Smith (126.7, 1987-89)...His 2007 total of 1,830 yards on the ground are surpassed only by Walker's 1,891 yards (1981) on the SEC singleseason list...His 16 touchdown runs in 2007 tied for third on the school's single-season list... His 14 rushing touchdowns in 2006 tied for seventh on the Arkansas annual record list...As a sophomore, his rushing yardage total of 1,647 on 284 attempts (5.8) was more than that of 54 of the 119 Division I-A teams (45.4 percent), while his 14 rushing touchdowns were better than 43 teams nationally (36.1 percent)...Consensus All-American, Doak Walker Award winner and finished second in Heisman Trophy voting...Had 11 receptions for 149 yards (13.5) and a score while completing 7 of 9 passes (77.8) for 69 yards and three touchdowns...Averaged 26.2 yards with a score on 10 kickoff returns and 147 all-purpose yards, scoring 98 points...Rushed for more than 100 yards eight times...Set school freshman rushing records with 1.113 yards and 11 scores on 176 carries (6.3) in 2005...Caught 14 passes for 52 yards. returned 12 kickoffs for 348 yards (29.0) and averaged 137.5 all-purpose yards per game... All-American honorable mention from Pro Football Weekly and earned first team freshman All-American accolades...Conference Freshman of the Year by the Associated Press and the SEC's coaches.

PERSONAL: Attended Pulaski Oak Grove (Little Rock, Ark.) High School and became the only player from Arkansas to be named to the Parade All-American team in 2004...Twotime all-state, all-area and all-south choice...Arkansas Democrat-Gazette's Offensive Player of the Year as a senior and was selected to their All-Arkansas squad...Atlanta Journal-Constitution's Super Southern 100 and participated in the 2005 Arkansas High School All-Star Game...Class 4A-Southeast Conference's Outstanding Back as a senior after rushing for 1,965 yards and 27 touchdowns on 184 carries...Also had three receptions for 67 yards and one score, completed 6 of 15 passes for 75 yards and two touchdowns as a quarterback and returned nine punts for 370 yards and three touchdowns...As a junior, rushed for a school record 2,027 yards and 19 touchdowns on 204 carries...Averaged 9.9 yards per attempt, leading his squad to an 8-4 record and a second place finish in the conference...Hauled in nine passes for 252 yards and two touchdowns as a junior and also gained 103 yards on 12 punt returns...In his sophomore campaign, rushed for 859 yards and 13 touchdowns on 109 carries...Had 12 receptions for 333 yards and five scores, returned 10 punts for 82 yards and 14 kickoffs for 372 yards...Totaled 4,871 yards rushing on 497 attempts (9.8) in his prep career...In addition to football, was a standout in baseball and track and field as a sprinter.

					F	USHIN	G			REC	EIVING	à	
YEAR	TEAM	GP	GS	ATT	YDS	AVG	LG	TD	NO	YDS	AVG	LG	TD
2008	OAK	13	5	113	499	4.4	50	4	29	285	9.8	27	0
2009	OAK	12	7	104	357	3.4	28	1	21	245	11.7	48	0
NFL TO	OTALS	25	12	217	856	3.9	50	5	50	530	10.6	48	0

	2	009 G	AME-BY	/-GAMI	E STAT	ristics				
		F	RUSHIN	G			R	ECEIVI	NG	
OPPONENT	ATT	YDS	AVG	LG	TD	NO	YDS	AVG.	LG	TD
9/14 vs. SD	17	68	4.0	11	0	2	25	12.5	13	0
9/20 @ KC	12	35	2.9	8	1	2	20	10.0	11	0
9/27 vs. DEN	12	45	3.8	15	0	2	3	1.5	7	0
10/4 @ HOU	6	-2	-0.3	5	0	1	5	5.0	5	0
10/11 @ NYG			D	id Not I	Play					
10/18 vs. PHI			D	id Not I	Play					
10/25 vs. NYJ			D	id Not I	Play					
11/1 @ SD			D	id Not I	Play					
11/15 vs. KC	4	11	2.8	4	0	-	-	-	-	-
11/22 vs. CIN	6	25	4.2	9	0	3	10	3.3	6	0
11/26 @ DAL	6	23	3.8	12	0	4	43	10.8	16	0
12/6 @ PIT	9	25	2.8	7	0	-	-	-	-	-
12/13 vs. WAS	8	21	2.6	7	0	3	84	28.0	48	0
12/20 @ DEN	12	74	6.2	28	0	-	-	-	-	-
12/27 @ CLE	7	23	3.3	8	0	4	55	13.8	23	0
1/3/10 vs. BAL	5	9	1.8	5	0	-	-	-	-	-
TOTAL	104	357	3.4	28	1	21	245	11.7	48	0

CAREER SINGLE GAME HIGHS

Rushing Attempts: 21 (9/14/08) @ KC Rushing Yards: 164 (9/14/08) @ KC

Rushing Touchdowns: 2 (11/23/08) @ DEN

Longest Rush: 50 (9/14/08) @ KC Receptions: 5 (12/21/08) vs. HOU Receiving Yards: 84 (12/13/09) vs. WAS Longest Reception: 48 (12/13/09) vs. WAS



NICK MILLER

89 WR

BORN: 3/29/87 5-9 180 RAIDERS: 2 NFL: 2

COLLEGE: SOUTHERN UTAH

Signed by Raiders as a free agent in May, 2009.

PRO: Elusive receiver and returner with outstanding speed...**2009**: Earned roster spot with an impressive preseason...Inactive for first 15 games before being placed on Injured Reserve on 12/30...Signed by the Raiders as an undrafted rookie free agent.

COLLEGE: Set Southern Utah records for single game (208), single season (993) and career kickoff return yardage (1,907)...Named the 2008 Great West Conference Special Teams Player of the Year as a senior...Led the nation (FCS) in all-purpose yards (2,149)...Returned 49 kickoffs for 993 yards and 24 punts for 384 yards and a touchdown...Second on the team with 55 receptions for 763 yards and three touchdowns...Had 35 receptions for 433 yards and a touchdown as a junior...Also had 41 kickoff returns for 914 yards...Transferred from Scottsdale (Ariz.) CC, where he caught 20 balls for 400 yards and four touchdowns in 2006...Criminal Justice major.

PERSONAL: First team all-region wide receiver and defensive back at Red Mountain (Mesa, Ariz.) High School...Second team all-state honoree and a first team All-Tribune selection at DB...Had 656 receiving yards, eight touchdowns and intercepted five passes in his senior year...Also lettered in baseball and track.



ZACH MILLER

BORN: 12/11/85

6-5 255

80 TE

RAIDERS: 4 NFL: 4

COLLEGE: ARIZONA STATE

Raiders 2nd round pick in 2007.

PRO: Productive pass receiver and one of the NFL's top tight ends was named an alternate for the 2010 Pro Bowl...Has played in 47 games with 46 starts in three seasons...Career totals include 166 receptions for 2,027 yards (12.2 avg.) and seven touchdowns...2009: Became first Raider tight end to lead the team in receiving in back-to-back seasons since Todd Christensen (1982-86)...Established career highs in receptions (66), receiving yards (805) and tied a career high in touchdowns (three)...Ranked eighth among NFL tight ends in both receptions and receiving yards...Co-recipient of the Commitment To Excellence Award...(9/14) vs. SD: Posted game highs with six receptions for 96 yards...Had a long reception of 30 yards...(9/20) @ KC: Started at TE...(9/27) vs. DEN: Had two catches for 17 yards...(10/4) @ HOU: Recorded three catches for 33 yards...(10/11) @ NYG: Led team with four receptions for 69 yards...(10/18) vs. PHI: Totaled six receptions for a career-high 139 yards and a touchdown...Had an 86-yard touchdown reception that also marked a career high...Averaged 23.2 yards per catch...(10/25) vs. NYJ: Had two receptions for 15 yards...(11/1) @ SD: Led team with five receptions for 52 yards...(11/15) vs. KC: Registered one reception for nine yards...(11/22) vs. CIN: Posted a team-high five receptions for 65 yards...Caught a 10-yard touchdown pass from QB Bruce Gradkowski in the second quarter...(11/26) @ DAL: Had a team-high five receptions for 73 yards...(12/6) @ PIT: Recorded four receptions for 43 yards...(12/13) vs. WAS: Led team with seven receptions for 46 yards...(12/20) @ DEN: Inactive, missing first career game...(12/27) @ CLE: Posted second 100-yard receiving game of the season...Caught a career-high nine passes for 110 yards...(1/3/10) vs. BAL: Had seven receptions for 38 yards, including a 12-yard touchdown reception from QB Charlie Frye...2008: Became first tight end since Ethan Horton in 1991 to lead the team in receptions... His 56 receptions ranked eighth among NFL tight ends and 778 receiving yards was sixth...Averaged 13.9 yards per reception, the most among NFL tight ends with at least 50 catches...Scored one touchdown...Appeared in all 16 games, making 15 starts...(9/8) vs. DEN: Had a team-high four catches for 34 yards, including a 21-yard reception...(9/14) @ KC: Caught two passes for 24 yards...(9/21) @ BUF: Started at TE...(9/28) vs. SD: Led team with 95 yards receiving on five catches...Had a 63-yard touchdown reception...(10/12) @ NO: Tied for team lead with three catches for 46 yards...(10/19) vs. NYJ: Recorded four catches for 57 yards...Had a 27-yard reception in overtime to set up the game-winning field goal by K Sebastian Janikowski...(10/26) @ BAL: Caught two passes for 56 yards...(11/2) vs. ATL: Had two receptions for nine yards...(11/9) vs. CAR: Made three catches for 42 yards...(11/16) @ MIA: Hauled in four receptions for 67 yards...Averaged 16.8 yards per catch...(11/23) @ DEN: Had three catches for 41 yards, including a second quarter reception that went for a 30-yard gain...(11/30) vs. KC: Led team with five catches for 79 yards...(12/4) @ SD: Tied a career high with eight catches for 64 yards...(12/14) vs. NE: Led team with five receptions for 60 yards...(12/21) vs. HOU: Caught four passes for 70 yards...(12/28) @ TB: Had two receptions for 34 yards...2007: Had 44 receptions for 444 yards and three touchdowns to lead all NFL rookie tight ends...Receptions set a Raiders rookie tight end record...Caught a season-high eight passes for 84 yards in the final game of the season... Started all 16 games as a rookie...(9/9) vs. DET: Caught three passes for 23 yards...(9/16) @ DEN: Caught three passes for 18 yards...(9/23) vs. CLE: Had one reception for 13 yards...(9/30) @ MIA: Started at TE...(10/14) @ SD: Caught three passes for 17 yards...Capped off a 17-play, 60-yard scoring drive with a 1-yard touchdown reception, his first NFL TD...(10/21) vs. KC: Caught four passes for 48 yards...(10/28) @ TEN: Had two catches for 19 yards...(11/4) vs. HOU: Caught one pass for three yards...(11/11) vs. CHI: Caught four passes for 43 yards...(11/18) @ MIN: Caught three passes for 33 yards...(11/25) @ KC: Had four receptions for 38 yards...Had a key 28-yard reception on the team's three-play, 77-yard touchdown drive...(12/2) vs. DEN: Caught three passes for a team-high 58 yards...Gave the Raiders a lead with his 13-yard touchdown reception in the second quarter...(12/9) @ GB: Caught one pass for eight yards...(12/16) vs. IND: Caught one pass for 12 yards...(12/23) @ JAX: Had three receptions for 27 yards...Capped off a 12-play, 70-yard drive with a 2-yard touchdown reception...(12/30) vs. SD: Had a game-high eight receptions for 84 yards...Caught three passes for 29 yards on a five-play, 37-yard drive to set up Janikowski's 53-yard field goal at the end of the first half...Selected by the Raiders in the second round (38th overall) of the 2007 NFL Draft.

COLLEGE: Had 144 career receptions to rank sixth in Arizona State history and set a school record for tight ends...His 1,512 yards rank second on the ASU all-time list for tight ends...Had 14 touchdown catches to surpass the previous school career record for tight ends (11)...Caught 56 passes in 2004, the 11th-best season total in school history and a school single-season record for tight ends, topping the old mark of 55...Those 56 grabs also set a school single-season record for freshmen...50 receptions in 2006 rank third on ASU's single-season record chart for tight ends... Only tight end to catch 50 or more passes twice in a career...His 552 yards receiving in 2004 rank seventh on the school's tight end single season list...Caught at least one pass in 33 of his 35 games...One of only three players in the Pac-10 Conference to be named first team All-Pac-10 and first team Academic All-Pac-10 in 2006...Became Arizona State's first consensus All-American since 2002 and the team's 16th overall in 2006...Started all 35 games in which he played at ASU during the 2004-06 seasons...As a junior, made first team All-American...John Mackey Award Finalist...ESPN Academic All-American selection...First team All-Pac-10 Conference, Academic All-Pac-10 and ESPN Academic All-District VIII choice...Started 13 games at tight end...ASU's Most Valuable Offensive Player of the Year and also earned the team's Cecil Abono Team Captain and Pat Tillman Valor Awards...Led all Pac-10 tight ends with 50 catches for 484 yards (9.7) and scored four times...Caught at least one pass in every game and made four or more receptions in nine contests...Also recorded three tackles (two solo)...38 of his receptions produced first downs, as he converted 18 of 32 third down plays and two of four fourth downs...In his sophomore season, he was named All-Pac-10 honorable mention and second team All-Academic Pac-10 (3.75 GPA)...Started 10 games and had 38 catches for 476 yards (12.5) and four touchdowns...Became second Sun Devil named the Pac-10 Freshman of the Year...Shattered ASU's freshman receiving records and broke ASU's single-season record for receptions by a tight end...His 56 catches tied him for the most in the nation by a tight end and ranked ninth in the ASU record book for receptions in a season.

PERSONAL: At Desert Vista (Phoenix, Ariz.) High School, was unanimous selection as the No. 1 tight end prospect in the nation...USA Today first team All-American tight end and played in the U.S. Army All-American Bowl High School All-Star Game...Arizona Gatorade Player of the Year in 2003...Named the Phoenix Metro Magazine Player of the Year...Had 47 catches for 790 yards and six touchdowns as a senior...Also added 134 tackles on defense, 11 sacks and one interception... Won the Larry Gordon Award, presented annually to the state's best linebacker and the Henry Stanton Award as the state's top receiver...Amassed 27 receptions for 520 yards and six touchdowns as a junior...On defense, accumulated 102 tackles, 16 tackles for loss and 11 sacks...As a sophomore, named Student Sports Magazine Sophomore All-American tight end...Third team all-state by the Arizona Republic...Made All-Central Region second team at tight end as a freshman...Earned four letters in football and three in track and field...Set the school discus record and was the shot put regional champion in 2004...Finished third in the state in discus in 2003...Brother, Brent, also played for Arizona State and shared tight end duties with Zach in 2006.

YEAR	TEAM	GP	GS	NO	YDS	AVG	LG	TD
2007	OAK	16	16	44	444	10.1	28	3
2008	OAK	16	15	56	778	13.9	63	1
2009	OAK	15	15	66	805	12.2	86	3
NFL TOTA	ALS	47	46	166	2,027	12.2	86	7

	2009 GAME-BY-	GAME STA	TISTICS			
OPPONENT	NO	YDS	AVG.	LG	TD	
9/14 vs. SD	6	96	16.0	30	0	
9/20 @ KC	0	0	-	-	0	
9/27 vs. DEN	2	17	8.5	12	0	
10/4 @ HOU	3	33	11.0	13	0	
10/11 @ NYG	4	69	17.3	29	0	
10/18 vs. PHI	6	139	23.2	86	1	
10/25 vs. NYJ	2	15	7.5	8	0	
11/1 @ SD	5	52	10.4	15	0	
11/15 vs. KC	1	9	9.0	9	0	
11/22 vs. CIN	5	65	13.0	19	1	
11/26 @ DAL	5	73	14.6	28	0	
12/6 @ PIT	4	43	10.8	16	0	
12/13 vs. WAS	7	46	6.6	11	0	
12/20 @ DEN			oid Not Play			
12/27 @ CLE	9	110	12.2	31	0	
1/3/10 vs. BAL	7	38	5.4	12	1	
TOTAL	66	805	12.2	86	3	

CAREER SINGLE GAME HIGHS Receptions: 9 (12/27/09) @ CLE

Receiving Yards: 139 (10/18/09) vs. PHI

Receiving Touchdowns: 1, seven times, last (1/3/10) vs. BAL

Longest Reception: 86 (10/18/09) vs. PHI

AMONG THE BEST

In just three seasons, Zach Miller has established himself as one of the top receiving tight ends in Raiders history.

	YEARS	REC	YDS	AVG	TDS
 Todd Christensen 	1979-88	461	5,872	12.7	41
2) Dave Casper	1974-80, 1984	255	3,294	12.9	35
Raymond Chester	1970-72, 1978-81	216	2,891	13.4	37
4) Rickey Dudley	1996-00	186	2,627	14.1	29
5) Ethan Horton	1987, 1989-93	169	2,018	11.9	13
6) Zach Miller	2007-09	166	2,027	12.2	7



MIKE MITCHEL

220 6-1

BORN: 6/10/87 RAIDERS: 2 NFL: 2

cial teams...Recorded a special teams tackle...(9/20) @ KC: Recovered a fumble on special

COLLEGE: OHIO Raiders 2nd round pick in 2009.

PRO: Hard-hitting safety contributed immediately in the secondary and on special teams as a rookie...2009: Played in all 16 games at SS and on special teams...Totaled 16 tackles (11 solo), 1.5 sacks and two fumble recoveries...(9/14) vs. SD: Made NFL debut, playing on speteams...(9/27) vs. DEN: Had three solo tackles on defense...Recovered a fumble in Denver territory...(10/4) @ HOU: Had one solo tackle...(10/11) @ NYG: Assisted on a tackle...(11/1) @ SD: Made one solo tackle on special teams...(11/22) vs. CIN: Had one solo stop...(12/6) @ PIT: Assisted on two tackles...(12/13) vs. WAS: Recorded first career sack, dropping QB for a 13-yard loss...Credited with one tackle...(12/20) @ DEN: Made one special teams tackle...(12/27) @ CLE: Registered three total tackles...(1/3/10) vs. BAL: Combined with S Michael Huff for a half-sack, dropping QB for a 3.5-yard loss...Selected by the Raiders in the second round (47th overall) of the 2009 NFL Draft.

COLLEGE: A four-year letterwinner at Ohio University...Played in 11 games as a senior... Ranked fourth on the team in tackles (62), including 36 solo...Led the team in interceptions with three for 61 yards...Recorded 4.5 tackles behind the line of scrimmage for 13 yards in losses, including a half-sack...Forced two fumbles...Broke up five passes to rank second on the team...Had nine tackles in a win over Akron...Made seven tackles and had an interception return for 18 yards in a win over Miami (Ohio)...Recorded two interceptions at Northwestern... Finished his career tied for eighth in interception return yardage (140)...Played in 11 games as a junior...Third on Ohio in tackles (74), including a team-high 47 solo...Shared team lead in interceptions (two) for a total of 49 yards...Recorded four tackles behind the line of scrimmage for 22 yards lost, including 1.5 sacks...Forced and recovered one fumble...Broke up four passes...Recorded career highs for total tackles (14) and interceptions (two) against Wyoming...Against Kent State, set career highs for assisted tackles (seven) and tackles for a loss with 1.5...As a sophomore, played in all 14 games, starting the final eight...Tied for fourth on the team with 55 tackles...Registered a career-best five tackles for a loss, including his first sack...Intercepted two passes and broke up two...Forced one fumble...Had more than five tackles seven times...Had a season-high seven stops against Western Michigan... Made his first career interception at Eastern Michigan that set up the Bobcats game-winning touchdown...Recorded six tackles and intercepted a pass in the end zone in the MAC Championship Game...Saw action in nine games at safety as a true freshman...Ended the season with 21 tackles, two passes defensed and one forced fumble...Made college debut against Pittsburgh...Recorded the first tackles of his career at Bowling Green with five, including his first tackle for a loss...Had a career-high eight tackles and forced his first career fumble against Toledo...Political Science major.

PERSONAL: Lettered three times at Highlands (Ft. Thomas, Ky.) High School...Made 87 tackles as a senior...Forced three fumbles and recovered two...Scored one defensive touchdown in 2004...Twice named a Northern Kentucky All-Star...Honorable mention all-state as a senior...Led the Bluebirds to the 2004 state title...Member of the Future Business Leaders of America and the Fellowship of Christian Athletes.

YEAR	TEAM	GP	GS	SACKS	YDS	FF	FR	INT	YDS	PD
2009	OAK	16	0	1.5	16.5	0	2	0	0	0
NFL TO	TALS	16	0	1.5	16.5	0	2	0	0	0

CAREER SINGLE GAME HIGHS

Tackles: 3, twice, last (12/27/09) @ CLE

Sacks: 1 (12/13/09) vs. WAS

Fumble Recoveries: 1, twice, last (9/27/09) vs. DEN



CHRIS MORRIS

BORN: 2/22/83

6-4 305

RAIDERS: 5 NFL: 5
COLLEGE: MICHIGAN STATE

Raiders 7th round pick in 2006.

PRO: Versatile offensive lineman has logged significant time at both guard and center...Has seen action in 47 games with 11 starts in four seasons with the Raiders...2009: Played in all 16 games with 10 total starts at C (four) and LG (six)...Also contributed on special teams...Earned starting job at C in training camp...(9/14) vs. SD: Made first career start at C...Part of an offensive line that allowed just one sack...(9/20) @ KC: Started at C...Blocked successfully on gamewinning drive that culminated in a 5-yard touchdown run by RB Darren McFadden...(9/27) vs. DEN: Started at C...(10/4) @ HOU: Started at C...(10/11) @ NYG: Started at LG in place of an injured Robert Gallery...Blocked on a 5-yard touchdown run by RB Michael Bush...(10/18) vs. PHI: Started at LG...Blocked for Raiders quarterback, who passed for 224 yards including an 86-yard touchdown pass to TE Zach Miller...(10/25) vs. NYJ: Started at LG...Helped Raiders average 6.3 yards per rushing attempt...(11/1) @ SD: Started at LG...Blocked on a 3-yard touchdown dive...(12/6) @ PIT: Saw action at C in a reserve role...(12/13) vs. WAS: Started at LG...Blocked on a 1-yard touchdown run...(1/3/10) vs. BAL: Started at LG as Raiders QBs combined to pass for 282 yards... 2008: Played in all 16 games on the offensive line and special teams...(9/28) vs. SD: Made first career start at RG...(11/9) vs. CAR: Saw action at C...(12/28) @ TB: Entered game at C as an injury replacement...2007; Saw time on special teams and as a reserve offensive lineman in 10 games...Inactive or DNP in six games...(9/23) vs. CLE: Saw time at LG while Gallery was sidelined with an injury...2006: Played in five games as long snapper on punts...(12/10) @ CIN: Signed to active roster from practice squad and made NFL debut as long snapper on punts...Selected by the Raiders in the seventh round (214th overall) of the 2006 NFL Draft.

COLLEGE: Three-year starter at Michigan State...Recorded 186 career knockdown blocks and allowed only one sack over his final two college seasons...Four-time Academic All-District IV selection...As a senior, helped Michigan State rank fifth in the nation in total offense in 2005, averaging 497.3 yards per game...Honorable mention All-Big Ten selection as a junior...Started all 12 games at center in 2004, scoring a 90 percent grade or better in 11 contests...Produced a career-best 80 pancake blocks and was a mainstay on an offensive line that helped produce a rushing attack that ranked second in the Big Ten and No. 10 in the NCAA, averaging 238.5 yards per game...Didn't allow a sack in nearly 400 passing plays...Posted a 96 percent grade vs. Hawaii in the season finale, including six pancakes, as the Spartans gained 598 total yards... Graded 98 percent vs. Wisconsin, including nine pancakes, while helping MSU amass 430 yards on the ground...Scored 96 percent vs. Michigan, including a career-best 15 pancakes, as the Spartans rushed for 368 yards and four touchdowns...Graded 98 percent against Minnesota, Iowa and Central Michigan...Played a near-perfect game vs. Illinois, grading out at 99 percent with nine pancakes...Also saw action on special teams as the short snapper...Started all 13 games at center in 2003...Graded out 90 percent or better in 10 of 12 regular season games...Ranked second on the team in pancake blocks with 46...Produced his top grade of the 2003 season vs. Illinois, scoring 98 percent while recording seven pancakes...Graded 96 percent vs. Penn State, including three knockdowns...Scored 95 percent vs. Notre Dame (seven pancakes), Minnesota and Michigan...Saw action in the first nine games of the 2002 season and played 86.5 minutes as a redshirt freshman...Also posted high marks vs. Michigan and Eastern Michigan, scoring 97 percent grade in each game...Credited with 11 pancakes, including three vs. Iowa and Northwestern...Finance major.

PERSONAL: Three-year starter at center and defensive tackle at Bedford Senior (Temperance, Mich.) High School...PrepStar All-American, first team all-state selection...Recorded 42 tackles

as a senior, including nine for losses with five sacks...Ranked among the Midwest's top-80 prospects (No. 79)...Rated among the state's top players by The Detroit News (No. 11), Detroit Free Press (No. 17) and Lansing State Journal (No. 21)...Two-year starter on the basketball team.



LOUIS MURPHY

18 WR

BORN: 5/11/87 6-2 200 RAIDERS: 2 NFL: 2

COLLEGE: FLORIDA
Raiders 4th round pick in 2009.

PRO: Playmaking receiver contributed immediately as a rookie...2009: Played in all 16 games with nine starts...Ranked second on the team with 34 receptions for 521 yards and a team-high four touchdowns...Also rushed six times for 31 yards...Ranked 10th among NFL rookie receivers with a 15.3 average per reception...(9/14) vs. SD: Made NFL debut, starting at WR...Along with WR Darrius Heyward-Bey, became the first rookie receiver duo to start in the NFL since 2000 and just the third since 1977...Hauled in four passes for 87 yards... Caught a 57-yard touchdown pass in the fourth quarter...(9/20) @ KC: Had two receptions for 26 yards...(9/27) vs. DEN: Had two receptions for 25 yards...(10/4) @ HOU: Registered three receptions for 34 yards...(10/11) @ NYG: Had one catch for two yards...(10/18) vs. PHI: Started at WR...(10/25) vs. NYJ: Hauled in four passes for 58 yards...Had a 28-yard reception...(11/1) @ SD: Rushed once for 12 yards...(11/22) vs. CIN: Scored 29-yard touchdown on a pass from QB Bruce Gradkowski to help tie the game with just 33 seconds left in regulation...(11/26) @ DAL: Had two receptions for 22 yards...(12/6) @ PIT: Posted his first 100-yard receiving game, hauling in four passes for 128 yards and two touchdowns... Scored first touchdown on a 75-yard pass from Gradkowski in the fourth quarter...Reception marked the longest of the season by a rookie receiver in the NFL...Second touchdown came on an 11-yard pass that proved to be the game-winning score...(12/13) vs. WAS: Started at WR...Had one reception for eight yards...Carried the ball twice for nine yards...(12/20) @ DEN: Recorded two catches for 21 yards...(12/27) @ CLE: Had two receptions for 22 yards...(1/3/10) vs. BAL: Hauled in a season-high six passes for 59 yards...Also rushed twice for 17 yards...Selected by the Raiders in the fourth round (124th overall) of the 2009

COLLEGE: Played in 48 games with 26 starts and was on two national championship teams at Florida...Totaled 1,245 yards and 13 touchdowns on 77 receptions...Had a career long grab of 66 yards, Florida's longest pass play in 2007...Selected as a team captain his senior year and started every game... Extended his streak of consecutive games with a reception to 27 in the Gators BCS National Championship Game win...Led the team in receiving yards (655) and ranked second in receptions (38) and average receiving yards per game (46.8)...Averaged 17.2 yards per catch, tied for fourth-best in the SEC...Scored his final touchdown as a Gator on a 20-yard pass in the first quarter of the BCS National Championship Game...Surpassed the 1,000 career-receiving yards mark with 54 yards in the victory over South Carolina...Three of his five touchdowns vs. Arkansas were for 15 yards or more and collected 70 total yards receiving in Florida's road victory...Notched his first TD of 2008 with a 48-yard reception against Miami...Saw action in all 13 games as a junior, making 10 starts...Ranked third on the team with 37 receptions and 548 yards...The only Gator receiver to have at least one reception in all 13 games during the year...Caught UF's longest pass of the year, a 66-yard touchdown against Kentucky...Had five touchdowns and averaged 14.8 yards per catch...Had a career-high 91 yards on four catches against the Wildcats secondary...Registered a five-game streak of at least three receptions...Scored in consecutive games for the first time in his career, catching touchdowns against Georgia and Kentucky...Reeled in a personal-best six grabs against Troy...Had a career-long 12-yard run on

an end around against Florida Atlantic...Had a career-high two touchdowns and catches of 14 and 32 yards before halftime against Florida State...Had two receptions for 42 yards as a sophomore...Made the second start of his Florida career vs. Florida State...Enjoyed best game of the season against LSU, catching a 35-yard TD pass for his first career reception and added a 7-vard catch...Made his season debut in Florida's win at Tennessee...Played in the final nine games of the season as a freshman, mainly on special teams and five wideout sets...Recreation Event Management major.

PERSONAL: Three-year letterwinner, three-year starter and captain at Lakewood (St. Petersburg, Fla.) High School...Caught 26 passes for 520 yards and three touchdowns as a senior...Also returned one kick and one punt for touchdowns...As a junior, played option quarterback in a winged-T offense, but moved to wide receiver for his senior year...Ranked as the 47th-best wide receiver prospect in the nation by Scout.com and 37th by Rivals. com...Two-time offensive MVP and also named special teams MVP...Ran as the anchor on a 4x400 relay on Lakewood's track team, winning the state championship as a sophomore...Also played basketball at power forward.

					ı	RECEIVI	NG			R	USHING	à	
YEAR	TEAM	GP	GS	NO	YDS	AVG	LG	TD	ATT	YDS	AVG	LG	TD
2009	OAK	16	9	34	521	15.3	75	4	6	31	5.2	13	0
NFL TO	OTALS	16	9	34	521	15.3	75	4	6	31	5.2	13	0

CAREER SINGLE GAME HIGHS

Receptions: 6 (1/3/10) vs. BAL Receiving Yards: 128 (12/6/09) @ PIT Longest Reception: 75 (12/6/09) @ PIT Receiving Touchdowns: 2 (12/6/09) @ PIT



BRANDON **MYERS**

6-4 250

NFL: 2

RAIDERS: 2 COLLEGE: IOWA

Raiders 6th round pick in 2009.

BORN: 9/4/85

PRO: Athletic tight end contributed on offense and special teams as a rookie...2009: Saw action in 11 games with two starts...Totaled four receptions for 19 yards...Had six tackles, one forced fumble and one fumble recovery on special teams...lnactive from 9/14-10/4...(10/11) @ NYG: Made NFL debut, playing on special teams...(10/18) vs. PHI: Assisted on a special teams tackle...(11/1) @ SD: Made first career start at TE...Recorded two receptions for seven yards...(11/15) vs. KC: Posted a solo tackle on special teams...(11/22) vs. CIN: Forced and recovered a fumble on a fourth quarter kickoff, leading to K Sebastian Janikowski's 33yard game-winning field goal...(12/6) @ PIT: Had a solo tackle on special teams...(12/13) vs. WAS: Recorded one reception for six yards...Made one special teams tackle...(12/20) @ DEN: Made second career start at TE...Hauled in one pass for six yards...Selected by the Raiders in the sixth round (202nd overall) of the 2009 NFL Draft.

COLLEGE: Four-year letterwinner at lowa...Totaled 56 receptions for 665 yards and nine touchdowns...Averaged 11.9 yards per catch...Named first team All-Big Ten by conference coaches as a senior...Third on the team in receptions (34) and yards (441) and tied for team lead with four touchdown receptions...Led team with four receptions for 47 yards vs. Maine, with a long of 17 yards and a touchdown...Had three receptions for career-best 60 yards vs.

83 TE

FIU. including a career-long 23-vard touchdown catch...Also had career-best 28-vard reception...Had four receptions for 42 yards against Penn State with a long of 18...Started at tight end at Minnesota and helped lowa amass 483 yards of total offense...Had four receptions for 46 yards, including a 3-yard touchdown reception...Led lowa receivers with four catches for 49 yards vs. South Carolina in the Outback Bowl...Had 21 receptions for 208 yards and a career-high five touchdowns as a junior...Had three receptions for 44 yards against Indiana, including a 10-yard touchdown catch...Started at tight end in a win over 18th-ranked Illinois, helping offense rush for 141 yards and gain 323 yards total offense...Contributed three receptions for 38 yards against the Illini, including a 20-yard scoring reception in the third quarter for the only touchdown in a 10-6 win...Collected two receptions for 28 yards and one touchdown vs. Minnesota...Grabbed a deflected pass for an 8-yard scoring catch to give lowa a 7-0 first quarter lead and added a 20-yard reception in the second half...Had career bests in receptions (six) and yards (59) vs. Western Michigan, including a 3-yard touchdown reception...Saw action in three games as a sophomore...Contributed three special teams tackles...Had one reception for 16 yards as a freshman...First catch came in a win over Ball State...Collected six special teams tackles...Saw action in Outback Bowl against Florida, returning a kickoff for six yards and assisting on a special teams tackle...Health and Sport Studies major.

PERSONAL: Class 2A first team all-state selection by the Des Moines Register at Prairie City-Monroe (Prairie City, Iowa) High School...Also a first team all-conference and all-state player as a junior...Ended prep career holding nine Prairie City-Monroe records, including receptions in a season (33) and career (82); touchdowns in a game (five), season (19) and career (29); points in a game (30), season (116) and career (186) and rushing touchdowns in a game (five)...Recorded 992 career rushing yards and 1,237 career receiving yards...Averaged 10.6 yards per carry as a senior while rushing for 932 yards and 15 touchdowns... Member of prep basketball team that posted a 27-0 season record during his senior year, winning Class 2A state championship...Named to Class 2A all-state first team by the Des Moines Register...Helped team advance to state basketball tournament in four consecutive seasons.

YEAR	TEAM	GP	GS	NO	YDS	AVG	LG	TD
2009	OAK	11	2	4	19	4.8	6	0
NFL TO	TALS	11	2	4	19	4.8	6	0

CAREER SINGLE GAME HIGHS Receptions: 2 (11/1/09) @ SD Receiving Yards: 7 (11/1/09) @ SD

Longest Reception: 6, twice, last (12/20/09) @ DEN



DAVID NIXON

BORN: 3/16/85 6-3 235 RAIDERS: 2 NFL: 2 56 LB


COLLEGE: BYU

Signed by Raiders as a free agent in May, 2009.

PRO: Young linebacker saw action on special teams as a rookie...**2009:** Played in three games after being signed to the active roster from the practice squad on 11/21...(11/22) vs. CIN: Made NFL debut, playing on special teams...lnactive for four games from 11/26-12/20...Signed by the Raiders as an undrafted rookie free agent.

COLLEGE: Second team All-Mountain West Conference selection as a senior at BYU... Logged 275 career tackles (137 solo)...Set an MWC record with 43 career tackles for a loss totaling 149 yards...Recorded 12 career sacks, three interceptions, 14 passes defensed, one fumble recovery and two forced fumbles...Collected 90 tackles as a senior including a career-best 43 solo...Had two sacks and four passes defensed...Intercepted a career-high three passes...Three-time Academic All-MWC honoree...Started all 13 games as a junior... Tallied 66 tackles (38)...Totaled 62 tackles as a sophomore...Played in 12 games with two starts as a freshman, making 57 tackles...Finance major.

PERSONAL: A SuperPrep All-Southwest region and PrepStar Magazine all-region selection at A&M Consolidated (College Station, Texas) High School...Had 125 tackles, four interceptions, seven fumble recoveries and 10 sacks as a senior...Returned three interceptions for touchdowns...Received AP and TSWA all-state honors...Named the 13-5A Most Valuable Player.



SLADE NORRIS

58 LB

BORN: 10/25/85 6-3 245 RAIDERS: 2 NFL: 2


COLLEGE: OREGON STATE

Raiders 4th round pick in 2009.

PRO: Promising linebacker played in four games as a rookie...**2009:** Signed to active roster on 11/25...Recorded two tackles on special teams...Placed on Injured Reserve on 12/30...(11/26) @ DAL: Inactive...(12/6) @ PIT: Made NFL debut, seeing time on special teams...(12/27) @ CLE: Recorded two tackles (one solo) on special teams...Selected by the Raiders in the fourth round (126th overall) of the 2009 NFL Draft.

COLLEGE: Three-year letterwinner as a safety, linebacker and defensive end at Oregon State...Totaled 19 sacks during his junior and senior seasons as a DE...Total marked the fourth-most in program history...Collected 82 total tackles during his collegiate career... Started all 13 games as a senior...Ranked second on the team with 10 sacks for 75 yards... Totaled 57 tackles, including 19 solo stops...Had 18.5 tackles for a loss, totaling 119 yards... Registered two passes defensed and one quarterback hurry...Recovered one fumble and forced three fumbles...Moved from linebacker to defensive end before his junior year...Accounted for nine sacks and 10 overall tackles for a loss...Had 16 tackles for the season...His 87 sack yards was the third-highest in the Pac-10...Totaled nine tackles during his sophomore season...Contributed on special teams and at linebacker...Named the defensive scout team most valuable player following the season...Missed most of his redshirt freshman season due to injuries...Speech Communication major.

PERSONAL: Named to the all-metro second team as a defensive back and third team as a slot receiver at Jesuit (Portland, Ore.) High School...Played only five games as a senior... Lettered and started four years for Head Coach Ken Potter...Lettered three years in baseball and led the team to second place in the state as a junior...Played center field and pitcher, hitting .583 as a junior...Also lettered one year in basketball...Recipient of the 2002 Multnomah Athletic Club Scholar-Athlete Award.



JOHN OWENS

82 TE

BORN: 1/10/80 6-3 255 RAIDERS: 1 NFL: 9

COLLEGE: NOTRE DAME

Detroit, 2002-04, 2007-08; Chicago, 2004; Cleveland, 2005; New Orleans, 2006-07; Seattle, 2009.

Signed by Raiders as a free agent in April, 2010.

PRO: Veteran tight end has played in 76 career games with 19 starts...Career totals include 22 receptions for 178 yards (8.1 avg.) and one touchdown...2009: Saw action in all 16 games with three starts for the Seattle Seahawks...Had three receptions for 16 yards (5.3)...(9/27) vs. CHI: Started at TE...Had one reception for six yards...(10/4) @ IND: Had one reception for a seasonlong eight yards...2008: Set a career high by seeing action in all 16 games with seven starts for the Detroit Lions...Also established career highs with eight receptions for 56 yards (7.0) and one touchdown...(11/9) vs. JAX: Scored first career touchdown on a 1-yard reception...(12/7) vs. MIN: Had two receptions for 29 yards, including a season-long 19-yard catch...2007: Played in 15 games with New Orleans and Detroit...Totaled two receptions for 13 yards...2006: Saw action in five games with the Saints...Had four receptions for 44 yards (11.0)...(12/31) vs. CAR: Set a career high with three receptions for 40 yards (13.3)...Had a career-long 25-yard catch... Postseason: (1/13/07) vs. PHI: Made postseason debut in NFC Divisional Playoff Game...Recorded a 21-yard reception...(1/21/07) @ CHI: Saw action in NFC Championship Game...2005: In training camp with the Chicago Bears and Miami Dolphins...Signed by the Cleveland Browns on 12/27...(1/1/06) vs. BAL: Inactive...2004: Waived by Detroit on 10/23...Signed by Chicago and played in two games as a reserve and on special teams... 2003: Saw action in seven games with one start for Detroit...2002: Played in 15 games with eight starts as a rookie...Had five receptions for 49 yards (9.8)...Selected by the Lions in the fifth round (145th overall) in the 2002 NFL Draft.

COLLEGE: Played tight end and defensive end at Notre Dame...Had six catches for 79 yards and a touchdown as a senior...Posted nine tackles in 12 games as a defensive end during his junior season...Credited with one sack and three tackles for a loss...Appeared in nine games as a sophomore and 11 games as a freshman...Recovered a fumble on special teams...Management Information Systems major.

PERSONAL: Attended DeMatha (Washington, D.C.) High School, earning three letters...Rated 95th best prep player nationally by The Sporting News and 99th best prep player by the Chicago Sun-Times...A USA Today honorable mention All-American selection...Caught 25 passes for 221 yards and six touchdowns as a senior...Also had eight sacks and 110 tackles as a defensive end...Helped team to a combined 27-6 record in three seasons...Also a three-year starter and all-league pick in basketball...High school teammate of NFL RB Brian Westbrook.

			DE4)=\(\(\mu\)\(\overline{\pi}\)				
				EIVING				
YEAR	TEAM	GP	GS	NO	YDS	AVG	LG	TD
2002	DET	15	8	5	49	9.8	13	0
2003	DET	7	1	0	0	0.0	0	0
2004	DET/CHI	2	0	0	0	0.0	0	0
2005	CLE	0	0	0	0	0.0	0	0
2006	NO	5	0	4	44	11.0	25	0
2007	NO/DET	15	0	2	13	6.5	9	0
2008	DET	16	7	8	56	7.0	19	1
2009	SEA	16	3	3	16	5.3	8	0
NFL TO	DTALS	76	19	22	178	8.1	25	1

CAREER SINGLE GAME HIGHS

Receiving Yards: 40 (12/31/06) vs. CAR*

Receiving Touchdowns: 1 (11/9/08) vs. LAR*

Receiving Touchdowns: 1 (11/9/08) vs. JAX** Longest Reception: 25 (12/31/06) vs. CAR*

* — with New Orleans ** — with Detroit



ERIK PEΔRS

BORN: 6/25/82

6-8 305

72 T

RAIDERS: 2 NFL: 5

COLLEGE: COLORADO STATE


Denver, 2005-08.

Signed by Raiders as a free agent in March, 2009.

PRO: Versatile, athletic offensive lineman saw significant action in his first season with the Raiders...Has played in 44 league games with 30 starts over four seasons...2009: Played in 12 games with four starts, two at left guard and two at right tackle...Also contributed on special teams...Inactive for four games from 11/15-12/6...(9/14) vs. SD: Saw first action as a Raider on special teams...(9/27) vs. DEN: Made first career start at LG in place of an injured Robert Gallery...(10/4) @ HOU: Started at LG...(10/11) @ NYG: Started at RT...Blocked on a 5-yard touchdown run by RB Michael Bush...(10/18) vs. PHI: Started at RT...Held the line as Raiders quarterback passed for 224 yards, including an 86-yard touchdown pass to TE Zach Miller...Helped Raiders rush for 116 yards as a team...(11/1) @ SD: Saw time on the offensive line...(12/13) vs. WAS: Saw action on special teams...(12/20) @ DEN: Played on special teams...(12/27) @ CLE: Played on special teams and on the offensive line...2008: Did not see action for the Broncos...Placed on the reserve/non-football illness list on 10/22 after undergoing an appendectomy...Inactive for first seven games...2007: Started all 16 games at right tackle in his second professional season...Helped the Broncos rank fifth in the NFL in yards per rush (4.6 avg.) and ninth in rushing yards per game (122.3)...Blocked for five individual 100-yard rushing performances...(9/9) @ BUF: Started the season opener...Helped Denver total season highs in yards (470) and yards per play (6.5)...(9/30) @ IND: Part of an offensive effort that resulted in a season-best 223 rushing yards on 32 carries (6.2)...(12/9) vs. KC: Paved the way for 215 rushing yards on 34 carries (6.3)...(12/30) vs. MIN: Helped team rush for 128 yards on 27 carries (4.7) against the league's top-ranked rushing defense...2006: Played in all 16 games and started the final 10 contests at LT in his first full season...(9/10) @ STL: Made his professional debut, seeing time on special teams...(10/22) @ CLE: Saw first career action on the offensive line...(10/29) vs. IND: Made his first career start at LT...Helped team post 227 rushing yards...(12/3) vs. SEA: Helped block for Tatum Bell's career-high 133 yards on "Sunday Night Football"...(12/10) @ SD: Helped clear the way for Bell's 116-yard outing...2005: Spent season on the Broncos practice squad...Allocated to NFL Europe and earned All-NFL Europe honors as a standout for the Cologne Centurions...Started all 10 games for Cologne...Made three starts at T and seven starts at G...Signed by the Broncos as an undrafted rookie free agent.

COLLEGE: A three-year starter and two-time first team All-Mountain West Conference selection at Colorado State...Played in 48 games (40 starts) for the Rams...Started every game in each of his final two seasons...Selected to play in the East-West Shrine Game and the Gridiron Classic after earning first team all-conference honors in 2004...A preseason Outland Trophy candidate entering his junior year in 2003...Named first team All-MWC as a junior...Started 13 of 14 contests as a sophomore...Garnered honorable mention All-MWC honors...Started three games as a redshirt freshman in 2001, making his first career start in a win against Utah.

PERSONAL: Two-time all-state selection in football at Kennedy (Denver, Colo.) High School...Won three consecutive league wrestling titles in his weight class...Also competed in track...Married with a son.



JOE PORTER

28 св

BORN: 11/27/85 5-10 205

RAIDERS: 1 NFL: 2


COLLEGE: RUTGERS

Green Bay, 2008; Las Vegas (UFL), 2009. Signed by Raiders as a free agent in June, 2010.

PRO: Defensive back with outstanding speed is in first season with the Raiders...2009: In training camp with the Green Bay Packers...Spent time on the Cleveland Browns practice squad...Played with the Las Vegas Locomotives of the United Football League (UFL)...2008: Played in one game with the Packers...Signed to the active roster from the practice squad on 12/1...(12/22) @ CHI: Made NFL debut...Saw action on special teams...2007: In training camp with the New Orleans Saints...Signed to the Packers practice squad on 11/25...Signed by the Saints as an undrafted rookie free agent.

COLLEGE: A four-year letterwinner at Rutgers...Played in 44 career games, totaling 94 tackles, five interceptions and 13 passes defensed...Ranked second on the team with seven passes defensed as a junior...Started 11 games as a sophomore and ranked second in the Big East Conference with five interceptions...Finished third on the team with 55 tackles...Also ran track, setting the school record in the 200-meters...Won the Big East indoor and outdoor titles in the 200-meters...A member of the Rutgers 4x200 relay team that set a national indoor record...Sociology major.

PERSONAL: Attended Franklin (N.J.) High School...Named first team All-Somerset County at wide receiver by the Star-Ledger...As a senior, had 37 receptions for 549 yards and seven touchdowns and rushed for 128 yards and two touchdowns on 31 carries...Also recorded 56 tackles, two sacks and an interception on defense as a senior...Lettered four years in track...Has a twin brother that participated in the Olympic trials for the 100-meters and the 110-meter high hurdles.



MARCEL REECE

45 FE

BORN: 6/23/85 6-3 240

RAIDERS: 2 NFL: 2 COLLEGE: WASHINGTON

Signed by Raiders as a free agent in May, 2008.

PRO: Versatile, young fullback saw first action as a pro last season...**2009:** Spent majority of 2009 season on the practice squad...Signed to the active roster on 12/25...Caught two passes for 20 yards in two games...Also returned three kickoffs for 58 yards...(12/27) @ CLE: Made NFL debut at FB and on special teams...Had first career reception for a 9-yard gain in the fourth quarter...Returned two kickoffs for 46 yards...(1/3/10) vs. BAL: Registered one reception for 11 yards...Returned one kickoff for 12 yards...**2008:** Spent most of 2008 season on the practice squad...Signed to active roster on 12/26...(12/28) @ TB: Inactive for the season finale...Signed by the Raiders as an undrafted rookie free agent.

COLLEGE: Had 48 receptions for 980 yards and nine touchdowns as a wide receiver at Washington...Started all 13 games as a senior and earned a team award for most improved offensive player...Set Washington record for longest play from scrimmage with a 98-yard touchdown reception vs. Arizona...Finished season with 39 receptions for 761 yards and eight touchdowns...At El Camino Community College, helped lead Warriors to 11-1 record and trip to California state semifinals...American Studies major.

PERSONAL: Attended Hesperia (Calif.) High School...First team all-league performer in football, basketball and track...Had 41 receptions for 989 yards and 11 touchdowns in his senior season.

					RU	SHING				F	RECEIN	/ING	
YEAR	TEAM	GP	GS	ATT	YDS	AVG	LG	TD	NO	YDS	AVG	LG	TD
2008	OAK	-	-	-	-	-	-	-	-	-	-	-	-
2009	OAK	2	0	1	0	0.0	0	0	2	20	10.0	11	0
NFL TO	OTALS	2	0	0	0	0.0	0	0	2	20	10.0	11	0



JAY RICHARDSON 98 DE

BORN: 1/27/84 6-6 280
RAIDERS: 4 NFL: 4
COLLEGE: OHIO STATE

Raiders 5th round pick in 2007.

PRO: Athletic, durable lineman...Has seen action in 48 games with 22 starts in three seasons... Career totals include 109 tackles and seven sacks for 50 yards in losses...2009: Played in all 16 games at DE and on special teams...Recorded 23 tackles and three sacks for losses totaling 18 yards...(10/4) @ HOU: Posted five total tackles...Recorded first sack of the season, dropping QB for a 5-yard loss...(10/11) @ NYG: Recorded a solo tackle on defense...(10/18) vs. PHI: Registered a sack, tackling QB for a 13-yard loss...(10/25) vs. NYJ: Had one solo tackle...(11/15) vs. KC: Posted one tackle...(11/22) vs. CIN: Racked up a season-high six total tackles (five solo)...(11/26) @ DAL: Made three solo tackles...(12/6) @ PIT: Notched two tackles...(12/20) @ DEN: Had a solo tackle...(1/3/10) vs. BAL: Recorded third sack of the season...Credited with two solo tackles...2008: Saw action in all 16 games with 11 starts...Collected three sacks for losses totaling 24 yards...Racked up a career-high 53 tackles (39)...Credited with one pass defensed, three guarterback hurries and a safety...(9/8) vs. DEN: Posted four tackles (two)...(9/14) @ KC: Collected two solo tackles...(9/21) @ BUF: Recorded two solo tackles and two assists...(9/28) vs. SD: Recorded first sack of the season, dropping the San Diego QB for a 9-yard loss...Added four total tackles...(10/12) @ NO: Set a career high with eight total tackles...(10/19) vs. NYJ: Recorded two tackles...(10/26) @ BAL: Recorded four solo tackles and two assists...(11/2) vs. ATL: Notched two solo tackles...(11/9) vs. CAR: Had two solo tackles...(11/16) @ MIA: Sacked Dolphins QB in the end zone for a safety and 6-yard loss in the first quarter...Made two solo tackles...Credited with one quarterback hurry and one pass defensed...(11/23) @ DEN: Had one solo tackle...(11/30) vs. KC: Had three solo tackles — including one for a loss...(12/4) @ SD: Made three total tackles (one)...(12/14) vs. NE: Had four solo tackles...(12/21) vs. HOU: Made four total tackles, including two solo stops and two assists...Sacked Houston QB for a 9-yard loss...Credited with a quarterback hurry...(12/28) @ TB: Recorded one solo tackle and one assist...2007: Played in all 16 games as a rookie...Started 11 games at DE and had 33 tackles and one sack...(9/9) vs. DET: Saw time at DE...(9/16) @ DEN: Deflected pass which led to LB Thomas Howard's 44-yard interception return for a touchdown in the fourth guarter...Also had a solo tackle and two assists...(9/23) vs. CLE: Assisted on three tackles...(9/30) @ MIA: Made two solo tackles...(10/14) @ SD: Started at DT...Had two solo tackles...(10/21) vs. KC: Recorded one solo tackle...(10/28) @ TEN: Recorded two solo tackles...(11/4) vs. HOU: Recorded three solo tackles...Blocked Texans 40-yard field goal attempt in the third quarter...(11/11) vs. CHI: Assisted on two tackles...(11/18) @ MIN: Recorded one solo tackle...(11/25) @ KC: Had four solo tackles...(12/2) vs. DEN: Had two solo tackles...Recorded his first career sack for an 8-yard loss...(12/9) @ GB: Started at DE...(12/16) vs. IND: Recorded two solo tackles...(12/23) @ JAX: Had two solo tackles...(12/30) vs. SD: Recorded three solo tackles and assisted on another...Selected by the Raiders in the fifth round (138th overall) of the 2007 NFL Draft.

COLLEGE: Saw action in 39 games at Ohio State and registered 52 tackles (28 solo) with seven sacks for losses totaling 39 yards, had 12.5 stops for losses of 52 yards and three quarterback pressures...Caused and recovered a fumble while also deflecting nine passes...Started all 13 games as a senior at left defensive end...Recorded 25 tackles (15) with four sacks for minus-17 yards and 8.5 stops for losses of 26 yards...Credited with two quarterback pressures and recovered one fumble... Led the team's down linemen with seven pass deflections...As a junior, played in 12 games as a reserve left defensive end...Had 11 tackles (five) with two sacks for minus-10 yards, adding two pass deflections and a forced fumble...As a sophomore, started the first six games at weak side (right) defensive end, appearing in nine contests...Recorded 15 tackles (eight) with a 12-yard sack, two stops for losses of 16 yards and a quarterback pressure...Saw action in five games as a redshirt freshman, making one assisted tackle...African-American Studies major.

PERSONAL: First team All-Ohio selection as a senior after leading Dublin Scioto (Dublin, Ohio) High School to a 10-2 record...Of his 73 tackles that year, 43 were from behind the line of scrimmage... Also played tight end and led the league in touchdown receptions as a senior...Lettered in basketball for three seasons and averaged seven blocks per game as a senior, earning all district honors...Father played college football at Tiffin University while his mother played rugby at Ohio State.


YEAR	TEAM	GP	GS	SACKS	YDS	FF	FR	
2007	OAK	16	11	1.0	8.0	0	0	
2008	OAK	16	11	3.0	24.0	0	0	
2009	OAK	16	0	3.0	18.0	0	0	
NFL TOTA	ALS	48	22	7.0	50.0	0	0	
NFL TOTA	ALS	48	22	7.0	50.0	0	0	

CAREER SINGLE GAME HIGHS

Tackles: 8 (10/12/08) @ NO

Sacks: 1, seven times, last (1/3/10) vs. BAL

Sack Yards: 13 (10/18/09) vs. PHI



STANFORD ROUTT

6-1 195

26 CB

RAIDERS: 6 NFL: 6

COLLEGE: HOUSTON

Raiders 2nd round pick in 2005.

BORN: 7/26/83

PRO: Valuable performer with world-class speed has been a key contributor in the defensive backfield...Has played in 78 games with 23 starts...Career totals include four interceptions, 22 passes defensed and two sacks...**2009:** Saw action in all 16 games with one start, mostly at nickel cornerback...Tied a career high with seven passes defensed...Added 29 tackles and his second career sack...(9/20) @ KC: Had four solo tackles...(9/27) vs. DEN: Made one solo tackle...(10/4) @ HOU: Assisted on three tackles...(10/11) @ NYG: Made two solo tackles....(10/18) vs. PHI: Had a solo tackle and one pass defensed...(10/25) vs. NYJ: Posted one solo tackle...(11/1) @ SD: Recorded three tackles (two solo)...(11/15) vs. KC: Made one

tackle...(11/22) vs. CIN: Made three solo stops...Recorded second career sack, dropping QB for an 18-yard loss...Credited with a pass defensed...(11/26) @ DAL: Had one tackle...(12/6) @ PIT: Assisted on a tackle...Had one pass defensed...(12/13) vs. WAS: Had a season-high two passes defensed...(12/20) @ DEN: Tied a season high with four solo tackles...(1/3/10) vs. BAL: Started at CB...Had three total tackles and a pass defensed...2008; Saw action in 15 games with four starts...Credited with 16 tackles and five passes defensed...(9/8) vs. DEN: Started at CB and saw action on special teams...Made one solo tackle...(9/14) @ KC; Collected two solo tackles...(9/21) @ BUF; Recorded two solo tackles and an assist...(9/28) vs. SD: Inactive due to injury...(10/12) @ NO: Saw action at CB and on special teams...(10/19) vs. NYJ: Recorded one solo tackle and one pass defensed...(10/26) @ BAL: Credited with one pass defensed...(11/2) vs. ATL: Saw action at CB...(11/9) vs. CAR: Had one solo tackle...(11/16) @ MIA: Started at CB...Made three solo tackles...(11/23) @ DEN: Posted three solo tackles...Had one pass defensed...(11/30) vs. KC: Had one solo tackle...(12/4) @ SD: Saw action at CB and on special teams...(12/14) vs. NE: Assisted on one tackle...(12/21) vs. HOU: Had one solo tackle and one pass defensed...(12/28) @ TB: Assisted on a tackle...2007: Played in all 16 games, starting the last 14...Set career highs with 42 tackles, seven passes defensed and three interceptions...(9/9) vs. DET: Made a crucial interception and returned it 31 yards to set up the Raiders four-play, 27-yard touchdown drive...Had one solo tackle...(9/16) @ DEN: Recorded two solo tackles...(9/23) vs. CLE: Recorded one solo tackle and one pass defensed...(9/30) @ MIA: Intercepted pass at the Raiders 2-yard line to end a Miami scoring bid...Recorded three solo tackles...(10/14) @ SD: Made one solo tackle...(10/21) vs. KC: Intercepted a pass in Raiders territory to halt the Chiefs drive...Recorded one solo tackle...(10/28) @ TEN: Recorded one solo tackle and an assist...(11/4) vs. HOU: Had one solo tackle and an assist...(11/11) vs. CHI: Recorded three solo tackles...(11/18) @ MIN: Had seven solo tackles...(11/25) @ KC: Recorded two solo tackles and an assist...(12/2) vs. DEN: Recorded two solo tackles and one assist...Had two passes defensed...(12/9) @ GB: Had two solo tackles and an assist...(12/16) vs.IND: Recorded one solo tackle and two assists...(12/23) @ JAX: Had four solo tackles...(12/30) vs. SD: Recorded three solo tackles and one pass defensed...2006: Contributed solid minutes as a reserve DB for the Silver and Black...Had 15 tackles, one interception and defensed two passes...Also finished with seven tackles on special teams, tying him for second place on the kick coverage units...(9/11) vs. SD: Recorded two tackles...(9/17) @ BAL: Notched three tackles...(10/1) vs. CLE: Recorded two tackles and contributed on special teams...(10/8) @ SF: Made his first NFL start...Got his first career interception and five tackles...(10/15) @ DEN: Registered one tackle and defensed one pass...(11/26) @ SD: Recorded one tackle and two special teams tackles...(12/3) vs. HOU: Recorded one special teams tackle...(12/17) vs. STL: Recorded one tackle...(12/23) vs. KC: Recorded one tackle...(12/31) @ NYJ: Recorded three tackles...2005: Played in 15 games with two starts at CB in rookie year...Finished season with 25 tackles, including 23 solo stops, one sack for a 4-yard loss and a pair of pass deflections...Also saw extensive action on special teams...(9/8) @ NE: Made his NFL debut in the season opener...Played at CB and recorded five solo tackles...Also played on special teams...(9/18) vs. KC: Made first career start at CB when the Raiders opened with a "nickel" package...Registered one solo tackle and an assist...(10/16) vs. SD: Contributed two solo tackles...(10/23) vs.BUF: Recorded two solo tackles...(10/30) @ TEN: Registered one solo tackle, stopping QB short of the first down marker on third down late in the game...(11/20) @ WAS: Recorded one solo tackle...(12/11) @ NYJ: Recorded one solo tackle...(12/18) vs. CLE: Had four total tackles, three solo stops, one sack for a loss of four yards and two passes defensed...(12/24) @ DEN: Started at CB, registering four solo tackles...(12/31) vs. NYG: Finished the game with a pair of solo tackles...Selected by the Raiders in the second round (38th overall) of the 2005 NFL Draft.

COLLEGE: A standout cornerback and one of the top sprinters in Conference USA at the University of Houston...Played in 47 games for the Cougars, starting 27...Recorded 111 solo tackles with three stops for losses of 15 yards, seven interceptions for 96 yards in returns, 23 pass breakups, a fumble recovery, a blocked kick and three kickoff returns for 36 yards...All-Conference USA third team choice as a senior in 2004...Started all year at RCB, making a career-high 60 tackles (53 solo) with two stops for losses of eight yards and a fumble recovery...Intercepted two passes for 37 yards in returns...Also deflected eight passes...Named

2004 Conference USA Men's Indoor Track Athlete of the Year after winning the 60- and 200-meter dashes and qualified to compete in the 60- and 200-meter dashes at the NCAA Indoor Championships for the second consecutive year...Won the 200 meters at the NCAA Midwest Regional Championships for the second straight year...Started the team's first nine games as a junior in 2003 and the Hawaii Bowl at RCB...Recorded 28 tackles (21) with a fumble recovery...Tied for the team lead with a career-high four interceptions for 44 yards in returns... Deflected eight passes and blocked a kick...Qualified to compete in the 60- and 200-meter dashes for the 2003 NCAA Indoor Championships...Earned NCAA Outdoor All-American honors after finishing third in the 200 meters at the 2003 NCAA Outdoor Meet...Played in 11 games as a sophomore in 2002, starting at weak side CB in the final two contests vs. South Florida and Louisville...Finished with 22 tackles (19), a stop for a 7-yard loss and two pass deflections...Made five solo tackles vs. South Florida and collected eight tackles (seven) with a pass deflection vs. Louisville...Played in 11 games with four starts as a freshman...Recorded 26 tackles (18) with an interception and five pass deflections...Returned an interception 15 yards in the Texas clash, adding four tackles...Sports Administration major.

PERSONAL: At Connally (Pflugerville, Texas) High School, was a unanimous all-district selection and earned All-American honors in track...Ran the ninth-fastest time in the 200 meters nationally as a junior...State qualifier in both the 200 meters and 4x400-meter relay team.

YEAR	TEAM	GP	GS	SACKS	YDS	FF	FR	INT	YARDS	PD
2005	OAK	15	2	1.0	4.0	0	0	0	0	2
2006	OAK	16	2	0.0	0.0	0	0	1	6	1
2007	OAK	16	14	0.0	0.0	0	0	3	31	7
2008	OAK	15	4	0.0	0.0	0	0	0	0	5
2009	OAK	16	1	1.0	18.0	0	0	0	0	7
NFL TO	NFL TOTALS 78		23	2.0	22.0	0	0	4	37	22

CAREER SINGLE GAME HIGHS

Interceptions: 1, four times, last (10/21/07) vs. KC

Tackles: 7 (11/18/07) @ MIN

Sacks: 1, twice, last (11/22/09) vs. CIN **Sack Yards:** 9 (11/22/09) vs. CIN

Passes Defensed: 2, three times, last (12/13/09) vs. WAS



SAMSON SATELE

BORN: 11/29/84 6-3 300

64 c

RAIDERS: 2 NFL: 4

COLLEGE: HAWAII

Miami. 2007-08.

Acquired by Raiders via trade with Miami in March, 2009.

PRO: Durable center has played in 47 games with 44 starts in three NFL seasons...2009: Played in 15 games, starting the final 12 games of the season at C...(9/14) vs. SD: Made Raiders debut, playing on special teams...(9/20) @ KC: Saw first action at C...Blocked successfully on game-winning drive that culminated in a 5-yard touchdown run by Darren Mc-Fadden with just over a minute remaining in regulation...(10/4) @ HOU: Saw time on special teams...(10/11) @ NYG: Made first start of the season at C...Blocked on a 5-yard touchdown run by RB Michael Bush...(10/18) vs. PHI: Held the line as Raiders passed for 224 yards, including an 86-yard touchdown to TE Zach Miller...Helped Raiders rush for 116 yards as a team...(10/25) vs. NYJ: Part of a line that helped the Raiders average 6.3 yards per rushing attempt...(11/1) @ SD: Blocked on a 3-yard touchdown dive...(11/15) vs. KC: Contributed

to a running game that amassed 182 yards on the ground — including a 119-yard performance by Bush...Blocked on a 1-vard touchdown dive...(11/22) vs. CIN: Part of a unit that didn't allow a sack or tackle for a loss...(11/26) @ DAL: Helped a Raider running game that totaled 124 rushing vards (5.2 avg.)...(12/6) @ PIT: Anchored the line as QB Bruce Gradkowski passed for 308 yards and three touchdowns...Part of an offensive unit that drove 88 yards to score the game-winning touchdown with nine seconds left in regulation...(12/13) vs. WAS: Blocked on a 1-yard touchdown run...(12/20) @ DEN: Aided Raiders running backs in racking up a season-high 241 yards rushing on 34 carries (7.1)...Helped Bush total 133 yards on the ground...Part of a line that limited the Broncos to just one sack...Blocked on a game-winning 62-yard touchdown drive late in the fourth quarter...(12/27) @ CLE: Provided protection as QB Charlie Frye passed for a career-high 333 yards...(1/3/10) vs. BAL: Started 12th straight game at C as Raider QBs combined to pass for 282 yards...2008: Started 16 games at C...Helped Dolphins rank 10th in the NFL in passing and 11th in rushing...(12/14) vs. SF: Started at C...Saw first career action at G in a reserve role...Postseason: (1/4/09) vs. BAL: Made playoff debut, starting at C in AFC Wild Card Game...2007: Started 16 games at C...Became first rookie in Dolphins history to start every regular season game at C...An all-rookie selection by several media outlets...Participated in every offensive snap in 15 of 16 regular season contests...Became just the fourth NFL rookie in a decade to start every game at center...(9/9) @ WAS: Started at C and became first rookie in Dolphins history to start at C on opening day...Selected by the Dolphins in the second round (60th overall) of the 2007 NFL Draft.

COLLEGE: A four-year letterwinner at Hawaii...Started each of the 53 games in which he played during his career, marking a streak that was the longest among active players in college football in 2006...Served as a team captain as a senior, starting all 12 games at center...A first team All-Western Athletic Conference selection...Helped spearhead an offense that led the nation in total offense (559.2 ypg), passing offense (441.3) and scoring (46.9 ppg)...Started all 12 games at left guard his junior year and was a first team All-WAC pick... Helped Hawaii rank second in the nation in passing offense (384.3) and 11th in total offense (476.2) as a junior...Started all 13 games as a sophomore, including 10 at left guard and three at center...Made the first start of his college career at left tackle...Final 13 starts of his freshman season were at left guard, as he garnered second team all-conference accolades... Redshirted as a true freshman in 2002...Majored in Sociology.

PERSONAL: Attended Kailua (Hawaii) High School where he was a first team all-state offensive lineman as a senior...A three-time letterwinner in basketball and track, performing the shot put and the discus...Named the school's athlete of the year as a junior...Nephew of former University of Hawaii and San Diego Chargers linebacker Alvis Satele.



CHAZ SCHILENS

81 WR

BORN: 11/7/85 6-4 225 RAIDERS: 3 NFL: 3 COLLEGE: SAN DIEGO STATE

Raiders 7th round pick in 2008.

PRO: Athletic pass catcher has led all Raiders wide receivers with 44 receptions in two seasons...Career totals include 591 receiving yards and four touchdowns in 24 games (14 starts)...2009: Returned to starting lineup after missing first eight games due to injury... Ranked third on the team with 29 receptions for 365 yards and two touchdowns...Inactive from 9/14-11/1...(11/15) vs. KC: Made first start of the season at WR...Had three receptions for 27 yards...(11/22) vs. CIN: Had two receptions for 41 yards...(11/26) @ DAL: Registered two receptions for 32 yards...(12/6) @ PIT: Posted three receptions for 45 yards...Caught an 11-yard touchdown pass from QB Bruce Gradkowski in the fourth guarter...(12/13) vs.

WAS: Caught two passes for 20 yards...(12/20) @ DEN: Led team with five receptions for 37 yards...Hauled in game-winning, 11-yard touchdown pass late in the fourth quarter...(12/27) @ CLE: Had four receptions for 64 yards...(1/3/20) vs. BAL: Set career highs with eight receptions for 99 yards...**2008:** Played in all 16 games with six starts...Hauled in 15 passes for 226 yards with two touchdowns...Ranked fourth among NFL rookies with 15.1 yards per reception...(9/8) vs. DEN: Made NFL debut at WR...Had two receptions for 29 yards...(10/12) @ NO: Saw time at WR and caught one pass for nine yards...(10/19) vs. NYJ: Made first start at WR...Had two receptions for 10 yards...(10/26) @ BAL: Started at WR...Had three receptions for 76 yards...Hauled in a career-long 60-yard pass...(11/2) vs. ATL: Started at WR...(11/9) vs. CAR: Started at WR...Had first career rush for minus-2 yards...(11/16) @ MIA: Started at WR...(12/14) vs. NE: Had one reception for four yards...(12/21) vs. HOU: Matched a season high with three receptions for 52 yards...Had first career touchdown reception on a 20-yard pass in the game's opening drive...(12/28) @ TB: Had three receptions for 46 yards...Had a 3-yard touchdown reception in the second quarter...Selected by the Raiders in the seventh round (226th overall) of the 2008 NFL Draft.

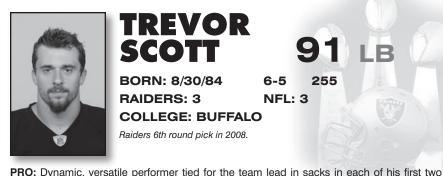
COLLEGE: Played in 39 games and caught 103 passes for 1,603 yards and seven touchdowns at San Diego State...Caught at least 34 passes in each of his last three college seasons...As a senior, caught 35 passes for 679 yards and three touchdowns while starting at wide receiver...Set a school record with a 97-yard touchdown catch vs. Texas Christian...In 2006, started all 12 games at wide receiver and placed first in yards per catch (14.2) and second on the team in receptions (34) and receiving yards (483)...Caught six passes for 67 yards with a long of 20 yards vs. UTEP...First touchdown of the year came on a 49-yard reception against Air Force...Had five receptions for 69 yards vs. Cal Poly...Caught a 60-yard pass for a touchdown at Wyoming...Had a season-high seven receptions for 56 yards at New Mexico...Team's starting flanker as sophomore and also saw action on special teams, recording six tackles...Played in all 12 games, starting seven...First career 100-yard receiving game came at Hawaii, logging eight catches for 119 yards and a touchdown...Had six catches for 85 yards, including his first career touchdown (20 yards), at Colorado State... Posted three catches against TCU, Ohio State and Air Force and had four catches for 42 yards at Utah...Logged his first career reception in the third guarter against UCLA...Ended up with a pair of catches for 25 yards vs. the Bruins...Saw duty in three games as redshirt freshman in 2004...Anthropology major.

PERSONAL: An all-region pick as a free safety and receiver at Highland (Gilbert, Ariz.) High School...Caught 35 passes for 648 yards...Recorded 53 tackles with six interceptions on defense...Credited with four pass breakups and caused three fumbles...Also earned four varsity letters in baseball and was an all-region selection as an outfielder...Invited to the state of Arizona all-star football game...Selected in the Major League Baseball Draft by the Detroit Tigers out of high school.

					F	RECEIV	ING						
YEAR	TEAM	GP	GS	NO	YDS	AVG	LG	TD	ATT	YDS	AVG	LG	TD
2008	OAK	16	6	15	226	15.1	60	2	1	-2	-2.0	-2	0
2009	OAK	8	8	29	365	12.6	25	2	-	-	-	-	-
NFL TOTALS 24 14 44				591	13.4	60	4	1	-2	-2.0	-2	0	

CAREER SINGLE GAME HIGHS Receptions: 8 (1/3/10) vs. BAL Receiving Yards: 99 (1/3/10) vs. BAL Longest Reception: 60 (10/26/08) @ BAL

Receiving Touchdowns: 1, four times, last (12/20/09) @ DEN



TREVOR SCOTT

BORN: 8/30/84 6-5 **RAIDERS: 3** NFL: 3

COLLEGE: BUFFALO Raiders 6th round pick in 2008.

seasons...Excelled following a move from DE to OLB last year...2009: Played in all 16 games with six starts at OLB...Tied for the team lead with seven sacks and 11 tackles for a loss...Posted 43 total tackles (38 solo)...(9/14) vs. SD: Had four solo tackles...(9/20) @ KC: Registered a tackle on special teams...Credited with a quarterback hurry...(9/27) vs. DEN: Posted two tackles (one)...(10/11) @ NYG: Had a solo tackle on defense...Made two special teams tackles...(10/18) vs. PHI: Recorded two sacks for losses totaling 19 yards...Sacks came on back-to-back first quarter series...Performance marked his third career multiplesack game...(10/25) vs. NYJ: Registered one solo tackle...(11/15) vs. KC: Recorded three solo tackles...(11/26) @ DAL: Made first career start at OLB...Led team with six solo tackles, including three tackles for a loss...Posted fourth career multiple-sack game, dropping QB twice for losses totaling 10 yards...Credited with three quarterback hurries...(12/6) @ PIT: Started at OLB...Had three total tackles including two for a loss...Recorded fifth sack of the season...(12/13) vs. WAS: Started at OLB...Posted five tackles (four)...Recorded his sixth sack of the season for a 6-yard loss...(12/20) @ DEN: Started at OLB...Had one solo tackle...(12/27) @ CLE: Started at OLB...Recorded five solo tackles...(1/3/10) vs. BAL: Started at OLB...Recorded six tackles (five)...Registered seventh sack of the season...2008: Played in all 16 games at DE and on special teams...Tied for the team and NFL lead among rookies with five sacks...Totaled 24 tackles (19)...Ranked second on the team with nine special teams tackles...Also forced one fumble...(9/8) vs. DEN: Made NFL debut on special

teams...(9/21) @ BUF: Recorded a tackle on special teams...(9/28) vs. SD: Tallied one tackle on special teams...(10/12) @ NO: Saw time at DE and on special teams...Recorded one tackle...(10/19) vs. NYJ: Saw significant action at DE and on special teams...Recorded two sacks for losses totaling 13 yards...Recorded first career sack in the third guarter, dropping QB for a 5-yard loss and forcing a fumble...Second sack was for an 8-yard loss in overtime...Collected a season-high six total tackles...Contributed a special teams stop...(10/26) @ BAL: Posted two special teams tackles...(11/2) vs. ATL: Recorded third sack of the season, dropping QB for a 6-yard loss...Totaled three solo tackles...(11/9) vs. CAR: Made one solo stop on special teams...(11/23) @ DEN: Posted one solo tackle...(12/4) @ SD: Made one tackle on special teams...(12/14) vs. NE: Notched second two-sack game of the season...Got to QB twice for losses totaling eight yards...Collected five total tackles, including four solo stops...Had three tackles for a loss...(12/28) @ TB: Assisted on one tackle...Se-

COLLEGE: Starter at defensive end in final two college seasons at the University of Buffalo after spending first two years as a tight end...Recorded 10 sacks as a senior, the most by a Bulls defender since the team joined NCAA Division 1-A in 1999 and fourth in program history...Added 15 tackles for a loss...In 2006, started all 12 games at defensive end and in his first year playing the position, led the Bulls with nine sacks and also recorded 45 tackles... Named the team's best defensive lineman in 2006 after totaling a team-best 13.5 tackles for loss...Recorded two sacks at Northern Illinois and registered 1.5 sacks and recovered a fumble against Miami (Ohio)...Had two sacks and three quarterback hurries against Kent State... Earned two sacks and blocked a kick at Wisconsin...Recorded a season-high eight tackles against Central Michigan...As a sophomore, played in seven games as a reserve tight end and had eight catches for 55 yards...Had a career-best six catches for 42 yards, including a season-high 21-yarder at Western Michigan...Had a catch for six yards at Syracuse and a

lected by the Raiders in the sixth round (169th overall) of the 2008 NFL Draft.

catch for seven yards at Toledo...Added a pair of special teams tackles...As a redshirt freshman in 2004, played in 10 games, highlighted by a 42-yard catch during the Bulls win over Central Michigan...Saw action in three of the four games in which Buffalo compiled 200-plus rushing yards: vs. Central Florida, at Marshall and against Central Michigan...Recorded two tackles against Kent State, Central Michigan and at Connecticut...Sociology major

PERSONAL: Two-time All-Northern selection at Potsdam (N.Y.) High while playing tight end and outside linebacker...Earned two letters and was twice named captain...Team Most Valuable Player as a junior and senior and was a Watertown Daily Times first team selection... Also earned four letters in track and field and two in basketball...Caught the game-winning touchdown and two-point conversion in the final 30 seconds of a high school game with Potsdam to win by a point.

YEAR	TEAM	GP	GS	SACKS	YDS	FF	FR
2008	OAK	16	0	5.0	27.0	1	0
2009	OAK	16	6	7.0	47.0	0	0
NFL TO	TALS	32	6	12.0	74.0	1	0

CAREER SINGLE GAME HIGHS

Tackles: 6, three times, last (1/3/10) vs. BAL Sacks: 2, four times, last (11/26/09) @ DAL Forced Fumbles: 1 (10/19/08) vs. NYJ

SACK MAN

In just two seasons, Trevor Scott has established himself as a top pass rusher. In fact, no Raider has more quarterback sacks over the last two years than Scott.

	PLAYER	POS	SKS
1)	Trevor Scott	DE/LB	12.0
2)	Tommy Kelly	DT	7.0
3)	Greg Ellis	DE	7.0
4)	Jay Richardson	DE	6.0
5)	Gerard Warren	DT	6.0



RICHARD SEYMOUR

92 DE

BORN: 10/6/79 6-6 310 RAIDERS: 2 NFL: 10

COLLEGE: GEORGIA

New England, 2001-08.

Acquired by Raiders via trade with New England in September, 2009.

PRO: Pro Bowl defensive end joined the Raiders via trade after eight seasons with the New England Patriots...Was named an alternate for the 2010 Pro Bowl...Earned five straight Pro Bowl selections from 2002-06...Was part of three Super Bowl Champion teams as a member of the Patriots...Career totals include 43 sacks in 127 games, 404 total tackles and two interceptions...**2009:** Started all 16 games in his first season with the Silver and Black...Totaled four sacks, 47 tackles (30 solo), three passes defensed and one forced fumble...(9/14) vs. SD: Made Raiders debut on "Monday Night Football"...Recorded two sacks for losses totaling seven yards...Racked up a season-high six tackles (three)...(9/20) @ KC: Had three tackles (two) including one for a loss...(9/27) vs. DEN: Made three solo tackles...(10/4) @ HOU: Totaled five tackles (two) including

ing one for a loss...(10/11) @ NYG: Had two tackles (one)...(10/18) vs. PHI: Posted four solo tackles including three stops for a loss...Registered two sacks, dropping QB twice for losses totaling 13 yards...Credited with one pass defensed and forced a fumble...(10/25) vs. NYJ: Had two solo tackles...(11/1) @ SD: Assisted on three tackles...(11/15) vs. KC: Had two solo tackles and one pass defensed...(11/22) vs. CIN: Started at DE...(11/26) @ DAL: Had three total tackles including one for a loss...(12/6) @ PIT: Assisted on two tackles...(12/13) vs. WAS: Recorded two tackles (one)...(12/20) @ DEN: Had one solo tackle...(12/27) @ CLE: Posted three total tackles (two)...(1/3/10) vs. BAL: Matched a season high with six tackles (five)...Added a pass defensed...2008: Started the first 15 games of the season and tied his career high with a team-leading eight sacks...Also led the team with 17 quarterback hurries...Finished eighth on the team with 63 tackles (34)...(10/5) @ SF: Started at defensive end while playing in his 100th career game...(10/12) @ SD: Tied for the team lead with five tackles...(10/20) vs. DEN: Tallied a season high, and tied a career high, with two sacks...Dragged down Denver QB twice for losses of six and seven yards...(10/26) vs. STL: Tallied seven tackles and four guarterback hurries and one sack...Five of his seven tackles came on plays that resulted in a loss or no gain...(11/9) vs. BUF: Tallied his fifth sack of the season, dropping QB for a 6-yard loss...(11/13) vs. NYJ: Tallied 10 tackles (four), including his sixth sack of the season...Sacked QB for a 9-yard loss...(11/23) @ MIA: Hauled down Dolphins QB for a 4-yard loss... Tallied two quarterback hurries and tied for the team lead with six tackles (five)...(11/30) vs. PIT: Teamed up to sack QB for a 7-yard loss...(12/7) @ SEA: Pounced on fumble created off of a strip-sack in the fourth quarter to help seal the Patriots win...(12/21) vs. AZ: Combined on a sack for a 7-yard loss...2007: Played in nine games while making eight starts at DE...Activated from the reserve/PUP list on 10/27...(10/28) vs. WAS: Saw his first action of the season in a reserve role at DE...Tallied two tackles...(11/4) @ IND: Started at DT...Got his hand on a 50-yard field goal attempt for his sixth career and fifth regular season blocked kick...Stuffed RB for a 1-yard loss in the fourth quarter...Registered five tackles (four)...(11/18) @ BUF: Started at defensive end...Notched one solo tackle...(11/25) vs. PHI: Started at DE...Tallied one tackle...(12/3) @ BAL: Started at DE...Contributed five solo tackles...(12/9) vs. PIT: Started at defensive end...Tallied five tackles...(12/16) vs. NYJ: Tallied two solo tackles, a half-sack, one pass defensed and a team-high three quarterback hits...Teamed on a 13-yard sack of Jets QB...(12/23) vs. MIA: Recorded a sack and a quarterback hurry while making four tackles...Chased down Dolphins QB for an 8-yard sack...(12/29) @ NYG: Contributed four tackles (two)...Postseason: (1/12/08) vs. JAX: Started at DE...Tied for the team lead with nine tackles (four) in the AFC Divisional Playoff...(1/20/08) vs. SD: Made one tackle in the AFC Championship Game...Super Bowl XLII (2/3/08) vs. NYG: Started at DE...Made seven tackles (three)...2006: Saw action in all 16 games with 15 starts...(9/10) vs. BUF: Collected five tackles (four) and a sack...Sacked QB for a 6-yard loss on a critical third-and-two play in the fourth quarter...(9/17) @ NYJ: Notched five tackles (three), 1.5 sacks, a pass defensed and a quarterback hurry...Ended the Jets second drive by batting down a pass at the line of scrimmage...Halted another Jets drive with a sack at the end of the second quarter...(9/24) vs. DEN: Tallied seven tackles (two) and a team-high three guarterback hurries...(10/1) vs. CIN: Started at DT...Had three tackles and a pass defensed...(10/8) vs. MIA: Registered a tackle...(10/22) @ BUF: Only played in the first half after leaving the game with an injury...(10/30) @ MIN: Saw significant action in a reserve role on the defensive front...Registered a half-sack, a quarterback hurry and a pass defensed...Provided pressure in the pocket, causing QB to throw a pass that was intercepted in the second guarter...Teamed up to drop QB for a 2-yard sack in the fourth guarter...(11/5) vs. IND: Collected three tackles and a quarterback hurry...(11/19) @ GB: Notched four tackles (three) in a road victory...(11/26) vs. CHI: Collected four tackles (two), a sack, a pass defensed, a blocked field goal and a fumble recovery...Blocked a 45-yard field goal attempt...Recovered a fumble when QB botched the snap on a third-and-five play...Sacked QB for a 5-yard loss in the third quarter...Batted down a pass at the line of scrimmage...(12/3) vs. DET: Batted down a pass at the line of scrimmage...(12/10) @ MIA: Collected five tackles (three)...Stuffed RB for a 2-yard loss on a rush in the third quarter...(12/17) vs. HOU: Collected an interception and one pass defensed... Deflected a pass into the air and then intercepted it at the Houston 24-vard line in the first quarter...(12/24) @ JAX: Notched two solo tackles and a pass defensed...Batted down a pass at the line of scrimmage...(12/31) @ TEN: Posted three tackles (one)...Teamed to stuff RB for a 3-yard loss on a rush up the middle in the third quarter... Postseason: (1/7/07) vs. NYJ: Notched four solo tackles, a sack and two guarterback hurries in the AFC Wild Card Game...Sacked QB for an 8-yard loss on the Jets final play of the game...(1/14/07) @ SD: Made the start at DE and posted

a solo tackle in the AFC Divisional Playoff Game...(1/21/07) @ IND: Notched three tackles (one) and a quarterback hurry in the AFC Championship Game...2005: Selected to his fourth Pro Bowl...Saw action in 12 games, starting every game in which he played...Totaled four sacks and four passes defensed...(9/8) vs. OAK: Led the team with eight tackles (six) and a pass defensed... Batted down a pass on third-and-11 in the second quarter...(9/18) @ CAR: Led the team with four solo tackles...(9/25) @ PIT: Had four tackles, including two sacks for 17 yards and a pass defensed...Sacked QB for a 9-yard loss with a pass rush up the middle in the second guarter... Knocked down a pass in the fourth quarter...Collected his second sack when he dropped QB for an 8-yard loss in the fourth quarter...(10/2) vs. SD: Registered five tackles (three)...(10/9) @ MIA: Had a pass defensed...Batted down a pass at the line of scrimmage in the second quarter...(11/20) vs. NO: Collected five tackles (two)...(11/27) @ KC: Had three tackles (two) and a forced fumble...Forced a fumble at the Kansas City 17-yard line in the fourth quarter...(12/4) vs. NYJ: Recorded a pass defensed...(12/11) @ BUF: Registered three tackles, including a sack...Teamed up to stuff RB for a 2-yard loss on a rush off right guard in the first quarter...Sacked QB for a 7-yard loss with a fierce pass rush up the middle in the third quarter...(12/17) vs. TB: Collected four tackles (three)...(12/26) @ NYJ: Recorded five tackles, a sack and a fumble recovery...Sacked QB for a 9-yard loss in the third quarter...Recovered a fumble in the fourth quarter...(1/1/06) vs. MIA: Saw limited action on the defensive front and notched two solo tackles...Postseason: (1/7/06) vs. JAX: Registered two tackles (one), a fumble recovery and a half-sack in the AFC Wild Card Game...Recovered a fumble in the second quarter...Teamed on a sack for a 7-yard loss in the fourth quarter...(1/14/06) @ DEN: Led the team with six tackles (three) and a sack in the AFC Divisional Playoff Game...Dropped QB for a sack in the fourth quarter...2004: Named to his third straight Pro Bowl...Named first team All-Pro by the Associated Press, Football Digest, College & Pro Football Weekly, the PFWA and The Sporting News...Finished tied for third on the team with five sacks...Registered his first career touchdown in the Patriots victory at Buffalo (10/3/04)...Recorded a sack in Super Bowl XXXIX...(9/9) vs. IND: Notched six tackles (two)...(9/19) @ AZ: Registered one tackle...(10/3) @ BUF: Tallied three tackles (two), a sack and a fumble recovery that he returned for a touchdown...Registered his first career touchdown when he scooped up a fumble and rumbled 68 yards for the game-clinching score in the fourth quarter...Sacked QB for an 8-yard loss in the fourth guarter...(10/10) vs. MIA: Tallied one sack...Dropped QB for a 7-yard sack in the first quarter...(10/17) vs. SEA: Registered two tackles (one) and a pass defensed... Deflected a pass that was intercepted in the first quarter...(10/24) vs. NYJ: Collected three solo tackles...Teamed up to stop RB for a 3-yard loss on third-and-five late in the fourth quarter...(10/31) @ PIT: Notched a career-high 16 tackles (eight) according to unofficial press box stats...(11/7) @ STL: Collected four tackles (four), including a sack...Sacked QB for a 9-yard loss in the fourth quarter...(11/22) @ KC: Recorded six tackles (three) in a "Monday Night Football" victory...(11/28) vs. BAL: Registered three solo tackles, including a sack...Sacked QB for a 6-yard loss in the fourth quarter...(12/5) @ CLE: Notched four solo tackles and a forced fumble...Caused RB to fumble, as the ball was scooped up for a 41-yard return for a touchdown in the third guarter...(12/12) vs. CIN: Tallied three tackles...(12/20) @ MIA: Registered three tackles and a sack...Sacked QB in the fourth quarter...(12/26) @ NYJ: Notched one solo tackle...Postseason: (1/16/05) vs. IND: Inactive...(1/23/05) @ PIT: Inactive...Super Bowl XXXIX (2/6/05) vs. PHI: Returned from injury to see significant action as a reserve on the defensive line... Tackled RB for a 2-yard loss on his first play of the game...Sacked QB for a 6-yard loss in the third quarter...Knocked down a pass at the line of scrimmage in the fourth guarter...Helped to hold Philadelphia to 45 rushing yards on 17 carries (2.6 avg.)...2003: Earned second Pro Bowl berth...Finished second on the team with a careerhigh 8.0 sacks...Was in on a sack in a team-leading nine games...Ranked fourth on the team with a career-high 80 tackles (45)...Named AFC Special Teams Player of the Week on two occasions, for his performances in Week 7 and the Divisional Playoffs...Named an All-Pro by the Associated Press, Sports Illustrated and ESPN.com...(9/7) @ BUF: Tallied five tackles (three), including a 7yard sack in the second quarter...(9/28) @ WAS: Finished the game with two tackles...(10/5) vs. TEN: Recorded four tackles, including a sack...Sacked QB for a 7-yard loss during the Titans final drive...(10/12) vs. NYG: Recorded a sack and made two pass deflections that led to interceptions...Deflected a pass at the line of scrimmage on the first play of the game that was intercepted...Tipped another pass that was also picked off...Sacked QB for a 5-yard loss...(10/19) @ MIA: Named AFC Special Teams Player of the Week after blocking a potential game-winning 35-vard field goal with two minutes remaining in the game...(10/26) vs. CLE: Tallied four tackles (two) and a half-sack...Teamed to sack QB for an 8-yard loss in the fourth quarter...(11/16) vs. DAL: Registered five tackles (four), including a sack...Dropped QB for a 3-yard loss in the fourth guarter...(11/23) @ HOU: Recorded four tackles, four passes defensed and a sack...Sacked QB for an 8-yard loss on third-and-two...(11/30) @ IND: Had four tackles (two)...(12/7) vs. MIA: Tallied five tackles (three), including a sack...Sacked QB for a 13-yard loss on third-and-20 in the fourth quarter...(12/14) vs. JAX; Collected eight tackles (four) and a sack...Sacked QB for a 6-vard loss...(12/20) @ NYJ: Registered three tackles (two), a shared sack and a pass defensed...Combined to sack QB for a 7-yard loss in the fourth quarter...Postseason: (1/10/04) vs. TEN: Named AFC Special Teams Player of the Week after tallying five tackles (two) and a blocked field goal in the AFC Divisional Playoff Game...Blocked a 31-yard field goal attempt with a strong push up the middle in the second quarter...(1/18/04) vs. IND: Posted three tackles and one pass defensed in AFC Championship Game...Super Bowl XXXVIII (2/1/04) vs. CAR: Collected two solo tackles, a fumble recovery and a pass defensed...Recovered a fumble after the ball was forced loose with a blind side sack in the second guarter...2002: Earned his first Pro Bowl selection while starting all 16 games at DT...Tied for the team lead with 5.5 sacks...Blocked two field goal attempts...(9/9) vs. PIT: Sacked QB for a 10-yard loss on "Monday Night Football"... Also dropped QB for a 3-yard loss on a quarterback draw play...Tied a career high with four assisted tackles...(9/22) vs. KC: Tallied second sack of the season, bringing down QB for a 4-yard loss...(9/29) @ SD: Finished second on the team with six tackles (five)...Helped block a San Diego 50-yard field goal attempt in the fourth quarter...(11/3) @ BUF: Sacked QB for a loss of eight yards in the second quarter...(11/17) @ OAK: Recorded five tackles (two) and notched fourth sack of the season...Brought down QB for a loss of eight yards...Blocked a 49-yard field goal attempt in the fourth guarter...(11/24) vs. MIN: Started at nose tackle and shared a sack, blocked a field goal and recovered a fumble...Blocked a 43-yard field goal attempt on Minnesota's first series of the game...Teamed to sack QB for a 4-yard loss...Recovered a fumble...(12/8) vs. BUF: Recorded an interception and a sack to go along with four tackles (three)...Grabbed a pass that had been tipped and returned it six yards to the Buffalo 9-yard line...Sacked QB for a loss of 10 yards...(12/29) vs. MIA: Notched six tackles (five)...Teamed to break into the Dolphins backfield and stuff RB for a loss of five yards on third down in the fourth guarter...2001: Played in 13 regular season games on the defensive line, including 10 starts...Amassed 44 tackles (25), including three sacks...Voted to Pro Football Weekly All-Rookie Team...Totaled 11 tackles (seven) in the postseason, including one sack in Super Bowl XXXVI...(9/23) vs. NYJ: Made his NFL debut and recorded four tackles...(9/30) vs. IND: Recorded two tackles as the Patriots defense limited the Colts offense to 82 yards rushing...(10/7) @ MIA: Established a career high with seven tackles (four)...(10/14) vs. SD: Recorded two tackles...(11/4) @ ATL: Started at NT and recorded his first career sack when he brought down QB for a 6-yard loss...(11/11) vs. BUF: Started at DT and tied his career high with seven tackles (five)...(11/25) vs. NO: Started at DT and recorded three tackles...Blocked a 43-yard field goal attempt in the first quarter...(12/2) @ NYJ: Started at DT and recorded three tackles, including a sack for a 6-yard loss...(12/9) vs. CLE: Recorded his third sack of the season and his second in as many weeks when he brought down QB for a 6-yard loss...(12/22) vs. MIA: Collected four tackles...(1/6/02) @ CAR: Recorded his first career fumble recovery...Postseason: (1/19/02) vs. OAK: Credited with five tackles in AFC Divisional Playoff Game...(1/27/02) @ PIT: Made his first career postseason start at DT and recorded three tackles in the AFC Championship Game...Super Bowl XXXVI (2/3) vs. STL: Recorded three tackles, including his first career postseason sack when he brought down QB for a 7-yard loss...Selected by the Patriots in the first round (sixth overall) of the 2001 NFL Draft.

COLLEGE: A four-year letterwinner at Georgia...Played in 41 games for the Bulldogs, earning 25 starting assignments...Finished his career with 223 tackles (106 solo), 9.5 sacks, 25.5 tackles for losses and 35 quarterback pressures...Two-time All-Southeastern Conference first team pick (1999-00)...Led his team in both his senior and junior years with 10 and 10.5 tackles for losses, respectively...Named SEC Player of the Week twice during his career...As a senior, was named All-American first team selection by the American Football Coaches Association and Walter Camp, earning second team honors from The Sporting News...Voted All-Southeastern Conference first team pick...Started 10 games at right defensive tackle, recording 78 tackles (35) and a team-leading 10.5 tackles for loss...Added 1.5 sacks for a loss of 6.5 yards...Credited with 13 quarterback pressures...Earned SEC Player of the Week honors following a nine-tackle, one-sack performance against Tennessee...Bulldog defense limited Arkansas to only 52 yards rushing on 26 carries (2.0 avg.), the lowest total allowed in 2000...Accumulated nine tackles, including a

2-yard sack and two stops behind the line of scrimmage to earn SEC Player of the Week honors in a 21-10 win over Tennessee...As a junior, named an All-SEC first team selection...Started all 11 games at right defensive tackle and led the team with 74 tackles (38), including 10 tackles for loss...Collected four sacks for 22 yards in losses and seven quarterback hurries...Also intercepted a pass...Collected six tackles (five), including a pair of sacks, three stops for losses of 12 yards and a pressure that resulted in an interception during a 24-6 victory over South Carolina...Named SEC Defensive Player of the Week for his performance against the Gamecocks...Established a career high with 13 tackles against Georgia Tech...As a sophomore, appeared in every game with four starts for the Bulldogs...Despite starting only four games, finished fourth on the team with 69 tackles (32)...Added four sacks for minus-38 yards and 14 quarterback hurries...Recorded five tackles for losses of 11 yards...Also recovered and caused a fumble...Accumulated a seasonhigh 12 tackles — including a sack, a stop behind the line of scrimmage and two quarterback pressures — vs. Tennessee...Followed with an 11-tackle performance in 28-26 victory over Kentucky...Appeared in nine games during his freshman year at right defensive tackle...Recorded two tackles and a quarterback hurry...Housing and Consumer Economics major.

PERSONAL: First team all-region and all-area selection as a two-way lineman at Lower Richland (S.C.) High School...Led the team with 83 tackles and eight sacks as a senior...Named team captain and best defensive lineman on the team...Also lettered in basketball and track...Married with four children.

YEAR	TEAM	GP	GS	SACKS	YDS	FF	FR
2001	NE	13	10	3.0	18.0	0	1
2002	NE	16	16	5.5	42.0	0	1
2003	NE	15	14	8.0	57.0	1	0
2004	NE	15	15	5.0	30.0	1	1
2005	NE	12	12	4.0	33.0	1	1
2006	NE	16	15	4.0	18.0	0	1
2007	NE	9	8	1.5	14.5	0	0
2008	NE	15	15	8.0	50.0	0	1
2009	OAK	16	16	4.0	20.0	1	0
NFL TO	OTALS	127	121	43.0	282.5	4	6

CAREER SINGLE GAME HIGHS


Tackles: 16 (10/31/04) @ PIT*

Sacks: 2, four times, last (10/25/09) vs. PHI**
Interceptions: 1, twice, last (12/17/06) vs. HOU*

Passes Defensed: 4 (11/23/03) @ HOU*

Forced Fumbles: 1, four times, last (10/19/09) vs. PHI**
Fumble Recoveries: 1, six times, last (12/7/08) @ SEA*

* — with New England ** — with Oakland



MATT SHAUGHNESSY 77 DE

BORN: 9/23/86 6-5 270 RAIDERS: 2 NFL: 2

COLLEGE: WISCONSIN

Raiders 3rd round pick in 2009.

PRO: Talented defensive lineman excelled in a reserve role as a rookie...2009: Saw action in all 16 games with two starts...Named to the PFW/PFWA All-Rookie Team...Tied for third on the team with four sacks for losses totaling 18 yards...Totaled 29 tackles (26 solo) and had 10

tackles for a loss...Added five quarterback hurries and one fumble recovery...(9/14) vs. SD: Made NFL debut, seeing time at DE and on special teams...(9/20) @ KC: Had a quarterback hurry...(10/4) @ HOU: Recovered a first quarter fumble...(10/11) @ NYG: Had one tackle for a loss...(11/18) vs. PHI: Posted a solo tackle on defense...(10/25) vs. NYJ: Had three solo tackles...(11/1) @ SD: Posted five solo tackles, including two for a loss...Recorded first career sack in the third quarter...(11/15) vs. KC: Made first career start at DE and posted four solo tackles...Sacked QB for a 2-yard loss...(11/26) @ DAL: Recorded two solo tackles...(12/6) @ PIT: Started at DE...Assisted on one tackle...(12/13) vs. WAS: Had two solo tackles...Sacked QB for an 8-yard loss...(12/20) @ DEN: Had three solo tackles and assisted on an additional stop...Sacked QB for a 5-yard loss...(12/27) @ CLE: Recorded three solo tackles, including two stops for a loss...(1/3/10) vs. BAL: Registered three tackles including one for a loss...Selected by the Raiders in the third round (71st overall) of the 2009 NFL Draft.

COLLEGE: Played in 50 games with 46 starts at Wisconsin...Recorded 174 tackles (109 solo) with 18.5 sacks for minus-119 yards, 41.5 stops for losses totaling 174 yards and 22 guarterback pressures...Caused and recovered one fumble while also deflecting nine passes...His 41.5 tackles behind the line of scrimmage rank sixth on the school's all-time list...His 18 stops for a loss in 2007 tied for 10th on Wisconsin's single-season record chart...All-Big Ten Conference honorable mention as a senior...Recipient of the team's Jay Seiler Coaches Appreciation Award...Suffered a right fibula fracture in spring camp, but went on to start all 13 games at right defensive end...Recorded 40 tackles (29) with four sacks for minus-17 yards and eight stops for losses of 29 yards...Paced the defensive line with 10 quarterback pressures and deflected four passes...Added two more hits, as he broke up a pass and posted three pressures, including one that forced an interception against Marshall...Produced five tackles (three) with a pressure and a sack against Ohio State...Had a 4-yard sack against Illinois...Made three solo tackles, all behind the line of scrimmage, including a 7-yard sack against Michigan State...Closed out his career with two solo tackles and three pressures against Florida State in the Champs Sports Bowl...All-Big Ten Conference second team and the team's Defensive Most Valuable Player as a junior...Started all 13 games at right defensive end...Ranked fourth in the conference and 19th nationally with 18.0 stops for losses of 84 yards...Recorded a career-high 60 tackles (41) with five sacks for minus-54 yards, three pass deflections and four pressures...Posted an 8-yard sack and two stops for minus-11 yards to go with four tackles (three) vs. Washington State...Registered six more tackles (three) vs. Penn State and had a 7-yard sack vs. Northern IIlinois...Followed with a 12-yard sack, three stops behind the line of scrimmage, three pressures and five tackles (four) vs. Indiana ... Recorded 1.5 sacks for minus-23 yards, 2.5 stops for losses and seven tackles (four) against Michigan ... Had a season-high nine tackles (six), along with 2.5 stops for minus-6 yards vs. Minnesota...Ended the year with five tackles (four) against Tennessee in the Outback Bowl...All-Big Ten Conference second team as a sophomore...Started all 13 games at right defensive end...Totaled 35 tackles (19)...Added four sacks for 28 yards, eight stops for losses of 34 yards and three pressures...Also caused and recovered a fumble...Had two hits and returned a fumble 18 yards vs. Indiana...Had a 9-yard sack and two stops for losses against Northwestern...Delivered a 7-yard sack vs. Minnesota and made eight tackles (four) with two sacks and three stops for losses of 13 yards vs. Illinois...Earned first team Freshman All-American honors from The Sporting News and ESPN.com in 2005...All-Big Ten Conference honorable mention...Appeared in 11 games, starting seven at right defensive end...Finished with 39 tackles (20), 2.5 sacks for minus-20 yards and five pressures...Also had 7.5 stops for losses of 29 yards and a pair of pass deflections...Sociology major.

PERSONAL: Attended Norwich (Conn.) Free Academy...Earned Super Prep All-American honors and was rated one of the top 30 defensive ends in the nation according to Rivals.com...Rated one of the top 35 players in the East by Prep Football Report and named to the Connecticut High School Coaches Association and New Haven Register all-state teams in 2004...Earned all-conference and all-area accolades in each of his three final seasons, adding three more letters in basketball and two in track.

YEAR	TEAM	GP	GS	SACKS	YDS	FF	FR
2009	OAK	16	2	4.0	18.0	0	1
NFL TO	TALS	16	2	4.0	18.0	0	1

CAREER SINGLE GAME HIGHS

Tackles: 5 (11/1/09) @ SD

Sacks: 1, four times, last (12/20/09) @ DEN

Sack Yards: 8 (12/13/09) vs. WAS **Fumble Recoveries:** 1 (10/4/09) @ HOU



TONY STEWART

86 TE

BORN: 8/9/79 6-5 260 RAIDERS: 4 NFL: 10

COLLEGE: PENN STATE

Philadelphia, 2001-02; Cincinnati, 2002-06. Signed by Raiders as a free agent in March, 2007.

PRO: Veteran performer has contributed on offense and is instrumental on special teams... Has played in 115 career games with 31 starts...Career totals include 76 receptions for 623 yards and three touchdowns...2009: Saw action in 15 games with four starts...Hauled in 10 passes for 78 yards...Ranked third on the team with nine special teams tackles...(9/14) vs. SD: Had one reception for 13 yards...Made one special teams tackle...(9/20) @ KC: Started at TE...Had one special teams tackle...(9/27) vs. DEN: Started at TE...Made a tackle on special teams...(10/11) @ NYG: Assisted on a special teams stop...(10/18) vs. PHI: Had two receptions for 11 yards...Posted two special teams tackles...(10/25) vs. NYJ: Had one reception for a season-long 19 yards...(11/1) @ SD: Inactive...(11/15) vs. KC: Started at TE...Recorded a special teams tackle...(11/26) @ DAL: Had one reception for four yards...Returned one kickoff for 11 yards...(12/6) @ PIT: Had two receptions for four yards...Returned a kickoff for eight yards...(12/13) vs. WAS: Recovered a fourth quarter fumble in punt coverage...(12/20) @ DEN: Started at TE...Had a season-high three receptions for 27 yards...Had a key 11-yard first down reception during game-winning drive...2008: Played in all 16 games, making four starts at tight end...Totaled 11 receptions for 81 yards...Ranked third on the team with eight special teams tackles...(9/8) vs. DEN: Saw action at TE and made one special teams tackle...(9/14) @ KC: Saw time at TE and had one special teams tackle...(9/21) @ BUF: Started at TE and saw action on special teams...(9/28) vs. SD: Saw time at TE and made two special teams tackles...(10/12) @ NO: Had first reception (seven yards) of the season...(10/19) vs. NYJ: Started at TE and saw time on special teams...Caught one pass for four yards...(10/26) @ BAL: Saw action at TE and on special teams...Had one reception for five yards...Contributed a tackle on special teams...(11/9) vs. CAR: Made two receptions for 10 yards...(11/16) @ MIA: Had second straight two-catch game...Totaled 17 receiving yards...(11/23) @ DEN: Started at TE and saw time on special teams...Had one reception for five yards...Made one special teams tackle...(11/30) vs. KC: Saw time at TE and made two solo tackles on special teams...(12/4) @ SD: Saw action at TE and on special teams...Had one reception for 11 yards...(12/14) vs. NE: Saw time at TE and on special teams...Caught two passes for 22 yards...(12/28) @ TB: Started at TE and saw time on special teams...Played in his 100th game...2007: A steady performer on special teams, totaling six tackles...(9/9) vs. DET: Saw time at TE and on special teams...(9/16) @ DEN: Saw time at TE and on special teams...(10/21) vs. KC: Saw time at TE and had one special teams tackle...(11/11) vs. CHI: Saw time at TE and recorded one special teams tackle...(11/18) @ MIN: Saw time at TE and had one special teams tackle...(12/16) vs. IND: Saw time at TE and recorded two special teams tackles...(12/30) vs. SD: Saw time at TE and recorded one special teams tackle...2006: Had three starts in Bengals TE rotation...Logged 14 catches for 120 yards and one touchdown...Averaged 8.6 yards per catch and added 14 special teams tackles (eight solo)...(9/24) @ PIT: His fourth quarter recovery of a muffed punt set up a touchdown that gave Bengals the win...(10/22) vs. CAR: Had two catches for 33 yards, including key 19yarder in fourth quarter that set up a Bengals first down on their winning TD drive...Also had four special teams tackles, highest game total by a Bengal on the season...(11/12) vs. SD:

Made a one-handed, over-the-shoulder catch for 26 yards that set up a 7-yard TD run...(11/26) @ CLE: Had two catches for 15 yards...(12/18) @ IND: Had a fumble recovery on muffed punt in second guarter that set up 12-yard TD run and also made a solo tackle on kickoff coverage at Colts 18-yard line in fourth quarter...(12/24) @ DEN: Had a catch for seven yards, a special teams tackle and tipped a Bronco punt from the end zone in first quarter, setting up an 18-vard Bengals drive for a touchdown...(12/31) vs. PIT: Had two catches for four yards, including a 5-yard TD that put Bengals ahead with less than three minutes to go...2005: Tied for seventh on the team in special teams tackles (11) and fifth in special teams snaps (230)...Played in 14 games, missing two because of back injury, breaking his streak of 40 straight Bengals games played...(10/25) @ CHI: Recorded two special teams tackles...(1/1/06) @ KC: Had two catches for 16 yards...Postseason: (1/8/06) vs. PIT: Led special teams with two tackles in AFC Wild Card Game...2004: Played in every game for the second straight season...Had a career-high nine starts and 10 catches for 48 yards with a touchdown...On special teams, had seven tackles and a forced fumble...(11/14) @ WAS: Recorded his first Bengals touchdown and second career score, grabbing a 1-yard pass...2003: Broke into the lineup in his third pro season, playing in all 16 games (six starts)...Achieved career highs in receptions (21) and receiving yards (212)...(9/28) @ CLE: Set single game high in receptions (five) and 56 receiving yards...(10/5) @ BUF: Tied his career high in receptions (five) and had 35 yards...2002: Spent preseason with Philadelphia and was on the inactive list for season opener (9/8) @ TEN...Waived on 9/11 and signed 9/12 to Philadelphia's practice squad...Signed from Eagles practice squad to Bengals 53-man roster on 11/23...(12/15) vs. JAX: Made Cincinnati debut, recording a 6-yard reception...2001: Played in three games with one start...Finished season with five catches for 52 yards...(11/29) @ KC: Made NFL debut and had two catches for 11 yards, including a 1yard TD pass...Became first Eagle since ex-Raiders RB Charlie Garner in 1994 to score a TD in his first game...(1/6/02) @ TB: Made first NFL start...Caught three passes for 41 yards... Selected by the Eagles in the fifth round (147th overall) of the 2001 NFL Draft.

COLLEGE: Two-year starter at Penn State...Finished career with 59 receptions for 861 yards and three touchdowns...As a senior, became the first TE since 1979 to lead the Nittany Lions in receiving with 38 catches for 451 yards and two TDs...His 38 catches as a senior set a Penn State season record for a TE...Earned honorable mention All-American honors from Football News as a senior and a bid to the 2001 Hula Bowl...Recreation and Parks Management major.

PERSONAL: Born in Lohne, Germany, where he lived with his military family until age three... Earned All-American first team honors at Allentown Central Catholic (Allentown, Pa.) High School...Father was in U.S. Army and mother is a native German...Fluent in German...Married with four children.

YEAR	TEAM	GP	GS	NO	YDS	AVG	LG	TD
2001	PHI	3	1	5	52	10.4	15	1
2002	PHI/CIN	3	0	1	6	6.0	6	0
2003	CIN	16	7	21	212	10.1	21	0
2004	CIN	16	9	10	48	4.8	9	1
2005	CIN	14	3	4	26	6.5	10	0
2006	CIN	16	3	14	120	8.6	26	1
2007	OAK	16	0	0	0	0.0	0	0
2008	OAK	16	4	11	81	7.4	17	0
2009	OAK	15	4	10	78	7.8	19	0
NFL TO	TALS	115	31	76	623	8.2	26	3


CAREER SINGLE GAME HIGHS

Receptions: 5, twice, last (10/05/03) @ BUF Receiving Yards: 56 (9/28/03) vs. CLE

Receiving Touchdowns: 1, three times, last (12/31/06) vs. PIT

Longest Reception: 26 (11/12/06) vs. SD

(all with Cincinnati)



JOEY THOMAS

36 CB

BORN: 8/29/80 6-1 190 RAIDERS: 1 NFL: 4 COLLEGE: MONTANA STATE

Green Bay, 2004-05; New Orleans, 2005; Edmonton (CFL), 2007; Miami, 2008. Signed by Raiders as a free agent in April, 2010.

PRO: Veteran defensive back has seen action in 31 NFL games, including 20 with the Green Bay Packers from 2004-05...2009: In training camp with the Miami Dolphins...2008: Appeared in six games with the Dolphins...Totaled four tackles...2007: Played in the Canadian Football League (CFL) with Edmonton...2006: In training camp with the New Orleans Saints...2005: Saw action in 11 games with the Saints and Packers...Played in six games, including one start with the Packers...(9/11) @ DET: Had two passes defensed...(9/18) vs. CLE: Made first career start...Established a career high with five tackles...Signed by the Saints in midseason and saw action in five games...2004: Played in 14 games as a rookie... Posted 19 tackles (18 solo) and one pass defensed...(11/29) vs. STL: Forced a fumble...Recorded four solo tackles...Postseason: (1/9/05) vs. MIN: Recorded two tackles (one) in NFC Wild Card Game...Selected by the Packers in the third round (70th overall) of the 2004 NFL Draft.

COLLEGE: A four-year starting cornerback at Montana State...Part of a unit that led the Big Sky Conference in total defense and passing defense for three straight years...A two-time all-conference performer...Earned All-American mention as a sophomore...Played in 42 career games, making 37 starts...Finished with 122 tackles (84 solo)...Had two sacks and seven tackles for a loss...Totaled 11 interceptions and 41 passes defensed...Had nine kickoff returns for 154 yards...Also competed on the track team...Family Science major.

PERSONAL: Attended John F. Kennedy (Burien, Wash.) High School...Two-time all-state and all-area selection...Notched eight interceptions as a junior, second most in the state... Also played quarterback, posting four 100-yard rushing games and completing 60 percent of his passes...Earned three letters in basketball as an all-league guard...Earned three letters in track.

EAM GP	GS	SACKS	YDS	FF	FR	INT	YDS	PD
GB 14	0	0.0	0.0	1	0	0	0	1
GB/NO 11	1	0.0	0.0	0	0	0	0	3
ONP -	-	-	-	-	-	-	-	-
ONP -	-	-	-	-	-	-	-	-
ΛIA 6	0	0.0	0.0	0	0	0	0	0
NP -	-	-	-	-	-	-	-	-
LS 31	1	0.0	0.0	1	0	0	0	4
	GB/NO 11 DNP - DNP - MIA 6 DNP -	GB 14 0 GB/NO 11 1 DNP DNP MIA 6 0 DNP	BB 14 0 0.0 BB/NO 11 1 0.0 DNP DNP MIA 6 0 0.0 DNP	BB 14 0 0.0 0.0 0.0 BB/NO 11 1 0.0 0.0 0.0 0.0 0.0 0.0 0.0 0.0 0.	BB 14 0 0.0 0.0 1 BB/NO 11 1 0.0 0.0 0 DNP DNP MIA 6 0 0.0 0.0 0 DNP	BB 14 0 0.0 0.0 1 0 BB/NO 11 1 0.0 0.0 0 0 DNP DNP MIA 6 0 0.0 0.0 0 0 DNP	BB 14 0 0.0 0.0 1 0 0 BB/NO 11 1 0.0 0.0 0 0 0 DNP DNP MIA 6 0 0.0 0.0 0 0 0 DNP	BB 14 0 0.0 0.0 1 0 0 0 0 BB/NO 11 1 0.0 0.0 0 0 0 0 0 0 0 0 0 0 0 0 0

CAREER SINGLE GAME HIGHS

Tackles: 5 (9/18/05) vs. CLE

Passes Defensed: 2 (9/11/05) @ DET

(all with Green Bav)



ELLIOT VALLEJO

62 T

BORN: 5/17/84

6-7 315

RAIDERS: 1

NFL: 2

COLLEGE: UC DAVIS

Arizona, 2008.

Signed by Raiders as a free agent in June, 2010.

PRO: Offensive lineman has spent time with the Raiders and Arizona...2009: In training camp with the Cardinals...Signed to the Raiders practice squad on 12/14...2008: Split time between the active roster and the practice squad with the Cardinals...Inactive for 11 regular season and four postseason games...2007: Spent first NFL season on the Arizona practice squad...Signed by the Cardinals as an undrafted rookie free agent.

COLLEGE: Started 32 straight games at UC Davis after transferring from UCLA...Started all 11 games in 2006 and was named first team All-Great West Football Conference...Named team's Outstanding Lineman...Started all 11 games as a junior and was named second team All-Great West Football Conference...Started 10 games as a sophomore at right tackle...Appeared in four games as a reserve in his first season at UC Davis...Transferred from UCLA following the 2002 season.

PERSONAL: Attended Palma (Calif.) High School...Capped high school career by earning All-State, All-Central Coast Section, All-County and All-Valley honors as a senior...Named Monterey Bay League's Outstanding Lineman of the Year...Selected for North-South Shrine All-Star Game...Team went 23-2-1 and won back-to-back section titles in his final two prep seasons...Competed in track and field, capturing All-MBL honors in discus...Named Most Valuable Field Athlete in 2002...Also won a conference title in wrestling.



LANGSTON WALKER

70 T/G

BORN: 9/3/79 6-8 360 RAIDERS: 7 NFL: 9

COLLEGE: CALIFORNIA
Oakland, 2002-06; Buffalo, 2007-08.

Raiders 2nd round pick in 2002; Re-joined the Raiders via waivers in

October, 2009.

PRO: Experienced, versatile offensive lineman who began his career with the Silver and Black...Has played in 105 games in eight pro seasons, including all 48 regular season games from 2006-08...Has blocked six career kicks...2009: Signed by the Raiders on 10/14...Saw action in seven games with two starts...Inactive from 10/18-11/1...(11/15) vs. KC: Made season debut, seeing action on special teams...(11/26) @ DAL: Saw first action of the season on the offensive line...(12/6) @ PIT: Saw playing time at LG...(12/20) @ DEN: Started at LG...(12/27) @ CLE: Started at LG...(1/3/10) vs. BAL: Inactive due to injury...2008: Started all 16 games for Buffalo...(9/7) vs. SEA: Part of an offensive line that allowed only one sack... Provided protection for QB, who threw for 215 yards...(9/14) @ JAX: Key contributor to offensive unit that scored 10 points in the fourth quarter for a come-from-behind victory...(9/21) vs. OAK: Part of a Bills offense that gained 378 total yards and scored 17 points in the fourth quarter...(9/28) @ STL: Blocked for RBs, who combined for more than 100 yards and a touchdown...(10/5) @ AZ: Blocked for QB's 87-yard touchdown pass...Created a hole for a 2-yard touchdown run...(10/19) vs. SD: Part of an offensive line that didn't allow a sack...

Opened up key hole on a 9-yard touchdown run...(10/26) @ MIA: Blocked for RBs, who combined for more than 100 yards and a touchdown...Created a hole for an 8-yard touchdown...(11/2) NYJ: Provided protection for QB, who had 289 yards passing — including a 9-yard touchdown pass...(11/17) vs. CLE: Part of an offensive line that didn't allow a sack... Created running lanes for RB who rushed for 119 yards, including a 28-yard run...(11/23) @ KC: Part of an offensive line that didn't allow a sack for the second straight game...Provided protection for QB, who threw for 273 yards and two touchdowns...Key part of offensive unit for Buffalo that had five touchdown drives, 27 first downs and 444 yards of total offense...(11/30) vs. SF: Opened up running lanes for RB, who rushed for 134 yards — including a 50-yard run...(12/14) @ NYJ: Opened holes for RB, who rushed for 127 yards...Part of an offensive unit that had 23 first downs and three touchdown scoring drives...(12/21) @ DEN: Part of an offensive line that allowed only one sack...Blocked for two RBs, who each had a touchdown run...2007: Made Buffalo debut and started all 16 games at RT...Part of offensive line that allowed only 26 sacks, the fewest allowed by a Buffalo team since the statistic became official in 1982...(9/16) @ PIT: Crucial part of offensive line that helped QB and RB run for more than 100 yards combined...(9/23) @ NE: Blocked for an 8-yard touchdown run by RB...(9/30) vs. NYJ: Provided protection for QB, who had 234 passing yards and a touchdown...Helped Bills compile more than 300 yards of total offense...(10/8) vs. DAL: Gave QB time to complete passes to eight different receivers...(10/21) vs. BAL: Helped open key holes for the Buffalo running game that gained more than 100 yards rushing...(10/28) @ NYJ: Part of an offensive line that allowed only one sack...Gave QB time to complete an 85-yard touchdown pass...(11/4) vs. CIN: Contributed to an offensive line that didn't allow a sack...Helped QB pass for 295 yards and a touchdown and RB rush for 153 yards and a touchdown...(11/11) @ MIA: Part of an offensive line that opened up a key hole for game-winning 3-yard touchdown run...(11/25) @ JAX: Part of an offensive line that allowed only one sack...(12/2) @ WAS: Part of an offensive line that didn't allow a sack... Blocked for QB, who threw for 257 yards...(12/9) vs. MIA: Part of an offensive line that didn't allow a sack for the second consecutive game...Provided pass protection for QB, who threw four touchdown passes...Created running room for two RBs, who each surpassed the 100yard rushing mark...(12/16) @ CLE: Part of an offensive line that didn't allow a sack for the third consecutive game, a first-time accomplishment for the franchise...(12/23) vs. NYG: Key part of offensive line that allowed QB to throw two touchdowns...(12/30) @ PHI: Part of an offensive line that didn't allow a sack...Marked the fourth time in five games the offensive line achieved that feat...2006: Started all 16 games with the Raiders...(9/11) vs. SD: Started on the offensive line...(9/17) @ BAL: Made second consecutive start on the offensive line...(10/1) vs. CLE: Part of an offensive line that helped RB rush for 128 total yards, including a 59-yard touchdown run...(10/8) @ SF: Contributed to an impressive performance by the offensive line in which only one sack was allowed...Helped block for Raiders RBs, who combined for 134 rushing yards...(10/22) vs. AZ: Provided protection for QB, who threw for 263 yards including a 32-yard touchdown pass...(11/12) vs. DEN: Provided key block on a 1-yard touchdown run...(11/19) @ KC: Key part of offensive line that helped the Raiders amass 134 yards on the ground...(11/26) @ SD: Played essential role in two Raider goal line touchdowns, a 1-yard rush and a 2-yard pass completion...(12/3) vs. HOU: Helped to create key holes for the Raider running game which had 113 yards and a touchdown...(12/10) @ CIN: Started on the offensive line helping QB pass for 199 yards and a touchdown...(12/24) vs. KC: Part of a group that helped RB rush for 90 yards...(12/31) @ NYJ: Made 16th consecutive start on the offensive line...2005: Started the first six games of the year at LG before missing the remainder of the season due to a stomach injury...Blocked two kicks, pushing his career total to five...(9/8) @ NE: Started at LG and helped the team gain more than 350 yards of total offense...Recorded his fourth career blocked kick in the third guarter when he swatted away a New England PAT attempt...(9/18) vs. KC: Started at LG, aiding an offensive line that helped the team gain more than 300 yards of total offense...Also played on special teams...Recorded his second blocked kick in as many games in the third guarter when he got a hand on a 46-yard field goal attempt...(9/25) @ PHI: Started at LG, contributing to an offensive line that allowed QB to throw for more than 300 yards and two touchdowns...Also played on special teams...(10/2) vs. DAL: Started at LG as part of an offensive line that allowed RB to rush for more than 120 yards...(10/16) vs. SD: Started at LG and helped the team to amass more than 300 yards of total offense...(10/23) vs. BUF: Started at LG as part of an offensive line that allowed RB to rush for more than 100 yards and three touchdowns...Also played on special teams...Inactive for the next five weeks after undergoing emergency surgery for internal injuries in his abdomen...Placed on Injured Reserve on 12/2...2004: Played in all 16 games with one start...Blocked three kicks, including one in the last minute @ DEN (11/28) to preserve a Raider victory...Named AFC Special Teams Player of the Week for his efforts...(9/12) @ PIT: Started at RT in the season opener, helping QB pass for 305 yards...(11/21) vs. SD: Played on special teams and blocked a PAT attempt in the first quarter...(11/28) @ DEN: Named AFC Special Teams Player of the Week for blocking a field goal attempt with 31 seconds left in the game...(12/5) vs. KC: Played on special teams...(12/12) @ ATL: Played on special teams...(12/19) vs. TEN: Played on special teams...(12/25) @ KC: Played at RT and on special teams...Recorded his third blocked kick of the season in the first quarter when he knocked down a 43-yard field goal attempt...2003: Saw action in all 16 games, starting eight at RT and LG...(9/7) @ TEN: Played as an extra TE...(9/14) vs. CIN: Played on special teams...(9/22) @ DEN: Played at RT and as an extra TE...(9/28) vs. SD: Started at RT for the first time of the season, helping the offense tally more than 420 yards...(10/5) @ CHI: Started at RT...(10/12) @ CLE: Started at RT...(10/20) vs. KC: Started at RT...(11/2) @ DET: Started at RT...(11/9) vs. NYJ: Played at RT, helping the team rush for 169 yards...(11/16) vs. MIN: Played at RT, helping the team rush for 169 yards...(11/23) @ KC: Played as an extra TE and on special teams...(11/30) vs. DEN: Played on offense as an extra TE...(12/7) @ PIT: Played as an extra TE and on special teams...(12/14) vs. BAL: Started at TE in goal line package...Played on special teams...(12/22) vs. GB: Started at LG for the first time in his career...(12/28) @ SD: Started at RT...2002: Dressed for all 16 league games, playing in 11 and starting two games at T...Also saw action at TE during the season in running situations...Member of an offensive unit that led the NFL in total offense (6,237), passing offense (4,475), total yards per game (389.8), passing net yards per game (279.7), total first downs (366) and first downs per game (22.9)...(9/8) vs. SEA: Made NFL debut, playing on special teams...(9/15) @ PIT: Played on special teams...(9/29) vs. TEN: Played on special teams...(10/6) @ BUF: Made first career start at RT, helping the team rush for 142 yards and pass for more than 350 yards...(10/13) @ STL: Played on special teams...(10/20) vs. SD: Made his second start of the season at LT and helped the team pass for more than 300 yards for the sixth straight game...(11/3) vs. SF: Played on special teams and at LT in the fourth quarter...(11/11) @ DEN: Played on special teams...(12/22) vs. DEN: Saw action as an extra TE in short yardage situations...(12/28) vs. KC: Played at RT in the second half, helping the team rush for a season-high 280 yards on 60 carries, second-most in team history...Also played on special teams...Postseason: (1/12/03) vs. NYJ: Made postseason debut...Played as an extra TE in AFC Divisional Playoff Game, helping the team rush for 127 yards and pass for more than 280...Also played on special teams...(1/19/03) vs. TEN: Played as an extra TE in AFC Championship Game, helping team pass for more than 285 yards...Also played on special teams...Super Bowl XXXVII (1/26/03) vs. TB: Saw action as an extra TE and on special teams...Selected by the Raiders in the second round (57th overall) of the 2002 NFL Draft.

COLLEGE: Four-year starter at California...Registered a career-high 86 key blocks/knockdowns while helping the Bears average 349.6 yards per game as a senior in 2001...Collected 10 knockdowns vs. Oregon State and had a season-high 14 knockdowns vs. Arizona...Started the first four games at LT in 2000 and averaged eight knockdowns per game before suffering a season-ending ankle injury...Posted 14 knockdowns against Utah as the team totaled 329 yards...In 1999, started all 11 games at OT, beginning the season at RT, then making the move to LT for the rest of the season...Registered 68 key blocks/knockdowns as the offense gained 2,759 yards...As a redshirt freshman in 1998, moved into the starting lineup in the second game of the season vs. Nebraska, staying there the rest of the campaign...Finished with 66 key blocks/knockdowns as the Bears averaged 213.1 yards per game passing...Economics major.

PERSONAL: Oakland native...Attended Bishop O'Dowd High School and was elected into the school's Hall of Fame in 2008...All-state OL, helping the team to a 21-3 record in his final two seasons...Also played as a defensive lineman.



TODD WATKINS

19 WR

BORN: 6/22/83

RAIDERS: 3 NFL: 3

COLLEGE: BYU

Signed by Raiders as a free agent in February, 2008.

6-3

195

PRO: Versatile receiver has seen increased action in two seasons with the Silver and Black...2009: Played in 13 games with one start at WR...Also contributed on special teams... Had eight receptions for 90 yards...Inactive for three games from 11/15-12/26...(9/14) vs. SD: Had a solo tackle on special teams...(9/20) @ KC: Had first career reception, hauling in a 28-yard pass in the fourth quarter...Catch came on third down and kept game-winning drive alive...(10/4) @ HOU: Made first career start at WR...Hauled in two passes for 20 yards...(10/18) vs. PHI: Caught one pass for four yards...Made two solo tackles on special teams...(10/25) vs. NYJ: Had one reception for seven yards...(12/6) @ PIT: Had one reception for 12 yards...Made one special teams tackle...(12/13) vs. WAS: Posted one tackle on special teams...(12/27) @ CLE: Had two receptions for 19 yards...2008: Saw action in eight games at WR and on special teams...Inactive for eight games....(11/2) vs. ATL: Made NFL debut...Saw time at WR and on special teams...2007: In training camp with Arizona... Signed to Atlanta's practice squad on 9/3...2006: Spent majority of rookie season on Arizona's practice squad...Signed to active roster on 12/30...(12/31) @ SD: Inactive...Selected by Cardinals in the seventh round (218th overall) of the 2006 NFL Draft.


COLLEGE: Played at BYU, Grossmont College and Norfolk State...During his first game at BYU, made a 50-yard catch against double coverage to set up a touchdown in a 20-17 win over Notre Dame...Totaled 52 receptions for 1,042 yards and six touchdowns in his first season...Averaged a Mountain West Conference record 94.7 receiving yards per game and 20 yards per reception...Named Sports Illustrated's best deep threat in the nation, first team All-MWC and honorable mention All-American...Finished senior season with 40 receptions for 678 yards and a team-high nine touchdowns...In the Las Vegas Bowl against California, made five catches for 93 yards and a touchdown.

PERSONAL: Attended Helix (San Diego) High School...Lettered in football, volleyball, soccer and track...The only athlete in 25 years at Helix to letter in four different sports...High school teammates included New Orleans Saints RB Reggie Bush and San Francisco 49ers QB Alex Smith.

YEAR	TEAM	GP	GS	NO	YDS	AVG	LG	TD
2006	AZ	-	-	-	-	-	-	-
2007	DNP	-	-	-	-	-	-	-
2008	OAK	8	0	0	0	0	0	0
2009	OAK	13	1	8	90	11.3	28	0
NFL TO	TALS	21	1	8	90	11.3	28	0

CAREER SINGLE GAME HIGHS

Receptions: 2, twice, last (12/27/09) @ CLE Receiving Yards: 28 (9/20/09) @ KC Longest Reception: 28 (9/20/09) @ KC



SAM WILLIAMS

54 LB

BORN: 7/28/80 6-5 260

RAIDERS: 8 NFL: 8 COLLEGE: FRESNO STATE

Raiders 3rd round pick in 2003.

PRO: Athletic defender has been a mainstay on the Raiders defense and special teams... Has seen action in 68 league games with 25 starts...Career totals include one interception, one sack and two fumble recoveries...2009: Played in all 16 games with two starts...Totaled 19 tackles (16 solo)...Made six tackles on special teams...(10/11) @ NYG: Had one solo tackle on special teams...(11/15) vs. KC: Recorded three solo tackles on defense...(11/22) vs. CIN: Started at OLB...Recorded five total tackles (four)...(11/26) @ DAL: Started at OLB...Had four total tackles (three) including one for a loss...(12/6) @ PIT: Had two tackles (one)...(12/20) @ DEN: Had one special teams tackle...(1/3/10) vs. BAL: Recorded two special teams tackles...2008: Played in all 16 games, starting two at OLB...Totaled 12 tackles, four special teams tackles, one interception and recovered one fumble...(9/21) @ BUF: Recorded one tackle on special teams...(10/19) vs. NYJ: Recorded multiple big plays on special teams...Recovered a fumble on a muffed punt to set up a first quarter field goal...Added two tackles...(11/2) vs. ATL: Recorded two solo tackles and two assists...(11/9) vs. CAR: Started at OLB...Recorded first career interception, picking off a third quarter pass to set up a field goal...Had one solo tackle and one assist...Recorded one tackle for a loss...(11/16) @ MIA: Started at OLB...Had two tackles including one tackle for a loss...(12/14) vs. NE: Had one tackle on special teams...2007: Played in 11 games, starting four at OLB...Recorded 16 tackles, a pass defensed and a forced fumble... Missed five games due to injury... (9/9) vs. DET: Started at OLB...Made three solo tackles...(9/16) @ DEN: Started at OLB...Had four solo tackles and three assists...(9/23) vs. CLE: Started at OLB...Assisted on one tackle...(9/30) @ MIA: Started at OLB...Recorded one pass defended...(11/18) @ MIN: Had one special teams tackle...(11/25) @ KC: Saw time at LB and on special teams...Assisted on one tackle...(12/2) vs. DEN: Saw time on special teams...(12/9) @ GB: Saw time on special teams...(12/16) vs. IND: Saw time at LB and on special teams...Recorded one solo tackle... Had one special teams tackle and forced kick returner to fumble...(12/23) @ JAX: Saw time at LB and on special teams...(12/30) vs. SD: Saw time at LB...Had one solo tackle...2006: Started 13 games for the Silver and Black...Posted 37 tackles, one sack and a fumble recovery for a touchdown...(9/11) vs. SD: Recorded three tackles...(10/1) vs. CLE: Recorded three tackles and first career touchdown on 30-yard fumble recovery...(10/8) @ SF: Recorded three tackles...(10/15) @ DEN: Started at LB, recorded two tackles...(10/29) vs. PIT: Started at LB, recording three tackles and a special teams stop...(11/6) @ SEA: Got second start of the season and stayed in the starting lineup for the rest of the season...Recorded four tackles and first career sack...(11/12) vs. DEN: Started at LB, recorded two tackles...(11/19) @ KC: Registered three tackles...(11/26) @ SD: Registered two tackles...(12/3) vs. HOU: Started at LB, recorded five tackles...(12/10) @ CIN: Registered four tackles...(12/17) vs. STL: Registered three tackles...(12/23) vs. KC: Started at LB...(12/31) @ NYJ: Started at LB...2005: Entered the season as a projected starter at OLB, but missed the entire season after suffering a torn ACL during training camp...Started in the first preseason game (8/13) @ SF at OLB, but injured his knee in practice the following week...Inactive for the last two preseason games before being placed on Injured Reserve on 8/29...2004: Saw action in nine games at LB and started four contests...Also contributed on special teams...Missed the first five contests due to a shoulder injury suffered in training camp...Received the Ed Block Courage Award, given annually to the player who has demonstrated tremendous courage while rehabilitating from injury...(10/17) vs. DEN: Saw first action of the season at LB and made two tackles...Also made one tackle on special teams...(10/24) vs. NO: Played at LB, making two tackles...(10/31) @ SD: Played at LB, making four tackles...(11/21) vs. SD: Made first career start at OLB and played on special teams...(11/28) @ DEN: Played at LB, recording six tackles and one pass defensed...(12/5) vs. KC: Started at OLB, recording two tackles and one pass defensed...(12/12) @ ATL: Started at OLB, recording four tackles and a pass defensed...(12/19) vs. TEN: Started at OLB, making six tackles, all solo stops...Inactive for the final two games of the season...2003: (9/22) @ DEN: Played for the first time in his career at DE after being inactive for first two regular season games...Also saw action on special teams before suffering a season-ending knee injury...Inactive for seven games before being placed on Injured Reserve on 11/17...Selected by the Raiders in the third round (83rd overall) of the 2003 NFL Draft.

COLLEGE: Four-year letterwinner at Fresno State...Recorded 145 tackles with four sacks for minus-19 yards and 13 stops for losses of 36 yards in 45 games...All-Western Athletic Conference honorable mention as a senior after recording 60 tackles with six stops for losses of 11 yards and three quarterback pressures...Intercepted a pass and deflected six others...Also recovered two fumbles...Set up a score when he advanced a fumble recovery six yards, deflected a pass and had seven tackles with a pressure against Wisconsin...Posted a season-high 11 tackles vs. Oregon while playing strong side LB...Batted away four passes, intercepted another for a 2-yard return and was in on three solo tackles against Nevada... Followed with 10 tackles and two stops for losses against San Jose State...Played in every game, starting the final seven contests at weak side OLB as a junior...Recorded 61 tackles, two sacks for minus-7 yards and four stops for losses of 11 yards...Caused a fumble... Blocked an extra point attempt and posted four hits against Colorado...Picked off a pass to set up a score vs. Boise State...Collected three tackles and blocked a punt against Utah State and had six tackles in Silicon Valley Football Classic against Michigan State...Played in 10 games as a reserve OLB, seeing action mostly on special teams and recorded 16 tackles as a sophomore...Had a season-high four tackles vs. Nevada...As a redshirt freshman, played in 11 games, collecting eight tackles...Sociology major.

PERSONAL: Attended Clayton Valley (Concord, Calif.) High School...Recorded 138 tackles (79 solo) and five interceptions (two were returned for touchdowns) as a senior...Also had 10 deflected passes and two blocked PATs to help lead the team to a 9-3 record (best in a decade)...First team All-Bay Valley Athletic League, named All-Bay Area by the Oakland Tribune and named to the San Francisco Metro all-star team by the San Francisco Examiner...Named Clayton Valley High's "Mr. Defense."

AK 1 AK 9 AK 0 AK 15	0 4 0	0.0 0.0 0.0	0.0 0.0 0.0	0 0 0	0 0 0	0 0 0	0 0 0
AK 0	0			_			
	-	0.0	0.0	0	0	0	0
\V 4E						•	0
AK 15	12	1.0	4.0	0	0	0	1
AK 11	4	0.0	0.0	0	0	0	0
AK 16	2	0.0	0.0	1	0	0	1
AK 16	2	0.0	0.0	0	0	0	0
68	24	1.0	4.0	1	0	0	2
	AK 16 AK 16	AK 16 2 AK 16 2	AK 16 2 0.0 AK 16 2 0.0	AK 16 2 0.0 0.0 AK 16 2 0.0 0.0	AK 16 2 0.0 0.0 1 AK 16 2 0.0 0.0 0	AK 16 2 0.0 0.0 1 0 AK 16 2 0.0 0.0 0	AK 16 2 0.0 0.0 1 0 0 AK 16 2 0.0 0.0 0 0

CAREER SINGLE GAME HIGHS

Tackles: 6, twice, last (12/19/04) VS. TEN

Passes Defensed: 1, six times, last (11/9/08) vs. CAR

Interceptions: 1 (11/9/08) vs. CAR

Fumble Recoveries: 1, twice, last (10/19/08) vs. NYJ



KAMERION WIMBLEY

96 LB

BORN: 10/13/83 6-4 255

RAIDERS: 1 NFL: 5
COLLEGE: FLORIDA STATE

Cleveland, 2006-09.

Acquired by Raiders via trade with Cleveland in March, 2010.

PRO: Former first round draft pick acquired by Raiders in offseason trade...Started 62 of 63 games in four seasons with Cleveland...Career totals include 26.5 sacks, 248 tackles, seven forced fumbles and one interception...2009: Started 15 games at outside linebacker...Collected a career-high 68 tackles (48 solo) and led the team with 6.5 sacks...Ranked third on Cleveland in tackles...(9/13) vs. MIN: Posted three tackles...Had one sack for a loss of seven vards...(9/20) @ DEN: Played in 50th league contest...Recorded five tackles (four)...Added a special teams stop...(9/27) @ BAL: Totaled five tackles and recorded a sack...(10/4) vs. CIN: Notched seven tackles...Recorded a sack...(10/11) @ BUF: Set a career high with 11 tackles...Posted a sack for the third straight game...(10/18) @ PIT: Inactive due to illness, missing first career game...(10/25) vs. GB: Posted four tackles...(11/1) @ CHI: Registered three tackles...Sacked QB for an 11-yard loss...Credited with a pass defensed...(11/16) vs. BAL: Posted five tackles...(11/22) @ DET: Produced four tackles...(11/29) @ CIN: Posted four tackles...Had one sack for a 9-yard loss...Forced a fumble...(12/6) vs. SD: Recorded five tackles and was credited with a half-sack...(12/10) vs. PIT: Recorded four tackles...(12/20) @ KC: Registered four tackles...(12/27) vs. OAK: Tallied two tackles...(1/3/10) vs. JAX: Posted two tackles, including one for a loss...2008: Started all 16 games for second straight season...Totaled 66 tackles, including a career-high 52 solo stops...Added four sacks, two passes defensed and one interception...(9/7) vs. DAL: Posted four tackles...(9/14) vs. PIT: Totaled three tackles...(9/21) @ BAL: Recorded three tackles (two)...(9/28) @ CIN: Totaled three solo tackles...Had one sack and one forced fumble that led to a touchdown...(10/13) vs. NYG: Recorded five tackles...(10/19) @ WAS: Ranked second on the team with 10 tackles (eight)...Had one pass defensed...(10/26) @ JAX: Totaled six tackles (five)...Helped limit Jaguar running backs to just 53 yards (2.7 avg.) on the ground...(11/2) vs. BAL: Posted three solo tackles...(11/6) vs. DEN: Recorded four tackles...Posted one sack for a loss of six yards...(11/17) @ BUF: Totaled five tackles (four)... Recorded first career interception, picking off a first quarter pass on a deflection...Part of a defense that forced four turnovers...(11/23) vs. HOU: Had four tackles, including one tackle for a loss...Posted a sack for a 4-yard loss...(11/30) vs. IND: Totaled three tackles...(12/7) @ TEN: Recorded two tackles...(12/15) @ PHI: Posted three tackles...Had one sack for a loss of six vards...(12/21) vs. CIN: Recorded four total tackles (three)...(12/28) @ PIT: Totaled nine tackles (seven), including one tackle for a loss...2007: Started all 16 games...Led team with five sacks and 20 guarterback hurries...Recorded 51 tackles (39), one pass defensed and four forced fumbles...(9/9) vs. PIT: Totaled two solo tackles...(9/16) vs. CIN: Posted three tackles...(9/23) @ OAK: Had five solo tackles...Recorded two sacks for losses totaling 16 yards...Forced a fumble...(9/30) vs. BAL: Posted two tackles...Credited with three quarterback hurries...(10/7) vs. NE: Contributed five tackles (three)...(10/14) vs. MIA: Posted four solo tackles...Sacked quarterback for a 6-yard loss...(10/28) @ STL: Recorded three tackles (two)...(11/4) vs. SEA: Notched four solo tackles...(11/11) @ PIT: Posted three tackles (two)...(11/18) @ BAL: Totaled one tackle...Recorded a sack for a 9-yard loss, forcing a fumble that led to a Browns field goal...(11/25) vs. HOU: Totaled three tackles (two), including one tackle for a loss...Forced a fumble to thwart a potential scoring drive...(12/2) @ AZ: Posted five tackles (three)...(12/9) @ NYJ: Had four tackles (three)...Sacked QB for a 3-yard loss, forcing a fumble...(12/16) vs. BUF: Had five tackles (two)...Part of a defense that shut out an opponent for the first time since 2005...(12/23) @ CIN: Recorded one tackle...(12/30) vs. SF: Contributed two tackles (one)...Had one tackle for a loss...2006: Played in all 16 games as a rookie, making 15 starts at outside linebacker...Set a franchise record for rookies with 11 sacks for losses totaling 59.5 yards...Recorded a sack in nine different games...Ranked sixth in the AFC and 11th in the NFL in sacks...Sack total ranked second among NFL rookies...Added 62 tackles (44), one forced fumble and three fumble recoveries...(9/10) vs. NO: Made NFL debut...Posted four tackles (two) including one tackle for a loss...(9/17) @ CIN: Made first career start...Totaled three tackles...Posted first career sack for a 5-yard loss...(9/24) vs. BAL: Posted two tackles...(10/1) @ OAK: Totaled three tackles, including one for a loss...Recorded two sacks for losses totaling 13 yards, marking first career multiple-sack game...(10/8) @ CAR: Posted two tackles, including one tackle for a loss...(10/22) vs. DEN: Recorded five tackles...(10/29) vs. NYJ: Led team with seven tackles (four)...Recorded a fumble that led to a Browns field goal...(11/5) @ SD: Had two tackles and posted 1.5 sacks for losses totaling 12.5 yards...(11/12) @ ATL: Had five solo tackles and one sack...Sacked QB for a 3-yard loss in fourth quarter...(11/19) vs. PIT: Recorded a sack for a 10-yard loss in the fourth guarter...(11/26) vs. CIN: Posted four tackles (two), including one tackle for a loss...(12/3) vs. KC: Totaled three tackles (two)...Had one sack for a loss of four yards...(12/7) @ PIT: Notched six tackles (three)...Recovered a fumble...(12/17) @ BAL: Had three tackles (two)...Recovered a fumble...Credited with a halfsack for a 7-yard loss...(12/24) vs. TB: Had eight tackles (six)...Posted two sacks for losses totaling six yards...Forced a fumble that was returned 40 yards for a touchdown...(12/31) @ HOU: Posted three tackles (two) and a sack for a 3-yard loss...Selected by the Browns in the first round (13th overall) of the 2006 NFL Draft.

COLLEGE: In 49 games at Florida State (2002-05), posted 108 tackles (67 solo), 12 sacks for 85 yards, 23.5 tackles for a loss, 31 QB pressures, three fumble recoveries, one forced fumble and eight passes defensed...In 2005, took over the right defensive end duties and was named All-Atlantic Coast Conference second team...Started the first nine games of the season at right defensive end and totaled 26 tackles (11), 7.5 sacks for losses of 56 yards, 11 tackles for a loss, 17 QB hurries and four passes defensed...Missed two games due to a left knee sprain...Played in every game in 2004, starting two games at right defensive end and finishing with 27 tackles (13), two sacks for 13 yards in losses, 5.5 tackles for a loss and one pass defensed...Part of a defensive unit that allowed only 83.1 yards per game and 2.4 yards per carry on the ground during the season...In 2003, played in every game, including one start at right defensive end...Recorded a career-high 38 tackles (30) with 2.5 sacks for losses totaling 16 yards, seven tackles for a loss, seven QB hurries, two passes defensed, one forced fumble and one fumble recovery...One of eight true freshmen to letter for the Seminoles in 2002, playing in every game as a reserve defensive end...Recorded 17 tackles (13), two recovered fumbles and one pass defensed...Social Work major.

PERSONAL: Attended Northwest (Wichita, Kan.) High School...Graduated a semester early and enrolled at Florida State in the spring of 2002...Competed as a linebacker, quarterback, receiver and punter in high school...Earned Parade Magazine All-American honors during senior season...Earned SuperPrep All-American honors and was ranked the No. 5 prospect in Kansas...Ranked No. 4 defensive end by Rivals.com...Had his high school jersey number retired...Married with a daughter.

YEAR	TEAM	GP	GS	SACKS	YDS	INT	YDS	FF	FR
2006	CLE	16	15	11.0	59.5	0	0	1	0
2007	CLE	16	16	5.0	34.0	0	0	4	0
2008	CLE	16	16	4.0	18.0	1	2	1	3
2009	CLE	15	15	6.5	54.0	0	0	1	0
NFL TO	TALS	63	62	26.5	165.5	1	2	7	3

CAREER SINGLE GAME HIGHS

Sacks: 2, three times, last (9/23/07) @ OAK

Tackles: 11 (10/11/09) vs. BUF Interceptions: 1 (11/17/08) @ BUF

Forced Fumbles: 1, seven times, last (11/29/09) @ CIN Fumble Recoveries: 1, three times, last (12/17/06) @ BAL

(all with Cleveland)

2010 DRAFT CHOICES

1	Rolando McClain	LB	Alabama
2	Lamarr Houston	DE	Texas
3	Jared Veldheer	Т	Hillsdale
4	Bruce Campbell	G	Maryland
4	Jacoby Ford	WR	Clemson
5	Walter McFadden	СВ	Auburn
6	Travis Goethel	LB	Arizona State
7	Jeremy Ware	СВ	Michigan State
7	Stevie Brown	S	Michigan



STEVIE BROWN

27

BORN: 7/17/87 5-11 215


COLLEGE: MICHIGAN

Raiders 7th round draft pick in 2010 (251st player taken).

COLLEGE: Four-year letterwinner and two-year starter at Michigan...Made 12 starts at safety in 2008 and 12 starts at linebacker in 2009...Played in 50 consecutive games...Contributed 186 tackles, 9.5 tackles for a loss and two sacks during career...Also recovered three fumbles, forced four fumbles, batted down 11 passes and intercepted four passes...Had 31 career special teams tackles...As a senior, was the Roger Zatkoff Award winner as Michigan's top linebacker...Started all 12 games at strong side linebacker...Led the team with 80 tackles...Third on squad with eight tackles for a loss...Also contributed one sack, one interception, one forced fumble and four passes defensed...Tied career high with nine stops on four occasions...Made first career start at linebacker against Western Michigan...Posted eight tackles and 1.5 tackles for a loss against Eastern Michigan...Matched career high with nine stops at Michigan State...Added one tackle for a loss and had an 18-yard return on an interception against the Spartans...Made eight tackles and recorded second career sack against Illinois...Made a career-tying nine tackles, including one tackle for a loss, against Purdue...Matched career high with nine tackles at Wisconsin...Started all 12 games at safety as a junior...Posted a career-high 64 tackles...Third on the team with eight special teams stops...Also contributed 1.5 tackles for a loss, one sack, one fumble recovery, two interceptions and five pass breakups...Registered eight tackles and forced one fumble at Notre Dame...Had eight tackles against Michigan State, including a career-best seven solo stops... In same game, registered first career sack, forced and recovered a fumble all on the same play...Posted four tackles, one interception and two passes defensed against Northwestern... Registered four tackles and one interception at Ohio State, picking off a pass attempt and returning it 34 yards...Played in all 13 games and started one contest at safety as a sophomore...Contributed 28 tackles, one forced fumble, two fumble recoveries, two pass breakups and one interception...Led team with 11 special teams stops...Made first career start at safety against Appalachian State, tallying one stop...Collected first career interception (returned for 26 yards) and two solo stops against Notre Dame...Recovered a fumble against Purdue...Played special teams in all 13 games and safety in four contests as a freshman... Contributed 14 tackles...Saw his first career action against Vanderbilt, notching two special teams tackles...Assisted on one special teams stop against USC in the Rose Bowl.

PERSONAL: Attended Columbus East (Ind.) High School...Four-year starter...Limited to three games as a senior due to an ankle injury...Rushed 43 times for 199 yards and scored

four touchdowns in senior year...Added six catches for 125 yards and three touchdowns... Gained 1,700 all-purpose yards as a junior and scored 17 touchdowns...Recorded 30 solo tackles and three interceptions in 2004...First team all-state as a senior and a member of the Indiana Football Coaches Association Top-50...Participated in the U.S. Army All-American Bowl...Named all-state by the Indiana Football Coaches Association as well as the Associated Press during junior campaign...Four-star prospect and the nation's No. 7 safety according to Rivals.com...Tabbed as the No. 9 defensive back by PrepStar Magazine...Listed as the second-best player in the state of Indiana by Rivals.com...Four-star prospect and the nation's No. 10 cornerback according to Scout.com...Rated as No. 99 overall player nationally by Prep Football Report...No. 9 on the Detroit Free Press "Best of the Midwest" rankings...Listed as the No. 99 player in the nation by Tom Lemming...Participated in the 100 and 200 meters and the 4x100-meter relay in track...Qualified for the state finals as a sophomore in the 200 meters...Finished seventh in the state in the 100-meter dash as a junior.



BRUCE CAMPBELL

74


315

BORN: 5/25/88 6-6 COLLEGE: MARYLAND

Raiders 4th round draft pick in 2010 (106th player taken).

COLLEGE: Played in 27 games (17 starts) in three seasons at Maryland...In 17 starts, registered 116 knockdowns and key blocks with 11 touchdown-resulting blocks...Started nine games at left tackle as a junior, battling injuries throughout the first half of the schedule...Closed out the season with 68 knockdowns/key blocks and five touchdown-resulting blocks...Played in all 13 games as a sophomore, moving into the starting lineup at left tackle against Wake Forest and stayed there for the final seven contests...Part of an offensive line that enabled Da'Rel Scott (1,133 yards) to become the seventh Maryland back, and first since Chris Downs in 2002, to gain more than 1,000 rushing yards in a season...Line also enabled Chris Turner to throw for 2,516 yards, the seventh-highest single-season total in program history...In his first start of the season, earned Atlantic Coast Conference Lineman of the Week honors for his performance against Wake Forest...Finished the season with 48 knockdowns, six touchdown-resulting blocks and two downfield blocks, as Maryland ranked 61st in the nation in rushing (144.0 ypg), 68th in total offense (350.7 ypg) and tied for 79th in quarterback sacks allowed (2.2 spg)...Saw action in the Villanova, North Carolina, Boston College and Florida State games as a reserve offensive tackle and earned his first career start on the left side vs. Clemson...Was one of three true freshmen to see playing time for the Terps during the season.

PERSONAL: Attended Hyde Leadership (Hamden, Conn.) School, earning four letters and never missing a game during his career...Competed as a defensive end throughout his career and took on added duties as an offensive tackle during his final two seasons...Two-time Class "S" All-State and New Haven All-Area selection...Was named the Most Valuable Player in the region by the New Haven Register and rated the best overall prospect in Connecticut by Rivals.com...Added Prep Star All-American honors as a senior, producing 70 tackles, six sacks, two forced fumbles and one fumble recovery in 2005, leading an undefeated team to the state championship for the second consecutive season...As a junior, he posted 50 tackles with 4.5 quarterback sacks, while blocking two PATs and one punt...Lettered three times in basketball and earned three additional letters in track, competing in the shot put...Enrolled at Hargrave Military Academy (Chatham, Va.) before attending Maryland...Father, Bruce, played basketball at Providence College and was drafted by the New Jersey Nets in 1978... College teammate of Raiders WR Darrius Heyward-Bey.



JACOBY FORD

12 WR

BORN: 7/27/87 5-9 185

COLLEGE: CLEMSON

Raiders 4th round draft pick in 2010 (108th player taken).

COLLEGE: Played in 48 games with 27 starts at Clemson, catching 143 passes for 1,986 yards and 16 touchdowns...Rushed 58 times for 494 yards (8.5 avg.) and two scores...Had 49 punt returns for 479 yards (9.8) and two touchdowns...Gained 1,124 yards with a score on 47 kickoff returns (23.9)...Averaged 85.1 all-purpose yards per game and 13.8 yards for each of his 297 touches, finishing with 4,083 yards...Combined with tailback C.J. Spiller to become the most productive duo in NCAA history...They accounted for a combined 11,671 all-purpose yards during their four years together at Clemson...His 143 receptions rank sixth in school history...His 1,986 receiving yards are eighth on the Clemson all-time list and his 16 touchdown catches are tied for fourth in school annals...Registered the sixth-best career total by a Tiger with 4,083 all-purpose yards, as his 1,124 yards via kickoff returns also rank sixth in school lore...His 92-yard punt return vs. Florida Atlantic in 2006 was the secondlongest by a Clemson player...All-American third team choice as an all-purpose back by The NFL Draft Report as a senior...Added All-Atlantic Coast Conference second team honors from the conference's media...Started at flanker, leading the team with a career-high 56 receptions for 779 yards (13.9) and six touchdowns, as 15 of his catches gained at least 20 yards...Carried 18 times for 122 yards (6.8) with a pair of touchdowns, as five of his attempts were for 10 yards or longer...Completed both of his pass attempts for 55 yards, including a 32-yard pass against Wake Forest and a 23-yard touchdown vs. Coastal Carolina...Returned 10 punts for 143 yards (14.3) and a touchdown, adding 174 yards on nine kickoff returns (19.3)...On 93 total plays, generated 1,218 all-purpose yards, an average of 13.1 yards per attempt and 87.0 yards per game...Started eight games at flanker as a junior, ranking second on the team with 55 receptions for 710 yards (12.9) and four touchdowns...Seven of his catches were for 20 yards or longer, as he also generated 96 yards on 18 carries (5.3) that included two attempts for more than 20 yards...Returned 12 punts for 62 yards (5.2) and 17 kickoffs for 313 yards (18.4), compiling 1,181 all-purpose yards... As a sophomore, appeared in the team's first eight games with five starts as a slot receiver...Finished with 310 yards and four touchdowns, as five of his 17 receptions (18.9) were for 20 yards or longer...Totaled 172 yards on 14 carries (12.3), with four attempts generating at least 20 yards...Picked up 108 yards on 12 punt returns (9.0) and 211 yards on eight kickoff returns (26.4)...Second team Freshman All-American selection as a returner by Rivals.com and Scout.com, adding honorable mention from The Sporting News...Clemson's Special Teams Player of the Year...Returned 13 kickoffs for 426 yards (32.8) and a touchdown...Added 166 yards and a score on 15 punt returns (11.1)...Ranked sixth on the team with 15 receptions for 187 yards (12.5) and two touchdowns...Also carried eight times for 104 yards (13.0), as he amassed 883 all-purpose yards (67.9) and scored 24 points...One of just three players in Tiger history with a punt return and kickoff return for a score in a career...Two-sport athlete, lettering in track...Clemson's nominee for the ACC Athlete of the Year Award...NCAA Champion in the 60m indoors...Five-time All-American...Had a streak of 18 consecutive wins in races in the 60m and 100m...Ranks first in Clemson history in the 60m and 100m...Sociology major.

PERSONAL: Attended Cardinal Newman (Royal Palm Beach, Fla.) High School...Earned All-State second team honors during his two seasons, lettering in football...Palm Beach County All-Star Game Most Valuable Player...Caught 22 passes for 560 yards as a senior, 10 of those catches resulting in touchdowns...A highly-touted track performer, was the 2005 Florida state champion in the 100m (10.32) and 200m (21.25) as a senior, his only year with the school's track and field squad...Attended Fork Union (Va.) Military Academy in 2005 and played football...At the Fork Union College Coaches Combine, he clocked an incredible 4.126 in the 40-yard dash, the fastest time of any player in a program that produced 87

NFL players and two Heisman Trophy winners...Rated the 17th-best prep school player in the country by Rivals.com and the 36th-best wide receiver by Scout.com...Returned seven kicks for scores (four punts, three kickoffs) and had 57 catches for 1,254 yards and nine touchdowns...Also rushed 12 times for 306 yards and three scores...Brother, Davy, played football at Florida State.



TRAVIS GOETHEL

48 LB

BORN: 7/27/87 6-2 240 COLLEGE: ARIZONA STATE

Raiders 6th round draft pick in 2010 (190th player taken).

COLLEGE: Played in 50 games with 41 starts in four seasons at Arizona State...Totaled 228 tackles (143 solo), 19 tackles for a loss, two sacks, nine passes defensed and three interceptions...Started all 12 games at strong side linebacker for the third straight season as a senior...Finished third on the team with 57 tackles (40)...Had seven tackles for 12 yards in losses, two passes defensed, one interception and one fumble recovery...Honorable Mention All-Pac-10...Recorded four or more tackles in 10 of the team's 12 games, including eight straight games with four or more tackles to conclude the season...Collected four tackles (one), including one for a loss, in team's season-opening victory over Idaho State... Recorded an interception and a fumble recovery, both of which led to ASU scores, in a win over ULM...Totaled five solo tackles, including two for a loss, in win at Washington State... Collected five tackles (four) in a victory over Washington...Recorded five tackles (one) at Stanford...Posted six tackles (five) against California...Collected six tackles (five) at UCLA... Finished his ASU career by recording a career-high 10 tackles (six) and two passes defensed against Arizona...Started all 12 games at outside linebacker as a junior...Finished third on the team with 71 tackles (39)...Recorded his first two career interceptions, returning one for a touchdown...Also totaled 7.5 tackles for loss (minus-17 yards) and four passes defensed... Posted a season-high nine tackles (four) in a victory over Stanford...Matched that total the following week with nine tackles (four) and 1.5 tackles for a loss against UNLV...Recorded six tackles (three) and 1.5 tackles for a loss against Georgia...Had seven tackles (three) and one tackle for loss at California...Led the team with eight tackles (seven) and had two tackles for a loss against Oregon...Collected four tackles (two) and got his first career interception, returning it 19 yards to set up a field goal at Washington...Recorded eight tackles (seven) and had a 38-yard interception return for a touchdown in the second quarter of a win over UCLA, as the Sun Devils tied an NCAA record with four defensive touchdowns...Started all 13 games as a sophomore...Finished second on the team with 71 tackles (43) and tied for the team lead with three forced fumbles...Also had 3.5 tackles for losses (minus-11 yards) and one sack...Had five tackles (three) and a pass defensed in victory over Oregon State... Recorded five tackles (four) and forced a fumble at Stanford...Collected eight tackles (four) at Oregon...Recorded seven tackles (four), forced a fumble and had his only sack of the season in a win over Arizona...Finished the year by leading the team with a season-high nine tackles (four) and forced a fumble in the Pacific Life Holiday Bowl against Texas...Played in all 13 games as a true freshman, starting four at outside linebacker...Earned Pac-10 All-Freshman and honorable mention Freshman All-America honors by The Sporting News... Totaled 29 tackles (21) and a 5-yard sack on the season....Recorded a sack in his Sun Devil debut against Northern Arizona.

PERSONAL: Attended Vista (Calif.) High School...As a senior, earned honorable mention accolades from the Long Beach Press-Telegram's "Best In The West" survey...Rated as the No. 10 linebacker in the nation by Rivals.com...Ranked in the Rivals 250 by Rivals.com...Listed as the No. 30 linebacker in California by SuperPrep...Ranked in the postseason as the No. 21 player in California by Rivals.com...Listed as the No. 48 linebacker in the nation according to Scout.com...Named first team all-state by Cal-Hi Sports...Played in the California-Florida

All-Star Game...Named C.I.F. San Diego Section Defensive Player of the Year...First Team Hall of Champions All-San Diego Section...As a junior, was selected to the Breitbard All-C.I.F. first team...Had 155 tackles, including 14 tackles for loss and eight quarterback sacks, five interceptions (two for touchdowns), one forced fumble and one fumble recovery as a senior... Also played tight end...As a junior, helped the Panthers finish as the C.I.F. San Diego Section Division I Co-Champions.



LAMARR HOUSTON

99 DE

BORN: 6/24/87 6-3

305

COLLEGE: TEXAS

Raiders 2nd round draft pick in 2010 (44th player taken).

COLLEGE: Played in 50 games with 33 starts at Texas...Started 20 games at defensive tackle and 13 at defensive end...Totaled 160 tackles, 14 sacks, 41 tackles for a loss, 13 passes defensed, two fumble recoveries and a forced fumble during his career...Started 13 games at defensive tackle as a senior...Second Team All-Big 12 by The Associated Press, the conference's coaches, the Dallas Morning News and the Fort Worth Star-Telegram...Helped Texas rank eighth nationally in scoring defense (15.2 ppg), third in total defense (251.1 ypg), first in rushing defense (62.2 ypg), 11th in pass efficiency defense (101.3 rating) and 23rd in pass defense (188.9 ypg)...Posted 58 tackles, 20 tackles for a loss, 28 quarterback hurries, seven sacks, four passes defensed and two fumble recoveries...Posted four tackles, a tackle for a loss and two quarterback hurries against ULM...Registered six tackles, two tackles for a loss, a sack, a pass defensed and five pressures at Wyoming...Earned Big 12 Defensive Player of the Week honors...Notched five tackles and a fumble recovery against Texas Tech...Registered a fumble recovery and two hurries against UTER.. Tallied a tackle, a pass defensed and three hurries against Colorado...Notched four tackles, a tackle for a loss and three hurries against Oklahoma...Logged three tackles, two tackles for a loss and three hurries at Missouri...Registered two tackles, a tackle for a loss and three hurries at Oklahoma State...Tallied eight tackles, two sacks and four tackles for a loss vs. UCF...Recorded five tackles, three tackles for a loss and two sacks at Baylor...Registered four tackles, three tackles for a loss and two sacks vs. Kansas...Notched nine tackles, a tackle for a loss and a pass defensed at Texas A&M...Recorded six tackles and a pass defensed in the Big 12 Championship game vs. Nebraska...Appeared in 12 games as a junior, making eight starts at defensive tackle...A second team Academic All-Big 12 selection...Helped Texas rank first in the Big 12 in scoring defense (18.8 ppg/18th NCAA), total defense (342.9), rushing defense (83.5 /third NCAA) and second in pass efficiency defense (124.2 rating)...Tallied 22 tackles, 1.5 sacks, seven tackles for a loss, 11 hurries and five passes defensed...Posted three tackles and two tackles for a loss in a season opening victory against FAU...Recorded four tackles, two tackles for a loss and a pass defensed vs. Rice...Posted a tackle, a pass defensed and two hurries against Missouri...Added three tackles, two tackles for a loss and a sack against Oklahoma State...Recorded a half-sack against Texas A&M...Registered two tackles against Ohio State in the Fiesta Bowl...Appeared in all 13 games, starting 11 at defensive end as a sophomore... Honorable mention All-Big 12 by The Associated Press...Helped Longhorns give up just 93.4 rushing yards per game (sixth NCAA)...Led the team with 12 tackles for a loss and 24 hurries to go along with 66 tackles, 4.5 sacks, four passes defensed and a forced fumble...Earned the first start of his career and notched six tackles, a sack and a pass defensed against TCU... Added five tackles and a pass defensed at UCF...Posted five tackles, including four tackles for a loss and a sack, while adding four hurries against Rice...Posted six tackles against Kansas State...Recorded five tackles and a tackle for a loss against Oklahoma...Posted four tackles and a sack at lowa State...Tallied four tackles, a sack and three hurries at Baylor...Recorded seven tackles and a pressure against Nebraska...Notched eight tackles, a tackle for a loss, a pass defensed and two hurries in a victory at Oklahoma State...Had career-high nine tackles to go along with a half-sack at Texas A&M...Added three tackles against Arizona State in the

Holiday Bowl...Appeared in 11 games at defensive end and on special teams as a true freshman...Posted 14 tackles, two tackles for a loss, a sack and two hurries... Posted three tackles and a tackle for a loss at Rice...Notched five tackles, a tackle for a loss, a pass defensed and a hurry vs. Iowa State...Had one tackle against Iowa in the Alamo Bowl...A three-time member of UT's Athletics Director's Honor Roll...Corporate Communications major.

PERSONAL: A prep All-American and two-time all-state selection who starred at running back and linebacker at Doherty (Colorado Springs, Colo.) High School...Earned Parade All-American honors as a linebacker...Also named second team All-American by EA Sports...Finished career with 3,325 yards rushing and 49 TDs to go along with 239 tackles and 13 sacks in three seasons...Posted more than 100 tackles in each of his final two prep seasons... Averaged 8.1 yards per carry (411 carries) for his career...Named the Rocky Mountain News Colorado Defensive Player of the Year as a senior...Also earned Gatorade's Player of the Year for Colorado...Named first team all-state as a junior...One of only three juniors to be named to the all-state team...Also made first team all-conference as a linebacker and fullback...Earned first team all-conference, second team all-area and first team all-city honors as a sophomore while playing fullback and defensive end...Also competed in basketball and track and field... Born in San Francisco and lived in Sacramento until he was five...Cousin, Stan Gill, played tailback at Stanford.



ROLANDO McCLAIN

55 LB

255

BORN: 7/14/89 6-3 COLLEGE: ALABAMA

Raiders 1st round draft pick in 2010 (8th player taken).

COLLEGE: Butkus Award winner as a junior for national champion Alabama...Started 37 of 41 games in three seasons at Alabama, totaling 275 tackles (139 solo), eight sacks, two fumble recoveries and five interceptions...Recorded 31.5 career tackles for a loss to rank fourth in program history...Unanimous All-American first team selection as a junior...Added first team All-SEC accolades...Anchored a unit that ranked fourth nationally in total defense (242.2 ypg) and second in run defense (68.2)...Semifinalist for the Lombardi Award and Bednarik Award...Named a midseason All-American by The Sporting News...Started all 14 games, recording 105 tackles (53) to lead the team...Second on the team and 11th in the SEC with two interceptions...Led Alabama with two sacks for 19 yards in losses and five tackles against Virginia Tech...Helped defense limit FIU to just one yard on 26 rushing attempts...Logged 10 total tackles with six solo stops and 1.5 tackles for a loss...Added a quarterback hurry...Logged five tackles with four solo stops against Arkansas, helping Alabama limit the Razorbacks to 254 total yards...Racked up a season-high 13 tackles (nine), forced a fumble that was returned for a touchdown, registered a hurry and intercepted a pass against Kentucky...Named Bronko Nagurski Award National Defensive Player of the Week and the SEC Defensive Player of the Week for his efforts against the Wildcats...Registered seven total tackles (four) and intercepted a pass for the second straight game against Mississippi...Had seven tackles including one tackle for a loss and two hurries against South Carolina...Posted an eight-tackle effort against Tennessee, marking his fourth straight game with at least seven tackles...Led the team with nine tackles against LSU...A finalist for the Butkus Award as a sophomore...Named third team All-American by the Associated Press...A first team All-SEC selection...Started all 14 games, posting a team-high 95 tackles...Recorded 12 tackles for a loss, six passes defensed, an interception and two fumble recoveries... Was on the Lombardi Award watch list...Helped Alabama defense rank second nationally in rush defense (74.1) and third in total defense (263.5)...Earned Academic All-SEC honors...Set a career high with 15 tackles (single-game SEC high) against Tulane...Had two stops for a loss and one pass defensed...Recorded eight total tackles (four) against Arkansas...Posted a team-high five tackles (four) against Georgia...Also had two passes defensed...Made a

team-high 10 tackles (four) vs. Kentucky...Recovered a first quarter fumble and returned it four vards for a touchdown...Helped the defense limit the Wildcats to just 35 yards rushing...Made four tackles and had a pass defensed against Mississippi...Had four tackles and matched a season high with two passes defensed...Recorded eight tackles, including 2.5 stops for a loss, against LSU...Intercepted his first pass of the season and returned it for 12 vards...Registered 11 tackles (six) against Mississippi State, marking his third double-digit tackle game of the season...Had a career-high two sacks for 12 yards in losses...Credited with one pass defensed...Helped limit Auburn to just 57 yards rushing with five total tackles and a fumble recovery...Tied a game high with seven solo tackles and helped limit Florida to 100 total yards below their season average...Recorded four tackles (three) and had one pass defensed against Utah in the Sugar Bowl...Played in all 13 games with eight starts as a freshman...Named Freshman All-American by The Sporting News...Also a first team Freshman All-SEC selection...Ranked fourth on the team with 75 tackles...Had five tackles for a loss, one sack, four passes defensed, three hurries and two interceptions...Had seven tackles and a pass defensed in collegiate debut against Western Carolina...Recorded seven tackles against LSU...Had eight tackles against Florida State...Posted 11 tackles vs. Georgia...Made six tackles, including a sack, against Vanderbilt...Set a career high with 15 tackles to lead the team against Auburn in the season finale...Also had his first career interception and returned it 23 yards...Made five tackles and recorded two interceptions against Colorado in the PetroSun Independence Bowl...Returned one interception for 17 yards to set up a field goal...General Studies major.

PERSONAL: One of the nation's top prep linebackers at Decatur (Ala.) High School...Ranked No. 25 among all players by Rivals.com...Listed second among all inside linebackers by Rivals.com...Was the No. 1 player in the state according to Rivals.com...One of 13 linebackers on the Atlanta Journal-Constitution's Top-100 list...Ranked as the No. 10 linebacker nationally by Scout.com...Orlando Sentinel 2006 All-Southern Team member...A Parade All-American...Selected to play in the Offense-Defense All-American Bowl in Ft. Lauderdale...Tallied 106 tackles and 13 stops for a loss as a senior...Also earned all-state honors as a tight end...An All-Region 8 selection at linebacker...Had 104 tackles, including 11 for a loss, and four sacks as a junior...Had 24 receptions for 436 yards as a junior...Also started on the basketball team.



WALTER McFADDEN

22 CB

BORN: 1/21/87 5-10 180

COLLEGE: AUBURN

Raiders 5th round draft pick in 2010 (138th player taken).

COLLEGE: Played in 49 games at Auburn, starting his final 25 contests at left cornerback... Recorded 87 tackles (60 solo) with seven stops for losses of 26 yards...Had 20 passes defensed and intercepted nine others for 265 yards in returns, including three touchdowns... His 265 yards gained on interception returns rank third in school history...His 154 return yards in 2009 were two shy of the Auburn season record...Had a 100-yard interception return against Northwestern in the 2010 Outback Bowl, tying the SEC record and breaking the previous school mark of 98 yards...His 93-yard return vs. Tennessee Tech in 2007 is the fourthlongest runback in school annals...Holds the school career record with three interceptions returned for touchdowns...His six interceptions in 2009 are tied for fifth on the school season record list...As a senior, started all 13 games and earned All-SEC honors...A member of the SEC's Good Works Team...Finished third in the conference and 11th in the nation with six interceptions...Returned two picks for touchdowns...Had 10 passes defensed and made 46 tackles (36)...All-SEC first team selection, adding All-American honorable mention from The NFL Draft Report...All-SEC second team choice by the conference's coaches and the Associated Press...Named the SEC's Defensive Player of the Week vs. Mississippi...Started all 12 games as a junior, totaling 29 tackles, eight passes defensed and two interceptions...Finished 12th in the SEC in passes defensed per game (0.83) as a senior...Earned first career start in season opener against Louisiana-Monroe...Had five tackles and a pass defensed against Southern Mississippi...Intercepted first pass of the season to seal a victory at Mississippi State...Had two passes defensed and one solo tackle against LSU...Posted three tackles against Vanderbilt...Had two passes defensed, one QB hurry and tied a career high with five tackles against Arkansas...Picked off a pass and returned it for 18 yards vs. West Virginia...Tied a career high with five tackles against Mississippi...Recorded two tackles and a pass defensed vs. Alabama...Appeared in every game as a sophomore...Had one tackle in season opener against Kansas State...Posted two tackles in a win over Vanderbilt...Returned an interception for 93 yards — his first career touchdown — against Tennessee Tech...Had four tackles with one stop for a loss and a pass defensed against Clemson in the Chick-fil-A Bowl...Played in 11 games as a redshirt freshman, posting two tackles...Made tackles against Buffalo and Mississisppi State...Public Administration major.

PERSONAL: Attended Ely (Pompano Beach, Fla.) High School...Registered 67 tackles and four interceptions as a senior...Added two touchdowns on kick returns...Made four interceptions as a junior...Florida Sports Writers Association first team all-state...Rivals.com Top-25 cornerbacks...Rivals.com Florida Top-100...Named by Scout.com to Top-50 cornerbacks list...PrepStar All-Region...Selected to participate in the Dade-Broward All-Star Game...Miami Herald All-Broward Defensive Football Team honorable mention...Led his team to a 10-3 record and the fourth round of the playoffs as a junior...Older brother, Bryant McFadden, is a five-year NFL veteran, playing with the Pittsburgh Steelers and Arizona Cardinals.



JARED VELDHEER

315

BORN: 6/14/87 6-8 3⁻¹ COLLEGE: HILLSDALE

Raiders 3rd round draft pick in 2010 (69th player taken).

COLLEGE: Started 46 games at left tackle for Hillsdale College...Three-time team Offensive Lineman of the Year and All-Great Lakes Intercollegiate Athletic Conference selection...Became the 11th offensive lineman in the 72-year history of Hillsdale football to earn All-American honors in 2009 and the first since 1996...In final two seasons, produced 216 knockdowns, 30 touchdown-resulting blocks, 16 downfield blocks and an 85.5 percent grade for blocking consistency...Blocked for a 1,000-yard rusher in each of his four seasons...As a senior, earned first team All-American honors from The NFL Draft Report and American Football Coaches Association, adding second team accolades from Daktronics...The Super Region III's top vote getter in the balloting for the Gene Upshaw Award, given to the top small college offensive lineman...Added Daktronics All-American and All-Region first team honors...Started all 13 games at left tackle, leading a punishing ground attack that doubled its scoring output (36 touchdowns) from the previous season... Also provided stellar pass protection, giving up just two quarterback sacks on 442 pass plays...The Chargers ranked 16th in the nation in passing (281.7 ypg) and scoring (35.5 ppg), while finishing 17th in total offense (432.7 ypg)...Registered 102 knockdowns with a career-high 16 touchdown-resulting blocks...Served as team co-captain for the second straight year, leading the Chargers to a 10-3 record, as Hillsdale qualified for the NCAA Division II playoffs for the first time...Team captain as a junior, earning All-GLIAC first team and Daktronics All-Region second team honors...Named the team's Offensive Lineman of the Year and earned GLIAC Offensive Player of the Week accolades against Indianapolis, registering 14 knockdowns...Posted 114 knockdowns and 14 touchdown-resulting blocks, with an 84.27 grade for blocking consistency... Part of a unit that ranked 20th in the nation in passing (273.9)... As a sophomore, named All-GLIAC second team, receiving the first of three team Offensive Lineman of the Year honors during his career...Added Daktronics All-Region second team honors...Paved the way for a ground attack that featured a 1,000-yard runner as the Chargers scored 26 times on the

ground...Pass protection skills helped Hillsdale finish sixth in the nation with a school-record 32 touchdowns and 3,454 yards, an average of 314 yards per game...The Chargers also ranked 12th nationally in total offense (476.5) and 10th in scoring (39.2)...Credited with 83 knockdowns and nine touchdown-resulting blocks while grading 84.12 for blocking consistency...Earned starting spot at left tackle as a freshman...Named the team's Offensive Freshman of the Year...Provided blocking for running back who rushed for 1,014 yards...Posted 66 knockdowns and nine touchdown-resulting blocks for an offense that averaged 339.5 yards per game...Helped solidify an offensive line that ranked ninth in the nation in fewest quarterback sacks allowed (11)...Business Management major.

PERSONAL: Attended Forest Hills (Grand Rapids, Mich.) Northern High School, earning team's Most Valuable Lineman and All-Conference honors during his senior year...Also lettered twice in basketball, leading the team to a combined 34-10 record...Older brother, Aaron, played basketball at Hillsdale College.



JEREMY Ware

23 CB

BORN: 9/18/86 5-10 185 COLLEGE: MICHIGAN STATE

Raiders 7th round draft pick in 2010 (215th player taken).

COLLEGE: Played in 25 games with 16 starts over his final two seasons at Michigan State... Appeared in all 13 games and started 12 as a senior...Named honorable mention All-Big Ten by the conference coaches...Had a career-high 52 tackles, three tackles for a loss (19 yards) and two sacks (18 yards) in 2009...Also had five passes defensed, which ranked second on the team...One of two recipients of the team's President's Award for perseverance...Collected a career-high two tackles for a loss (nine yards), including an 8-yard sack, in the 2010 Valero Alamo Bowl against Texas Tech...Collected six tackles overall against the Red Raiders...Made three stops against Penn State...Had three tackles and two passes defensed at Purdue...Tallied four tackles against Western Michigan...Recorded five tackles, including a 10-yard sack against lowa...Collected a career-high 10 tackles against Northwestern...Tallied seven tackles and a pass defensed at Notre Dame...Recorded six tackles, a pass defensed and an interception against Central Michigan...Appeared in 12 games as a junior, including four starts at cornerback...Finished fourth on the team with six passes defensed...Recorded 31 tackles, including 19 solo stops and 12 assists...Credited with five tackles against Wisconsin...Recorded his first career interception in the fourth guarter at Michigan and returned it for 16 yards...Made his first career start a memorable one, recording a career-high eight tackles and tving the school record with five passes defensed at Northwestern...Produced four tackles against Iowa...Posted three tackles, including one for a loss, against Eastern Michigan...Recorded one tackle against UAB in his only appearance of the season as a sophomore...Transferred to Michigan State from South Carolina after his redshirt freshman season...Social Science-Human Resources major.

PERSONAL: Attended Lehigh (Fla.) High School...Four-year starter...Never surrendered a touchdown pass during prep career...Recorded 40 tackles and had seven interceptions as a senior...First team all-conference and all-district selection.

ROOKIES, FIRST-YEAR FREE AGENTS

DAMOLA ADENIJI

84 WR

BORN: 6/16/87 6-3 215 OREGON STATE

PRO: Originally signed by the Tampa Bay Buccaneers as an undrafted rookie free agent in April, 2010.

COLLEGE: Earned starting job as a senior at Oregon State...Ranked third on the team with 57 receptions, tying for fourth in the Pac-10...Totaled 807 receiving yards to rank second on the team and sixth in the Pac-10...Totaled five touchdown receptions...Started 11 games as a senior...Posted a career-high eight receptions for 108 yards against BYU in the Las Vegas Bowl...Had a 39-yard touchdown on his only reception as a junior...Blocked a punt as a junior, returning it for a 27-yard touchdown...Two-time All-Mission Conference at Orange Coast College...Named 2005 Diablo Bowl MVP...Liberal Studies major.

PERSONAL: Two-year letterwinner at South Eugene (Eugene, Ore.) High School...Totaled 24 receptions for 275 yards and three touchdowns as a senior...Helped team to the state playoffs and a second place finish in the conference.

ALEX DANIELS

71 DE

BORN: 11/27/86 6-4 260 CINCINNATI

COLLEGE: Started 12 of 13 games as a senior at Cincinnati, recording 8.5 sacks for losses totaling 61 yards...Recorded 56 total tackles (22 solo), one pass defensed and three quarterback hurries...Played in every game as a junior after transferring from Minnesota, recording 16 tackles and one sack...Notched two tackles, a sack and a pass defensed against West Virginia...Played running back as a sophomore at Minnesota, moving from defensive line...Was team's second-leading rusher, totaling 309 yards and five touchdowns in 11 games...Rushed for 155 yards and three touchdowns against Kent State, earning Big Ten Co-Offensive Player of the Week honors...Played in 12 games as a freshman, recording 14 tackles (10) on defense...Communications major.

PERSONAL: Attended Brookhaven (Columbus, Ohio) High School...Ranked as a four-star performer and the No. 11 athlete in the nation by Rivals.com...Selected to the SuperPrep Midwest Team...Ranked as the 10th-best safety in the nation by Scout.com...Named to Ohio News Network All-Ohio Team...Two-time all-city selection and named all-conference, all-area and all-state in 2004...Honor roll student and National Honor Society member.

KELLEN HEARD

67 DT

BORN: 10/17/85 6-6 355 MEMPHIS

COLLEGE: Played both offensive and defensive line as a senior at Memphis after playing three seasons at Texas A&M...Moved to offensive line at Memphis, playing in nine of 11 games at right tackle...Also played final four games of senior season on defensive line, totaling six tackles...Saw action in 11 games with two starts as a junior at Texas A&M, recording 17 tackles (nine solo)...Had 37 tackles, including 4.5 tackles for a loss, and three forced fumbles as a sophomore...Recorded a sack against Texas...Posted five tackles

against Penn State in the Alamo Bowl...Provided 13 tackles and 2.5 sacks in 12 games as a redshirt freshman...Had two sacks against Nebraska...Agricultural Leadership and Developmental major.

PERSONAL: Four-time all-district and two-time Class 3A all-state selection at Wharton (Texas) High School...Named to Texas Football Magazine Super Team in 2003...As a senior, had 56 tackles, including nine stops for a loss on defense...As a junior, produced 78 tackles, including 20 tackles for a loss, five sacks and three forced fumbles...Had 48 tackles as a sophomore, totaling 10 tackles for a loss and three sacks...Also lettered in basketball.

CHANE MOLINE

40 FB

BORN: 7/23/87 6-0 250 UCLA

COLLEGE: Rushed for 665 yards on 178 carries (3.5 avg.) and 11 touchdowns in four seasons at UCLA...Saw action in 13 games with seven starts as a senior, leading the team with six touchdowns...Ranked third on the team with 207 rushing yards...Also had 29 receptions for 247 yards and a touchdown...Rushed for a career-high 84 yards on 25 carries against Arizona State... Scored three touchdowns at Washington State...Winner of team's Offensive Most Valuable Player Award...Appeared in 12 games with eight starts as a junior...Saw action in 11 games with one start as a sophomore, rushing for 206 yards on 55 carries (3.6)...Scored five rushing touchdowns as a freshman, appearing in all 13 games primarily as a third down back...History major.

PERSONAL: Played four seasons at Mission Viejo (Calif.) High School...Rated the No. 4 fullback in the nation by ESPN.com...Four-star selection by Scout.com...Three-star selection by Rivals. com...Cal-Hi Sports all-state second team selection...Scored 134 points (22 touchdowns, two PATs) in 11 games as a senior...Named All-Orange County by the Orange County Register... Played in the CaliFlorida Bowl...Two-time first team CIF-SS selection...CIF-SS Division II Co-Offensive Player of the Year.

ALEX PARSONS

65 g

BORN: 9/14/87 6-4 300 USC

COLLEGE: Versatile lineman started 21 straight games as a junior and as a senior at USC... Saw action at right guard as a senior, starting the first 11 games of the season...Moved into the starting lineup as a junior, making 10 straight starts at right guard after serving as a key backup in the first three games of the season...Also a key contributor on special teams... Moved from defensive tackle to offensive tackle before his sophomore season...Saw action in all 13 games on special teams and saw limited action on the offensive line...Appeared in 13 games on special teams and at defensive tackle as a freshman...Sociology major.

PERSONAL: Prep standout at Woodbridge (Irvine, Calif.) High School...Named SuperPrep All-American, PrepStar All-American and Long Beach Press-Telegram Best in the West honorable mention...Also named to the Orange County Register "Fab-15" second team, Cal-Hi Sports all-state second team and the Orange County Register's All-Orange County first team...First team All-Seaview League as a senior defensive lineman, linebacker, tight end and offensive lineman.

BRANDON RODD

63 G

BORN: 11/1/85 6-4 305 ARIZONA STATE

PRO: Offensive lineman has seen practice squad time with the Raiders and the Buffalo Bills...**2009:** In training camp with Buffalo...Signed to Raiders practice squad on 12/8...**2008:** Spent training camp with the Raiders...Signed to Bills practice squad on 9/2...Signed by the Raiders as an undrafted rookie free agent.

COLLEGE: Started all 36 games played, including 13 at left tackle as a senior at Arizona State...Also played guard early in his collegiate career...Earned All-Pac-10 honorable mention three times...Also excelled in the classroom, earning All-Academic Pac-10 honors in each of his four seasons...Named to the 2007 preseason Lombardi Trophy watch list...College teammates with current Raiders tight end Zach Miller...Interdisciplinary Studies major.

PERSONAL: Attended Aiea (Hawaii) High School...Two-time all-state football selection (2001 and 2002)...Served as team captain and was a preseason all-state selection as a senior...Also captain of the school's canoe team.

ALLEN SMITH

61 G

BORN: 1/30/86 6-4 300 STANFORD

COLLEGE: Helped lead Stanford to the Sun Bowl as a sixth-year senior...Missed parts of two seasons due to injury...Played in six games with two starts as a senior...Started 23 straight games before suffering an injury in the third game of the 2007 season...Missed all of 2008 campaign as a fifth-year senior...Started all 12 games at left tackle as a junior...Played in 11 games with eight starts as a sophomore, seeing action at right tackle and starting the final seven games of the season at left tackle...Named to the Pac-10 Conference All-Freshman Team...Garnered honorable mention Freshman All-American honors from Scout. com...Science, Technology and Society major.

PERSONAL: Attended Corona del Sol (Tempe, Ariz.) High School...Prep All-American ranked as the No. 7 offensive lineman in the country by SuperPrep...First team All-American selection by PrepStar and SuperPrep as a senior...Listed among the top 20 offensive linemen in the nation by Rivals.com...Named to the Long Beach Press-Telegram's Best of the West team and earned a spot on the Tacoma News Tribune's Western Top 100...First team all-state and all-conference selection...National Football Foundation and College Hall of Fame Scholar-Athlete...Finalist for the Watkins Award, presented to the top African-American high school student-athlete in the nation...Member of the National Honor Society.

MANASE TONGA

41 FB

BORN: 2/28/84 5-11 245 BYU

COLLEGE: Four-year letterwinner at BYU...Played in 47 games, rushing for 696 yards on 178 carries (3.9 avg.)...Also scored 16 rushing touchdowns...Totaled 85 receptions for 799 yards and six touchdowns...Saw action in 12 games with 11 starts as a senior...Rushed for 166 yards on 40 carries (3.7)...Also had 30 receptions for 271 yards...Scored eight touchdowns...Set career highs with 305 rushing yards on 88 carries (3.5) as a junior...Posted a career-high 13 carries for 54 yards and two touchdowns against New Mexico...Saw action in all 13 games as a sophomore, rushing for 197 yards on 44 carries (4.5)...Played in 10 games as a freshman.

PERSONAL: Three-year letterwinner at Aragon (San Mateo, Calif.) High School...Selected team captain...Named team Most Valuable Player and had his high school jersey retired... Holds school records for most yards in a game (365), season (1,886), touchdowns (25) and receiving touchdowns in a single game (three)...First team all-county and all-league selection...Also lettered in basketball and track...Honor roll student.

SWAYZE WATERS

K

BORN: 5/18/87 5-11 180 ALABAMA-BIRMINGHAM

PRO: Promising young performer can handle both kicking and punting duties...2009: In training camp with the Detroit Lions...Signed by the Lions as an undrafted rookie free agent.

COLLEGE: Entered his senior campaign at Alabama-Birmingham as one of the nation's top placekickers...Semifinalist for the Groza Award, given to the top collegiate placekicker...Finished his final season at UAB connecting on 19 of 24 field goal attempts...Average of 1.58 field goals per game ranked No. 9 in the country...Tabbed for first team All-Conference USA honors...Set a program record with five field goals in one game against Alcorn State... Matched the feat against Central Florida...Also handled punting duties for the Blazers, averaging 43.6 yards per punt...As a junior in 2007, led the conference in field goals made (22), also a UAB single-season record, and connected on 22 of 28 field goals...Garnered second team All-Conference USA recognition...Was an impressive 8-for-10 from 40-49 yards and 3-for-4 from more than 50 yards out...Finished his UAB career with 50 field goals in 64 tries...Career percentage of 78.1 is a UAB record...Career average in two seasons as the team's regular punter was 42.4 yards...Business Management major.

PERSONAL: An outstanding kicking prospect at Jackson (Miss.) Prep...Also played wide receiver, leading the team in receptions for three straight seasons...Voted team Most Valuable Player as a senior, recording 35 catches for 813 yards with 10 touchdowns and setting a school record with 14 field goals...Named all-metro by the Jackson Clarion Ledger...Also played basketball and track.

2010 RAIDERS ALPHABETICAL ROSTER

				(ALL AG	ES AS OF J	UNE 29, 2	2010)		
NO	NAME	POS	HT	WT	AGE	EXP	COLLEGE	HOMETOWN	HOW ACQ.
84	Damola Adeniji	WR	6-3	215	23	R	Oregon State	Eugene, OR	FA-'10
21 69	Nnamdi Asomugha Khalif Barnes	CB T	6-2 6-5	210 325	28 28	8 6	California Washington	Los Angeles, CA Spring Valley, CA	D1-'03 UFA-'09 JAX
32	Michael Bennett	RB	5-9	205	31	10	Wisconsin	Milwaukee, WI	FA-'10
10	Shaun Bodiford	WR	5-11	185	28	4	Portland State	Federal Way, WA	FA-'10
7	Kyle Boller	QB	6-3	220	29	8	California	Newhall, CA	UFA-'10 STL
73	Ryan Boschetti	DT	6-4	310	28	6	UCLA	Belmont, CA	FA-'10 FA-'09
30 33	Jerome Boyd Tyvon Branch	S S	6-2 6-0	225 205	24 23	1 3	Oregon Connecticut	Los Angeles, CA Cicero, NY	D4-'08
57	Ricky Brown	LB	6-2	235	26	5	Boston College	Cincinnati, OH	FA-'06
27	Stevie Brown	S	5-11	215	22	R	Michigan	Columbus, IN	D7-'10
90	Desmond Bryant	DT	6-5	290	24	2	Harvard	Elizabethtown, NC	FA-'09
29	Michael Bush	RB	6-1	245	26	3	Louisville	Louisville, KY	D4-'07
74 8	Bruce Campbell	G OB	6-6 6-5	315 230	22 28	R 6	Maryland Auburn	Hamden, CT	D4-'10
66	Jason Campbell Cooper Carlisle	G G	6-5	295	32	11	Florida	Taylorsville, MS McComb, MS	TR-'10 WAS UFA-'07 DEN
25	Rock Cartwright	RB	5-8	215	30	9	Kansas State	Conroe, TX	FA-'10
59	Jon Condo	LS/LB	6-3	250	28	5	Maryland	Philipsburg, PA	FA-'06
78	Chris Cooper	DT	6-5	285	32	8	Nebraska-Omaha	Lincoln, NE	FA-'10
71	Alex Daniels	DE	6-4	260	23	R	Cincinnati	Columbus, OH	FA-'10
50 31	Isaiah Ekejiuba Hiram Eugene	LB S	6-4 6-2	240 200	28 29	6 5	Virginia Louisiana Tech	Somerset, NJ Jeanerette, LA	FA-'05 FA-'06
13	Yamon Figurs	WR	5-11	185	28	4	Kansas State	Fort Pierce, FL	FA-100
12	Jacoby Ford	WR	5-9	185	22	Ř	Clemson	Royal Palm Beach, FL	
3	Charlie Frye	QB	6-4	220	28	6	Akron	Willard, OH	UFA-'09 SEA
76	Robert Gallery	G	6-7	325	29	7	Iowa	Masonville, IA	D1-'04
48	Travis Goethel	LB	6-2	240	22	R	Arizona State	Vista, CA	D6-'10
5	Bruce Gradkowski	QB	6-1	220	27	5	Toledo	Pittsburgh, PA	W-'09 CLE
52 97	Quentin Groves Greyson Gunheim	LB DE	6-3 6-5	265 265	25 24	3	Auburn Washington	Greenville, MS Sebastopol. CA	TR-'10 JAX FA-'08
67	Kellen Heard	DT	6-6	355	24	Ŕ	Memphis	Wharton, TX	FA-'10
79	John Henderson	DT	6-7	335	31	9	Tennessee	Nashville, TN	UFA-'10 JAX
75	Mario Henderson	T	6-7	300	25	4	Florida State	Lehigh Acres, FL	D3-'07
85	Darrius Heyward-Bey	WR	6-2	210	23	2	Maryland	Owings Mills, MD	D1-'09
15	Johnnie Lee Higgins	WR	5-11	185	26	4	UTEP	Sweeny, TX	D3-'07
17 99	Jonathan Holland Lamarr Houston	WR DE	6-1 6-3	195 305	25 23	3 R	Louisiana Tech Texas	Archibald, LA Colorado Springs, CC	D7-'07 D2-'10
53	Thomas Howard	LB	6-3	240	26	5	UTEP	Lubbock, TX	D2-10 D2-106
16	Paul Hubbard	WR	6-2	225	25	1	Wisconsin	Colorado Springs, CC	
24	Michael Huff	S	6-1	205	27	5	Texas	Irving, TX	D1-'06
11	Sebastian Janikowski	K	6-2	250	32	11	Florida State	Daytona Beach, FL	D1-'00
37 94	Chris Johnson William Joseph	CB DT	6-1 6-5	200 310	30 30	7 7	Louisvile Miami (FL)	Longview, TX Miami, FL	UFA-'07 KC FA-'09
93	Tommy Kelly	DT	6-6	300	29	7	Mississippi State	Jackson, MS	FA- 09 FA- 04
44	Luke Lawton	FB	6-0	240	29	5	McNeese State	New Iberia, LA	FA-'08
9	Shane Lechler	Р	6-2	225	33	11	Texas A&M	Sealy, TX	D5-'00
60	Daniel Loper	G/T	6-6	320	28	6	Texas Tech	Houston, TX	UFA-'10 DET
55	Rolando McClain	LB	6-3	255	20	R	Alabama	Decatur, AL	D1-'10
20 22	Darren McFadden Walter McFadden	RB CB	6-2 5-10	210 180	22 23	3 R	Arkansas Auburn	North Little Rock, AK Pompano Beach, FL	D1-'08 D5-'10
89	Nick Miller	WR	5-10	180	23	2	Southern Utah	Mesa, AZ	FA-'09
80	Zach Miller	TE	6-5	255	24	4	Arizona State	Phoenix, AZ	D2-'07
34	Mike Mitchell	S	6-1	220	23	2	Ohio	Florence, KY	D2-'09
40	Chane Moline	FB	6-0	250	22	R	UCLA	Mission Viejo, CA	FA-'10
51 18	Chris Morris	C WR	6-4 6-2	305 200	27 23	5	Michigan State Florida	Temperance, MI	D7-'06 D4-'09
83	Louis Murphy Brandon Myers	TE	6-4	250	23	2	lowa	St. Petersburg, FL lowa City, IA	D6-'09
56	David Nixon	LB	6-3	235	25	2	BYU	College Station, TX	FA-'09
58	Slade Norris	LB	6-3	245	24	2	Oregon State	Portland, OR	D4-'09
82	John Owens	TE	6-3	255	30	9	Notre Dame	Hyattsville, MD	FA-'10
65	Alex Parsons	G	6-4	300	22	R	USC	Irvine, CA	FA-'10
72 28	Erik Pears Joe Porter	T CB	6-8 5-10	305 205	28 24	5 2	Colorado State Rutgers	Denver, CO Franklin, NJ	UFA-'09 DEN FA-'10
45	Marcel Reece	FB	6-3	240	25	2	Washington	Hesperia, CA	FA-'08
98	Jay Richardson	DE	6-6	280	26	4	Ohio State	Washington DC	D5-'07
63	Brandon Rodd	G	6-4	305	24	1	Arizona State	Aiea, HI	FA-'10
26	Stanford Routt	CB	6-1	195	26	6	Houston	Austin, TX	D2-'05
64	Samson Satele	C	6-3	300	25	4	Hawaii	Kailua, HI	TR-'09 MIA
81 91	Chaz Schilens Trevor Scott	WR LB	6-4 6-5	225 255	24 25	3	San Diego State Buffalo	Mesa, AZ Potsdam, NY	D7-'08 D6-'08
92	Richard Seymour	DE	6-6	310	30	10	Georgia	Gadsden, SC	TR-'09 NE
77	Matt Shaughnessy	DE	6-5	270	23	2	Wisconsin	Norwich, CT	D3-'09
61	Allen Smith	G	6-4	300	24	R	Stanford	Tempe, AZ	FA-'10
86	Tony Stewart	TE	6-5	260	30	10	Penn State	Allentown, PA	UFA-'07 CIN
36 41	Joey Thomas	CB FB	6-1 5-11	190 245	29 26	4 R	Montana State BYU	Seattle, WA	FA-'10 FA-'10
41 62	Manase Tonga Elliot Vallejo	FB T	5-11 6-7	245 315	26 26	Н 2	UC Davis	San Mateo, CA Palma, CA	FA-'10 FA-'10
68	Jared Veldheer	,	6-8	315	23	R	Hillsdale	Grand Rapids, MI	D3-'10
70	Langston Walker	T/G	6-8	360	30	9	California	Oakland, CA	FA-'09
23	Jeremy Ware	СВ	5-10	185	23	R	Michigan State	Fort Myers, FL	D7-'10
1	Swayze Waters	K	5-11	180	23	1	Alabama-Birmingham		FA-'10
19 54	Todd Watkins Sam Williams	WR LB	6-3 6-5	195 260	27 29	3 8	BYU Fresno State	La Mesa, CA Clayton, CA	FA-'08 D3-'03
54 96	Kamerion Wimbley	LB	6-5 6-4	260 255	29 26	8 5	Florida State	Wichita, KS	TR-10 CLE
50	vviiiibiey	LD	J-4	200	20	3	orida otate	orma, 100	111 10 OLE

2010 RAIDERS NUMERICAL ROSTER

					S AS OF JUNE			
NO	NAME	POS	HT	WT	DOB	EXP	COLLEGE	HOMETOWN
1	Swayze Waters	K	5-11	180	5/18/87	1	Alabama-Birmingham	Jackson, MS
3	Charlie Frye	QB	6-4	220	8/28/81	6	Akron	Willard, OH
5	Bruce Gradkowski	QB	6-1	220	1/27/83	5	Toledo	Pittsburgh, PA
7	Kyle Boller	QB	6-3	220	6/17/81	8	California	Newhall, CA
8	Jason Campbell	QB	6-5	230	12/31/81	6	Auburn	Taylorsville, MS
9	Shane Lechler	P	6-2	225	8/7/76	11	Texas A&M	Sealy, TX
10	Shaun Bodiford	WR	5-11	185	5/4/82	4	Portland State	Federal Way, WA
11	Sebastian Janikowski	K	6-2	250	3/2/78	11	Florida State	Daytona Beach, FL
12	Jacoby Ford	WR	5-9	185	7/27/87	R	Clemson	Royal Palm Beach, FL
13	Yamon Figurs	WR	5-11	185	1/10/82	4	Kansas State	Fort Pierce, FL
15	Johnnie Lee Higgins	WR	5-11	185	9/8/83	4	UTEP	Sweeny, TX
16	Paul Hubbard	WR	6-2	225	6/12/85	1	Wisconsin	Colorado Springs, CO
17	Jonathan Holland	WR	6-1	195	2/18/85	3	Louisiana Tech	Archibald, LA
18	Louis Murphy	WR	6-2	200	5/11/87	2	Florida	St. Petersburg, FL
19	Todd Watkins	WR	6-3	195	6/22/83	3	BYU	La Mesa, CA
20	Darren McFadden	RB	6-2	210	8/27/87	3	Arkansas	North Little Rock, AK
21	Nnamdi Asomugha	CB	6-2	210	7/6/81	8	California	Los Angeles, CA
22	Walter McFadden	CB	5-10	180	1/21/87	R	Auburn	Pompano Beach, FL
23	Jeremy Ware	CB	5-10	185	9/18/86	R	Michigan State	Fort Myers, FL
24	Michael Huff	S	6-1	205	3/6/83	5	Texas	Irving, TX
25	Rock Cartwright	RB	5-8	215	12/3/79	9	Kansas State	Conroe, TX
26	Stanford Routt	CB	6-1	195	7/26/83	6	Houston	Austin, TX
27	Stevie Brown	S	5-11	215	7/17/87	R	Michigan	Columbus, IN
28	Joe Porter	CB	5-11	205	11/27/85	2	Rutgers	Franklin, NJ
29	Michael Bush	RB	6-1	205	6/16/84	3	Louisville	Louisville, KY
30	Jerome Boyd	S	6-2	225	5/26/86	1		Los Angeles, CA
31	Hiram Eugene	S	6-2	200	11/24/80	5	Oregon Louisiana Tech	Jeanerette, LA
32	Michael Bennett	RB	5-9	205	8/13/78	10	Wisconsin	Milwaukee, WI
33	Tyvon Branch	S	6-0	205	12/11/86	3	Connecticut	Cicero, NY
34	Mike Mitchell	S	6-1	220	6/10/87	2	Ohio	Florence, KY
36	Joey Thomas	CB	6-1	190	8/29/80	4	Montana State	Seattle, WA
37	Chris Johnson	CB	6-1	200	9/25/79	7	Louisvile	Longview, TX
40	Chane Moline	FB	6-0	250	7/23/87	R	UCLA	Mission Viejo, CA
41	Manase Tonga	FB	5-11	245	2/28/84	R	BYU	San Mateo, CA
44	Luke Lawton	FB	6-0	240	8/26/80	5	McNeese State	New Iberia, LA
45	Marcel Reece	FB	6-3	240	6/23/85	2	Washington	Hesperia, CA
48	Travis Goethel	LB	6-2	240	7/27/87	R	Arizona State	Vista, CA
50	Isaiah Ekejiuba	LB	6-4	240	10/5/81	6	Virginia	Somerset, NJ
51	Chris Morris	С	6-4	305	2/22/83	5	Michigan State	Temperance, MI
52	Quentin Groves	LB	6-3	265	7/5/84	3	Auburn	Greenville, MS
53	Thomas Howard	LB	6-3	240	7/14/83	5	UTEP	Lubbock, TX
54	Sam Williams	LB	6-5	260	7/28/80	8	Fresno State	Clayton, CA
55	Rolando McClain	LB	6-3	255	7/14/89	R	Alabama	Decatur, AL
56	David Nixon	LB	6-3	235	3/16/85	2	BYU	College Station, TX
57	Ricky Brown	LB	6-2	235	12/27/83	5	Boston College	Cincinnati, OH
58	Slade Norris	LB	6-3	245	10/25/85	2	Oregon State	Portland, OR
59	Jon Condo	LS/LB	6-3	250	8/26/81	5	Maryland	Philipsburg, PA
60	Daniel Loper	G/T	6-6	320	1/15/82	6	Texas Tech	Houston, TX
61	Allen Smith	G	6-4	300	1/30/86	R	Stanford	Tempe, AZ
62	Elliot Valleio	T	6-7	315	5/17/84	2	UC Davis	Palma, CA
63	Brandon Rodd	G	6-4	305	11/1/85	1	Arizona State	Aiea, HI
64	Samson Satele	C	6-3	300	11/29/84	4	Hawaii	Kailua, HI
65	Alex Parsons	G	6-4	300	9/14/87	R	USC	Irvine, CA
66	Cooper Carlisle	Ğ	6-5	295	8/11/77	11	Florida	McComb, MS
67	Kellen Heard	DT	6-6	355	10/17/85	R	Memphis	Wharton, TX
68	Jared Veldheer	T	6-8	315	6/14/87	R	Hillsdale	Grand Rapids, MI
69	Khalif Barnes	Ť	6-5	325	4/21/82	6	Washington	Spring Valley, CA
70	Langston Walker	T/G	6-8	360	9/3/79	9	California	Oakland, CA
71	Alex Daniels	DE	6-4	260	11/27/86	Ř	Cincinnati	Columbus, OH
72	Erik Pears	T	6-8	305	4/21/82	5	Colorado State	Denver, CO
73	Ryan Boschetti	DT.	6-4	310	10/7/81	6	UCLA	Belmont, CA
74	Bruce Campbell	G	6-6	315	5/25/88	Ř	Maryland	Hamden, CT
75	Mario Henderson	Ť	6-7	300	10/29/84	4	Florida State	Lehigh Acres, FL
76	Robert Gallery	Ġ	6-7	325	7/26/80	7	lowa	Masonville, IA
77	Matt Shaughnessy	DE	6-5	270	9/23/86	2	Wisconsin	Norwich, CT
78	Chris Cooper	DT	6-5	285	12/27/77	8	Nebraska-Omaha	Lincoln, NE
79	John Henderson	DT	6-7	335	1/9/79	9	Tennessee	Nashville, TN
80	Zach Miller	TE	6-5	255	12/11/85	4	Arizona State	Phoenix, AZ
81	Chaz Schilens	WR	6-4	225	11/7/85	3	San Diego State	
82		TE	6-3	255		9		Mesa, AZ
82 83	John Owens Brandon Myers	TE	6-4	250 250	1/10/80 9/4/85	2	Notre Dame Iowa	Hyattsville, MD Iowa City, IA
83 84	Damola Adeniji	WR	6-4	250 215	9/4/85 6/16/87	R R	Oregon State	Eugene, OR
84 85	Damoia Adeniji Darrius Heyward-Bey	WR	6-3 6-2	215 210	6/16/87 2/26/87	н 2		Owings Mills, MD
							Maryland Book State	
86	Tony Stewart	TE	6-5	260	8/9/79	10	Penn State	Allentown, PA
89	Nick Miller	WR	5-9	180	3/29/87	2	Southern Utah	Mesa, AZ
90	Desmond Bryant	DT	6-5	290	12/15/85	2	Harvard	Elizabethtown, NC
91	Trevor Scott	LB	6-5	255	8/30/84	3	Buffalo	Potsdam, NY
92	Richard Seymour	DE	6-6	310	10/6/79	10	Georgia	Gadsden, SC
93	Tommy Kelly	DT	6-6	300	12/27/80	7	Mississippi State	Jackson, MS
94	William Joseph	DT	6-5	310	9/3/79	7	Miami (FL)	Miami, FL
96	Kamerion Wimbley	LB	6-4	255	10/13/83	5	Florida State	Wichita, KS
97	Greyson Gunheim	DE	6-5	265	4/4/86	2	Washington	Sebastopol. CA
98	Jay Richardson	DE	6-6	280	1/27/84	4	Ohio State	Washington DC
99	Lamarr Houston	DE	6-3	305	6/24/87	R	Texas	Colorado Springs, CO

2009 RAIDERS STATISTICS

	RAIDERS	OPPONENTS
FIRST DOWNS		
Rushing		
Passing		
Penalty		
3rd Down: Made/Att./%		
4th Down: Made/Att./%		
TOTAL NET YARDS		5791
Avg. Per Game		
Avg. Per Play		
NET YARDS RUSHING		
Avg. Per Game		
Total Rushes		548
NET YARDS PASSING		
Avg. Per Game		
Sacked/Yards Lost		
Gross Yards		
Had Intercepted		
PUNTS/AVERAGE		
NET PUNTING AVG		
PENALTIES/YARDS		
FUMBLES/BALL LOST		
TOUCHDOWNS		
Rushing	7	24
Passing		
Returns		
TIME OF POSSESSION		31:42

SCORE BY PERIODS

PERIOD	1	2	3	4	ОТ	TOTAL
RAIDERS	36	78	22	61	0	197
OPPONENTS	100	136	49	94	0	379

PLAYER	TD	Ru	Pa	Rt	PAT	FGS	s	TP
Janikowski	0	0	0	0	17/17	26/29	0	95
Murphy	4	0	4	0	0	0	0	24
Bush	3	3	0	0	0	0	0	18
Fargas	3	3	0	0	0	0	0	18
Z. Miller	3	0	3	0	0	0	0	18
Schilens	2	0	2	0	0	0	0	12
Heyward-Bey	1	0	1	0	0	0	0	6
McFadden	1	1	0	0	0	0	0	6
RAIDERS	17	7	10	0	17/17	26/29	0	197
OPPONENTS	41	24	16	1	41/41	30/40	1	379

2-Point Conversions: RAIDERS 0-0; Opponents 0-0

Safety: RAIDERS 0; Opponents 1

PASSING

PLAYER	ATTS.	COMP.	YDS.	COMP%	YDS/ATT	TD	TD%	INT	INT%	LG S	ACK/LOST	RTG
J. Russell	246	120	1287	48.8	5.23	3	1.2	11	4.5	86t	33/207	50.0
Gradkowski	150	82	1007	54.7	6.71	6	4.0	3	2.0	75t	11/71	80.6
Frye	87	53	581	60.9	6.68	1	1.1	4	4.6	33	5/40	65.3
Bush	1	0	0	0.00	0.00	0	0.0	0	0.0	-	0/0	39.6
Losman	1	0	0	0.00	0.00	0	0.0	0	0.0	-	0/0	39.6
RAIDERS	485	255	2875	52.6	5.93	10	2.1	18	3.7	86t	49/318	62.0
OPPONENT	S 438	259	3531	59.1	8.06	16	3.7	8	1.8	63	37/228	89.5

RECEIVING						
PLAYER	NO.	YDS.	AVG.	LG	TD	
Z. Miller	66	805	12.2	86t	3	
Murphy	34	521	15.3	75t	4	
Schilens	29	365	12.6	25	2	
McFadden	21	245	11.7	48	0	
Higgins	19	263	13.8	33	0	
Fargas	17	113	6.6	14	0	
Bush	17	105	6.2	17	0	
G. Russell	12	96	8.0	20	0	
Stewart	10	78	7.8	19	0	
Heyward-Bey	9	124	13.8	24	1	
Watkins	8	90	11.3	28	0	
Lawton	7	31	4.4	14	0	
Myers	4	19	4.8	6	0	
Reece	2	20	10.0	11	0	
RAIDERS	255	2875	11.3	86t	10	
OPPONENTS	259	3531	13.6	63	16	

RUSHING							
PLAYER	NO.	YDS.	AVG.	LG	TD		
Bush	123	589	4.8	60	3		
Fargas	129	491	3.8	35	3		
McFadden	104	357	3.4	28	1		
Gradkowski	18	108	6.0	21	0		
J. Russell	18	44	2.4	15	0		
Frye	4	41	10.3	26	0		
Murphy	6	31	5.2	13	0		
Higgins	2	21	10.5	19	0		
Heyward-Bey	2	19	9.5	20	0		
O'Neal	1	0	0.0	0	0		
G. Russell	3	0	0.0	2	0		
RAIDERS	410	1701	4.1	60	7		
OPPONENTS	548	2488	4.5	77t	24		

PUNT RETURNS							
PLAYER	NO.	FC	YDS.	AVG.	LG	TD	
Higgins	34	21	177	5.2	19	0	
J. Walker	1	0	0	0.0	0	0	
Williams	1	0	0	0.0	0	0	
Eugene	0	2	0	-	-	0	
RAIDERS	36	23	177	4.9	19	0	
OPPONENTS	63	13	459	7.3	27	0	

PUNTING								
PLAYER	NO.	YDS.	AVG.	NET	TB I	N 20	LG E	BLK
Lechler	96	4909	51.1	43.9	12	30	70	0
RAIDERS	96	4909	51.1	43.9	12	30	70	0
OPPONENTS	3 77	3299	42 8	39.5	4	28	65	0

KICKOFF RETURNS						
PLAYER	NO.	YDS.	AVG.	LG	TD	
Holland	28	550	19.6	60	0	
G. Russell	18	330	18.3	41	0	
Rankin	6	108	18.0	23	0	
J. Miller	6	106	17.7	27	0	
Reece	3	58	19.3	23	0	
Stewart	2	19	9.5	11	0	
Williams	2	11	5.5	7	0	
Lawton	1	17	17.0	17	0	
RAIDERS	66	1199	18.2	60	0	
OPPONENTS	42	1078	25.7	95t	1	

INTERCEPTIONS						
PLAYER	NO.	YDS.	AVG.	LG	TD	
Johnson	3	20	6.7	20	0	
Huff	3	15	5.0	10	0	
Asomugha	1	0	0.0	0	0	
Eugene	1	0	0.0	0	0	
RAIDERS	8	35	4.4	20	0	
OPPONENTS	18	259	14.4	44	0	

	SACKS	;	
PLAYER	NO.	YDS.	
Ellis	7.0	36	
Scott	7.0	47	
Seymour	4.0	20	
Shaughnessy	4.0	18	
Richardson	3.0	18	
Howard	2.0	8	
Morrison	2.0	3	
Warren	2.0	8	
Mitchell	1.5	16.5	
Branch	1.0	12	
Kelly	1.0	8	
Routt	1.0	18	
(Group)	1.0	-	
Huff	0.5	3.5	
RAIDERS	37.0	216	
OPPONENTS	49.0	318	
	FIELD GO	ALS	

1-19	20-29	30-39	40-49	50+	Total
0/0	3/3	8/8	9/10	6/8	26/29
0/0	3/3	8/8	9/10	6/8	26/29
3 0/0	10/10	9/13	9/12	2/5	30/40
	0/0 0/0	0/0 3/3 0/0 3/3	0/0 3/3 8/8 0/0 3/3 8/8	0/0 3/3 8/8 9/10	0/0 3/3 8/8 9/10 6/8 0/0 3/3 8/8 9/10 6/8

2009 Single Game Bests

INDIVIDUAL

YARDS RUSHING

133 Michael Rush

12-20 at Denver RUSHING ATTEMPTS

23 Justin Fargas 10-18 vs. Philadelphia

LONGEST RUN

60 Michael Bush

11-15 vs. Kansas City

RUSHING TOUCHDOWNS

 Michael Bush 9-14 vs. San Diego 10-11 at N.Y. Giants 12-20 at Denver

1 Darren McFadden 9-20 at Kansas City

 Justin Fargas 11-1 at San Diego 11-15 vs. Kansas City 12-13 vs. Washington

YARDS PASSING

333 Charlie Frve 12-27 at Cleveland

PASS ATTEMPTS

45 Charlie Frye 12-27 at Cleveland

PASS COMPLETIONS

26 Charlie Frve

12-27 at Cleveland

LONGEST COMPLETION

86 J. Russell to Z. Miller 10-18 vs. Philadelphia

OFFENSE

TOTAL FIRST DOWNS

22 12-20 at Denver FIRST DOWNS RUSHING

11 12-20 at Denver

FIRST DOWNS PASSING

16 12-27 at Cleveland FIRST DOWNS BY PENALTY

4 12-20 at Denver

TOTAL NET YARDS 396 12-6 at Pittsburgh

OFFENSIVE PLAYS 68 12-27 at Cleveland

AVERAGE PER PLAY

6.1 12-6 at Pittsburgh YARDS RUSHING

241 12-20 at Denver

RUSHING ATTEMPTS

35 10-18 vs. Philadelphia AVERAGE PER RUSH

7.1 12-20 at Denver

TOUCHDOWNS RUSHING

1 seven times

NET YARDS PASSING

301 12-27 at Cleveland

PASS ATTEMPTS

45 12-27 at Cleveland PASS COMPLETIONS

27 1-3 vs. Baltimore

AVERAGE PER COMPLETION

15.6 9-14 vs. San Diego

TOUCHDOWN PASSES

 Bruce Gradkowski 12-6 at Pittsburgh

RECEPTIONS

9 Zach Miller

12-27 at Cleveland

RECEPTION YARDS

139 Zach Miller

10-18 vs. Philadelphia

LONGEST RECEPTION

86 Zach Miller

10-18 vs. Philadelphia

TOUCHDOWN RECEPTIONS

2 Louis Murphy 12-6 at Pittsburgh

TOTAL YDS. FROM SCRIMMAGE

144 Michael Bush

12-20 at Denver

MOST FGS ATTEMPTED

3 Sebastian Janikowski 11-1 at San Diego

11-22 vs. Cincinnati

12-13 vs. Washington

12-27 at Cleveland

MOST FGS MADE

3 Sebastian Janikowski 11-1 at San Diego

12-27 at Cleveland

LONGEST FG ATTEMPTED 66 Sebastian Janikowski

12-13 vs. Washington

TEAM

COMPLETION PERCENTAGE

69% 1-3 vs. Baltimore TOUCHDOWNS PASSING

3 12-6 at Pittsburgh

MOST POINTS SCORED

27 12-6 at Pittsburgh

TIME OF POSSESSION

33:0210-18 vs. Philadelphia

3RD DOWN CONVERSIONS

7 9-14 vs. San Diego

DEFENSE

LEAST FIRST DOWNS ALLOWED

14 10-18 vs. Philadelphia 11-15 vs. Kansas City

LEAST TOTAL YARDS ALLOWED

282 12-27 at Cleveland LEAST 1ST DOWNS ALLOWED

RUSH

3 10-18 vs. Philadelphia

LEAST YARDS ALLOWED RUSHING

67 10-18 vs. Philadelphia LOWEST RUSHING AVG.

ALLOWED

2.9 10-4 at Houston

12-20 at Denver LEAST FIRST DOWNS ALLOWED PASS

3 12-16 vs. Washington LEAST NET YARDS ALLOWED PASSING

90 1-3 vs Baltimore

LONGEST FG MADE

61 Sebastian Janikowski 12-27 at Cleveland

MOST PUNTS

11 Shane Lechler

11-15 vs. Kansas City

PUNTING AVERAGE

56.9 Shane Lechler

9-20 at Kansas City

LONGEST PUNT

70 Shane Lechler

9-20 at Kansas City

LONGEST PUNT RETURN

19 Johnnie Lee Higgins 9-14 vs. San Diego 12-13 vs. Washington

LONGEST KICKOFF RETURN

60 Jonathan Holland 11-1 at San Diego

SACKS

2 Richard Seymour 9-14 vs. San Diego 10-18 vs. Philadelphia

2 Greg Ellis 9-20 at Kansas City

12-20 at Denver 2 Trevor Scott

10-18 vs. Philadelphia 11-26 at Dallas

INTERCEPTIONS

2 Michael Huff

9-20 at Kansas City

LONGEST INT. RETURN

20 Chris Johnson 11-1 at San Diego

LOWEST COMPLETION % ALLOWED

47 12-27 at Cleveland LOWEST 3RD DOWN

CONVERSION ALLOWED 1 11-15 vs. Kansas City

MOST SACKS 6 10-18 vs. Philadelphia

MOST INTERCEPTIONS

2 9-20 at Kansas City

MOST FUMBLES RECOVERED

3 11-22 vs. Cincinnati

LEAST TIME OF POSS. ALLOWED 26:58 10-18 vs. Philadelphia

LEAST POINTS ALLOWED 9 10-18 vs. Philadelphia

LEAST TDS ALLOWED RUSH

0 9-20 at Kansas City 10-18 vs. Philadelphia

12-20 at Denver LEAST TDS ALLOWED PASS

0 four times.

10-18 vs. Philadelphia

11-15 vs. Kansas City

11-22 vs. Cincinnati

1-3 vs. Baltimore

LAST TIME BY, AGAINST RAIDERS

LAST 1	TIME BY RAIDERS
100 YARDS RUSHING	
Michael Bush	133 yards
100 YARDS RECEIVING	
Zach Miller	110 yards
300 YARDS PASSING	40.07.00 01. 1.
Charlie Frye	333 yards
AT LEAST FOUR TOUCHDOWNS SCORED	4 touchdowns
Harvey Williams AT LEAST FIVE FIELD GOALS	4 touchdowns
Sebastian Janikowski	5 field goals
THREE PASSES INTERCEPTED	o nota godio
Rod Woodson	3 interceptions
KICKOFF RETURN FOR TOUCHDOWN	•
Justin Miller	91 yards
PUNT RETURN FOR TOUCHDOWN	
Johnnie Lee Higgins	80 yards
INTERCEPTION RETURN FOR TOUCHDOWN	
Thomas Howard	66 yards
FUMBLE RETURN FOR TOUCHDOWN	25 1
Kirk Morrison SAFETY	35 yards
Jay Richardson	Sack in end zone
BLOCKED PUNT	Sack in end 2016
Isaiah Ekejiuba	11-2-08 vs. Atlanta
BLOCKED FIELD GOAL	
Isaiah Ekejiuba	9-28-08 vs. San Diego
LAST TIM 100 YARDS RUSHING	E AGAINST RAIDERS
100 YARDS RUSHING Willis McGahee	167 yards 1-3-10 vs. Baltimore
100 YARDS RUSHING Willis McGahee 100 YARDS RECEIVING	167 yards
100 YARDS RUSHING Willis McGahee 100 YARDS RECEIVING Santonio Holmes	
100 YARDS RUSHING Willis McGahee 100 YARDS RECEIVING Santonio Holmes 300 YARDS PASSING	167 yards
100 YARDS RUSHING Willis McGahee 100 YARDS RECEIVING Santonio Holmes 300 YARDS PASSING Tony Romo	167 yards
100 YARDS RUSHING Willis McGahee 100 YARDS RECEIVING Santonio Holmes 300 YARDS PASSING Tony Romo FOUR TOUCHDOWNS SCORED	167 yards .1-3-10 vs. Baltimore 149 yards .12-6-09 at Pittsburgh 309 yards .11-26-09 at Dallas
100 YARDS RUSHING Willis McGahee 100 YARDS RECEIVING Santonio Holmes 300 YARDS PASSING Tony Romo FOUR TOUCHDOWNS SCORED LaDanian Tomlinson	167 yards
100 YARDS RUSHING Willis McGahee 100 YARDS RECEIVING Santonio Holmes 300 YARDS PASSING Tony Romo FOUR TOUCHDOWNS SCORED LaDanian Tomlinson FOUR FIELD GOALS	167 yards .1-3-10 vs. Baltimore 149 yards .12-6-09 at Pittsburgh 309 yards .11-26-09 at Dallas 4 touchdowns .10-14-07 at San Diego
100 YARDS RUSHING Willis McGahee 100 YARDS RECEIVING Santonio Holmes 300 YARDS PASSING Tony Romo FOUR TOUCHDOWNS SCORED LaDanian Tomlinson	167 yards .1-3-10 vs. Baltimore 149 yards .12-6-09 at Pittsburgh 309 yards .11-26-09 at Dallas
100 YARDS RUSHING Willis McGahee 100 YARDS RECEIVING Santonio Holmes 300 YARDS PASSING Tony Romo FOUR TOUCHDOWNS SCORED LaDanian Tomlinson FOUR FIELD GOALS Mike Nugent	167 yards .1-3-10 vs. Baltimore 149 yards .12-6-09 at Pittsburgh 309 yards .11-26-09 at Dallas 4 touchdowns .10-14-07 at San Diego
100 YARDS RUSHING Willis McGahee 100 YARDS RECEIVING Santonio Holmes 300 YARDS PASSING Tony Romo FOUR TOUCHDOWNS SCORED LaDanian Tomlinson FOUR FIELD GOALS Mike Nugent THREE PASSES INTERCEPTED	167 yards .1-3-10 vs. Baltimore 149 yards .12-6-09 at Pittsburgh 309 yards .11-26-09 at Dallas 4 touchdowns .10-14-07 at San Diego 4 field goals .12-11-05 at New York Jets 3 interceptions .11-27-95 at San Diego
100 YARDS RUSHING Willis McGahee 100 YARDS RECEIVING Santonio Holmes 300 YARDS PASSING Tony Romo FOUR TOUCHDOWNS SCORED LaDanian Tomlinson FOUR FIELD GOALS Mike Nugent THREE PASSES INTERCEPTED Dwayne Harper KICKOFF RETURN FOR TOUCHDOWN Jacoby Jones	167 yards .1-3-10 vs. Baltimore 149 yards .12-6-09 at Pittsburgh 309 yards .11-26-09 at Dallas 4 touchdowns .10-14-07 at San Diego 4 field goals .12-11-05 at New York Jets
100 YARDS RUSHING Willis McGahee 100 YARDS RECEIVING Santonio Holmes 300 YARDS PASSING Tony Romo FOUR TOUCHDOWNS SCORED LaDanian Tomlinson FOUR FIELD GOALS Mike Nugent THREE PASSES INTERCEPTED Dwayne Harper KICKOFF RETURN FOR TOUCHDOWN Jacoby Jones PUNT RETURN FOR TOUCHDOWN	167 yards .1-3-10 vs. Baltimore 149 yards .12-6-09 at Pittsburgh 309 yards .11-26-09 at Dallas 4 touchdowns .10-14-07 at San Diego 4 field goals .12-11-05 at New York Jets 3 interceptions .11-27-95 at San Diego 95 yards .10-4-09 at Houston
100 YARDS RUSHING Willis McGahee 100 YARDS RECEIVING Santonio Holmes 300 YARDS PASSING Tony Romo FOUR TOUCHDOWNS SCORED LaDanian Tomlinson FOUR FIELD GOALS Mike Nugent THREE PASSES INTERCEPTED Dwayne Harper KICKOFF RETURN FOR TOUCHDOWN Jacoby Jones PUNT RETURN FOR TOUCHDOWN T.J. Rushing	167 yards .1-3-10 vs. Baltimore 149 yards .12-6-09 at Pittsburgh 309 yards .11-26-09 at Dallas 4 touchdowns .10-14-07 at San Diego 4 field goals .12-11-05 at New York Jets 3 interceptions .11-27-95 at San Diego
100 YARDS RUSHING Willis McGahee 100 YARDS RECEIVING Santonio Holmes 300 YARDS PASSING Tony Romo FOUR TOUCHDOWNS SCORED LaDanian Tomlinson FOUR FIELD GOALS Mike Nugent THREE PASSES INTERCEPTED Dwayne Harper KICKOFF RETURN FOR TOUCHDOWN Jacoby Jones PUNT RETURN FOR TOUCHDOWN T.J. Rushing INTERCEPTION RETURN FOR TOUCHDOWN	167 yards .1-3-10 vs. Baltimore 149 yards .12-6-09 at Pittsburgh 309 yards .11-26-09 at Dallas 4 touchdowns .10-14-07 at San Diego 4 field goals .12-11-05 at New York Jets 3 interceptions .11-27-95 at San Diego 95 yards .10-4-09 at Houston 90 yards .12-16-07 vs Indianapolis
100 YARDS RUSHING Willis McGahee 100 YARDS RECEIVING Santonio Holmes 300 YARDS PASSING Tony Romo FOUR TOUCHDOWNS SCORED LaDanian Tomlinson FOUR FIELD GOALS Mike Nugent THREE PASSES INTERCEPTED Dwayne Harper KICKOFF RETURN FOR TOUCHDOWN Jacoby Jones PUNT RETURN FOR TOUCHDOWN T.J. Rushing INTERCEPTION RETURN FOR TOUCHDOWN Clinton Hart	167 yards .1-3-10 vs. Baltimore 149 yards .12-6-09 at Pittsburgh 309 yards .11-26-09 at Dallas 4 touchdowns .10-14-07 at San Diego 4 field goals .12-11-05 at New York Jets 3 interceptions .11-27-95 at San Diego 95 yards .10-4-09 at Houston
100 YARDS RUSHING Willis McGahee 100 YARDS RECEIVING Santonio Holmes 300 YARDS PASSING Tony Romo FOUR TOUCHDOWNS SCORED LaDanian Tomlinson FOUR FIELD GOALS Mike Nugent THREE PASSES INTERCEPTED Dwayne Harper KICKOFF RETURN FOR TOUCHDOWN Jacoby Jones PUNT RETURN FOR TOUCHDOWN T.J. RUSHING INTERCEPTION RETURN FOR TOUCHDOWN Clinton Hart FUMBLE RETURN FOR TOUCHDOWN	167 yards .1-3-10 vs. Baltimore 149 yards .12-6-09 at Pittsburgh 309 yards .11-26-09 at Dallas 4 touchdowns .10-14-07 at San Diego 4 field goals .12-11-05 at New York Jets 3 interceptions .11-27-95 at San Diego 95 yards .10-4-09 at Houston 90 yards .12-16-07 vs Indianapolis 70 yards .12-4-05 at San Diego
100 YARDS RUSHING Willis McGahee 100 YARDS RECEIVING Santonio Holmes 300 YARDS PASSING Tony Romo FOUR TOUCHDOWNS SCORED LaDanian Tomlinson FOUR FIELD GOALS Mike Nugent THREE PASSES INTERCEPTED Dwayne Harper KICKOFF RETURN FOR TOUCHDOWN Jacoby Jones PUNT RETURN FOR TOUCHDOWN T.J. Rushing INTERCEPTION RETURN FOR TOUCHDOWN Clinton Hart	167 yards .1-3-10 vs. Baltimore 149 yards .12-6-09 at Pittsburgh 309 yards .11-26-09 at Dallas 4 touchdowns .10-14-07 at San Diego 4 field goals .12-11-05 at New York Jets 3 interceptions .11-27-95 at San Diego 95 yards .10-4-09 at Houston 90 yards .12-16-07 vs Indianapolis
100 YARDS RUSHING Willis McGahee 100 YARDS RECEIVING Santonio Holmes 300 YARDS PASSING Tony Romo FOUR TOUCHDOWNS SCORED LaDanian Tomlinson FOUR FIELD GOALS Mike Nugent THREE PASSES INTERCEPTED Dwayne Harper KICKOFF RETURN FOR TOUCHDOWN Jacoby Jones PUNT RETURN FOR TOUCHDOWN T.J. Rushing INTERCEPTION RETURN FOR TOUCHDOWN Clinton Hart FUMBLE RETURN FOR TOUCHDOWN Maurice Leggett	167 yards .1-3-10 vs. Baltimore 149 yards .12-6-09 at Pittsburgh 309 yards .11-26-09 at Dallas 4 touchdowns .10-14-07 at San Diego 4 field goals .12-11-05 at New York Jets 3 interceptions .11-27-95 at San Diego 95 yards .10-4-09 at Houston 90 yards .12-16-07 vs Indianapolis 70 yards .12-4-05 at San Diego
100 YARDS RUSHING Willis McGahee 100 YARDS RECEIVING Santonio Holmes 300 YARDS PASSING Tony Romo FOUR TOUCHDOWNS SCORED LaDanian Tomlinson FOUR FIELD GOALS Mike Nugent THREE PASSES INTERCEPTED Dwayne Harper KICKOFF RETURN FOR TOUCHDOWN Jacoby Jones PUNT RETURN FOR TOUCHDOWN T.J. Rushing INTERCEPTION RETURN FOR TOUCHDOWN Clinton Hart FUMBLE RETURN FOR TOUCHDOWN Maurice Leggett SAFETY	167 yards .1-3-10 vs. Baltimore 149 yards .12-6-09 at Pittsburgh 309 yards .11-26-09 at Dallas 4 touchdowns .10-14-07 at San Diego 4 field goals .12-11-05 at New York Jets 3 interceptions .11-27-95 at San Diego 95 yards .10-4-09 at Houston 90 yards .12-16-07 vs Indianapolis 70 yards .12-4-05 at San Diego 67 yards .11-30-08 vs. Kansas City Tackle in end zone .10-4-09 at Houston
100 YARDS RUSHING Willis McGahee 100 YARDS RECEIVING Santonio Holmes 300 YARDS PASSING Tony Romo FOUR TOUCHDOWNS SCORED LaDanian Tomlinson FOUR FIELD GOALS Mike Nugent THREE PASSES INTERCEPTED Dwayne Harper KICKOFF RETURN FOR TOUCHDOWN Jacoby Jones PUNT RETURN FOR TOUCHDOWN T.J. Rushing INTERCEPTION RETURN FOR TOUCHDOWN Clinton Hart FUMBLE RETURN FOR TOUCHDOWN Maurice Leggett SAFETY Brian Cushing BLOCKED PUNT Manny Lawson	167 yards .1-3-10 vs. Baltimore 149 yards .12-6-09 at Pittsburgh 309 yards .11-26-09 at Dallas 4 touchdowns .10-14-07 at San Diego 4 field goals .12-11-05 at New York Jets 3 interceptions .11-27-95 at San Diego 95 yards .10-4-09 at Houston 90 yards .12-16-07 vs Indianapolis 70 yards .12-4-05 at San Diego 67 yards .11-30-08 vs. Kansas City
100 YARDS RUSHING Willis McGahee 100 YARDS RECEIVING Santonio Holmes 300 YARDS PASSING Tony Romo FOUR TOUCHDOWNS SCORED LaDanian Tomlinson FOUR FIELD GOALS Mike Nugent THREE PASSES INTERCEPTED Dwayne Harper KICKOFF RETURN FOR TOUCHDOWN Jacoby Jones PUNT RETURN FOR TOUCHDOWN T.J. Rushing INTERCEPTION RETURN FOR TOUCHDOWN Clinton Hart FUMBLE RETURN FOR TOUCHDOWN Maurice Leggett SAFETY Brian Cushing BLOCKED PUNT	167 yards .1-3-10 vs. Baltimore 149 yards .12-6-09 at Pittsburgh 309 yards .11-26-09 at Dallas 4 touchdowns .10-14-07 at San Diego 4 field goals .12-11-05 at New York Jets 3 interceptions .11-27-95 at San Diego 95 yards .10-4-09 at Houston 90 yards .12-16-07 vs Indianapolis 70 yards .12-4-05 at San Diego 67 yards .11-30-08 vs. Kansas City Tackle in end zone .10-4-09 at Houston

RAIDERS TEAM RECORDS

Due to player strikes, the 1982 season was reduced to nine games and the 1987 season was reduced to 15 games.

SEASON

MOST POINTS SCORED

479 (2000)

FEWEST POINTS SCORED

168 (2006)

MOST POINTS ALLOWED

458 (1961)

FEWEST POINTS ALLOWED

175 (1973)

MOST SHUTOUTS

2 (1975)

MOST SHUTOUTS AGAINST

3 (1981, 2006)

MOST PLAYS

1 101 (1983)

MOST TOTAL YARDS

6,237 (2002)

MOST FIRST DOWNS

366 (2002)

MOST TOUCHDOWNS

58 (1967, 2000)

MOST EXTRA POINTS

58 (1967)

MOST FIELD GOALS

35 (1993)

MOST TDS, RUSHING

28 (1975) MOST RUSHING ATTEMPTS

681 (1977)

MOST YARDS RUSHING

2,627 (1977)

BEST AVERAGE RUSHING

4.8 (1996, 2000)

MOST 1ST DOWNS, RUSHING

159 (1975)

MOST PASSES ATTEMPTED 619 (2002)

MOST PASSES COMPLETED

418 (2002)

MOST YARDS PASSING

4.689 (2002)

MOST OPP. YDS. LOST ON SACKS

666 (1967)

BEST PASSING PERCENTAGE

67.6 (2002)

MOST PASSES HAD INT.

33 (1964)

MOST TDS, PASSING

36 (1969)

MOST FIRST DOWNS, PASSING

226 (2002)

MOST PASSES INTERCEPTED

35 (1963, 1975, 1980)

MOST YARDS, INTERCEPTIONS

501 (1980)

MOST SACKS

67 (1967)

MOST PUNT RETURNS

71 (1985)

MOST YARDS, PUNT RETURNS

792 (1985)

MOST KICKOFF RETURNS

83 (2004)

MOST YARDS, KICKOFF RE-

TURNS

1,832 (2005)

MOST TDS, RETURNS 8 (1968)

MOST FUMBLES

46 (1983)

MOST FUMBLES LOST

25 (1983)

FEWEST FUMBLES LOST

9 (2002, 2005)

MOST PENALTIES

156 (1994, 1996)

MOST YARDS PENALIZED

1.274 (1969)

MOST FIRST DOWNS, PENALTY

36 (1996)

MOST PUNTS

98 (1981, 1998)

HIGHEST PUNTING AVERAGE

51.1 (2009)

MOST SAFETIES, SEASON

3 (1981)

LOWEST AVG. ALLOWED ON KOR

15.8 (1977)

FEWEST SACKS ALLOWED

27 (2001)

GAME

MOST POINTS SCORED

52 vs. Houston (12-22-63)

vs. Carolina (12-24-00)

vs. Tennessee (9-29-02) MOST POINTS, OPPONENT

55 at Houston (9-6-61)

vs. San Diego (11-22-81)

MOST TOUCHDOWNS

7 vs. N.Y. Jets (10-20-63)

vs. Houston (12-22-63)

vs.Tampa Bay (11-28-76)

vs. Carolina (12-24-00)

vs. Tennessee (9-29-02)

MOST FIELD GOALS

5 vs. Denver (12-11-94)

at San Diego (10-29-00)

at Chicago (10-5-03)

MOST PLAYS

97 vs. Atlanta (11-20-75) MOST TOTAL YARDS

637 vs. Denver (10-25-64)

MOST RUSHING ATTEMPTS

64 vs. Buffalo (11-28-77)

MOST YARDS RUSHING

356 at Seattle (11-30-87)

MOST FIRST DOWNS PASSING

21 at Pittsburgh (9-15-02) MOST PASSES INTERCEPTED

6 at Houston (9-7-73)

vs. L.A. (10-29-72) MOST YARDS, INTERCEPTIONS

151 at Miami (12-2-84)

MOST FIRST DOWNS

34 vs. New Orleans (11-9-75)

MOST FIRST DOWNS, PENALTY 8 at San Francisco (10-8-00)

MOST PENALTIES

20 at Denver (12-15-96)

MOST YARDS, RUSHING, OPP.

316 vs. N.Y. Jets (10-25-09)

MOST TOUCHDOWNS, RUSHING

5 at Indianapolis (9-10-00)

MOST FIRST DOWNS, RUSHING

21 at Green Bay (9-17-78) **BEST RUSHING AVERAGE**

8.1 vs. Cleveland (10-1-06)

MOST PASSING ATTEMPTS

65 at Pittsburgh (9-15-02) MOST PASSING ATTEMPTS, OPP.

63 vs. Washington (10-29-89)

MOST PASS COMPLETIONS

43 at Pittsburgh (9-15-02)

MOST PASSING YARDS

469 vs. Kansas City (11-3-68) MOST TOUCHDOWNS PASSING

6 vs. Houston (12-22-63)

vs. Buffalo (10-19-69)

FEWEST RUSHING ATTEMPTS

7 vs Buffalo (10-5-63)

MOST YARDS PENALIZED

186 at San Diego (11-15-87) MOST PUNTS

16 vs. San Diego (10-11-98)

MOST YARDS PUNTING

709 vs. San Diego (10-11-98)

BEST PUNTING AVERAGE

57.6 at Denver (9-6-81)

BEST PASSING PERCENTAGE

89.5 at Denver (11-11-02)

MOST PASSES HAD INTERCEPTED

7 vs. Denver (10-16-77)

FEWEST YARDS RUSHING, OPP.

10 vs. N.Y. Jets (12-10-00) MOST YARDS PASSING, OPP.

504 vs. Kansas City (11-5-00)

FEWEST YARDS PASSING, OPP. -5 vs. Houston (12-3-06)

MOST TOTAL YARDS, OPPONENT

593 at San Diego (11-10-85) **FEWEST TOTAL YARDS, OPPONENT**

5 vs. Denver (9-10-67)

TOUCHDOWNS PASSING, OPP. 6 vs. San Diego (11-22-85)

TOUCHDOWNS RUSHING, OPP.

5 vs. San Diego (11-27-60) MOST SACKS

11 at Buffalo (10-15-67)

at Denver (11-5-67)

MOST SAFETIES

2 vs. San Diego (10-26-75) MOST YARDS PUNT RETURNS

225 vs. Buffalo (9-15-68)

MISCELLANEOUS

MOST CONSECUTIVE TIMES, FIRST PLACE FINISH

5 (1972-76)

MOST CONSECUTIVE GAMES WON

(Including Postseason Games)

17 (1976-77)

MOST GAMES WON, ONE SEASON

(Including Postseason Games)

16 (1976)

15 (1980)

15 (1983)

MOST GAMES WON, SEASON

13 (1967)

(1507)

13 (1976) MOST CONSECUTIVE GAMES WON, ONE SEASON

(Including Postseason Games)

13 (1976)

MOST CONSECUTIVE HOME GAMES WON

18 (1968-70)

MOST CONSECUTIVE ROAD GAMES WON

9 (1967-68)

9 (1974-75)

9 (1976-77)

MOST SEASONS LEADING LEAGUE IN SCORING

5 (1967-69, 1974, 1977)

MOST CONSECUTIVE SEASONS LEADING LEAGUE IN SCORING

3 (1967-69)

MOST POINTS OVERCOME TO WIN GAME

24 (Raiders vs. Chargers, 11-22-82, trailed 0-24, won 28-24)

24 (Raiders at Denver, 9-26-88, trailed 0-24, won 30-27 in OT)

MOST POINTS SINGLE QUARTER

31 (4th quarter — vs. Denver, 12-17-60) (4th quarter — vs. San Diego, 12-8-63)

MOST CONSECUTIVE GAMES SCORING

217 (1966-81)

MOST CONSECUTIVE GAMES SCORING, TOUCHDOWNS

97 (1966-73)

RAIDERS LEAGUE RECORDS

		(1960-2009)		
				Winning
	Won	Lost	Tied	Pct.
HOME	228	147	3	.608
AWAY	182	188	8	.492
Totals	410	335	11	.550

ORIGINAL AFL TEAM WIN-LOSS RECORDS

	(1960-2009)					
				W	inning/	
Rank	Team 🖈 🦶	Won	Lost	Tied	Pct.	
1.	OAKLAND RAIDERS	410	335	11	.550	
2.	Denver Broncos	394	352	10	.528	
3.	New England Patriots	387	360	9	.518	
4.	Kansas City Chiefs	385	359	12	.517	
5.	San Diego Chargers	375	370	11	.503	
6.	Tennessee Titans	371	379	6	.495	
7.	Buffalo Bills	354	394	8	.473	
8.	New York Jets	340	408	8	.455	

RAIDERS INDIVIDUAL RECORDS

SERVICE

SEASONS ACTIVE

- Tim Brown (1988-03)
- Jim Otto (1960-74)
- Art Shell (1968-82)
- 15 Gene Upshaw (1967-81)
- Fred Biletnikoff (1965-78)
- 14 Cliff Branch (1972-85)
- 14 Dave Dalby (1972-85)
- 14 Ray Guy (1973-86)

GAMES CAREER

- Tim Brown (1988-03) 240 217
- Gene Upshaw (1967-81)
- 210 Jim Otto (1960-74) 207 Art Shell (1968-81)
- 207 Ray Guy (1973-86)
- 206 Steve Wisniewski (1989-01)
- 205 Dave Dalby (1972-85)

CONSECUTIVE SEASONS, ACTIVE

- Tim Brown (1988-03)
 - 15 Jim Otto (1960-74)
 - 15 Art Shell (1968-82)
 - 15 Gene Upshaw (1967-81)
 - Fred Biletnikoff (1965-78)
 - 14 Cliff Branch (1972-85)
 - 14 Dave Dalby (1972-85)
 - 14 Ray Guy (1973-86)

CONSECUTIVE GAMES, CAREER

- 210 Jim Otto (1960-74)
- 207 Gene Upshaw (1967-81) 207
- Ray Guy (1973-86) Dave Dalby (1972-85) 205

CONSECUTIVE STARTS, CAREER

210 Jim Otto (1960-74) 207 Gene Upshaw (1967-81)

SCORING

CARFER

MOST POINTS

- S. Janikowski (2000-09) 1,000
 - 313 PAT, 229 FG
 - 863 George Blanda (1967-75) 395 PAT 156 FG
 - 817 Chris Bahr (1980-88) 331 PAT, 162 FG

MOST TOUCHDOWNS

Tim Brown (1988-03) 104 Marcus Allen (1982-92) 98

MOST EXTRA POINTS

- 395 George Blanda (1967-75)
- 331 Chris Bahr (1980-88) 313 S. Janikowski (2000-09)
- MOST CONSECUTIVE EXTRA

POINTS

- 201 George Blanda (1967-71) MOST FIELD GOALS
 - 229 S. Janikowski (2000-09)
 - 162 Chris Bahr (1980-88)
 - 156 George Blanda (1967-75)

MOST FIELD GOAL ATTEMPTS

- 292 S. Janikowski (2000-09)
- 249 George Blanda (1967-75) 249 Chris Bahr (1980-88)

SEASON

MOST POINTS

- Jeff Jaeger (1993) 132
- S. Janikowski (2002)

MOST TOUCHDOWNS

- Marcus Allen (1984) 18
- Art Powell (1963)
- 16 Pete Banaszak (1975)

MOST EXTRA POINTS

- 56 George Blanda (1967) 54 George Blanda (1968)
- 50 S. Janikowski (2002)

MOST FIELD GOALS

- Jeff Jaeger (1993) 35
- 29 Jeff Jaeger (1991)
- 26 S. Janikowski (2002)
- 26 S. Janikowski (2009)

MOST FIELD GOAL ATTEMPTS

- Jeff Jaeger (1993) 44
- 37 George Blanda (1969)
 - Chris Bahr (1980)

GAME

MOST POINTS

- 24 Art Powell (12-22-63 vs. Houston)
- 24 Marcus Allen (9-24-84 vs. San Diego)
- Harvey Williams (11-4-97 at San Diego)

MOST TOUCHDOWNS

- Art Powell
 - (12-22-63 vs. Houston)
 - Marcus Allen (9-24-84 vs. San Diego)
 - Harvey Williams (11-4-97 at San Diego)

MOST EXTRA POINTS

- Mike Mercer (10-22-63 vs. New York)
- Mike Mercer
- (12-22-63 vs. Houston) Errol Mann
- (11-28-76 vs. Tampa Bay)
- Sebastian Janikowski (10-24-00 vs. Carolina)
- Sebastian Janikowski (9-29-02 vs. Tennessee)

MOST FIELD GOALS

- Jeff Jaeger
- (12-11-94 vs. Denver) Sebastian Janikowski
- (10-29-00 at San Diego)
- Sebastian Janikowski (10-5-03 at Chicago)
- 5 Sebastian Janikowski (11-18-07 at Minnesota)
- Mike Mercer (11-7-65 at Houston)
- George Blanda
- (12-10-67 at Houston) George Blanda
- (12-8-68 vs. Denver)
- George Blanda (9-23-73 vs. Miami)
- Frrol Mann
- (10-9-77 at Cleveland) Frrol Mann
- (10-1-78 at Chicago) .lim Breech
- (12-9-79 vs. Cleveland)
- Chris Bahr (10-26-80 vs. Seattle)
- . Chris Bahr (10-6-85 vs. Kansas City)

- Chris Bahr (10-23-83 at Dallas)
- Jeff Jaeger
- (11-12-89 at San Diego) Jeff Jaeger
- (9-29-91 vs. San Francisco)
 - Jeff Jaeger
 - (1-2-94 vs. Denver)
- Cole Ford (12-22-94 vs. Denver)
- Sebastian Janikowski
- (10-24-04 vs. New Orleans)
- Sebastian Janikowski (10-2-05 vs. Dallas)

LONGEST FIELD GOAL MADE

- Sehastian Janikowski (12-27-09 at Cleveland)
- Sebastian Janikowski (10-19-08 vs. N.Y. Jets)
- 56 Sebastian Janikowski
- (9-14-08 at Kansas City) Sebastian Janikowski 55
- (11-2-03 at Detroit) 55 Sebastian Janikowski
- (11-12-06 at Denver) George Fleming
- (10-2-61 vs. Denver) Jeff Jaeger
- (10-4-92 vs. N.Y. Giants)
- Sebastian Janikowski (10-29-00 at San Diego)
- Sebastian Janikowski (10-28-07 at Tennessee) (11-25-07 at Kansas Citv)
- Sebastian Janikowski (9-20-09 at Kansas City) (12-13-09 vs. Washington) (12-20-09 at Denver)

LONGEST FIELD GOAL ATTEMPTED

- Sebastian Janikowski
- (9-28-08 vs. San Diego) Sebastian Janikowski
- (12-13-09 vs. Washington) Sebastian Janikowski (11-4-07 vs. Houston)
- Chris Bahr
- (11-16-86 vs. Cleveland)
- 61 Sebastian Janikowski (12-4-05 at San Diego)
 - Sebastian Janikowski (12-27-09 at Cleveland)

PASSING

CAREER MOST PASSES ATTEMPTED

- 2 481 Ken Stabler (1970-79)
- 2.448 Rich Gannon (1999-04) 2 248 Daryle Lamonica (1967-74)

MOST TOUCHDOWN PASSES

- 150 Ken Stabler (1970-79)
- Daryle Lamonica (1967-74) 148
- Rich Gannon (1999-04) 114
- MOST PASSES COMPLETED 1.533 Rich Gannon (1999-04)
- 1.486 Ken Stabler (1970-79) 1.138 Daryle Lamonica (1967-74)
- MOST YARDS GAINED PASSING 19.078 Ken Stabler (1970-79)
- 17,585 Rich Gannon (1999-04)
- 16.655 Darvle Lamonica (1967-74)

MOST INTERCEPTIONS

Ken Stabler (1970-79) 143 Daryle Lamonica (1967-74) 115

86 Marc Wilson (1980-87) BEST PERCENTAGE (200 + ATTS.)

61.5 Rich Gannon (1999-04) 599 Ken Stabler (1970-79)

MOST CONSECUTIVE YEARS. 300 OR MORE YARDS PASSING

Rich Gannon (1999-04)

SEASON

MOST PASSES ATTEMPTED

618 Rich Gannon (2002)

565 Kerry Collins (2005)

549 Rich Gannon (2001)

MOST PASSES COMPLETED Rich Gannon (2002) 418

Rich Gannon (2001) 361

304 Rich Gannon (1999)

MOST YARDS PASSING 4 689 Rich Gannon (2002)

3,917 Jeff George (1997)

3 840 Rich Gannon (1999)

MOST TOUCHDOWN PASSES

34 Daryle Lamonica (1969)

30 Daryle Lamonica (1967) Jeff George (1997) 29

MOST INTERCEPTIONS

30 Ken Stabler (1978)

25 Ken Stabler (1979)

BEST PERCENTAGE

67.6

Rich Gannon (2002) 66.7 Ken Stabler (1976)

65.8 Rich Gannon (2001)

GAME

MOST PASSES ATTEMPTED

Rich Gannon

(9-15-02 at Pittsburgh) Todd Marinovich

(9-20-92 vs. Cleveland)

MOST COMPLETIONS

Rich Gannon 43 (9-15-02 at Pittsburgh)

35 Rich Gannon

(12-30-01 at Denver) 34 .lim Plunkett

(9-12-85 at Kansas City)

MOST YARDS GAINED PASSING

Jeff Hostetler 424

(10-18-93 vs. San Diego)

419 Cotton Davidson

(10-25-64 vs. Denver)

MOST TOUCHDOWN PASSES

Tom Flores

(12-22-63 vs. Houston)

Daryle Lamonica

(10-19-69 vs. Buffalo)

MOST CONSECUTIVE GAMES, TD PASS

Daryle Lamonica (1968-70) MOST INTERCEPTIONS

Ken Stabler (10-16-77 vs. Denver)

Cotton Davidson

(11-1-64 at San Diego)

BEST COMPLETION PCT.

Ken Stabler (11-12) 91.7 (12-21-75 vs. Kansas City)

90.9 Ken Stabler (10-11) (12-17-72 vs. Chicago)

90.9 JaMarcus Russell (10-11)

(11-23-08 at Denver)

LONGEST PASS PLAY

Jim Plunkett to Cliff Branch. TD (10-2-83 at Washington)

George Blanda to Warren Wells, TD (11-10-68 at Denver)

RUSHING

CAREER

MOST RUSHING ATTEMPTS

Marcus Allen (1982-92) 2 090 1,475 Mark van Eeghen (1974-81)

Clem Daniels (1961-67) 1 133

MOST YARDS RUSHING

8.545 Marcus Allen (1982-92) 5 907

Mark van Eeghen (1974-81)

5.103 Clem Daniels (1961-67) MOST TOUCHDOWNS BUSHING

> 79 Marcus Allen (1982-92)

47 Pete Banaszak (1966-78)

35 Mark van Eeghen (1974-81)

Zack Crockett (1999-06) 35

BEST AVG. PER RUSH (150+ ATTS)

54 Bo Jackson (1987-90) 5.1 Rich Gannon (1999-04)

Napoleon Kaufman (1995-00) 1 Q

MOST CONSECUTIVE GAMES, 100 OR MORE YARDS RUSHING

Marcus Allen (1985-86)

SEASON

MOST RUSHING ATTEMPTS

380 Marcus Allen (1985)

324 Mark van Eeghen (1977) 282 Harvey Williams (1994)

MOST YARDS RUSHING

1.759 Marcus Allen (1985)

Napoleon Kaufman (1997) 1.294

1.273 Mark van Eeghen (1977)

MOST TOUCHDOWNS RUSHING

16 Pete Banaszak (1975)

Marcus Allen (1984) 13 12 Marcus Allen (1990)

BEST AVERAGE PER RUSH

68 Bo Jackson (1987)

Charlie Smith (1968) 60

Clarence Davis (1971) 5.9

59 Rich Gannon (2000)

GAME

MOST RUSHING ATTEMPTS

Mark van Eeghen

(10-23-77 at N.Y. Jets)

33 Marcus Allen (9-13-87 at Green Bay)

33 Justin Fargas

(12-2-07 vs. Denver)

3

MOST TOUCHDOWNS RUSHING

Tony Teresa 3 (11-4-60 vs. Boston)

Pete Banaszak (11-23-75 at Washington) (12-21-75 vs. Kansas City)

Mark van Eeghen 3 (10-14-79 vs. Atlanta)

3 Booker Russell (10-25-79 vs. San Diego)

Marcus Allen (12-18-82 vs. L .A. Rams) (9-24-84 vs. San Diego) (12-2-84 at Miami)

(10-28-85 vs. San Diego) Rich Gannon (9-10-00 at Indianapolis)

3 LaMont Jordan (10-23-05 vs. Buffalo)

Q Daunte Culpepper (9-30-07 at Miami)

MOST YARDS RUSHING

227 Napoleon Kaufman (10-19-97 vs. Denver)

221 Bo Jackson

(11-30-87 at Seattle) 200 Clem Daniels

(10-20-63 vs. New York)

BEST AVERAGE PER RUSH

15.3 Napoleon Kaufman (12-19-99 vs. Tampa Bay)

Bo Jackson 146

(12-16-90 vs. Cincinnati) LONGEST RUN FROM SCRIMMAGE

92 Bo Jackson

(11-5-89 vs. Cincinnati)

91 Bo Jackson

(11-30-87 at Seattle) 89 Kenny King

(11-12-80 vs. San Diego)

RECEIVING

CAREER

MOST PASS RECEPTIONS

1.070 Tim Brown (1988-03)

589 Fred Biletnikoff (1965-78) Cliff Branch (1972-85)

501 MOST YARDS GAINED

14.734 Tim Brown (1988-03)

8.974 Fred Biletnikoff (1965-78) 8 685 Cliff Branch (1972-85)

MOST TOUCHDOWN RECEPTIONS

99 Tim Brown (1988-03)

Fred Biletnikoff (1965-78) 76

67 Cliff Branch (1972-85) **BEST AVG. GAIN PER CATCH**

(40+recs.) Jessie Hester (1985-87) 23.7

23.3 Warren Wells (1967-70)

James Lofton (1987-88) 20.7

MOST CONSECUTIVE GAMES, 100 OR MORE YARDS RECEIVING

3 Art Powell (1963, 64) Art Powell (1964) 3

Cliff Branch (1974) 3

3 Cliff Branch (1976)

Tim Brown (1999) SEASON

MOST PASS RECEPTIONS

104 Tim Brown (1997)

95 Todd Christensen (1986)

92 Todd Christensen (1983)

92 Jerry Rice (2002)

91 Tim Brown (2001)

91 Charlie Garner (2002)

MOST YARDS GAINED 1.408 Tim Brown (1997)

1,361 Art Powell (1964)

1.344 Tim Brown (1999)

1,342 Tim Brown (1995) MOST TOUCHDOWN RECEPTIONS

Art Powell (1963)

14 Warren Wells (1969) BEST AVG. PER CATCH

(16+ RECS.)

26.8 Warren Wells (1969)

Mervyn Fernandez (1988) 26.0

www.raiders.com 173

GAME

MOST PASS RECEPTIONS

- Tim Brown
- (12-21-97 vs. Jacksonville)
- 12 Tim Brown (11-19-95 vs. Dallas)
 - Dave Casper
- (10-3-76 at New England) Art Powell
- (10-8-65 at Boston)
- Todd Christensen (10-16-86 vs. Kansas City) (11-2-86 vs. Denver)
- (11-20-86 at San Diego) Tim Brown
- (1-2-94 vs. Denver) (9-22-96 vs. San Diego) (9-8-97 vs. Kansas City) (10-24-99 vs. N.Y. Jets)
- Jerry Rice 11
 - (9-15-02 at Pittsburgh)
- Ronald Curry 11 (12-23-06 vs. Kansas City)

MOST YARDS GAINED

- Art Powell
 - (12-22-63 vs. Houston)
- 206 Art Powell
- (10-8-65 at Boston)

MOST TOUCHDOWN RECEPTIONS

- Art Powell
 - (12-2-63 vs. Houston) Art Powell
- 3 (12-8-63 vs. San Diego)
- Fred Biletnikoff 3
- (11-10-68 at Denver) 3 Warren Wells
- (12-7-69 vs. Cincinnati) (10-11-70 vs. Denver) Raymond Chester
- (10-25-70 vs. Pittsburgh)
- 3 Cliff Branch (11-30-75 vs. Atlanta)
- 3 **Bob Chandler** (10-26-80 vs. Seattle)
- Todd Christensen (11-16-83 at Seattle)
- (12-1-83 at San Diego) (10-26-86 at Houston) Tim Brown
- (8-31-97 at Tennessee)

BEST AVERAGE GAIN PER CATCH (3+RECS.)

- Clem Daniels (3 for 172) 57.3 (9-15-63 vs. Buffalo)
- 48.3 Jessie Hester (4 for 193) (11-30-86 vs. Philadelphia)

PUNT RETURNS

CARFER

MOST PUNT RETURNS

- 320 Tim Brown (1988-03)
 - 168 Neal Colzie (1975-78)
 - George Atkinson (1968-77) 148

BEST AVG. PER RETURN

(20+ RETS.)

- Claude Gibson (1963-65) 126
- 11.9 Ron Smith (1974)
- MOST RETURN YARDS
- Tim Brown (1988-03) 3.272

1,747 Neal Colzie (1975-78)

MOST TOUCHDOWNS

- Claude Gibson (1963-65)
- 3 George Atkinson (1968-71)
- 3 Tim Brown (1988-03)
- Phillip Buchanon (2002-03)

Johnnie Lee Higgins (2007-09)

SEASON

MOST PUNT RETURNS

- 62 Fulton Walker (1985)
- 58 Greg Pruitt (1983)

MOST RETURN YARDS 692

Fulton Walker (1985) Greg Pruitt (1983)

MOST TOUCHDOWNS

- Johnnie Lee Higgins (2008)
 - 2 Claude Gibson (1963)

 - 2 George Atkinson (1968)
- 2 Desmond Howard (1998) 2 Phillip Buchanon (2003)

BEST AVERAGE PER RETURN

(14+ RETS.)

- 144 Claude Gibson (1964)
- 13 9 Cle Montgomery (1984)
- 13.0 Johnnie Lee Higgins (2008)

GAME

MOST PUNT RETURNS

- Rodger Bird (9-10-67 vs. Denver)
 - Cle Montgomery
 - (12-10-84 at Detroit)
- Neal Colzie
- (10-5-75 at San Diego)
- Desmond Howard

(10-11-98 vs. San Diego)

- MOST RETURN YARDS 205 George Atkinson
 - (7-15-68 at Buffalo) Cle Montgomery 152
 - (12-10-84 at Detroit)

MOST TOUCHDOWNS Claude Gibson

- (11-3-63 vs. Kansas City) (12-22-63 vs. Houston)
- Claude Gibson (9-12-65 vs. Kansas City)
- George Atkinson (9-15-68 at Buffalo)
- (10-13-68 vs. San Diego) **Alvin Wvatt**
- (9-20-70 at Cincinnati)
- George Atkinson (9-16-73 at Minnesota)
- Ted Watts (12-7-81 vs. Pittsburgh)
- Greg Pruitt
- (10-2-83 at Washington)
- Cle Montgomery (12-10-84 at Detroit)
- Fulton Walker
- (11-30-86 vs. Philadelphia)
- Rick Calhoun
- (10-12-87 at Denver)
- Tim Brown
- (11-24-91 at Cincinnati)
- Tim Brown
- (12-12-93 vs. Seattle)
- Desmond Howard
- (11-15-98 vs. Seattle) (12-13-98 at Buffalo)
- Tim Brown
- (12-9-01 vs. Kansas City) Phillip Buchanon
- (9-29-02 vs. Tennessee)
- Terry Kirby
 - (9-29-02 vs. Tennessee)

- Phillip Buchanon (11-9-03 vs. N.Y. Jets) (12-28-03 at San Diego)
 - Johnnie Lee Higgins (11-16-08 at Miami)
 - (11-23-08 at Denver)

 - (12-21-08 vs. Houston)

BEST AVERAGE PER RETURN (3+ RETS.)

- Neal Colzie 423
- (11-2-75 at Denver) George Atkinson 41 0
 - (9-15-68 at Buffalo)

LONGEST PUNT RETURN

- Greg Pruitt
 - (10-2-83 at Washington) Johnnie Lee Higgins
- (11-16-08 at Miami)
- Johnnie Lee Higgins (11-23-08 at Denver)

KICKOFF RETURNS

CAREER

MOST KICKOFF RETURNS

- 201 Chris Carr (2005-07) 113 Bo Roberson (1962-65)
- 110 Desmond Howard (1997-98)

MOST RETURN YARDS

- 4 841 Chris Carr (2005-07)
- 2 791 Bo Roberson (1962-65)
- 2,358 Desmond Howard (1997-98)

MOST TOUCHDOWNS

- Justin Miller (2008-09)
- 2 Terry Kirby (2000-02)
- Bo Roberson (1962-65)
- Jim Smith (1960) Harold Hart (1974-75,78)
- Ira Matthews (1979-81)
- Arthur Whittington (1978-81)
- Derrick Jensen (1979-86)
- Tim Brown (1988-02) Napoleon Kaufman (1995-00)
- David Dunn (2000-01)
- Terry Kirby (2001)
- Terry Kirby (2002)

Doug Gabriel (2003) **BEST AVERAGE PER RETURN**

- (20+ RETS.) 28 4 Jack Larscheid (1960-61)
 - 27.1 Clarence Davis (1971-78)

SEASON

MOST KICKOFF RETURNS

- Chris Carr (2005) 73
- 69 Chris Carr (2006)
- 61 Desmond Howard (1997)

Chris Carr (2007) 59 MOST YARDS RETURNED

- 1.762 Chris Carr (2006)
- 1.752 Chris Carr (2005)
- 1.327 Chris Carr (2007)

1.318 Desmond Howard (1997) MOST TOUCHDOWNS

- Justin Miller (2008) 2
- Jim Smith (1960)
- Bo Roberson (1962)
- Harold Hart (1975) Ira Matthews (1979)
- Arthur Whittington (1980)
- Derrick Jensen (1980) Tim Brown (1988)
- 1 Napoleon Kaufman (1995)
- 1 David Dunn (2000)
- Terry Kirby (2001)

- Terry Kirby (2002)
- Doug Gabriel (2003)

BEST AVERAGE PER RETURN

- 30.5 Harold Hart (1975)
 - 28 4 Jack Larscheid (1960)

GAME

MOST KICKOFF RETURNS

- Desmond Howard
- (10-26-97 at Seattle)
- Roberson (10-27-63 at San Diego)
- Bo Roberson
 - (12-22-63 vs. Houston)
- Tim Brown
 - (12-18-88 vs. Seattle)
- Doug Gabriel (10-3-04 at Houston)
- (12-5-04 vs. Kansas City) Chris Carr
 - (12-31-05 vs. N.Y. Giants) (9-17-06 at Baltimore) (10-8-06 at San Francisco)

MOST RETURN YARDS

- Deemand Howard
- (10-26-97 at Seattle) 199 Doug Gabriel
- (10-3-04 at Houston)
- 191 Chris Carr
- - (11-6-05 at Kansas City) Ira Matthews
- 180 (10-25-79 vs. San Diego)

MOST TOUCHDOWNS

- Jim Smith
 - (10-9-60 at Dallas)
- Bo Roberson (9-30-62 vs. San Diego)
- Harold Hart
- (9-22-75 at Miami)
- Ira Matthews (10-25-79 vs.San Diego)
- Arthur Whittington
- (11-9-80 vs. Cincinnati) Derrick Jensen
- (12-21-80 at N.Y. Giants)
- Tim Brown (9-4-88 vs. San Diego)
- Napoleon Kaufman
- (10-22-95 vs. Indianapolis)
- **David Dunn**
- (11-26-00 vs Atlanta) Terry Kirby
- (11-11-01 at Seattle)
- (9-15-02 at Pittsburgh)
- Doug Gabriel (12-28-03 at San Diego)
 - Justin Miller (12-4-08 at San Diego) (12-14-08 vs. New England)

BEST AVG. PER RETURN (3+ ATTS.)

- Harold Hart 53.0
 - (10-25-79 vs. San Diego)
- David Dunn
 - (11-26-00 vs. Atlanta)

LONGEST KICKOFF RETURN

- Ira Matthews 104 (10-25-79 vs. San Diego)
- 102 Harold Hart (9-22-75 at Miami)

INTERCEPTIONS

CAREER

MOST INTERCEPTIONS

- 39 Willie Brown (1967-78)
- 39 Lester Haves (1977-86)
- 34 Terry McDaniel (1988-97)

MOST RETURN YARDS

- Jack Tatum (1971-79) 636
- 624 Terry McDaniel (1988-97)

624 Dave Grayson (1965-70)

MOST TOUCHDOWNS

- Terry McDaniel (1988-97) 4
- Dave Gravson (1965-70)
- 4 Rod Martin (1977-88)
- 4 Lester Haves (1977-86)
- Phillip Buchanon (2002-04) 4
- 3 Burgess Owens (1980-82)
- 3 Eddie Anderson (1987-97)
 - Eric Allen (1998-00)

SEASON MOST INTERCEPTIONS

- 13 Lester Haves (1980)
- Tommy Morrow (1962) 10
- 10 Dave Gravson (1968)
- MOST RETURN YARDS

Lester Hayes (1980) 273

- 233 Eddie Anderson (1989)

MOST TOUCHDOWNS Eric Allen (2000) 3

- Dave Grayson (1965) 2
- 2 Gus Otto (1965)
- 2 Warren Powers (1967)
- 2 Jimmy Warren (1971)
- 2 Lester Hayes (1979)
- 2 Rod Martin (1983)
- 2 Eddie Anderson (1989)
- Terry McDaniel (1994)
- 2 Anthony Dorsett (2001)
- Rod Woodson (2002)
- 2 Phillip Buchanon (2003)
- Thomas Howard (2007)

GAME

MOST INTERCEPTIONS Tommy Morrow

- (9-7-63 at Houston)
- 3 Dave Gravson
 - (10-26-69 at San Diego)
- Willie Brown 3 (10-29-72 vs .L.A. Rams)
- 3 George Atkinson
- (10-6-74 at Cleveland)
- Charles Phillips
- (12-8-75 vs. Denver) Terry McDaniel
- (10-9-94 at New England)
- Rod Woodson
 - (9-29-02 vs. Tennessee)

MOST CONSECUTIVE GAMES. INTERCEPTIONS

8 Tommy Morrow (1962-63)

Lester Hayes (1980) 6 MOST RETURN YARDS

151 Mike Haynes

- (12-2-84 at Miami)
- Tommy Morrow
 - (10-3-64 at Buffalo)

MOST TOUCHDOWNS

By 40 players LONGEST INTERCEPTION RETURN

- 102 Eddie Anderson
 - (12-14-92 at Miami)
 - Chris Carr 100
 - (10-29-06 vs. Plttsburgh)
 - 98 Rod Woodson
 - (11-11-02 at Denver)
 - Mike Haynes 97
 - (12-2-84 at Miami) 94 Fric Turner
 - (9-20-98 vs. Denver)

PUNTING

CAREER

MOST PUNTS

- Ray Guy (1973-86) 1.049
 - Shane Lechler (2000-09) 778 642 Jeff Gossett (1988-96)
- MOST YARDS PUNTING
- 44.493 Ray Guy (1973-86) 36,811 Shane Lechler (2000-09)
- Jeff Gossett (1988-96) 26 745

BEST AVERAGE PER PUNT

- 47.3 Shane Lechler (2000-09)
- 42.9 Leo Araguz (1996-99)
- 42.5 Ray Guy (1973-86)

SEASON

MOST PUNTS

- Leo Araguz (1998)
- 96 Ray Guy (1981)
- Shane Lechler (2003) 96 Shane Lechler (2009)

MOST YARDS PUNTING

- 4.909 Shane Lechler (2009)
- 4.503 Shane Lechler (2003)
- 4.391 Shane Lechler (2008) 4.256 Leo Araguz (1998)
- 4.189 Leo Araguz (1997)
- **BEST AVERAGE PER PUNT**
- 51 1 Shane Lechler (2009) 49 1
- Shane Lechler (2007) 48.8 Shane Lechler (2008)
- 47.5 Shane Lechler (2006)
- 46.9 Shane Lechler (2003)

Shane Lechler (2004)

MOST PUNTS

46.7

- GAME Leo Araguz 16
 - (10-11-98 vs. San Diego) Wavne Crow
- 11 (9-11-60 vs. Houston)
- 11 Mike Mercer
- (9-12-63 vs. Boston) Mike Eischeid 11
- (11-20-66 at Denver)
- Ray Guy 11
- (11-18-73 vs. Cleveland) Shane Lechler
- 11 (11-9-08 vs. Carolina)
- Shane Lechler

(11-15-09 vs. Kansas City) BEST AVG. PER PUNT (3+ ATTS.)

- 59.0 Shane Lechler
- (12-24-05 at Denver) 58.7 Shane Lechler
- (11-23-08 at Denver)
- 57 6 Ray Guy (9-6-81 at Denver)
- 56.9 Shane Lechler (9-20-09 at Kansas City)
- 56.8 Shane Lechler (12-3-06 vs. Houston)

LONGEST PUNT

- 77 Wayne Crow
- (10-29-61 vs. N.Y.) 74 Ray Guy
- (10-30-77 at Denver) 73
- Shane Lechler (9-28-03 vs. San Diego)

(12-10-68 vs. Denver)

- 72 Mike Fischeid
- 72 Ray Guy (12-2-73 at Houston)
 - www.raiders.com 175

Longest Plays In Raiders History

LUNGESI PLA	YS IN KAIDEKS MISIUKY
	LONGEST RUNS
Raiders	
92 yards	Bo Jackson
91 yards	Bo Jackson
89 yards	Kenny King
88 yards	Bo Jackson 2-16-90 vs. Cincinnati (No TD)
87 yards	Jack Larscheid 10-16-60 vs. Boston
Opponents	Jack Laischeid 10-10-00 VS. DOSION
	Tild Bank and Alexandra Name Vanis Olamba
95 yards	Tiki Barber
87 yards	Paul Robinson 10-27-68 vs. Cincinnati
86 yards	Keith Lincoln 9-30-62 vs. San Diego
83 yards	Jess Phillips
82 yards	Gene Mingo 1-5-62 at Denver
,	
	LONGEST PASS PLAYS
Raiders	
99 yards	Jim Plunkett to Cliff Branch 10-2-83 at Washington
94 yards	George Blanda to Warren Wells 11-10-68 at Denver
93 yards	Tom Flores to Dobie Craig 10-20-63 vs. New York
92 yards	Marc Wilson to Marcus Allen 10-7-84 vs. Seattle (No TD)
90 yards	Cotton Davidson to Dick Dorsey 12-2-62 at San Diego
Opponents	
92 yards	Len Dawson to Gloster Richardson 11-3-68 vs. Kansas City
87 yards	Richard Todd to Wesley Walker 10-23-77 at New York
86 yards	John Elway to Vance Johnson 9-26-88 at Denver
85 yards	Jake Plummer to Rod Smith
80 yards	Jim Harbaugh to Dennis Gentry 9-30-90 vs. Chicago
	LONGEST FIELD GOALS
Raiders	0 1 1 1 1 1 1 1 1 1
61 yards	Sebastian Janikowski
57 yards	Sebastian Janikowski
56 yards	Sebastian Janikowski
55 yards	Sebastian Janikowski
55 yards	Sebastian Janikowski
54 yards	Sebastian Janikowski
54 yards	Jeff Jaeger
54 yards	George Fleming
	Sebastian Janikowski
54 yards	
54 yards	Sebastian Janikowski
53 yards	Jeff Jaeger
53 yards	Jeff Jaeger
53 yards	Jeff Jaeger
53 yards	Jeff Jaeger
53 yards	Cole Ford
53 yards	Sebastian Janikowski
52 yards	George Blanda
52 yards	Chris Bahr
52 yards	Joe Nedney
52 yards	Sebastian Janikowski
52 yards	Sebastian Janikowski
51 yards	Jeff Jaeger
51 yards	Jeff Jaeger
51 yards	Jeff Jaeger
51 yards	Chris Bahr
51 yards	Chris Bahr
51 yards	Chris Bahr
51 yards	Chris Bahr
51 yards	Sebastian Janikowski
51 yards	Sebastian Janikowski
Opponents	
58 yards	Nick Lowery 9-12-85 at Kansas City
57 yards	Michael Husted
54 yards	George Blanda
54 yards	Nick Lowery
	Jim Turner
53 yards	
53 yards	Norm Johnson 12-8-86 at Seattle
53 yards	John Kasay 9-12-93 at Seattle
53 yards	Jason Elam 11-22-99 at Denver (OT) John Hall 1-6-02 vs. N.Y. Jets
53 yards	John Hall
53 yards	Kris Brown
,	2 2 3 3 3 3 3 3 3 3 3 3 3 3 3 3 3 3 3 3

IONGECT BUILDS										
Raiders	LONGEST PUNTS									
77 yards	Wayne Crow	10-29-61 vs. New York								
74 yards	Ray Guy									
73 yards	Shane Lechler	9-28-03 vs. San Diego								
72 yards	Mike Eischeid									
72 yards	Ray Guy	12-2-73 at Houston								
Opponents										
75 yards	John James									
75 yards 74 yards	Rich Camarillo									
74 yards 74 yards	Craig Colquitt									
74 yards	Matt Turk									
73 yards	Dustin Colquitt									
,	•	,								
	EST INTERCEPTION RETURNS									
Raiders	Eddie Anderson	12 14 02 et Miemi								
102 yards 100 yards	Chris Carr									
98 yards	Rod Woodson									
97 yards	Mike Haynes									
94 yards	Eric Turner									
91 yards	Fred Williamson	9-30-62 vs. San Diego								
Opponents										
102 yards	Donald Frank									
100 yards	Tim Collier									
87 yards	Rolland Lawrence									
84 yards 83 yards	Sabby Piscitelli									
03 yards	Lloyd Bulluss	10-20-91 at Nailsas City								
_	ONGEST PUNT RETURNS									
Raiders										
97 yards	Greg Pruitt									
93 yards	Johnnie Lee Higgins	11-16-08 at Miami								
89 yards 88 vards	Tim Brown									
86 yards	George Atkinson									
85 yards	Claude Gibson									
82 yards	George Atkinson									
Opponents	9	S .								
90 yards	T.J. Rushing									
90 yards	Darrien Gordon									
88 yards	J.T. Smith									
84 yards	Tamarick Vanover	1-2-00 at Kansas City								
76 yards 76 yards	Dave Meggett									
•		12 2 1 00 at 111 Glaine								
_ 	NGEST KICKOFF RETURNS									
Raiders 104 yards	Ira Matthews	10 05 70 vo. Son Diogo								
102 yards	Harold Hart									
98 yards	Jim Smith									
97 yards	Tim Brown									
96 yards	Terry Kirby									
Opponents		-								
101 yards	Leon Burton									
99 yards	Eddie Payton									
99 yards	Joe Howard									
99 yards 95 yards	Josh Cribbs									
95 yards	Ellis Hobbs									
95 yards	Jacoby Jones									
	,									
	NGEST FUMBLE RETURNS									
Raiders	look Tatum	0.24.72 at Groon Barr								
104 yards	Jack Tatum									
96 yards 77 yards	Rod Martin									
77 yards 75 yards	Fred Williamson									
75 yards 75 yards	Archie Reese									
Opponents										
91 yards	Gary Spani									
81 yards	Andre Waters									
80 yards	Bill Thompson									
80 yards	James Hasty	9-8-96 at Kansas City								

RAIDERS LEADERS BY YEARS

Due to a players strike, the 1982 regular season was reduced to nine games and the 1987 regular season was reduced to 15 games.

,	3.		PASSIN	IG	. 3	3	
		Atts.	Comp.	Yds.	Pct.	TD	Int.
1960	Tom Flores	252	136	1738	54.0	12	12
1961	Tom Flores	366	190	2176	51.9	15	19
1962	Cotton Davidson	321	119	1977	37.0	7	23
1963	Tom Flores	247	113	2101	45.7	20	13
1964	Cotton Davidson	320	155	2497	48.4	21	19
1965	Tom Flores	269	122	1593	45.3	14	11
1966	Tom Flores	306	151	2638	49.4	24	14
1967 1968	Daryle Lamonica Daryle Lamonica	425 416	220 206	3228 3245	51.8 49.5	30 25	23 15
1969	Daryle Lamonica	426	200	3302	51.9	25 34	25
1970	Daryle Lamonica	356	179	2516	50.3	22	15
1971	Daryle Lamonica	242	118	1717	48.8	16	16
1972	Daryle Lamonica	281	149	1998	53.0	18	12
1973	Ken Stabler	260	163	1997	62.7	14	10
1974	Ken Stabler	310	178	2469	57.4	26	12
1975	Ken Stabler	293	171	2296	58.4	16	24
1976	Ken Stabler	291	194	2737	66.7	27	17
1977	Ken Stabler	294	169	2176	57.5	20	20
1978	Ken Stabler	406	237	2944	58.4	16	30
1979	Ken Stabler	498	304	3615	61.0	26	22
1980	Jim Plunkett	320	165	2299	51.6	18	16
1981 1982	Marc Wilson Jim Plunkett	366 261	173 152	2311 2035	47.3 58.2	14 14	19 15
1982	Jim Plunkett	379	230	2035 2935	60.7	20	18
1984	Marc Wilson	282	153	2151	54.3	15	17
1985	Marc Wilson	388	193	2608	49.7	16	21
1986	Jim Plunkett	252	133	1986	52.8	14	9
1987	Marc Wilson	266	152	2070	57.1	12	8
1988	Jay Schroeder	256	113	1839	44.1	13	13
1989	Steve Beuerlein	217	108	1677	49.8	13	9
1990	Jay Schroeder	334	182	2849	54.5	19	9
1991	Jay Schroeder	357	189	2562	52.9	15	16
1992	Jay Schroeder	253	123	1476	48.6	11	11
1993	Jeff Hostetler	419	236	3242	56.2	14	10
1994	Jeff Hostetler	454	263	3334	57.9	20	16
1995 1996	Jeff Hostetler Jeff Hostetler	286 402	172 242	1998 2548	60.1 60.2	12 23	9 14
1997	Jeff George	521	290	3917	55.7	29	9
1998	Donald Hollas	260	135	1754	51.9	10	16
1999	Rich Gannon	515	304	3840	59.0	24	14
2000	Rich Gannon	473	284	3430	60.0	28	11
2001	Rich Gannon	548	361	3828	65.8	27	9
2002	Rich Gannon	618	418	4689	67.6	26	10
2003	Rich Gannon	225	125	1274	55.6	6	4
2004	Kerry Collins	513	289	3495	56.3	21	20
2005	Kerry Collins	565	302	3759	53.5	20	12
2006	Andrew Walter	276	147	1677	53.3	3	13
2007	Josh McCown	190	111	1151	58.4	10	11
2008	JaMarcus Russell	368	198	2423	53.8	13	8
2009	JaMarcus Russell	246	120 RUSHIN	1287 IG	48.8	3	11
		No.	Yds.	Avg.	TD	LR	
1960	Tony Teresa	139	608	4.4	6	83	
1961	Wayne Crow	119	490	4.1	2	62	
1962	Clem Daniels	161	766	4.7	7	72	
1963	Clem Daniels	215	1099	5.1	3	74	
1964	Clem Daniels	173	824	4.7	2	42	
1965	Clem Daniels	219	953	4.0	5	57	
1966	Clem Daniels	204	801 575	3.9 4.4	7	64 52	
1967 1968	Clem Daniels Hewritt Dixon	130 206	575 865	4.4 4.2	4 2	52 28	
1969	Charlie Smith	206 177	600	4.2 3.4	2	28	
1970	Hewritt Dixon	197	861	4.4	1	39	
1971	Mary Hubbard	181	867	4.8	5	20	
4070	Manadala	040	4400		-		

Marv Hubbard

219 1100

5.0

39

1972

1973	Mary Hubbard	193	903	4.7	6	50
	Mary Hubbard	188	865	4.6	4	32
1974						
1975	Pete Banaszak	187	672	3.6	16	27
1976	Mark van Eeghen	233	1012	4.3	3	21
	•	324		3.9	7	27
1977	Mark van Eeghen		1273			
1978	Mark van Eeghen	270	1080	4.0	9	34
1979	Mark van Eeghen	223	818	3.7	7	19
1980	Mark van Eeghen	222	838	3.8	5	34
	•					
1981	Kenny King	170	828	4.9	0	60
1982	Marcus Allen	160	697	4.4	11	53
1983	Marcus Allen	266	1014	3.8	9	19
1984	Marcus Allen	275	1168	4.2	13	52
1985	Marcus Allen	380	1759	4.6	11	61
	Marcus Allen					
1986		208	759	3.6	5	28
1987	Marcus Allen	200	754	3.8	5	44
1988	Marcus Allen	223	831	3.7	7	32
1989	Bo Jackson	173	950	5.5	4	92
1990	Bo Jackson	125	698	5.6	5	88
1991	Roger Craig	162	590	3.6	1	15
					2	
1992	Eric Dickerson	187	729	3.9		40
1993	Greg Robinson	156	591	3.8	1	16
1994	Harvey Williams	282	983	3.5	4	28
		255	1114	4.4	9	60
1995	Harvey Williams					
1996	Napoleon Kaufman	150	874	5.8	1	77
1997	Napoleon Kaufman	272	1294	4.8	6	83
1998	Napoleon Kaufman	217	921	4.2	2	80
1999	Tyrone Wheatley	242	936	3.9	8	30
2000	Tyrone Wheatley	232	1046	4.5	9	80
2001	Charlie Garner	211	839	4.0	1	38
2002	Charlie Garner	182	962	5.3	7	36
2003	Tyrone Wheatley	159	678	4.3	4	41
2004	Amos Zereoue	112	425	3.8	3	55
2005	LaMont Jordan	272	1025	3.8	9	26
2006	Justin Fargas	178	659	3.7	1	48
	-					
2007	Justin Fargas	222	1009	4.5	4	48
2008	Justin Fargas	218	853	3.9	1	42
	•					
				ΛΩ	2	
2009	Michael Bush	123	589	4.8	3	60
2009	Michael Bush	123	589 RECEIVI		3	60
2009	Michael Bush		RECEIVI	NG		
		No.	RECEIVI Yds.	N G Avg.	TD	LR
1960	Billy Lott		RECEIVI	NG	TD	
1960	Billy Lott	No. 49	RECEIVI Yds. 524	NG Avg. 10.7	TD	LR 28
1960 1961	Billy Lott Doug Asad	No. 49 36	RECEIVI Yds. 524 501	Avg. 10.7 13.0	TD 1 2	LR 28 51
1960 1961 1962	Billy Lott Doug Asad Max Boydston	No. 49 36 30	Yds. 524 501 374	Avg. 10.7 13.0 12.4	TD 1 2 0	LR 28 51 58
1960 1961	Billy Lott Doug Asad	No. 49 36	RECEIVI Yds. 524 501	Avg. 10.7 13.0	TD 1 2	LR 28 51
1960 1961 1962 1963	Billy Lott Doug Asad Max Boydston Art Powell	No. 49 36 30 73	Yds. 524 501 374 1304	Avg. 10.7 13.0 12.4 17.8	TD 1 2 0 16	LR 28 51 58 85
1960 1961 1962 1963 1964	Billy Lott Doug Asad Max Boydston Art Powell Art Powell	No. 49 36 30 73 76	Yds. 524 501 374 1304 1361	Avg. 10.7 13.0 12.4 17.8 17.9	TD 1 2 0 16 11	LR 28 51 58 85 77
1960 1961 1962 1963 1964 1965	Billy Lott Doug Asad Max Boydston Art Powell Art Powell Art Powell	No. 49 36 30 73 76 52	Yds. 524 501 374 1304 1361 800	Avg. 10.7 13.0 12.4 17.8 17.9 15.4	TD 1 2 0 16 11 12	LR 28 51 58 85 77 66
1960 1961 1962 1963 1964	Billy Lott Doug Asad Max Boydston Art Powell Art Powell	No. 49 36 30 73 76	Yds. 524 501 374 1304 1361	Avg. 10.7 13.0 12.4 17.8 17.9	TD 1 2 0 16 11	LR 28 51 58 85 77
1960 1961 1962 1963 1964 1965 1966	Billy Lott Doug Asad Max Boydston Art Powell Art Powell Art Powell Art Powell	No. 49 36 30 73 76 52 53	Yds. 524 501 374 1304 1361 800 1026	Avg. 10.7 13.0 12.4 17.8 17.9 15.4 19.4	TD 1 2 0 16 11 12 11	LR 28 51 58 85 77 66 46
1960 1961 1962 1963 1964 1965 1966 1967	Billy Lott Doug Asad Max Boydston Art Powell Art Powell Art Powell Hewritt Dixon	No. 49 36 30 73 76 52 53	Yds. 524 501 374 1304 1361 800 1026 563	Avg. 10.7 13.0 12.4 17.8 17.9 15.4 19.4 9.5	TD 1 2 0 16 11 12 11 12 2 11 2	LR 28 51 58 85 77 66 46 48
1960 1961 1962 1963 1964 1965 1966 1967 1968	Billy Lott Doug Asad Max Boydston Art Powell Art Powell Art Powell Art Powell Hewritt Dixon Fred Biletnikoff	No. 49 36 30 73 76 52 53 59 61	Yds. 524 501 374 1304 1361 800 1026 563 1037	Avg. 10.7 13.0 12.4 17.8 17.9 15.4 19.4 9.5 17.0	TD 1 2 0 16 11 12 11 2 6	LR 28 51 58 85 77 66 46 48 82
1960 1961 1962 1963 1964 1965 1966 1967	Billy Lott Doug Asad Max Boydston Art Powell Art Powell Art Powell Hewritt Dixon	No. 49 36 30 73 76 52 53	Yds. 524 501 374 1304 1361 800 1026 563	Avg. 10.7 13.0 12.4 17.8 17.9 15.4 19.4 9.5	TD 1 2 0 16 11 12 11 12 2 11 2	LR 28 51 58 85 77 66 46 48
1960 1961 1962 1963 1964 1965 1966 1967 1968 1969	Billy Lott Doug Asad Max Boydston Art Powell Art Powell Art Powell Hewritt Dixon Fred Biletnikoff	No. 49 36 30 73 76 52 53 59 61 54	Yds. 524 501 374 1304 1361 800 1026 563 1037 837	Avg. 10.7 13.0 12.4 17.8 17.9 15.4 19.4 9.5 17.0	TD 1 2 0 16 11 12 11 2 6 12	LR 28 51 58 85 77 66 46 48 82 53
1960 1961 1962 1963 1964 1965 1966 1967 1968 1969 1970	Billy Lott Doug Asad Max Boydston Art Powell Art Powell Art Powell Art Powell Hewritt Dixon Fred Biletnikoff Fred Biletnikoff	No. 49 36 30 73 76 52 53 59 61 54 45	Yds. 524 501 374 1304 1361 800 1026 563 1037 837 768	Avg. 10.7 13.0 12.4 17.8 17.9 15.4 19.4 9.5 17.0 15.3 17.1	TD 1 2 0 16 11 12 11 2 6 12 7	LR 28 51 58 85 77 66 46 48 82 53 51
1960 1961 1962 1963 1964 1965 1966 1967 1968 1969 1970 1971	Billy Lott Doug Asad Max Boydston Art Powell Art Powell Art Powell Hewritt Dixon Fred Biletnikoff Fred Biletnikoff Fred Biletnikoff	No. 49 36 30 73 76 52 53 59 61 54 45	Yds. 524 501 374 1304 1361 800 1026 563 1037 837 768 929	Avg. 10.7 13.0 12.4 17.8 17.9 15.4 19.4 9.5 17.0 15.3 17.1 15.2	TD 1 2 0 16 11 12 11 2 6 12 7 9	LR 28 51 58 85 777 66 46 48 82 53 51 49
1960 1961 1962 1963 1964 1965 1966 1967 1968 1969 1970	Billy Lott Doug Asad Max Boydston Art Powell Art Powell Art Powell Art Powell Hewritt Dixon Fred Biletnikoff Fred Biletnikoff	No. 49 36 30 73 76 52 53 59 61 54 45	Yds. 524 501 374 1304 1361 800 1026 563 1037 837 768	Avg. 10.7 13.0 12.4 17.8 17.9 15.4 19.4 9.5 17.0 15.3 17.1	TD 1 2 0 16 11 12 11 2 6 12 7	LR 28 51 58 85 77 66 46 48 82 53 51
1960 1961 1962 1963 1964 1965 1966 1967 1968 1969 1970 1971	Billy Lott Doug Asad Max Boydston Art Powell Art Powell Art Powell Hewritt Dixon Fred Biletnikoff Fred Biletnikoff Fred Biletnikoff Fred Biletnikoff	No. 49 36 30 73 76 52 53 59 61 54 45 61 58	Yds. 524 501 374 1304 1361 800 1026 563 1037 837 768 929 802	Avg. 10.7 13.0 12.4 17.8 17.9 15.4 19.5 17.0 15.3 17.1 15.2 13.8	TD 1 2 0 16 11 12 11 2 6 12 7 9 7	LR 28 51 58 85 77 66 46 48 82 53 51 49 39
1960 1961 1962 1963 1964 1965 1966 1967 1968 1969 1970 1971 1972 1973	Billy Lott Doug Asad Max Boydston Art Powell Art Powell Art Powell Hewritt Dixon Fred Biletnikoff	No. 49 36 30 73 76 52 53 59 61 45 61 58 48	Yds. 524 501 374 1304 1361 800 1026 563 1037 837 768 929 802 660	Avg. 10.7 13.0 12.4 17.8 17.9 15.4 19.4 9.5 17.0 15.3 17.1 15.2 13.8 13.8	TD 1 2 0 16 11 12 11 2 6 12 7 9 7 4	LR 28 51 58 85 77 66 46 48 82 53 51 49 39 32
1960 1961 1962 1963 1964 1965 1966 1967 1968 1970 1970 1971 1972 1973 1974	Billy Lott Doug Asad Max Boydston Art Powell Art Powell Art Powell Hewritt Dixon Fred Biletnikoff Cliff Branch	No. 49 36 30 73 76 52 53 59 61 54 45 61 58 48	Yds. 524 501 374 1304 1361 800 1026 563 1037 837 768 929 802 660 1092	Avg. 10.7 13.0 12.4 17.8 17.9 15.4 19.4 9.5 17.0 15.3 17.1 15.2 13.8 13.8 18.2	TD 1 2 0 16 11 12 11 2 6 12 7 9 7 4	LR 28 51 58 85 77 66 46 48 82 53 51 49 39 32 67
1960 1961 1962 1963 1964 1965 1966 1967 1968 1969 1970 1971 1972 1973	Billy Lott Doug Asad Max Boydston Art Powell Art Powell Art Powell Hewritt Dixon Fred Biletnikoff	No. 49 36 30 73 76 52 53 59 61 45 61 58 48	Yds. 524 501 374 1304 1361 800 1026 563 1037 837 768 929 802 660	Avg. 10.7 13.0 12.4 17.8 17.9 15.4 19.4 9.5 17.0 15.3 17.1 15.2 13.8 13.8	TD 1 2 0 16 11 12 11 2 6 12 7 9 7 4	LR 28 51 58 85 77 66 46 48 82 53 51 49 39 32
1960 1961 1962 1963 1964 1965 1966 1967 1968 1969 1970 1971 1972 1973 1974 1975	Billy Lott Doug Asad Max Boydston Art Powell Art Powell Art Powell Hewritt Dixon Fred Biletnikoff Fred Biletnikoff Fred Biletnikoff Fred Biletnikoff Fred Biletnikoff Fred Biletnikoff Cliff Branch Cliff Branch	No. 49 36 30 73 76 52 53 59 61 54 45 61 58 48 60 51	Yds. 524 501 374 1304 1361 800 1026 563 1037 837 768 929 802 660 1092 893	Avg. 10.7 13.0 12.4 17.8 17.9 15.4 19.4 9.5 17.0 15.3 17.1 15.2 13.8 13.8 18.2 17.5	TD 1 2 0 16 11 12 11 2 6 12 7 9 7 4 13 9	LR 28 51 58 85 77 66 46 48 82 53 51 49 39 32 67 53
1960 1961 1962 1963 1964 1965 1966 1967 1968 1969 1970 1971 1972 1973 1974 1975 1976	Billy Lott Doug Asad Max Boydston Art Powell Art Powell Art Powell Hewritt Dixon Fred Biletnikoff Dave Casper	No. 49 36 30 73 76 52 53 59 61 54 45 61 58 48 60 51	Yds. 524 501 374 1304 1361 800 1026 563 1037 837 768 929 802 660 1092 893 691	Avg. 10.7 13.0 12.4 17.8 17.9 15.4 19.4 9.5 17.0 15.3 17.1 15.2 13.8 13.8 18.2 17.5 13.0	TD 1 2 0 16 11 12 11 2 6 12 7 9 7 4 13 9 10	LR 28 51 58 85 777 66 46 48 82 53 51 49 39 32 677 53 30
1960 1961 1962 1963 1964 1965 1966 1967 1968 1969 1970 1971 1972 1973 1974 1975 1976 1977	Billy Lott Doug Asad Max Boydston Art Powell Art Powell Art Powell Art Powell Hewritt Dixon Fred Biletnikoff Diff Branch Dave Casper Dave Casper	No. 49 36 30 73 76 52 53 59 61 54 45 61 58 80 60 51 53 48	Yds. 524 501 374 1304 1361 800 1026 563 1037 837 768 929 802 660 1092 893 691 584	Avg. 10.7 13.0 12.4 17.8 17.9 15.4 19.4 9.5 17.0 15.3 17.1 15.2 13.8 13.8 18.2 17.5 13.0 12.2	TD 1 2 0 16 11 12 11 2 6 12 7 9 7 4 13 9 10 6	LR 28 51 58 85 77 66 46 48 82 53 51 49 32 67 53 30 27
1960 1961 1962 1963 1964 1965 1966 1967 1968 1969 1970 1971 1972 1973 1974 1975 1976	Billy Lott Doug Asad Max Boydston Art Powell Art Powell Art Powell Hewritt Dixon Fred Biletnikoff Dave Casper	No. 49 36 30 73 76 52 53 59 61 54 45 61 58 48 60 51	Yds. 524 501 374 1304 1361 800 1026 563 1037 837 768 929 802 660 1092 893 691	Avg. 10.7 13.0 12.4 17.8 17.9 15.4 19.4 9.5 17.0 15.3 17.1 15.2 13.8 13.8 18.2 17.5 13.0	TD 1 2 0 16 11 12 11 2 6 12 7 9 7 4 13 9 10 6 9	LR 28 51 58 85 777 66 46 48 82 53 51 49 39 32 677 53 30
1960 1961 1962 1963 1964 1965 1966 1967 1968 1970 1971 1972 1973 1974 1975 1976 1977	Billy Lott Doug Asad Max Boydston Art Powell Art Powell Art Powell Art Powell Hewritt Dixon Fred Biletnikoff Fred Biletnikoff Fred Biletnikoff Fred Biletnikoff Fred Biletnikoff Cliff Branch Cliff Branch Dave Casper Dave Casper	No. 49 36 30 73 76 52 53 59 61 54 45 61 58 80 60 51 53 48	Yds. 524 501 374 1304 1361 800 1026 563 1037 837 768 929 802 660 1092 893 691 584	Avg. 10.7 13.0 12.4 17.8 17.9 15.4 19.4 9.5 17.0 15.3 17.1 15.2 13.8 13.8 18.2 17.5 13.0 12.2 13.7	TD 1 2 0 16 11 12 11 2 6 12 7 9 7 4 13 9 10 6 9	LR 28 51 58 85 77 66 46 48 82 53 39 32 67 53 30 27 44
1960 1961 1962 1963 1964 1965 1966 1967 1968 1969 1970 1971 1972 1973 1974 1975 1976 1977 1978	Billy Lott Doug Asad Max Boydston Art Powell Art Powell Art Powell Hewritt Dixon Fred Biletnikoff Fred Biletnikoff Fred Biletnikoff Fred Biletnikoff Fred Biletnikoff Fred Biletnikoff Cliff Branch Cliff Branch Dave Casper Dave Casper Dave Casper Cliff Branch	No. 49 36 30 73 76 52 53 59 61 54 45 61 58 48 60 51 53 48 62 59	Yds. 524 501 374 1304 1361 800 1026 563 1037 837 768 929 802 660 1092 893 691 584 852 844	Avg. 10.7 13.0 12.4 17.8 17.9 15.4 19.4 9.5 17.0 15.3 17.1 15.2 13.8 13.8 18.2 17.5 13.0 12.2 13.7 14.3	TD 1 2 0 16 11 12 11 2 6 12 7 9 7 4 13 9 10 6 9 6	LR 28 51 58 85 77 66 46 48 82 53 51 49 39 32 67 53 30 27 44 66
1960 1961 1962 1963 1964 1965 1966 1967 1968 1969 1970 1971 1972 1973 1974 1975 1976 1977 1978 1979 1980	Billy Lott Doug Asad Max Boydston Art Powell Art Powell Art Powell Hewritt Dixon Fred Biletnikoff Cliff Branch Dave Casper Dave Casper Dave Casper Cliff Branch Bob Chandler	No. 49 36 30 73 76 52 53 59 61 45 61 58 48 60 51 53 48 62 59 49	Yds. 524 501 374 1304 1361 800 1026 563 1037 837 768 929 802 660 1092 893 691 584 852 844 786	Avg. 10.7 13.0 12.4 17.8 17.9 15.4 19.4 9.5 17.0 15.3 17.1 15.2 13.8 13.8 18.2 17.5 17.0 12.2 13.7 14.3 16.0	TD 1 2 0 16 11 12 11 2 6 12 7 9 7 4 13 9 10 6 9 6 10	LR 28 51 58 85 77 66 46 48 82 53 51 49 32 67 53 30 27 44 66 56 56
1960 1961 1962 1963 1964 1965 1966 1967 1968 1969 1970 1971 1972 1973 1974 1975 1976 1977 1978	Billy Lott Doug Asad Max Boydston Art Powell Art Powell Art Powell Hewritt Dixon Fred Biletnikoff Fred Biletnikoff Fred Biletnikoff Fred Biletnikoff Fred Biletnikoff Fred Biletnikoff Cliff Branch Cliff Branch Dave Casper Dave Casper Dave Casper Cliff Branch	No. 49 36 30 73 76 52 53 59 61 54 45 61 58 48 60 51 53 48 62 59	Yds. 524 501 374 1304 1361 800 1026 563 1037 837 768 929 802 660 1092 893 691 584 852 844	Avg. 10.7 13.0 12.4 17.8 17.9 15.4 19.4 9.5 17.0 15.3 17.1 15.2 13.8 13.8 18.2 17.5 13.0 12.2 13.7 14.3	TD 1 2 0 16 11 12 11 2 6 12 7 9 7 4 13 9 10 6 9 6	LR 28 51 58 85 77 66 46 48 82 53 51 49 39 32 67 53 30 27 44 66
1960 1961 1962 1963 1964 1965 1966 1967 1968 1969 1970 1971 1972 1973 1974 1975 1976 1977 1978 1979 1980	Billy Lott Doug Asad Max Boydston Art Powell Art Powell Art Powell Hewritt Dixon Fred Biletnikoff Cliff Branch Dave Casper Dave Casper Dave Casper Cliff Branch Bob Chandler	No. 49 36 30 73 76 52 53 59 61 45 61 58 48 60 51 53 48 62 59 49	Yds. 524 501 374 1304 1361 800 1026 563 1037 837 768 929 802 660 1092 893 691 584 852 844 786	Avg. 10.7 13.0 12.4 17.8 17.9 15.4 19.4 9.5 17.0 15.3 17.1 15.2 13.8 13.8 18.2 17.5 17.0 12.2 13.7 14.3 16.0	TD 1 2 0 16 11 12 11 2 6 12 7 9 7 4 13 9 10 6 9 6 10	LR 28 51 58 85 77 66 46 48 82 53 51 49 32 67 53 30 27 44 66 56 56
1960 1961 1962 1963 1964 1965 1966 1967 1968 1970 1971 1972 1973 1974 1975 1976 1977 1978 1979 1980 1981	Billy Lott Doug Asad Max Boydston Art Powell Art Powell Art Powell Art Powell Hewritt Dixon Fred Biletnikoff Cliff Branch Cliff Branch Dave Casper	No. 49 36 30 73 76 52 53 59 61 54 45 61 58 48 60 51 53 48 62 59 49	Yds. 524 501 374 1304 1361 800 1026 563 1037 837 768 929 802 660 1092 893 691 584 852 844 786 674 510	Avg. 10.7 13.0 12.4 17.8 17.9 15.4 19.4 9.5 17.0 15.3 17.1 15.2 13.8 13.8 18.2 17.5 13.0 12.2 13.7 14.3 16.0 13.0 12.1	TD 1 2 0 16 11 12 11 2 6 12 7 9 7 4 13 9 10 6 9 6 10 4 4	LR 28 51 58 85 77 66 46 48 82 53 39 32 67 53 30 27 44 66 56 66 50
1960 1961 1962 1963 1964 1965 1966 1967 1968 1969 1970 1971 1972 1973 1974 1975 1976 1977 1978 1979 1980 1980 1981 1982 1983	Billy Lott Doug Asad Max Boydston Art Powell Art Powell Art Powell Hewritt Dixon Fred Biletnikoff Cliff Branch Cliff Branch Dave Casper Dave Casper Dave Casper Cliff Branch Bob Chandler Derrick Ramsey Todd Christensen Todd Christensen	No. 49 36 30 73 76 52 53 59 61 54 45 61 58 48 60 51 53 48 62 59 49 52 42	Yds. 524 501 374 1304 1361 800 1026 563 1037 837 768 929 802 660 1092 893 691 584 852 844 786 674 510 1247	Avg. 10.7 13.0 12.4 17.8 17.9 15.4 19.4 9.5 17.0 15.3 17.1 15.2 13.8 13.8 18.2 17.5 13.0 12.2 13.7 14.3 16.0 13.0 12.1 13.6	TD 1 2 0 16 11 12 11 2 6 12 7 9 7 4 13 9 10 6 9 6 10 4 4 12	LR 28 51 58 85 77 66 46 48 85 53 51 49 32 67 53 30 27 44 66 66 56 66 55 55 75
1960 1961 1962 1963 1964 1965 1966 1967 1968 1970 1971 1972 1973 1974 1975 1976 1977 1978 1979 1980 1981	Billy Lott Doug Asad Max Boydston Art Powell Art Powell Art Powell Art Powell Hewritt Dixon Fred Biletnikoff Cliff Branch Cliff Branch Dave Casper	No. 49 36 30 73 76 52 53 59 61 54 45 61 58 48 60 51 53 48 62 59 49	Yds. 524 501 374 1304 1361 800 1026 563 1037 837 768 929 802 660 1092 893 691 584 852 844 786 674 510	Avg. 10.7 13.0 12.4 17.8 17.9 15.4 19.4 9.5 17.0 15.3 17.1 15.2 13.8 13.8 18.2 17.5 13.0 12.2 13.7 14.3 16.0 13.0 12.1	TD 1 2 0 16 11 12 11 2 6 12 7 9 7 4 13 9 10 6 9 6 10 4 4	LR 28 51 58 85 77 66 46 48 82 53 39 32 67 53 30 27 44 66 56 66 50
1960 1961 1962 1963 1964 1965 1966 1967 1968 1969 1970 1971 1972 1973 1974 1975 1976 1977 1978 1979 1980 1981 1983 1984	Billy Lott Doug Asad Max Boydston Art Powell Art Powell Art Powell Art Powell Hewritt Dixon Fred Biletnikoff Cliff Branch Cliff Branch Dave Casper Todd Christensen Todd Christensen	No. 49 36 30 73 76 52 53 59 61 45 61 58 48 60 51 53 48 62 59 49 52 42 80	Yds. 524 501 374 1304 1361 800 1026 563 1037 837 768 929 802 660 1092 893 691 584 852 844 786 674 510 1247	Avg. 10.7 13.0 12.4 17.8 17.9 15.4 19.4 9.5 17.0 15.3 17.1 15.2 13.8 13.8 18.2 17.5 13.0 12.2 13.7 14.3 16.0 13.0 12.1 13.6 12.6	TD 1 2 0 16 11 12 11 2 6 12 7 9 7 4 13 9 10 6 9 6 10 4 4 4 12 7	LR 28 51 58 85 77 66 46 48 82 53 51 49 32 67 53 30 27 44 66 66 56 55 45 38
1960 1961 1962 1963 1964 1965 1966 1967 1968 1969 1970 1971 1972 1973 1974 1975 1977 1978 1977 1978 1979 1980 1981 1982 1983 1984 1985	Billy Lott Doug Asad Max Boydston Art Powell Art Powell Art Powell Art Powell Hewritt Dixon Fred Biletnikoff	No. 49 36 30 73 76 52 53 59 61 54 45 61 58 60 51 53 48 62 59 49 49 49 80 82	Yds. 524 501 374 1304 1361 800 1026 563 1037 837 768 929 802 660 1092 893 691 584 852 844 786 674 510 1247 1007 987	Avg. 10.7 13.0 12.4 17.8 17.9 15.4 19.4 9.5 17.0 15.3 17.1 15.2 13.8 18.2 17.5 13.0 12.2 13.7 14.3 16.0 13.0 12.1 13.6 12.6 12.0	TD 1 2 0 16 11 12 11 2 6 12 7 9 7 4 13 9 10 6 9 6 10 4 4 12 7 6	LR 28 51 58 85 777 66 46 48 82 53 39 39 267 53 30 27 44 66 56 66 50 45 38 48
1960 1961 1962 1963 1964 1965 1966 1967 1968 1969 1970 1971 1972 1973 1974 1975 1976 1977 1978 1979 1980 1981 1982 1983 1984 1985 1986	Billy Lott Doug Asad Max Boydston Art Powell Art Powell Art Powell Art Powell Hewritt Dixon Fred Biletnikoff	No. 49 36 30 73 76 52 53 59 61 54 45 61 58 48 60 51 53 48 62 59 49 52 42 92 80 82 95	Yds. 524 501 374 1304 1361 800 1026 563 1037 837 768 929 802 660 1092 893 691 584 852 844 786 674 510 1247 1007 987	Avg. 10.7 13.0 12.4 17.8 17.9 15.4 19.4 9.5 17.0 15.3 17.1 15.2 13.8 13.8 18.2 17.5 13.0 12.2 13.7 14.3 16.0 13.0 12.1 13.6 12.6 12.6 12.0 12.1	TD 1 2 0 16 11 12 11 2 6 12 7 9 7 4 13 9 10 6 10 4 4 12 7 6 8	LR 28 51 51 58 85 777 666 46 48 82 53 51 49 9 32 67 65 66 66 50 45 38 8 35
1960 1961 1962 1963 1964 1965 1966 1967 1968 1969 1970 1971 1972 1973 1974 1975 1977 1978 1977 1978 1979 1980 1981 1982 1983 1984 1985	Billy Lott Doug Asad Max Boydston Art Powell Art Powell Art Powell Art Powell Hewritt Dixon Fred Biletnikoff	No. 49 36 30 73 76 52 53 59 61 54 45 61 58 60 51 53 48 62 59 49 49 49 80 82	Yds. 524 501 374 1304 1361 800 1026 563 1037 837 768 929 802 660 1092 893 691 584 852 844 786 674 510 1247 1007 987	Avg. 10.7 13.0 12.4 17.8 17.9 15.4 19.4 9.5 17.0 15.3 17.1 15.2 13.8 18.2 17.5 13.0 12.2 13.7 14.3 16.0 13.0 12.1 13.6 12.6 12.0	TD 1 2 0 16 11 12 11 2 6 12 7 9 7 4 13 9 10 6 9 6 10 4 4 12 7 6	LR 28 51 58 85 777 66 46 48 82 53 39 39 267 53 30 27 44 66 56 66 50 45 38 48
1960 1961 1962 1963 1964 1965 1966 1967 1968 1969 1970 1971 1972 1973 1974 1975 1976 1977 1978 1979 1980 1981 1982 1983 1984 1985 1986 1987	Billy Lott Doug Asad Max Boydston Art Powell Art Powell Art Powell Art Powell Hewritt Dixon Fred Biletnikoff Cliff Branch Cliff Branch Dave Casper Dave Casper Dave Casper Cliff Branch Bob Chandler Derrick Ramsey Todd Christensen	No. 49 36 30 73 76 52 53 59 61 54 45 61 58 48 60 51 53 48 62 59 49 52 42 92 80 82 95 51	Yds. 524 501 374 1304 1361 800 1026 563 1037 837 768 929 802 660 1092 893 691 584 852 844 786 674 510 1247 1007 987 1153 410	Avg. 10.7 13.0 12.4 17.8 17.9 15.4 19.4 9.5 17.0 15.3 17.1 15.2 13.8 13.8 13.8 18.2 17.5 13.0 12.2 13.7 14.3 16.0 13.0 12.1 13.6 12.6 12.0 12.1 8.0	TD 1 2 0 16 11 12 11 2 6 12 7 9 7 4 13 9 10 6 9 6 10 4 4 12 7 6 8	LR 28 51 51 58 85 77 66 46 48 82 53 51 49 32 67 53 30 27 44 66 66 50 45 38 48 53 39
1960 1961 1962 1963 1964 1965 1966 1967 1968 1969 1970 1971 1972 1973 1974 1975 1976 1977 1978 1979 1980 1981 1982 1983 1984 1985 1986 1987 1987	Billy Lott Doug Asad Max Boydston Art Powell Art Powell Art Powell Art Powell Hewritt Dixon Fred Biletnikoff Cliff Branch Cliff Branch Dave Casper Dav	No. 49 36 30 73 76 52 53 59 61 54 45 61 58 48 60 51 53 48 62 59 42 92 80 82 95 51 43	Yds. 524 501 374 1304 1361 800 1026 563 1037 837 768 929 802 660 1092 893 691 584 852 844 786 674 510 1247 1007 987 1153 410 725	Avg. 10.7 13.0 12.4 17.8 17.9 15.4 19.4 9.5 17.0 15.3 17.1 15.2 13.8 13.8 18.2 17.5 13.0 12.2 13.7 14.3 16.0 13.0 12.1 13.6 12.6 12.0 12.1 8.0 16.9	TD 1 2 0 16 11 12 11 2 6 12 7 9 7 4 13 9 10 6 9 6 10 4 4 4 12 7 6 8 0 5	LR 28 51 58 85 77 66 46 48 82 253 351 49 32 67 53 30 27 44 66 56 50 45 53 38 48 35 35 35 65
1960 1961 1962 1963 1964 1965 1966 1967 1968 1970 1971 1972 1973 1974 1975 1977 1978 1977 1978 1979 1980 1980 1981 1982 1983 1984 1985 1986 1987 1988 1988	Billy Lott Doug Asad Max Boydston Art Powell Art Powell Art Powell Art Powell Art Powell Hewritt Dixon Fred Biletnikoff Fred	No. 49 36 30 73 76 52 53 59 61 54 45 61 58 48 60 51 53 49 49 49 49 52 42 92 80 82 95 51 43 57	Yds. 524 501 374 1304 1361 800 1026 563 1037 837 768 929 802 660 1092 893 691 584 852 844 786 674 510 1247 1007 987 1153 410 725 1069	Avg. 10.7 13.0 12.4 17.8 17.9 15.4 19.4 9.5 17.0 15.3 17.1 15.2 13.8 13.8 18.2 17.5 13.0 12.2 13.7 14.3 16.0 13.0 12.1 13.6 12.6 12.0 12.1 8.0 16.9 18.8	TD 1 2 0 16 11 12 11 2 6 12 7 9 7 4 13 9 10 6 9 6 10 4 4 12 7 6 8 0 5 9	LR 28 51 58 85 777 66 46 48 82 53 39 32 67 53 30 27 44 66 56 66 50 45 38 48 35 39 65 75
1960 1961 1962 1963 1964 1965 1966 1967 1968 1969 1970 1971 1972 1973 1974 1975 1976 1977 1978 1979 1980 1981 1982 1983 1984 1985 1986 1987 1987	Billy Lott Doug Asad Max Boydston Art Powell Art Powell Art Powell Art Powell Hewritt Dixon Fred Biletnikoff Cliff Branch Cliff Branch Dave Casper Dav	No. 49 36 30 73 76 52 53 59 61 54 45 61 58 48 60 51 53 48 62 59 42 92 80 82 95 51 43	Yds. 524 501 374 1304 1361 800 1026 563 1037 837 768 929 802 660 1092 893 691 584 852 844 786 674 510 1247 1007 987 1153 410 725	Avg. 10.7 13.0 12.4 17.8 17.9 15.4 19.4 9.5 17.0 15.3 17.1 15.2 13.8 13.8 18.2 17.5 13.0 12.2 13.7 14.3 16.0 13.0 12.1 13.6 12.6 12.0 12.1 8.0 16.9	TD 1 2 0 16 11 12 11 2 6 12 7 9 7 4 13 9 10 6 9 6 10 4 4 4 12 7 6 8 0 5	LR 28 51 58 85 77 66 46 48 82 253 351 49 32 67 53 30 27 44 66 56 50 45 53 38 48 35 35 35 65
1960 1961 1962 1963 1964 1965 1966 1967 1968 1969 1970 1971 1972 1973 1974 1975 1976 1977 1978 1979 1980 1981 1982 1983 1984 1985 1986 1987 1986 1987 1988 1988 1988 1988 1988 1988 1988	Billy Lott Doug Asad Max Boydston Art Powell Art Powell Art Powell Art Powell Hewritt Dixon Fred Biletnikoff	No. 49 36 30 73 76 52 53 59 61 54 45 61 58 48 60 51 53 48 62 59 49 52 42 92 80 82 92 80 82 95 51 43 57 52	Yds. 524 501 374 1304 1361 800 1026 563 1037 837 768 929 802 660 1092 893 691 584 852 844 786 674 510 1247 1007 987 1153 410 725 1069 839	NG Avg. 10.7 13.0 12.4 17.8 17.9 15.4 19.4 9.5 17.0 15.3 17.1 15.2 13.8 13.8 18.2 17.5 13.0 12.2 13.7 14.3 16.0 13.0 12.1 13.6 12.6 12.0 12.1 8.0 16.9 18.8 16.1	TD 1 2 0 16 11 12 11 2 6 12 7 9 7 4 13 9 10 6 9 6 10 4 4 12 7 6 8 0 5 9 5	LR 28 51 58 85 77 66 46 48 82 53 51 49 93 32 67 53 30 27 44 66 56 66 56 45 38 48 35 39 65 75 66
1960 1961 1962 1963 1964 1965 1966 1967 1968 1969 1970 1971 1972 1973 1974 1975 1976 1977 1978 1980 1981 1982 1983 1984 1985 1984 1985 1986 1987 1988 1987 1988 1988 1988 1988 1988	Billy Lott Doug Asad Max Boydston Art Powell Art Powell Art Powell Art Powell Hewritt Dixon Fred Biletnikoff Cliff Branch Cliff Branch Dave Casper Dave Casper Dave Casper Cliff Branch Bob Chandler Derrick Ramsey Todd Christensen Marcus Allen Tim Brown Mervyn Fernandez Mervyn Fernandez Ethan Horton	No. 49 36 30 73 76 52 53 59 61 45 61 58 48 60 51 53 48 62 59 49 52 42 92 80 82 95 51 43 57 52 53	Yds. 524 501 374 1304 1361 800 1026 563 1037 837 768 929 802 660 1092 893 691 584 852 844 786 674 510 1247 1007 987 1153 410 725 1069 839 650	Avg. 10.7 13.0 12.4 17.8 17.9 15.4 19.4 9.5 17.0 15.3 17.1 15.2 13.8 13.8 18.2 17.5 13.0 12.2 13.7 14.3 16.0 13.0 12.1 13.6 12.6 12.0 12.1 8.0 16.9 18.8 16.1 12.3	TD 1 2 0 16 11 12 11 2 6 12 7 9 7 4 13 9 10 6 9 6 10 4 4 4 12 7 6 8 0 5 9 5 5	LR 28 51 58 85 77 66 46 48 82 35 51 49 32 67 53 30 27 44 66 66 50 45 38 48 35 75 66 52
1960 1961 1962 1963 1964 1965 1966 1967 1968 1969 1970 1971 1972 1973 1974 1975 1976 1977 1978 1979 1980 1981 1982 1983 1984 1985 1986 1988 1988 1988 1988 1988 1988 1989 1990 1991	Billy Lott Doug Asad Max Boydston Art Powell Art Powell Art Powell Art Powell Hewritt Dixon Fred Biletnikoff	No. 49 36 30 73 76 52 53 59 61 54 45 61 58 48 60 51 53 48 62 59 49 52 42 92 92 80 82 95 51 43 57 52 53 49	Yds. 524 501 374 1304 1361 800 1026 563 1037 837 768 929 802 660 1092 893 691 584 852 844 786 674 510 1247 1007 987 1153 410 725 1069 839 650 693	Avg. 10.7 13.0 12.4 17.8 17.9 15.4 19.4 9.5 17.0 15.3 17.1 15.2 13.8 13.8 18.2 17.5 13.0 12.2 13.7 14.3 16.0 13.0 12.1 13.6 12.6 12.0 12.1 8.0 16.9 18.8 16.1 12.3 14.1	TD 1 2 0 16 11 12 11 2 6 12 7 9 7 4 13 9 10 6 9 6 10 4 4 12 7 6 8 0 5 9 5 7	LR 28 51 58 85 77 66 46 48 82 53 32 67 53 30 27 44 66 56 56 55 56 52 68
1960 1961 1962 1963 1964 1965 1966 1967 1968 1969 1970 1971 1972 1973 1974 1975 1976 1977 1978 1980 1981 1982 1983 1984 1985 1984 1985 1986 1987 1988 1987 1988 1988 1988 1988 1988	Billy Lott Doug Asad Max Boydston Art Powell Art Powell Art Powell Art Powell Hewritt Dixon Fred Biletnikoff Cliff Branch Cliff Branch Dave Casper Dave Casper Dave Casper Cliff Branch Bob Chandler Derrick Ramsey Todd Christensen Marcus Allen Tim Brown Mervyn Fernandez Mervyn Fernandez Ethan Horton	No. 49 36 30 73 76 52 53 59 61 45 61 58 48 60 51 53 48 62 59 49 52 42 92 80 82 95 51 43 57 52 53	Yds. 524 501 374 1304 1361 800 1026 563 1037 837 768 929 802 660 1092 893 691 584 852 844 786 674 510 1247 1007 987 1153 410 725 1069 839 650	Avg. 10.7 13.0 12.4 17.8 17.9 15.4 19.4 9.5 17.0 15.3 17.1 15.2 13.8 13.8 18.2 17.5 13.0 12.2 13.7 14.3 16.0 13.0 12.1 13.6 12.6 12.0 12.1 8.0 16.9 18.8 16.1 12.3	TD 1 2 0 16 11 12 11 2 6 12 7 9 7 4 13 9 10 6 9 6 10 4 4 4 12 7 6 8 0 5 9 5 5	LR 28 51 58 85 77 66 46 48 82 35 51 49 32 67 53 30 27 44 66 66 50 45 38 48 35 75 66 52

1994 1995 1996 1997 1998 2000 2001	Tim Brown Tim Brown Tim Brown Tim Brown Tim Brown Tim Brown Tim Brown	89 89 90 104 90 76 91	1309 1342 1104 1408 1344 1128 1165	14.7 15.1 12.3 13.5 14.9 14.8 12.8	9 10 9 5 6 11
2002	Jerry Rice	92	1211	13.2	7
2003	Jerry Rice	63	869	13.8	2
2004	Jerry Porter	64	998	15.6	9
2005	Jerry Porter	76	942	12.4	5
2006	Ronald Curry	62	727	11.7	1
2007 2008	Ronald Curry Zach Miller	55 56	717 778	13.0 13.9	4
2009	Zach Miller	66	805	12.2	3
2000	24011 11111101	00	SCORIN		· ·
1000	Town Towns	TD	PAT	FG	Total
1960 1961	Tony Teresa George Fleming	10 1	0 24	0 11	60 63
1962	Clem Daniels	8	0	0	48
1963	Art Powell	16	0	0	96
1964	Mike Mercer	0	34	15	79
1965	Clem Daniels	12	0	0	72
	Art Powell	12	0	0	72
1966	Mike Eischeid	0	37	11	70
1967	George Blanda	0	56 54	20 21	116
1968 1969	George Blanda George Blanda	0	54 45	20	117 105
1970	George Blanda	0	36	16	84
1971	George Blanda	0	41	15	86
1972	George Blanda	0	44	17	95
1973	George Blanda	0	31	23	100
1974	Cliff Branch	13	0	0	78
1975	Pete Banaszak	16 12	0	0	96
1976 1977	Cliff Branch Errol Mann	0	0 39	0 20	72 99
1978	Errol Mann	0	33	12	66
1979	Jim Breech	0	41	18	95
1980	Chris Bahr	0	41	19	98
1981	Chris Bahr	0	27	14	69
1982	Marcus Allen	14	0	0	84
1983	Chris Bahr	0	51	21	114
1984 1985	Marcus Allen Chris Bahr	18 0	0 40	0 20	108 100
1986	Chris Bahr	0	36	21	99
1987	Chris Bahr	0	27	19	84
1988	Chris Bahr	0	37	18	91
1989	Jeff Jaeger	0	34	23	103
1990	Jeff Jaeger	0	40	15	85
1991 1992	Jeff Jaeger Jeff Jaeger	0	29 28	29 15	116 73
1992	Jeff Jaeger	0	27	35	132
1994	Jeff Jaeger	0	31	22	97
1995	Jeff Jaeger	0	22	18	61
1996	Cole Ford	0	36	24	108
1997	Cole Ford	0	33	13	72
1000	James Jett	12	0	0	72
1998	Greg Davis	0	31	17	82
1999 2000	Michael Husted Sebastian Janikowski	0	30 46	20 22	90 112
2001	Sebastian Janikowski	0	42	23	111
2002	Sebastian Janikowski	0	50	26	128
2003	Sebastian Janikowski	0	28	22	94
2004	Sebastian Janikowski	0	31	25	106
2005	Sebastian Janikowski	0	30	20	90
2006	Sebastian Janikowski	0	16	18	70
2007 2008	Sebastian Janikowski Sebastian Janikowski	0	28 25	23 24	97 97
2008	Sebastian Janikowski	0	17	26	95
		-			

INT	ED	₽ E	DT	^	NIC
	EK	VE	PII	v	NЭ

1960 Eddle Macon 9 105 11.7 1 42				INTERVE	FIIONS		
1990			No.	Yds.	Ava.	TD	LR
1996	1960	Eddie Macon	a	105		1	/12
1982							
1996		Joe Cannavino					
1996	1962	Tom Morrow	10	141	14.1	0	36
1996	1963	Tom Morrow	9	104	11.5	0	35
1986 Warren Powers 5 56 11.2 0 12 1986 Warren Powers 5 88 17.6 0 35 1987 Willie Brown 7 33 4.7 0 25 1988 Dave Grayson 8 132 16.5 1 54 1989 Dave Grayson 8 132 16.5 1 76 1990 Dave Grayson 8 132 16.5 1 76 1970 Ment McCloughan 5 5 1.0 0 5 1971 Nemiah Wilson 5 70 14.0 0 22 1972 Jack Tatum 4 91 22.8 0 36 1973 George Atkinson 3 48 16.0 0 38 1974 Alonzo Thomas 6 70 11.7 1 34 1975 Alonzo Thomas 6 70 11.7 1 34 1976 Mortzo Thomas 6 86 14.3 0 48 1976 Mortzo Thomas 6 121 20.2 1 42 1977 Jack Tatum 6 146 24.3 0 411 1978 Charles Phillips 6 121 20.2 1 42 1979 Lester Hayes 7 100 14.3 2 52 1980 Lester Hayes 13 273 21.0 1 62 1981 Odis McKinney 3 38 12.7 0 34 1982 Burgess Owens 4 56 14.0 0 35 1983 Vann McElroy 8 68 8.5 0 28 1984 Mike Haynes 6 220 36.7 1 97 1985 Lester Hayes 3 30 10.0 0 30 1987 Vann McElroy 7 105 15.0 0 28 1988 Mike Haynes 3 30 10.0 0 30 1989 Eddie Anderson 5 233 46.6 2 87 1990 Eddie Anderson 5 233 46.6 2 87 1991 Ronnie Lott 8 52 6.5 0 27 1992 Terry McDaniel 6 46 7.7 1 42 1993 Terry McDaniel 7 103 14.7 2 35 1996 Terry McDaniel 6 68 11.3 1 46 1997 Eric Turner 3 43 14.3 0 24 1990 Eddie Anderson 6 68 11.3 1 46 1991 Ronnie Lott 8 52 6.5 0 27 1992 Terry McDaniel 7 103 14.7 0 28 1990 Eddie Anderson 6 68 11.3 1 46 1990 Eddie Anderson 6 68 11.3 1 46 1991 Ronnie Lott 8 52 6.5 0 27 1992 Terry McDaniel 7 103 14.7 0 28 1990 Eddie Anderson 6 68 11.3 1 46 1990 Charles Woodson 8 22.5 28.1 2							
1986 Warren Powers 5 88 17.6 0 25 1987 Willie Brown 7 33 4.7 0 25 1988 Dave Grayson 10 195 19.5 1 54 1989 Dave Grayson 8 132 16.5 1 76 1970 Kent McCloughan 5 5 1.0 0 22 1972 Jack Tatum 4 91 22.8 0 56 1973 George Alkinson 3 48 16.0 0 35 1974 Alonzo Thomas 6 70 11.7 1 34 1975 Alonzo Thomas 6 86 14.3 0 48 1976 Monte Johnson 4 40 10.0 0 22 1977 Jack Tatum 6 146 24.3 0 41 1978 Charles Phillips 6 121 20.2 1 42 1979 Lester Hayes 7 100 14.3 2 25 1980 Lester Hayes 13 273 21.0 1 62 1981 Odis McKinney 3 38 12.7 0 34 1982 Burges Owens 4 56 14.0 0 35 1983 Vann McEiroy 8 68 88 5.5 0 28 1986 Vann McEiroy 7 105 15.0 0 28 1987 Vann McEiroy 4 41 10.3 1 35 1988 Mike Haynes 3 27 0 3 3 1989 Eddie Anderson 3 17 5.7 0 13 1989 Eddie Anderson 3 17 5.7 0 13 1980 Lester Hayes 4 27 6.8 1 27 1986 Vann McEiroy 7 105 15.0 0 28 1987 Vann McEiroy 3 17 5.7 0 13 1988 Mike Haynes 3 20 6.7 0 13 1989 Eddie Anderson 5 223 46.6 2 87 1990 Eddie Anderson 5 223 46.6 2 87 1991 Ronnie Lott 8 52 6.5 0 27 1992 Terry McDaniel 7 103 14.7 2 35 1993 Terry McDaniel 7 103 14.7 2 35 1994 Terry McDaniel 7 103 14.7 2 35 1995 Terry McDaniel 5 57 11.8 2 2 1996 Vann McEiroy 2 44 22.0 0 44 1996 Terry McDaniel 5 50 0 28 1997 Eric Turrer 2 45 22.5 0 29 1998 Carles Modoson 8 22.5 26.1 2 88 2000 Eric Allen 5 50 0 0 1 1990 Terry McDaniel 6 64 67.7 1 42 2001 Tory James 5 72 14.4 0 23 2002 Rothonson 6 68 22.7 0 44 2003 Phillip Bu							
1986 Dave Grayson 10	1965	Warren Powers	5	56	11.2	0	12
1986 Dave Grayson 10	1966	Warren Powers	5	88	17.6	0	35
1988							
1999							
1970	1968	Dave Grayson	10	195	19.5	1	54
1970	1969	Dave Grayson	8	132	16.5	1	76
1971 Nemiah Wilson 5 70 14.0 0 22	1970		5	5	1.0	٥	5
1972							
1973 George Atkinson 3 48 16.0 0 36 1975 Alonzo Thomas 6 70 11.7 1 34 1976 Monte Johnson 4 40 10.0 0 22 1977 Jack Tatum 6 146 24.3 0 41 1978 Charles Phillips 6 121 20.2 1 42 1978 Charles Phillips 6 121 20.2 1 42 1979 Lester Hayes 7 100 14.3 2 52 1980 Lester Hayes 13 273 21.0 1 62 1981 Ocis McKinney 3 38 12.7 0 34 1982 Burgess Owens 4 56 14.0 0 35 1983 Vann McElroy 8 68 8.5 0 28 1984 Mike Haynes 6 220 36.7 1 97 1985 Lester Hayes 4 27 6.8 1 27 1986 Vann McElroy 4 41 10.3 1 35 1987 Vann McElroy 4 41 10.3 1 35 1988 Mike Haynes 3 30 10.0 0 30 1989 Eddie Anderson 3 17 5.7 0 13 1989 Eddie Anderson 3 19 16.3 0 15 1991 Ronnie Lott 8 52 6.5 0 27 1992 Terry McDaniel 5 87 17.4 1 36 1993 Terry McDaniel 5 87 17.4 1 36 1994 Terry McDaniel 5 87 17.4 1 36 1995 Terry McDaniel 5 87 17.4 1 36 1996 Terry McDaniel 5 87 17.4 1 36 1991 Eric Turner 2 45 22.5 0 29 Lionel Washington 2 44 22.0 0 44 1996 Terry McDaniel 5 87 17.4 1 36 1997 Eric Turner 2 45 22.5 0 29 Lionel Washington 2 44 22.0 0 44 2000 Eric Allen 5 59 11.8 0 22 2001 Rod Woodson 8 225 28.1 2 98 2002 Rod Woodson 8 225 28.1 2 98 2003 Phillip Buchanon 3 69 23.0 1 56 2004 Chris Johnson 3 69 23.0 1 37 2005 Chris Johnson 3 69 23.0 1 37 2006 Chris Johnson 3 69 23.0 1 37 2007 Chris Johnson 3 69 23.0 1 24 2008 Chris Johnson 3 69 23.0 1 37 2009 Chris Johnson 3 69 23.0 1 37 2000 Chris Johnson 3 69 23.0 1 37 2001 Chris Johnson 3 69 23.0 1 37 20	1971						
1974 Alonzo Thomas	1972	Jack Tatum	4	91	22.8	0	56
1974 Alonzo Thomas	1973	George Atkinson	3	48	16.0	0	36
1975 Monte Johnson							
1976							
1977	1975	Alonzo Thomas	6	86	14.3	0	48
1977	1976	Monte Johnson	4	40	10.0	0	22
1978							
1979							
1980	1978	Charles Phillips	6	121	20.2	1	42
1980	1979	Lester Hayes	7	100	14.3	2	52
1981 Odis McKinney 3 38 12.7 0 34 1982 Burgess Owens 4 56 14.0 0 35 1983 Vann McElroy 8 68 8.5 0 28 1984 Mike Haynes 6 220 36.7 1 97 1985 Lester Hayes 4 27 6.8 1 27 1986 Vann McElroy 7 105 15.0 0 28 1987 Vann McElroy 4 41 10.3 1 35 1988 Mike Haynes 3 30 10.0 0 30 Vann McElroy 3 17 5.7 0 13 1989 Eddie Anderson 5 233 46.6 2 87 1990 Eddie Anderson 3 19 16.3 0 15 Terry McDaniel 3 20 6.7 0 15 Mike Harden 3 19 6.3 0 15 1991 Ronnie Lott 8 52 6.5 0 27 1992 Terry McDaniel 4 180 45.0 0 67 1993 Terry McDaniel 5 87 17.4 1 36 1994 Terry McDaniel 6 46 7.7 1 42 1995 Terry McDaniel 6 46 7.7 1 42 1996 Terry McDaniel 5 150 30.0 1 5 1997 Eric Turner 2 45 22.5 0 29 Lionel Washington 2 44 22.0 0 44 1998 Charles Woodson 5 118 23.6 1 1999 Darrien Gordon 3 44 14.7 0 28 1999 Darrien Gordon 5 59 11.8 0 22 2000 Eric Allen 3 33 11.0 0 31 2000 Eric Allen 3 33 11.0 0 31 2001 Tory James 5 72 14.4 0 28 2002 Rod Woodson 8 225 28.1 2 98 2003 Phillip Buchanon 6 176 29.3 2 83 2004 Phillip Buchanon 6 176 29.3 2 83 2005 Stuart Schweigert 2 35 17.5 0 30 3 Michael Huff 3 8 2.7 0 44 2007 Thomas Howard 6 172 28.7 2 66 2008 Chris Johnson 3 68 22.7 0 44 2007 Thomas Howard 6 172 28.7 2 66 2008 Chris Johnson 3 69 23.0 1 37 2009 Chris Johnson 3 69 23.0 1 37 2000 Eric Allen 3 31 10.0 25 1960 Jack Larscheid 12 106 8.8 0 411 1961 Charles Fuller 4 52 13.0 0 25 1962 Bob Garner 20 162 8.1 0 58	1980		13	273	21 0	1	62
1982 Burgess Owen's 4 56 14.0 0 35 1983 Vann McElroy 8 68 8.5 0 0 35 1984 Mike Haynes 6 220 36.7 1 97 1985 Lester Hayes 4 27 6.8 1 27 1986 Vann McElroy 7 105 15.0 0 28 1987 Vann McElroy 4 41 10.3 1 35 1988 Mike Haynes 3 30 10.0 0 33 1989 Mike Haynes 3 30 10.0 0 33 1989 Eddie Anderson 5 233 46.6 2 87 1989 Eddie Anderson 5 233 46.6 2 87 1990 Eddie Anderson 3 19 16.3 0 15 1991 Ronnie Lott 8 52 6.5 0 27 1992 Terry McDaniel 4 180 45.0 0 67 1993 Terry McDaniel 5 87 17.4 1 36 1994 Terry McDaniel 7 103 14.7 2 35 1995 Terry McDaniel 5 46 7.7 1 42 1996 Terry McDaniel 5 150 30.0 1 56 1997 Eric Turner 2 45 22.5 0 29 Lonel Washington 2 24 12.5 0 25 Lorenzo Lynch 2 6 3.0 0 67 1998 Charles Woodson 5 118 20.6 5 1999 Darrien Gordon 3 44 14.7 0 28 1999 Darrien Gordon 3 44 14.7 0 28 1999 Darrien Gordon 3 44 14.7 0 28 2000 Eric Allen 5 59 11.8 0 22 2001 Tory James 5 72 14.4 0 23 2002 Rod Woodson 8 225 28.1 2 98 2003 Phillip Buchanon 3 69 23.0 1 37 2006 Chris Johnson 3 68 22.7 0 44 2007 Thomas Howard 6 176 29.3 2 83 2008 Chris Johnson 3 68 22.7 0 44 2009 Chris Johnson 3 68 32.7 0 8 2000 Eric Allen 4 52 13.0 0 25 1960 Jack Larscheid 12 106 8.8 0 41 1961 Charles Woodson 2 162 8.1 0 25 1962 Bob Garner 20 162 8.1 0 25 1963 Claude Gibson 28 419 14.4 0 58							
1983							
1984 Mike Haynes	1982	Burgess Owens	4	56	14.0	0	35
1984 Mike Haynes	1983	Vann McElrov	8	68	8.5	0	28
1985							
1986		•					
1987	1985	Lester Hayes	4	27	6.8	1	27
1987	1986	Vann McElrov	7	105	15.0	0	28
1988 Mike Haynes	1097			/11			35
Vann McElroy 3		,					
1989	1988	Mike Haynes	3	30	10.0	0	30
1989		Vann McElrov	3	17	5.7	0	13
Eddie Anderson	1080		5	233	46.6	2	87
Terry McDaniel 3							
Miké Harden 3	1990						
1991 Ronnie Lott		Terry McDaniel	3	20	6.7	0	15
1991 Ronnie Lott		Mike Harden	3	19	6.3	0	15
1992 Terry McDaniel	1001						
1993 Terry McDaniel 5 87 17.4 1 36 1994 Terry McDaniel 7 103 14.7 2 35 1995 Terry McDaniel 6 46 7.7 1 42 1996 Terry McDaniel 5 150 30.0 1 56 1997 Eric Turner 2 45 22.5 0 29 Lionel Washington 2 24 22.0 0 44 James Trapp 2 24 12.5 0 25 Lorenzo Lynch 2 6 3.0 0 6 1998 Charles Woodson 5 118 23.6 1 46 Eric Allen 5 59 11.8 0 22 1999 Darrien Gordon 3 44 14.7 0 28 Eric Turner 3 43 14.3 0 24 Eric Allen 3 33 11.0 0 31 2000 Eric Allen 6 145 24.2 3 50 William Thomas 6 68 11.3 1 46 2001 Tory James 5 72 14.4 0 23 2002 Rod Woodson 8 225 28.1 2 98 2003 Phillip Buchanon 3 69 23.0 1 37 2005 Stuart Schweigert 2 35 17.5 0 33 2006 Nnamdi Asomugha 8 59 7.4 1 24 2007 Thomas Howard 6 172 28.7 2 66 2008 Chris Johnson 3 68 22.7 0 44 DeAngelo Hall 3 31 10.3 0 21 Rashada Baker 3 8 2.7 0 8 2009 Chris Johnson 3 68 22.7 0 44 DeAngelo Hall 3 31 10.3 0 21 Rashada Baker 3 8 2.7 0 8 2009 Chris Johnson 3 68 22.7 0 44 DeAngelo Hall 3 31 10.3 0 21 Rashada Baker 3 8 2.7 0 8 2009 Chris Johnson 3 68 22.7 0 44 1960 Jack Larscheid 12 106 8.8 0 41 1961 Charles Fuller 4 52 13.0 0 25 1962 Bob Garner 20 162 8.1 0 25 1964 Claude Gibson 29 419 14.4 0 58							
1994 Terry McDaniel 7	1992	Terry McDaniel	4	180	45.0	0	67
1994 Terry McDaniel 7	1993	Terry McDaniel	5	87	17.4	1	36
1995 Terry McDaniel 6						2	
1996 Terry McDaniel 5 150 30.0 1 56 1997 Eric Turner 2 45 22.5 0 29 Lionel Washington 2 44 22.0 0 44 James Trapp 2 24 12.5 0 25 Lorenzo Lynch 2 6 3.0 0 6 1998 Charles Woodson 5 118 23.6 1 46 Eric Allen 5 59 11.8 0 22 1999 Darrien Gordon 3 44 14.7 0 28 Eric Turner 3 43 14.3 0 24 Eric Allen 3 33 11.0 0 31 2000 Eric Allen 6 145 24.2 3 50 William Thomas 6 68 11.3 1 46 2001 Tory James 5 72 14.4 0 23 2002 Rod Woodson 8 225 28.1 2 98 2003 Phillip Buchanon 6 176 29.3 2 83 2004 Phillip Buchanon 3 69 23.0 1 37 2005 Stuart Schweigert 2 35 17.5 0 33 2006 Nnamdi Asomugha 8 59 7.4 1 24 2007 Thomas Howard 6 172 28.7 2 66 2008 Chris Johnson 3 68 22.7 0 44 DeAngelo Hall 3 31 10.3 0 21 Rashad Baker 3 8 8 2.7 0 84 2009 Chris Johnson 3 20 6.7 0 20 Michael Huff 3 15 5.0 0 10 PUNT RETURNS PUNT RETURNS 1960 Jack Larscheid 12 106 8.8 0 41 1961 Charles Fuller 4 52 13.0 0 25 1962 Bob Garner 20 162 8.1 0 25 1963 Claude Gibson 26 307 11.8 2 85 1964 Claude Gibson 29 419 14.4 0 58							
Page	1995						
Lionel Washington	1996	Terry McDaniel	5	150	30.0	1	56
Lionel Washington	1997	Fric Turner	2	45	22 5	0	29
James Trapp	.00.						
Lorenzo Lyrich 2 6 3.0 0 6		•					
1998		James Trapp	2	24	12.5	0	25
1998		Lorenzo Lynch	2	6	3.0	0	6
Page	1000						
1999	1990						
Eric Turner		Eric Allen	5	59	11.8	0	22
Eric Turner	1999	Darrien Gordon	3	44	14.7	0	28
Eric Allen		Fric Turner	3	13		0	2/
Eric Allen 6							
William Thomas							
2001 Tory James 5 72 14.4 0 23 2002 Rod Woodson 8 225 28.1 2 98 2003 Phillip Buchanon 6 176 29.3 2 83 2004 Phillip Buchanon 3 69 23.0 1 37 2005 Stuart Schweigert 2 35 17.5 0 33 2006 Nnamdi Asomugha 8 59 7.4 1 24 2007 Thomas Howard 6 172 28.7 2 66 2008 Chris Johnson 3 68 22.7 0 44 DeAngelo Hall 3 31 10.3 0 21 Rashad Baker 3 8 2.7 0 8 2009 Chris Johnson 3 20 6.7 0 20 Michael Huff 3 15 5.0 0 10 PUNT RETURN	2000	Eric Allen	6	145	24.2	3	50
2001 Tory James 5 72 14.4 0 23 2002 Rod Woodson 8 225 28.1 2 98 2003 Phillip Buchanon 6 176 29.3 2 83 2004 Phillip Buchanon 3 69 23.0 1 37 2005 Stuart Schweigert 2 35 17.5 0 33 2006 Nnamdi Asomugha 8 59 7.4 1 24 2007 Thomas Howard 6 172 28.7 2 66 2008 Chris Johnson 3 68 22.7 0 44 DeAngelo Hall 3 31 10.3 0 21 Rashad Baker 3 8 2.7 0 8 2009 Chris Johnson 3 20 6.7 0 20 Michael Huff 3 15 5.0 0 10 PUNT RETURN		William Thomas	6	68	11.3	1	46
2002 Rod Woodson 8 225 28.1 2 98 2003 Phillip Buchanon 6 176 29.3 2 83 2004 Phillip Buchanon 3 69 23.0 1 37 2005 Stuart Schweigert 2 35 17.5 0 33 2006 Nnamdi Asomugha 8 59 7.4 1 24 2007 Thomas Howard 6 172 28.7 2 66 2008 Chris Johnson 3 68 22.7 0 44 DeAngelo Hall 3 31 10.3 0 21 Rashad Baker 3 8 2.7 0 8 2009 Chris Johnson 3 20 6.7 0 20 Michael Huff 3 15 5.0 0 10 10 PUNT RETURNS 1960 Jack Larscheid 12 106 8.8	2001						
2003 Phillip Buchanon 6 176 29.3 2 83 2004 Phillip Buchanon 3 69 23.0 1 37 2005 Stuart Schweigert 2 35 17.5 0 33 2006 Nnamdi Asomugha 8 59 7.4 1 24 2007 Thomas Howard 6 172 28.7 2 66 2008 Chris Johnson 3 68 22.7 0 44 2007 Pangelo Hall 3 31 10.3 0 21 Rashad Baker 3 8 2.7 0 8 2009 Chris Johnson 3 20 6.7 0 20 20 Michael Huff 3 15 5.0 0 10 10 10 10 10 10 1		,					
2004 Phillip Buchanon 3 69 23.0 1 37 2005 Stuart Schweigert 2 35 17.5 0 33 38 2006 Nnamdi Asomugha 8 59 7.4 1 24 2007 Thomas Howard 6 172 28.7 2 66 66 2008 Chris Johnson 3 68 22.7 0 44 2008 DeAngelo Hall 3 31 10.3 0 21 Rashad Baker 3 8 2.7 0 8 8 2009 Chris Johnson 3 20 6.7 0 20 20 2009 Michael Huff 3 15 5.0 0 10 20 20 20 20 20 20	2002	Rod Woodson	8	225	28.1	2	98
2004 Phillip Buchanon 3 69 23.0 1 37 2005 Stuart Schweigert 2 35 17.5 0 33 38 2006 Nnamdi Asomugha 8 59 7.4 1 24 2007 Thomas Howard 6 172 28.7 2 66 66 2008 Chris Johnson 3 68 22.7 0 44 2008 DeAngelo Hall 3 31 10.3 0 21 Rashad Baker 3 8 2.7 0 8 8 2009 Chris Johnson 3 20 6.7 0 20 20 2009 Michael Huff 3 15 5.0 0 10 20 20 20 20 20 20	2003	Phillip Buchanon	6	176	29.3	2	83
2005 Stuart Schweigert 2 35 17.5 0 33 2006 Nnamdi Asomugha 8 59 7.4 1 24 2007 Thomas Howard 6 172 28.7 2 66 2008 Chris Johnson 3 68 22.7 0 44 2007 DeAngelo Hall 3 31 10.3 0 21 Rashad Baker 3 8 2.7 0 8 2009 Chris Johnson 3 20 6.7 0 20 20 Michael Huff 3 15 5.0 0 10 10 10 10 10 10 1							
2006 Nnamdi Asomugha 8 59 7.4 1 24							
2007 Thomas Howard 6 172 28.7 2 66							
Chris Johnson 3 68 22.7 0 44	2006	Nnamdi Asomugha	8	59	7.4	1	24
Chris Johnson 3 68 22.7 0 44	2007	Thomas Howard	6	172	28.7	2	66
DeAngelo Hall							
Rashad Baker 3 8 2.7 0 8	2008						
Rashad Baker 3 8 2.7 0 8		DeAngelo Hall	3	31	10.3	0	21
Chris Johnson 3 20 6.7 0 20 Michael Huff 3 15 5.0 0 10 PUNT RETURNS TD LR 1960 Jack Larscheid 12 106 8.8 0 41 1961 Charles Fuller 4 52 13.0 0 25 1962 Bob Garner 20 162 8.1 0 25 1963 Claude Gibson 26 307 11.8 2 85 1964 Claude Gibson 29 419 14.4 0 58		Rashad Baker		8	2.7		8
Michael Huff 3 15 5.0 0 10 PUNT RETURNS No. Yds. Avg. TD LR 1960 Jack Larscheid 12 106 8.8 0 41 1961 Charles Fuller 4 52 13.0 0 25 1962 Bob Garner 20 162 8.1 0 25 1963 Claude Gibson 26 307 11.8 2 85 1964 Claude Gibson 29 419 14.4 0 58 1964 Claude Gibson 41 42 43 43 43 43 43 43 43	2000						
PUNT RETURNS No. Yds. Avg. TD LR 1960 Jack Larscheid 12 106 8.8 0 41 1961 Charles Fuller 4 52 13.0 0 25 1962 Bob Garner 20 162 8.1 0 25 1963 Claude Gibson 26 307 11.8 2 85 1964 Claude Gibson 29 419 14.4 0 58	2009						
No. Yds. Avg. TD LR 1960 Jack Larscheid 12 106 8.8 0 41 1961 Charles Fuller 4 52 13.0 0 25 1962 Bob Garner 20 162 8.1 0 25 1963 Claude Gibson 26 307 11.8 2 85 1964 Claude Gibson 29 419 14.4 0 58		MICHAEL Huff	3			0	10
No. Yds. Avg. TD LR 1960 Jack Larscheid 12 106 8.8 0 41 1961 Charles Fuller 4 52 13.0 0 25 1962 Bob Garner 20 162 8.1 0 25 1963 Claude Gibson 26 307 11.8 2 85 1964 Claude Gibson 29 419 14.4 0 58				PUNT RE	TURNS		
1960 Jack Larscheid 12 106 8.8 0 41 1961 Charles Fuller 4 52 13.0 0 25 1962 Bob Garner 20 162 8.1 0 25 1963 Claude Gibson 26 307 11.8 2 85 1964 Claude Gibson 29 419 14.4 0 58			Al-				
1961 Charles Fuller 4 52 13.0 0 25 1962 Bob Garner 20 162 8.1 0 25 1963 Claude Gibson 26 307 11.8 2 85 1964 Claude Gibson 29 419 14.4 0 58							
1961 Charles Fuller 4 52 13.0 0 25 1962 Bob Garner 20 162 8.1 0 25 1963 Claude Gibson 26 307 11.8 2 85 1964 Claude Gibson 29 419 14.4 0 58	1960	Jack Larscheid	12	106	8.8	0	41
1962 Bob Garner 20 162 8.1 0 25 1963 Claude Gibson 26 307 11.8 2 85 1964 Claude Gibson 29 419 14.4 0 58	1961	Charles Fuller	4	52	13.0	Ω	25
1963 Claude Gibson 26 307 11.8 2 85 1964 Claude Gibson 29 419 14.4 0 58							
1964 Claude Gibson 29 419 14.4 0 58							
	1963	Claude Gibson	26	307			85
	1964	Claude Gibson	29	419	14.4	0	58
1000 0100011 01 007 11.0 1							
	1000	Ciadae Gibbuil	31	337	11.0	ı	50

1966						
	Rodger Bird	37	323	8.7	0	42
1967	Rodger Bird	46	612	13.3	0	78
1968	George Atkinson	36	490	13.6	2	86
1969	George Atkinson	25	153	6.1	0	30
1970	Alvin Wyatt	25	231	9.2	1	63
1971	George Atkinson	20	159	8.0	0	34
1972	George Atkinson	10	33	3.3	0	8
1973	George Atkinson	41	336	8.2	1	63
1974	Ron Smith	41	486	11.9	0	55
1975	Neal Colzie	48	655	13.6	0	64
1976	Neal Colzie	41	448	10.9	0	32
1977	Neal Colzie	32	334	10.4	0	23
1978	Neal Colzie	47	310	6.6	0	24
1979	Ira Matthews	32	165	5.2	0	20
1980	Ira Matthews	48	421	8.8	0	34
1981	Ted Watts	35	284	8.1	1	52
1982	Greg Pruitt	26	209	8.0	0	25
1983	Greg Pruitt	58	668	11.5	1	97
1984	Greg Pruitt	53	473	8.9	0	38
1985	Fulton Walker	62	692	11.2	0	32
1986	Fulton Walker	49	440	9.0	1	70
1987	Chris Woods	26	189	7.3	0	34
1988	Tim Brown	49	444	9.1	0	36
1989	Stefon Adams	19	156	8.2	0	15
1990	Tim Brown	34	295	8.7	0	39
1991	Tim Brown	29	330	11.4	1	75
1992	Tim Brown	37	383	10.4	0	40
1993	Tim Brown	40	465	11.6	1	74
1994	Tim Brown	40	487	12.2	0	48
1995	Tim Brown	36	364	10.1	0	38
1996	Tim Brown	32	272	8.5	0	36
1997	Desmond Howard	27	210	7.8	0	31
1998	Desmond Howard	45	541	12.0	2	75
1999	Darrien Gordon	42	397	9.5	0	78
2000	Darrien Gordon	29	258	8.9	0	36
2001	David Dunn	19	169	8.9	0	23
2002	Phillip Buchanon	15	178	14.0	1	83
2003	Phillip Buchanon	36	491	13.6	2	80
2004	Phillip Buchanon	21	121	5.8	0	18
2005	Chris Carr	34	186	5.5	0	34
2006	Chris Carr	35	216	6.2	0	35
			400	5.2	0	54
2007	Johnnie Lee Higgins	15	103		0	
2007 2008			103 570	13.0	3	93
	Johnnie Lee Higgins	15 44 34	570 177	5.2		
2008	Johnnie Lee Higgins Johnnie Lee Higgins	15 44 34	570	5.2	3	93
2008	Johnnie Lee Higgins Johnnie Lee Higgins	15 44 34	570 177	5.2	3	93
2008	Johnnie Lee Higgins Johnnie Lee Higgins	15 44 34 KIC	570 177 KOFF RE	5.2 TURNS	3 0	93 19
2008 2009	Johnnie Lee Higgins Johnnie Lee Higgins Johnnie Lee Higgins	15 44 34 KIC No.	570 177 KOFF RE ' Yds .	5.2 TURNS Avg.	3 0 TD	93 19 LR
2008 2009 1960	Johnnie Lee Higgins Johnnie Lee Higgins Johnnie Lee Higgins Jack Larscheid	15 44 34 KIC No. 30	570 177 KOFF RE Yds. 852	5.2 TURNS Avg. 28.4	3 0 TD 0	93 19 LR 78
2008 2009 1960 1961	Johnnie Lee Higgins Johnnie Lee Higgins Johnnie Lee Higgins Jack Larscheid George Fleming	15 44 34 KIC No. 30 29	570 177 KOFF RE Yds. 852 588	5.2 TURNS Avg. 28.4 20.3	3 0 TD 0 0	93 19 LR 78 36
2008 2009 1960 1961 1962	Johnnie Lee Higgins Johnnie Lee Higgins Johnnie Lee Higgins Jack Larscheid George Fleming Bo Roberson	15 44 34 KIC No. 30 29 27	570 177 KOFF RE Yds. 852 588 748	5.2 TURNS Avg. 28.4 20.3 27.7	3 0 TD 0 0	93 19 LR 78 36 87
2008 2009 1960 1961 1962 1963	Johnnie Lee Higgins Johnnie Lee Higgins Johnnie Lee Higgins Jack Larscheid George Fleming Bo Roberson Bo Roberson	15 44 34 KIC No. 30 29 27 38	570 177 KOFF RE Yds. 852 588 748 809	5.2 TURNS Avg. 28.4 20.3 27.7 21.2	3 0 TD 0 0 1	93 19 LR 78 36 87 58
2008 2009 1960 1961 1962 1963 1964	Johnnie Lee Higgins Johnnie Lee Higgins Johnnie Lee Higgins Jack Larscheid George Fleming Bo Roberson Bo Roberson Bo Roberson	15 44 34 KIC No. 30 29 27 38 36	570 177 KOFF RE Yds. 852 588 748 809 975	5.2 TURNS Avg. 28.4 20.3 27.7 21.2 27.0	3 0 TD 0 0 1 0	93 19 LR 78 36 87 58 59
2008 2009 1960 1961 1962 1963 1964 1965	Johnnie Lee Higgins Johnnie Lee Higgins Johnnie Lee Higgins Jack Larscheid George Fleming Bo Roberson Bo Roberson Bo Roberson Larry Todd	15 44 34 KIC No. 30 29 27 38 36 20	570 177 KOFF RE Yds. 852 588 748 809 975 461	5.2 TURNS Avg. 28.4 20.3 27.7 21.2 27.0 23.1	3 0 TD 0 0 1 0 0	93 19 LR 78 36 87 58 59 50
2008 2009 1960 1961 1962 1963 1964 1965 1966	Johnnie Lee Higgins Johnnie Lee Higgins Johnnie Lee Higgins Jack Larscheid George Fleming Bo Roberson Bo Roberson Bo Roberson Larry Todd Pervis Atkins	15 44 34 KIC No. 30 29 27 38 36 20 29	570 1777 KOFF RE Yds. 852 588 748 809 975 461 608	5.2 TURNS Avg. 28.4 20.3 27.7 21.2 27.0 23.1 21.0	3 0 TD 0 0 1 0 0	93 19 LR 78 36 87 58 59 50 35
2008 2009 1960 1961 1962 1963 1964 1965 1966 1967	Johnnie Lee Higgins Johnnie Lee Higgins Johnnie Lee Higgins Jack Larscheid George Fleming Bo Roberson Bo Roberson Bo Roberson Larry Todd Pervis Atkins Dave Grayson	15 44 34 KIC No. 30 29 27 38 36 20 29 19	570 1777 KOFF RE Yds. 852 588 748 809 975 461 608 405	5.2 TURNS Avg. 28.4 20.3 27.7 21.2 27.0 23.1 21.0 21.3	3 0 TD 0 0 1 0 0 0	93 19 LR 78 36 87 58 59 50 35 29
2008 2009 1960 1961 1962 1963 1964 1965 1966 1967 1968	Johnnie Lee Higgins Johnnie Lee Higgins Johnnie Lee Higgins Jack Larscheid George Fleming Bo Roberson Bo Roberson Bo Roberson Larry Todd Pervis Atkins Dave Grayson George Atkinson	15 44 34 KIC No. 30 29 27 38 36 20 29 19 32	570 1777 KOFF RE Yds. 852 588 748 809 975 461 608 405 802	5.2 TURNS Avg. 28.4 20.3 27.7 21.2 27.0 23.1 21.0 21.3 25.1	3 0 TD 0 0 0 1 0 0 0 0	93 19 LR 78 36 87 58 59 50 35 29 60
2008 2009 1960 1961 1962 1963 1964 1965 1966 1967 1968 1969	Johnnie Lee Higgins Johnnie Lee Higgins Johnnie Lee Higgins Jack Larscheid George Fleming Bo Roberson Bo Roberson Bo Roberson Larry Todd Pervis Atkins Dave Grayson George Atkinson George Atkinson	15 44 34 KIC No. 30 29 27 38 36 20 29 19 32 16	570 177 KOFF RE Yds. 852 588 748 809 975 461 608 405 802 382	5.2 TURNS Avg. 28.4 20.3 27.7 21.2 27.0 23.1 21.0 21.3 25.1 23.9	3 0 TD 0 0 0 1 0 0 0 0	93 19 LR 78 36 87 58 59 50 35 29 60 39
2008 2009 1960 1961 1962 1963 1964 1965 1966 1967 1968 1969 1970	Johnnie Lee Higgins Johnnie Lee Higgins Johnnie Lee Higgins Jack Larscheid George Fleming Bo Roberson Bo Roberson Bo Roberson Larry Todd Pervis Atkins Dave Grayson George Atkinson George Atkinson George Atkinson	15 44 34 KIC No. 30 29 27 38 36 20 29 19 32 16 23	570 177 KOFF RE Yds. 852 588 748 809 975 461 608 405 802 382 574	5.2 TURNS Avg. 28.4 20.3 27.7 21.2 27.0 23.1 21.0 21.3 25.1 23.9 25.0	3 0 TD 0 0 1 0 0 0 0 0	93 19 LR 78 36 87 58 59 50 35 29 60 39 62
2008 2009 1960 1961 1962 1963 1964 1965 1966 1967 1968 1969 1970 1971	Johnnie Lee Higgins Johnnie Lee Higgins Johnnie Lee Higgins Jack Larscheid George Fleming Bo Roberson Bo Roberson Bo Roberson Larry Todd Pervis Atkins Dave Grayson George Atkinson George Atkinson Clarence Davis	15 44 34 KIC No. 30 29 27 38 36 20 29 19 32 16 23 27	570 177 KOFF RE ' Yds. 852 588 748 809 975 461 608 405 802 382 574 734	5.2 TURNS Avg. 28.4 20.3 27.7 21.2 27.0 23.1 21.0 21.3 25.1 23.9 25.0 27.2	3 0 TD 0 0 1 0 0 0 0 0	93 19 LR 78 36 87 58 59 50 35 29 60 39 44
2008 2009 1960 1961 1962 1963 1964 1965 1966 1967 1968 1969 1970 1971	Johnnie Lee Higgins Johnnie Lee Higgins Johnnie Lee Higgins Jack Larscheid George Fleming Bo Roberson Bo Roberson Bo Roberson Larry Todd Pervis Atkins Dave Grayson George Atkinson George Atkinson George Atkinson Clarence Davis Clarence Davis	15 44 34 KIC No. 30 29 27 38 36 20 29 19 32 16 23 27 18	570 177 KOFF RE ' Yds. 852 588 748 809 975 461 608 405 802 382 574 734 464	5.2 TURNS Avg. 28.4 20.3 27.7 21.2 27.0 23.1 21.0 21.3 25.1 23.9 25.0 27.2 25.8	3 0 TD 0 0 0 0 0 0 0 0 0 0	93 19 LR 78 36 87 58 59 50 35 29 60 39 62 44 49
2008 2009 1960 1961 1962 1963 1964 1965 1966 1966 1969 1970 1971 1972 1973	Johnnie Lee Higgins Johnnie Lee Higgins Johnnie Lee Higgins Johnnie Lee Higgins Jack Larscheid George Fleming Bo Roberson Bo Roberson Bo Roberson Larry Todd Pervis Atkins Dave Grayson George Atkinson George Atkinson George Atkinson Clarence Davis Clarence Davis Clarence Davis	15 44 34 KIC No. 30 29 27 38 36 20 29 19 32 16 23 27 18 19	570 177 KOFF RE Yds. 588 748 809 975 461 608 405 802 382 574 734 464 504	5.2 TURNS Avg. 28.4 20.3 27.7 21.2 27.0 23.1 21.0 21.3 25.1 23.9 25.0 27.2 25.8 26.5	3 0 TD 0 0 0 0 0 0 0 0 0 0	93 19 LR 78 36 87 59 50 35 29 60 39 62 44 49 76
2008 2009 1960 1961 1962 1963 1964 1965 1966 1967 1968 1969 1970 1971 1972 1973 1974	Johnnie Lee Higgins Johnnie Lee Higgins Johnnie Lee Higgins Johnnie Lee Higgins Jack Larscheid George Fleming Bo Roberson Bo Roberson Bo Roberson Larry Todd Pervis Atkins Dave Grayson George Atkinson George Atkinson George Atkinson Clarence Davis Clarence Davis Clarence Davis Harold Hart Harold Hart Rick Jennings	15 44 34 KIC No. 30 29 27 38 36 20 29 19 32 16 23 27 18 19 18	570 1777 KOFF RE Yds. 852 588 748 809 975 461 608 405 802 382 574 734 464 504	5.2 TURNS Avg. 28.4 20.3 27.7 21.2 27.0 23.1 21.0 21.3 25.1 23.9 25.0 27.2 25.8 26.5 25.9	3 0 TD 0 0 0 0 0 0 0 0 0 0 0 0 0 0	93 19 LR 78 36 87 59 50 35 29 60 39 62 44 49 76 67
2008 2009 1960 1961 1962 1963 1964 1965 1966 1967 1968 1969 1970 1971 1972 1973 1974 1975	Johnnie Lee Higgins Johnnie Lee Higgins Johnnie Lee Higgins Johnnie Lee Higgins Jack Larscheid George Fleming Bo Roberson Bo Roberson Bo Roberson Larry Todd Pervis Atkins Dave Grayson George Atkinson George Atkinson Clarence Davis Clarence Davis Clarence Davis Harold Hart Harold Hart	15 44 34 KIC No. 30 29 27 38 36 20 29 19 32 16 23 27 18 19 18 17	570 1777 KOFF RE ' Yds. 852 588 748 809 975 461 608 405 802 382 574 734 464 504 466 518	5.2 TURNS Avg. 28.4 20.3 27.7 21.2 27.0 23.1 21.0 21.3 25.1 23.9 25.0 27.2 25.8 26.5 25.9 30.5	3 0 TD 0 0 0 1 0 0 0 0 0 0 0 0 0 0 0 0 0 0 0	93 19 LR 78 36 87 58 59 50 35 29 60 39 62 44 49 76 67 102
2008 2009 1960 1961 1962 1963 1964 1965 1966 1967 1968 1969 1970 1971 1972 1973 1974 1975	Johnnie Lee Higgins Johnnie Lee Higgins Johnnie Lee Higgins Johnnie Lee Higgins Jack Larscheid George Fleming Bo Roberson Bo Roberson Bo Roberson Larry Todd Pervis Atkins Dave Grayson George Atkinson George Atkinson George Atkinson Clarence Davis Clarence Davis Clarence Davis Harold Hart Harold Hart Rick Jennings	15 44 34 KIC No. 30 29 27 38 36 20 29 19 32 16 23 27 18 19 18 17 16	570 1777 KOFF RE Yds. 852 588 748 809 975 461 608 405 802 382 574 734 464 504 466 518 417	5.2 TURNS Avg. 28.4 20.3 27.7 21.2 27.0 23.1 21.0 21.3 25.1 23.9 25.0 27.2 25.8 26.5 25.9 30.5 26.1	3 0 TD 0 0 0 0 0 0 0 0 0 0 0 0 0 0	93 19 LR 78 36 87 59 50 35 29 60 39 62 44 49 76 67 102 55
2008 2009 1960 1961 1962 1963 1964 1965 1966 1967 1969 1970 1971 1972 1973 1974 1975 1976 1977	Johnnie Lee Higgins Johnnie Lee Higgins Johnnie Lee Higgins Jack Larscheid George Fleming Bo Roberson Bo Roberson Bo Roberson Larry Todd Pervis Atkins Dave Grayson George Atkinson George Atkinson George Atkinson Clarence Davis Clarence Davis Clarence Davis Harold Hart Hick Jennings Carl Garrett	15 44 34 KIC No. 30 29 27 38 36 20 29 19 32 16 23 27 18 19 18 17 16 21	570 1777 KOFF RE Yds. 852 588 748 809 975 461 608 405 802 382 574 734 464 504 466 518 417 420	5.2 TURNS Avg. 28.4 20.3 27.7 21.2 27.0 23.1 21.0 21.3 25.1 23.9 25.0 27.2 25.8 26.5 25.9 30.5 26.1 20.0	3 0 TD 0 0 0 0 0 0 0 0 0 0 0 0 0	93 19 LR 78 36 87 58 59 50 35 29 60 39 62 44 49 76 67 102 555 53
2008 2009 1960 1961 1962 1963 1964 1965 1966 1967 1968 1969 1970 1971 1972 1973 1974 1975 1977 1977	Johnnie Lee Higgins Johnnie Lee Higgins Johnnie Lee Higgins Johnnie Lee Higgins Jack Larscheid George Fleming Bo Roberson Bo Roberson Bo Roberson Larry Todd Pervis Atkins Dave Grayson George Atkinson George Atkinson George Atkinson Clarence Davis Clarence Davis Clarence Davis Harold Hart Harold Hart Harold Hart Arthur Whittington Ira Matthews Ira Matthews	15 44 34 KIC No. 30 29 27 38 36 20 29 19 32 16 23 27 18 19 18 17 16 21 23	570 1777 KOFF RE Yds. 852 588 748 809 975 461 608 405 802 382 574 734 464 504 466 518 417 420 473	5.2 TURNS Avg. 28.4 20.3 27.7 21.2 27.0 23.1 21.0 21.3 25.1 23.9 25.0 27.2 25.8 26.5 25.9 30.5 26.1 20.0 20.6	3 0 TD 0 0 0 0 0 0 0 0 0 0 0 0 0 0 0 0 0	93 19 LR 78 36 87 59 50 35 29 60 39 62 44 49 76 67 102 55 31 34
2008 2009 1960 1961 1963 1964 1965 1966 1967 1968 1969 1970 1971 1972 1973 1974 1975 1976 1976 1977	Johnnie Lee Higgins Johnnie Lee Higgins Johnnie Lee Higgins Johnnie Lee Higgins Jack Larscheid George Fleming Bo Roberson Bo Roberson Bo Roberson Larry Todd Pervis Atkins Dave Grayson George Atkinson George Atkinson George Atkinson Clarence Davis Clarence Davis Clarence Davis Harold Hart Harold Hart Rick Jennings Carl Garrett Arthur Whittington Ira Matthews	15 44 34 KIC No. 30 29 27 38 36 20 29 19 32 16 23 27 18 19 18 17 16 21 23 35	570 1777 KOFF RE Yds. 852 588 748 809 975 461 608 405 802 382 574 734 464 504 466 518 417 420 473 873	5.2 TURNS Avg. 28.4 20.3 27.7 21.2 27.0 23.1 21.0 21.3 25.1 23.9 25.0 27.2 25.8 26.5 25.9 30.5 26.1 20.0 20.6 24.9	3 0 TD 0 0 0 0 0 0 0 0 0 0 0 0 0 0 0 0 0	93 19 LR 78 36 87 59 50 35 29 60 39 62 44 49 76 67 102 55 31 34
2008 2009 1960 1961 1962 1963 1964 1965 1966 1967 1968 1969 1970 1971 1972 1973 1974 1975 1976 1977 1978	Johnnie Lee Higgins Johnnie Lee Higgins Johnnie Lee Higgins Johnnie Lee Higgins Jack Larscheid George Fleming Bo Roberson Bo Roberson Bo Roberson Larry Todd Pervis Atkins Dave Grayson George Atkinson George Atkinson George Atkinson Clarence Davis Clarence Davis Clarence Davis Harold Hart Harold Hart Harold Hart Arthur Whittington Ira Matthews Ira Matthews	15 44 34 KIC No. 30 29 27 38 36 20 29 19 32 16 23 27 18 19 18 17 16 21 23 35 29	570 1777 KOFF RE Yds. 852 588 748 809 975 461 608 405 802 382 574 734 464 504 466 518 417 420 473 873 585	5.2 TURNS Avg. 28.4 20.3 27.7 21.2 27.0 23.1 21.0 21.3 25.1 23.9 25.0 27.2 25.8 26.5 25.9 30.5 26.1 20.0 20.6 24.9 20.2	3 0 TD 0 0 0 1 0 0 0 0 0 0 0 0 0 0 0 0 0 0 0	93 19 LR 78 36 87 59 50 35 29 60 39 62 44 49 76 67 102 55 31 34 41
2008 2009 1960 1961 1962 1963 1964 1965 1966 1967 1968 1969 1970 1971 1972 1973 1974 1975 1977 1978 1979 1979 1979 1980 1980	Johnnie Lee Higgins Johnnie Lee Higgins Johnnie Lee Higgins Johnnie Lee Higgins Jack Larscheid George Fleming Bo Roberson Bo Roberson Bo Roberson Larry Todd Pervis Atkins Dave Grayson George Atkinson George Atkinson George Atkinson Clarence Davis Clarence Davis Clarence Davis Harold Hart Harold Hart Rick Jennings Carl Garrett Arthur Whittington Ira Matthews Ira Matthews Arthur Whittington	15 44 34 KIC No. 30 29 27 38 36 20 29 19 32 16 23 27 18 19 18 17 16 21 23 35 29 25 14 21	570 1777 KOFF RE Yds. 852 588 748 809 975 461 608 405 802 382 574 734 464 504 466 518 417 420 473 873 585 563	5.2 TURNS Avg. 28.4 20.3 27.7 21.2 27.0 23.1 21.0 21.3 25.1 23.9 25.0 27.2 25.8 26.5 25.9 30.5 26.1 20.0 20.6 24.9 20.2 22.5 28.4 22.1	3 0	93 19 LR 78 36 87 58 59 50 35 29 60 39 62 44 49 76 67 102 55 31 34 104 45 47
2008 2009 1960 1961 1962 1963 1964 1965 1966 1967 1968 1969 1970 1971 1972 1973 1974 1975 1976 1977 1978 1979 1980 1981 1982	Johnnie Lee Higgins Johnnie Lee Higgins Johnnie Lee Higgins Johnnie Lee Higgins Jack Larscheid George Fleming Bo Roberson Bo Roberson Bo Roberson Bo Roberson George Atkinson George Atkinson George Atkinson George Atkinson Clarence Davis Harold Hart Harold Hart Harold Hart Rick Jennings Carl Garrett Arthur Whittington Ira Matthews Ira Matthews Arthur Whittington Greg Pruitt	15 44 34 KIC No. 30 29 27 38 36 20 29 19 32 16 23 27 18 19 18 17 16 21 23 35 29 25 14	570 1777 KOFF RE Yds. 852 588 748 809 975 461 608 405 802 382 574 734 464 504 466 518 417 420 473 873 585 563 371	5.2 TURNS Avg. 28.4 20.3 27.7 21.2 27.0 23.1 21.0 21.3 25.1 23.9 25.0 27.2 25.8 26.5 25.9 30.5 26.1 20.0 20.6 24.9 20.2 22.5 28.4	3 0 TD 0 0 0 0 0 0 0 0 0 0 0 0 0 0 0 0 0	93 19 LR 78 36 87 59 50 35 29 60 39 62 44 49 76 67 102 55 31 34 104 45 47
2008 2009 1960 1961 1962 1963 1964 1965 1966 1967 1968 1969 1970 1971 1972 1973 1974 1975 1976 1977 1978 1979 1980 1980 1981 1982 1984 1985	Johnnie Lee Higgins Johnnie Lee Higgins Johnnie Lee Higgins Johnnie Lee Higgins Jack Larscheid George Fleming Bo Roberson Bo Roberson Bo Roberson Larry Todd Pervis Atkins Dave Grayson George Atkinson George Atkinson George Atkinson Clarence Davis Clarence Davis Clarence Davis Clarence Davis Harold Hart Harold Hart Harold Hart Harold Hart Harold Hart Whittington Ira Matthews Ira Matthews Arthur Whittington Greg Pruitt Cle Montgomery Dokie Williams Fulton Walker	15 44 34 KIC No. 30 29 27 38 36 20 29 19 32 16 23 27 18 19 18 17 16 21 23 35 29 25 14 21 24 21	570 1777 KOFF RE Yds. 852 588 748 809 975 461 608 405 802 382 574 734 464 504 466 518 417 420 473 873 585 563 371 464	5.2 TURNS Avg. 28.4 20.3 27.7 21.2 27.0 23.1 21.0 21.3 25.1 23.9 25.0 27.2 25.8 26.5 25.9 30.5 26.1 20.0 20.6 24.9 20.2 22.5 28.4 22.1 25.9 22.2	3 0	93 19 LR 78 36 87 59 50 35 29 60 39 62 44 49 76 67 102 55 31 34 104 45 47 58
2008 2009 1960 1961 1962 1963 1964 1965 1966 1967 1969 1970 1971 1972 1973 1974 1975 1976 1977 1978 1979 1980 1981 1983 1984	Johnnie Lee Higgins Johnnie Lee Higgins Johnnie Lee Higgins Johnnie Lee Higgins Jack Larscheid George Fleming Bo Roberson Bo Roberson Bo Roberson Larry Todd Pervis Atkins Dave Grayson George Atkinson George Atkinson George Atkinson Clarence Davis Clarence Davis Clarence Davis Harold Hart Harold Hart Harold Hart Arthur Whittington Ira Matthews Ira Matthews Arthur Whittington Greg Pruitt Cle Montgomery Dokie Williams	15 44 34 KIC No. 30 29 27 38 36 20 29 19 32 16 23 27 18 19 18 17 16 21 23 35 29 25 14	570 1777 KOFF RE Yds. 852 588 748 809 975 461 608 405 802 382 574 734 464 504 466 518 417 420 473 873 585 563 371 464 621	5.2 TURNS Avg. 28.4 20.3 27.7 21.2 27.0 23.1 21.0 21.3 25.1 23.9 25.0 27.2 25.8 26.5 25.9 30.5 26.1 20.0 20.6 24.9 20.2 22.5 28.4 22.1 25.9	3 0 TD 0 0 0 0 0 0 0 0 0 0 0 0 0 0 0 0 0	93 19 LR 78 36 87 58 59 50 35 29 60 39 62 44 49 76 67 102 55 31 34 104 45 47 58 62

1987	Vance Mueller	27	588	21.8	0
1988	Tim Brown	41	1098	26.8	1
1989	Stefon Adams	22	425	19.3	0
1990	Jamie Holland	32	655	20.5	0
1991	Jamie Holland	22	421	19.1	0
1992	Alexander Wright	18	325	18.1	0
1993	Raghib Ismail	25	605	24.2	0
1994	Raghib Ismail	43	923	21.5	0
1995	Raghib Ismail	36	706	19.6	0
1996	Carl Kidd	29	622	21.4	0
1997	Desmond Howard	61	1318	21.6	0
1998	Desmond Howard	49	1040	21.1	0
1999	Napoleon Kaufman	42	831	19.8	0
2000	David Dunn	44	1073	24.4	1
2001	Terry Kirby	46	1066	23.2	1
2002	Marcus Knight	29	705	25.5	0
2003	Doug Gabriel	29	646	22.3	1
2004	Doug Gabriel	53	1140	21.5	0
2005	Chris Carr	73	1752	24.0	0
2006	Chris Carr	69	1762	25.5	0
2007	Chris Carr	59	1327	25.5	0
2008	Johnnie Lee Higgins	36	842	23.4	0
2009	Jonathan Holland	28	550	19.6	0
			PUNTIN	G	
		Na	Yds.		LP
4000		No.		Avg.	
1960	Wayne Crow	76	2958	38.9	72
1961	Wayne Crow	61	2613	42.8	77
1962	Cotton Davidson	40	1569	39.2	64
1963	Mike Mercer	75	3007	40.0	53
1964		58			
	Mike Mercer		2446	42.1	67
1965	Mike Mercer	75	3079	41.1	70
1966	Mike Eischeid	64	2703	42.2	56
1967	Mike Eischeid	76	3364	44.3	62
1968	Mike Eischeid	64	2788	43.6	72
1969	Mike Eischeid		2944		
		69		42.7	58
1970	Mike Eischeid	79	3121	39.5	57
1971	Jerry DePoyster	57	2013	39.4	56
1972	Jerry DePoyster	55	2031	36.9	57
1973	Ray Guy	69	3127	45.3	72
1974		74	3124	42.2	66
	Ray Guy				
1975	Ray Guy	68	2979	43.8	64
1976	Ray Guy	67	2785	41.6	66
1977	Ray Guy	59	2552	43.3	74
1978	Ray Guy	81	3462	42.7	69
1979	Ray Guy	69	2939	42.6	71
1980	Ray Guy	71	3099	43.6	66
1981	Ray Guy	96	4195	43.7	69
1982	Ray Guy	47	1839	39.1	57
1983	Ray Guy	79	3384	42.8	67
1984	Ray Guy	91	3809	41.9	63
1985	Ray Guy	89	3627	40.8	68
1986	Ray Guy	90	3620	40.2	64
1987	Stan Talley	56	2277	40.7	63
1988	Jeff Gossett	91	3804	41.8	58
1989	Jeff Gossett	67	2711	40.5	60
1990	Jeff Gossett	60	2315	38.6	57
1991	Jeff Gossett	67	2961	44.2	61
1992	Jeff Gossett	77	3255	42.3	56
1993					
				/11 Q	
	Jeff Gossett	71	2971	41.8	61
1994	Jeff Gossett Jeff Gossett	71 77	2971 3377	43.9	61 65
	Jeff Gossett	71	2971 3377 3089		61
1994	Jeff Gossett Jeff Gossett	71 77	2971 3377	43.9	61 65
1994 1995 1996	Jeff Gossett Jeff Gossett Jeff Gossett Jeff Gossett	71 77 75 57	2971 3377 3089 2264	43.9 41.2 39.7	61 65 60 64
1994 1995 1996 1997	Jeff Gossett Jeff Gossett Jeff Gossett Jeff Gossett Leo Araguz	71 77 75 57 93	2971 3377 3089 2264 4189	43.9 41.2 39.7 45.0	61 65 60 64 63
1994 1995 1996 1997 1998	Jeff Gossett Jeff Gossett Jeff Gossett Jeff Gossett Leo Araguz Leo Araguz	71 77 75 57 93 98	2971 3377 3089 2264 4189 4256	43.9 41.2 39.7 45.0 43.4	61 65 60 64 63 64
1994 1995 1996 1997 1998 1999	Jeff Gossett Jeff Gossett Jeff Gossett Jeff Gossett Leo Araguz Leo Araguz Leo Araguz	71 77 75 57 93 98 76	2971 3377 3089 2264 4189 4256 3045	43.9 41.2 39.7 45.0 43.4 40.1	61 65 60 64 63 64 56
1994 1995 1996 1997 1998 1999 2000	Jeff Gossett Jeff Gossett Jeff Gossett Jeff Gossett Leo Araguz Leo Araguz Leo Araguz Shane Lechler	71 77 75 57 93 98 76 65	2971 3377 3089 2264 4189 4256 3045 2984	43.9 41.2 39.7 45.0 43.4 40.1 45.9	61 65 60 64 63 64 56
1994 1995 1996 1997 1998 1999 2000 2001	Jeff Gossett Jeff Gossett Jeff Gossett Jeff Gossett Leo Araguz Leo Araguz Leo Araguz Shane Lechler Shane Lechler	71 77 75 57 93 98 76 65 73	2971 3377 3089 2264 4189 4256 3045 2984 3375	43.9 41.2 39.7 45.0 43.4 40.1 45.9 46.2	61 65 60 64 63 64 56 69 65
1994 1995 1996 1997 1998 1999 2000	Jeff Gossett Jeff Gossett Jeff Gossett Jeff Gossett Leo Araguz Leo Araguz Leo Araguz Shane Lechler	71 77 75 57 93 98 76 65	2971 3377 3089 2264 4189 4256 3045 2984	43.9 41.2 39.7 45.0 43.4 40.1 45.9	61 65 60 64 63 64 56
1994 1995 1996 1997 1998 1999 2000 2001 2002	Jeff Gossett Jeff Gossett Jeff Gossett Leo Araguz Leo Araguz Leo Araguz Shane Lechler Shane Lechler Shane Lechler	71 77 75 57 93 98 76 65 73 53	2971 3377 3089 2264 4189 4256 3045 2984 3375 2251	43.9 41.2 39.7 45.0 43.4 40.1 45.9 46.2 42.3	61 65 60 64 63 64 56 69 65 70
1994 1995 1996 1997 1998 1999 2000 2001 2002 2003	Jeff Gossett Jeff Gossett Jeff Gossett Jeff Gossett Leo Araguz Leo Araguz Leo Araguz Shane Lechler Shane Lechler Shane Lechler	71 77 75 57 93 98 76 65 73 53	2971 3377 3089 2264 4189 4256 3045 2984 3375 2251 4503	43.9 41.2 39.7 45.0 43.4 40.1 45.9 46.2 42.3 46.9	61 65 60 64 63 64 56 69 65 70
1994 1995 1996 1997 1998 1999 2000 2001 2002 2003 2004	Jeff Gossett Jeff Gossett Jeff Gossett Jeff Gossett Leo Araguz Leo Araguz Leo Araguz Shane Lechler Shane Lechler Shane Lechler Shane Lechler Shane Lechler	71 77 75 57 93 98 76 65 73 53 96 73	2971 3377 3089 2264 4189 4256 3045 2984 3375 2251 4503 3409	43.9 41.2 39.7 45.0 43.4 40.1 45.9 46.2 42.3 46.9 46.7	61 65 60 64 63 64 56 69 65 70 73
1994 1995 1996 1997 1998 1999 2000 2001 2002 2003 2004 2005	Jeff Gossett Jeff Gossett Jeff Gossett Leo Araguz Leo Araguz Leo Araguz Shane Lechler Shane Lechler Shane Lechler Shane Lechler Shane Lechler Shane Lechler	71 77 75 57 93 98 76 65 73 53 96 73	2971 3377 3089 2264 4189 4256 3045 2984 3375 2251 4503 3409 3744	43.9 41.2 39.7 45.0 43.4 40.1 45.9 46.2 42.3 46.9 46.7 45.7	61 65 60 64 63 64 56 69 65 70 73 67
1994 1995 1996 1997 1998 1999 2000 2001 2002 2003 2004 2005 2006	Jeff Gossett Jeff Gossett Jeff Gossett Jeff Gossett Leo Araguz Leo Araguz Leo Araguz Shane Lechler	71 77 75 57 93 98 76 65 73 53 96 73 82	2971 3377 3089 2264 4189 4256 3045 2984 3375 2251 4503 3409 3744 3660	43.9 41.2 39.7 45.0 43.4 40.1 45.9 46.2 42.3 46.9 46.7 45.7	61 65 60 64 63 64 56 69 65 70 73 67 64 67
1994 1995 1996 1997 1998 1999 2000 2001 2002 2003 2004 2005 2006 2007	Jeff Gossett Jeff Gossett Jeff Gossett Jeff Gossett Leo Araguz Leo Araguz Leo Araguz Shane Lechler	71 77 75 57 93 98 76 65 73 53 96 73 82 77	2971 3377 3089 2264 4189 4256 3045 2984 3375 2251 4503 3409 3744 3660 3585	43.9 41.2 39.7 45.0 43.4 40.1 45.9 46.2 42.3 46.9 46.7 45.7 47.5 49.1	61 65 60 64 63 64 56 69 65 70 73 67 64 67
1994 1995 1996 1997 1998 1999 2000 2001 2002 2003 2004 2005 2006	Jeff Gossett Jeff Gossett Jeff Gossett Jeff Gossett Leo Araguz Leo Araguz Leo Araguz Shane Lechler	71 77 75 57 93 98 76 65 73 53 96 73 82	2971 3377 3089 2264 4189 4256 3045 2984 3375 2251 4503 3409 3744 3660	43.9 41.2 39.7 45.0 43.4 40.1 45.9 46.2 42.3 46.9 46.7 45.7	61 65 60 64 63 64 56 69 65 70 73 67 64 67
1994 1995 1996 1997 1998 1999 2000 2001 2002 2003 2004 2005 2006 2007	Jeff Gossett Jeff Gossett Jeff Gossett Jeff Gossett Leo Araguz Leo Araguz Leo Araguz Shane Lechler	71 77 75 57 93 98 76 65 73 53 96 73 82 77	2971 3377 3089 2264 4189 4256 3045 2984 3375 2251 4503 3409 3744 3660 3585	43.9 41.2 39.7 45.0 43.4 40.1 45.9 46.2 42.3 46.9 46.7 45.7 47.5 49.1	61 65 60 64 63 64 56 69 65 70 73 67 64 67

RAIDERS SUPERLATIVES

	SEASO	an a	158	Clem Daniels	12-22-63 vs. Houston
	1,000 YARDS		156	Marcus Allen	12-5-82 vs. Seattle
Yds.	Name	Year	156	Marcus Allen	12-1-85 at Atlanta
1,759	Marcus Allen	1985	156	Tyrone Wheatley	10-22-00 vs. Seattle
1,294 1,273	Napoleon Kaufman Mark van Eeghen	1997 1977	155 152	Marcus Allen Napoleon Kaufman	12-2-84 at Miami 11-29-98 vs. Washington
1,168	Marcus Allen	1984	151	Mark van Eeghen	9-17-78 at Green Bay
1,114	Harvey Williams	1995	149	Larry Todd	11-7-65 at Houston
1,100	Marv Hubbard	1972	146	Charlie Smith	11-12-72 at Cincinnati
1,099	Clem Daniels	1963	146	Tyrone Wheatley	12-16-00 at Seattle
1,080 1,046	Mark van Eeghen Tyrone Wheatley	1978 2000	146 144	Justin Fargas Clem Daniels	12-2-07 vs. Denver 12-20-64 vs. San Diego
1,046	LaMont Jordan	2005	144	Bo Jackson	10-29-89 vs. Washington
1,014	Marcus Allen	1983	143	Marv Hubbard	12-5-71 at Atlanta
1,012	Mark van Eeghen	1976	143	Mark van Eeghen	10-23-77 at N.Y. Jets
1,009	Justin Fargas	2007	143 143	Mark van Eeghen Napoleon Kaufman	11-28-77 vs. Buffalo 10-25-98 vs. Cincinnati
	1,000 YARDS F	RECEIVING	141	Tony Teresa	11-13-60 vs. Buffalo
Yds.	Name	Year	140	Napoleon Kaufman	9-14-97 at Atlanta
1,408	Tim Brown	1997	139	Napoleon Kaufman	9-13-98 vs. N.Y. Giants
1,361	Art Powell	1964	139 138	Justin Fargas	11-25-07 at Kansas City
1,344 1,342	Tim Brown Tim Brown	1999 1995	136	Kenny King Kenny King	10-12-80 vs. San Diego 9-21-80 vs. Washington
1,342	Tim Brown	1994	136	Marcus Allen	9-13-87 at Green Bay
1,304	Art Powell	1963	136	Joe Aska	10-6-96 at N.Y. Jets
1,260	Warren Wells	1968	135	Marcus Allen	11-17-85 vs. Cincinnati
1,247	Todd Christensen	1983	135 135	Marcus Allen Charlie Garner	12-8-85 at Denver 12-28-02 vs. Kansas City
1,211 1,180	Jerry Rice Tim Brown	2002 1993	134	Arthur Whittington	11-5-78 at Kansas City
1,165	Tim Brown	2001	134	Harvey Williams	11-5-95 at Cincinnati
1,153	Todd Christensen	1986	134	Zack Crockett	1-2-05 vs. Jacksonville
1,139	Jerry Rice	2001	133	Mark van Eeghen	11-21-76 at Philadelphia
1,137	Warren Wells Tim Brown	1969 2000	133 132	Michael Bush LaMont Jordan	12-20-09 at Denver 12-18-05 vs. Cleveland
1,128 1,111	Cliff Branch	1976	129	Bo Jackson	12-10-90 at Detroit
1,104	Tim Brown	1996	128	Harvey Williams	10-30-94 vs. Houston
1,092	Cliff Branch	1974	128	LaMont Jordan	10-1-06 vs. Cleveland
1,069	Mervyn Fernandez Fred Biletnikoff	1989	127 126	Charlie Garner Marcus Allen	9-8-02 vs. Seattle 1-2-83 at San Diego
1,037 1,026	Art Powell	1968 1966	126	Marcus Allen	10-6-85 vs. Kansas City
1,012	Tim Brown	1998	126	Napoleon Kaufman	9-21-97 at N.Y. Jets
1,007	Todd Christensen	1984	126	LaMont Jordan	10-2-05 vs. Dallas
1,005	Randy Moss	2005	125 123	Marv Hubbard Pete Banaszak	9-24-72 at Green Bay 10-26-69 at San Diego
	3,000 YARDS	DASSING	123	Marcus Allen	12-23-85 at Rams
Yds.	Name	Year	122	LaMont Jordan	10-23-05 vs. Buffalo
4,689	Rich Gannon	2002	122	Clem Daniels	11-3-63 vs. Kansas City
3,917	Jeff George	1997	122 122	Marv Hubbard Napoleon Kaufman	10-15-72 vs. Buffalo 12-19-99 vs. Tampa Bay
3,840 3,828	Rich Gannon Rich Gannon	1999 2001	122	Dominic Rhodes	12-19-99 vs. Tampa Bay 12-30-07 vs. San Diego
3,759	Kerry Collins	2005	121	Marv Hubbard	12-2-73 at Houston
3,615	Ken Stabler	1979	121	LaMont Jordan	9-23-07 vs Cleveland
3,495	Kerry Collins	2004	120	Clarence Davis	11-16-75 vs. Cleveland
3,430 3,334	Rich Gannon Jeff Hostetler	2000 1994	119 119	Marcus Allen Michael Bush	11-10-85 at San Diego 11-15-09 vs. Kansas City
3,302	Daryle Lamonica	1969	118	Charlie Smith	11-24-68 at Cincinnati
3,245	Daryle Lamonica	1968	118	Marv Hubbard	12-11-72 vs. N.Y. Jets
3,242	Jeff Hostetler	1993	118	Frank Hawkins Mary Hubbard	10-23-83 at Dallas 10-27-74 at San Francisco
3,228	Daryle Lamonica	1967	117 117	Bo Jackson	12-16-90 vs. Cincinnati
	SINGLE (SAME	117	Amos Zereoue	10-3-04 at Houston (Texans)
	100 YARDS F	RUSHING	116	Clarence Davis	10-6-74 at Cleveland
Yds.	Name	Game	116	Mark van Eeghen	10-3-77 at Kansas City
227 221	Napoleon Kaufman Bo Jackson	10-19-97 vs. Denver 11-30-87 at Seattle	116 116	Marcus Allen Napoleon Kaufman	9-12-82 at San Francisco 9-22-96 vs. San Diego
200	Clem Daniels	10-20-63 vs. N.Y. Jets	116	Napoleon Kaufman	9-27-98 at Dallas
187	Clem Daniels	12-9-62 at Houston	115	Clem Daniels	9-26-65 vs. Houston
187	Hewritt Dixon	9-29-68 at Houston	115	Mary Hubbard	12-8-73 vs. Kansas City
179	Justin Fargas	9-30-07 at Miami 12-28-08 at Tampa Bay	115 115	Mark van Eeghen Dominic Rhodes	12-21-80 at N.Y. Giants 12-23-07 at Jacksonville
177 173	Michael Bush Marcus Allen	12-28-08 at lampa Bay 11-24-85 vs. Denver	114	Mark van Eeghen	10-9-77 at Cleveland
167	Clem Daniels	10-25-64 vs. Denver	114	Bo Jackson	12-10-89 vs. Phoenix
164	Hewritt Dixon	10-19-70 vs. Washington	113	Clem Daniels	10-8-65 at Boston
164	Darren McFadden	9-14-08 at Kansas City	112 112	Mark van Eeghen Napoleon Kaufman	12-11-77 vs. Minnesota 10-26-97 at Seattle
162 160	Napoleon Kaufman Harvey Williams	9-28-97 vs. St. Louis 10-8-95 vs. Seattle	112	Tyrone Wheatley	11-5-00 vs. Kansas City
159	Bo Jackson	11-5-89 vs. Cincinnati	111	Marv Hubbard	11-10-74 vs. Detroit
159	LaMont Jordan	9-16-07 at Denver	111	Marcus Allen	10-28-85 vs. San Diego

CAREER TOTAL

	100-YARD RUSHING GAMES	
Gms.	Name	Yrs. Played
22	Marcus Allen	1982-92
14	Clem Daniels	1961-67
14	Napoleon Kaufman	1995-00
10	Marv Hubbard	1969-75
8	Mark van Eeghen	1974-81
7	Bo Jackson	1987-90
7	Tyrone Wheatley	1999-04
6	LaMont Jordan	2005-07
5	Clarence Davis ²⁰	1971-78
5	Harvey Williams	1994-98
5	Justin Fargas	2003-09
4	Hewritt Dixon	1966-70
4	Kenny King	1980-85
3	Charlie Smith	1968-74
3	Charlie Garner	2001-03
3	Michael Bush	2008-09
2	Eric Dickerson	1992
2	Dominic Rhodes	2007
1	Pete Banaszak	1966-78
1	Wayne Crow	1960-61
1	Tony Teresa	1960
1	Larry Todd	1965-70
1	Arthur Whittington	1978-81
1	Booker Russell	1978-79
1	Frank Hawkins	1981-87
1	Joe Aska	1995-97
1	Zack Crockett	1999-06
1	Amos Zereoue	2004
1	Darren McFadden	2008-09
135	By 29 Backs	

100 YARDS RECEIVING

Yds.	Name	Game
247	Art Powell	12-22-63 vs. Houston
206	Art Powell	10-8-65 at Boston
198	Warren Wells	10-11-70 vs. Denver
193	Jessie Hester	11-30-86 vs. Philadelphia

190	Tim Brown	10-24-99 vs. N.Y. Jets
183	Tim Brown	12-5-93 at Buffalo
181	Art Powell	9-7-63 at Houston
179	Rod Barksdale	12-21-86 vs. Indianapolis
173	Tim Brown	1-2-94 vs. Denver
173	Marcus Allen	10-7-84 vs. Seattle
173	Todd Christensen	11-20-86 at San Diego
172	Clem Daniels	9-15-63 vs. Buffalo
172	Tim Brown	10-8-00 at San Francisco
167	Cliff Branch	10-10-76 at San Diego
164	Tim Brown	12-21-97 vs. Jacksonville
163	Warren Wells	12-8-68 vs. Denver
163	Cliff Branch	11-7-76 at Chicago
163	Tim Brown	11-2-97 at Carolina
161	Tim Brown	11-19-95 vs. Dallas
159	Jerry Rice	12-22-03 vs. Green Bay
158	Fred Biletnikoff	11-23-67 at Kansas City
158	Todd Christensen	11-2-86 vs. Denver
158	Tim Brown	8-31-97 at Tennessee
156	Tim Brown	8-31-97 at Tennessee 10-31-93 vs. San Diego
156	Cliff Branch	9-16-79 at Seattle
156	Tim Brown	10-1-95 at N.Y. Jets
155	Cliff Branch	11-30-75 vs. Atlanta
155	Dick Dorsey	12-2-62 at San Diego
155	Mervyn Fernandez	10-23-88 at New Orleans
155	Tim Brown	9-8-97 vs. Kansas City
153	Tim Brown	9-21-97 at N.Y. Jets
152	Warren Wells	11-30-69 at N.Y. Jets
152	Art Powell	10-25-64 vs. Denver
152	Todd Christensen	10-16-83 at Seattle
150	Art Powell	9-22-63 vs. Boston
150	Tim Brown	12-3-95 vs. Kansas City
148	Fred Biletnikoff	10-17-71 vs. Philadelphia
148	James Jett	9-21-97 at N.Y. Jets 12-19-04 vs. Tennessee
148	Jerry Porter	12-19-04 vs. Tennessee
147	Willie Gault	11-5-89 vs. Cincinnati
145	Tim Brown	10-14-01 at Indianapolis
144	Fred Biletnikoff	11-3-68 vs. Kansas City
144	Jerry Rice	9-29-02 vs. Tennessee
144	Tim Brown	12-28-02 vs. Kansas City
143	Art Powell	11-29-64 at Denver
143	Dokie Williams	9-28-86 vs. San Diego
143	Tim Brown	10-8-95 vs. Seattle
142	Jerry Porter	11-20-05 at Washington
141	Art Powell	10-10-64 at N.Y. Jets
141	Ronald Curry	12-5-04 vs. Kansas City
140	Todd Christensen	12-1-83 at San Diego
140	Tim Brown	12-26-98 vs. Kansas City
139	Zach Miller	10-18-09 vs. Philadelphia
138 138	James Jett	11-21-93 at San Diego
	Cliff Branch	12-1-74 vs. New England
138 137	Cliff Branch Fred Biletnikoff	9-19-82 at Atlanta 11-24-68 at Cincinnati
136 136	Warren Wells	11-2-69 at Cincinnati 10-3-76 at New England
136	Dave Casper Todd Christensen	12-18-83 vs. San Diego
136	Tim Brown	9-18-94 at Denver
135	Art Powell	9-13-64 vs. Boston
135	Cliff Branch	10-24-76 vs. Green Bay
135	Daryl Hobbs	9-24-95 vs. Philadelphia
135	Jerry Porter	11-28-04 at Denver
134	Todd Christensen	10-28-85 vs. San Diego
134	Mike Dyal	12-3-89 vs. Denver
134	Mervyn Fernandez	9-23-90 vs. Pittsburgh
133	Art Powell	9-18-66 vs. Kansas City
133	Warren Wells	11-24-68 at Cincinnati
133	Tim Brown	9-9-01 at Kansas City
133	Jerry Rice	10-13-02 at San Diego
133	Ronald Curry	9-9-07 vs. Detroit
132	Art Powell	12-8-63 vs. San Diego
132	Fred Biletnikoff	9-20-69 vs. Miami
132	Cliff Branch	9-23-75 vs. Baltimore
132	James Lofton	12-6-87 vs. Buffalo
132	Tim Brown	11-20-94 vs. New Orleans
131	Dokie Williams	9-8-85 vs. N.Y. Jets
131	Willie Gault	9-10-89 vs. San Diego
131	Jerry Rice	11-18-01 vs. San Diego
130	James Lofton	9-18-88 vs. L.A. Rams
130	Mervyn Fernandez	10-7-90 at Buffalo
130	Tim Brown	10-23-94 vs. Atlanta
130	Randy Moss	9-8-05 at New England
129	Randy Moss	10-22-06 vs. Arizona
129	Hewritt Dixon	10-16-66 at Kansas City

129	Malcolm Barnwell	9-16-84 at Kansas City	112	James Lofton	12-13-87 at Kansas City
128	Fred Biletnikoff	10-31-71 vs. Kansas City	112	James Jett	10-13-96 vs. Detroit
128	Bob Chandler	12-21-81 at San Diego	112	Charlie Garner	9-7-03 at Tennessee
128	Cliff Branch	12-18-82 vs. L.A. Rams	111	Mike Siani	9-17-72 at Pittsburgh
128	James Lofton	11-8-87 at Minnesota	111	Mike Siani	9-16-73 at Minnesota
128	Louis Murphy	12-6-09 at Pittsburgh	111	Cliff Branch	12-12-82 at Kansas City
127	Art Powell	12-15-63 vs. Denver	111	Mervyn Fernandez	10-1-89 vs. Seattle
127	Warren Wells	9-27-70 at San Diego	110	Billy Cannon	10-10-64 at N.Y. Jets
127	Tim Brown	12-24-95 vs. Denver	110	Fred Biletnikoff	12-7-67 vs. N.Y. Jets
127	Tim Brown	9-13-98 vs. N.Y. Giants	110	Fred Biletnikoff	11-9-69 vs. Denver
127	Randy Moss	9-18-05 vs. Kansas City	110	Raymond Chester	10-19-70 vs. Washington
126	Cliff Branch	12-3-79 at New Orleans	110	Cliff Branch	11-28-76 vs. Tampa Bay
126	Tim Brown	11-4-96 vs. Denver	110	Jerry Rice	11-24-02 at Arizona
125	Warren Wells	11-3-68 vs. Kansas City	110	Tim Brown	9-28-03 vs. San Diego
125	Cliff Branch	11-17-74 vs. San Diego	110	Ronald Curry	11-28-04 at Denver
125	Cliff Branch	11-23-80 at Philadelphia	110	Zach Miller	12-27-09 at Cleveland
125	Mervyn Fernandez	12-24-89 at N.Y. Giants	109	Hewritt Dixon	11-25-64 vs. Denver
125	Raghib Ismail	10-22-95 vs. Indianapolis	109	Clem Daniels	11-7-65 at Houston
125	Tim Brown	11-30-97 vs. Miami	109	Art Powell	10-23-66 at N.Y. Jets
124	Cliff Branch	10-13-74 at San Diego	109	Billy Cannon	11-20-66 at Denver
124	Dave Casper	9-12-76 vs. Pittsburgh	109	Art Powell	12-11-66 vs. Denver
124	Todd Christensen	10-25-87 vs. Seattle	109	Fred Biletnikoff	10-22-67 at Boston
124	Mervyn Fernandez	9-24-89 at Denver	109	Fred Biletnikoff	11-17-68 vs. N.Y. Jets
123	Charles Hardy	12-4-60 vs. L.A. Chargers	109	Fred Biletnikoff	11-26-70 at Detroit
123	Cliff Branch	10-20-80 at Pittsburgh	109	Cliff Branch	9-16-79 at Seattle
123	Ethan Horton	11-17-91 vs. Seattle	109	Todd Christensen	12-1-85 at Atlanta
123	Randy Moss	10-2-05 vs. Dallas	109	Tim Brown	12-26-99 at San Diego
123	Jerry Porter	10-30-05 at Tennessee	108	Cliff Branch	11-3-74 at Denver
122	Derrick Ramsey	11-21-81 vs. San Diego	108	Mark van Eeghen	10-21-79 at N.Y. Jets
122	Dokie Williams	12-2-84 at Miami	108	Willie Gault	12-18-88 vs. Seattle
122	Steve Smith	9-26-88 at Denver	108	Jerry Rice	12-30-01 at Denver
122	Tim Brown	1-2-00 at Kansas City	107	Bo Roberson	11-11-62 vs. Houston
122	Tim Brown	11-13-00 at Denver	107	Fred Biletnikoff	10-6-68 vs. Boston
121	Art Powell	10-16-64 at Boston	107	Raymond Chester	10-25-70 vs. Pittsburgh
121	Fred Biletnikoff	11-24-74 vs. Denver	107	Morris Bradshaw	9-10-78 at San Diego
121	Tim Brown	9-26-99 vs. Chicago	107	Dokie Williams	11-9-86 at Dallas
120	Todd Christensen	9-24-84 vs. San Diego	107	Mervyn Fernandez	10-28-91 at Kansas City
120	Tim Brown	9-22-96 vs. San Diego	107	Tim Brown	12-18-94 at Seattle
120	Ronald Curry	11-18-07 at Minnesota	107	Tim Brown	10-26-97 at Seattle
119	Fred Biletnikoff	10-4-69 at Miami	106	Warren Wells	9-21-68 at Miami
119	Mervyn Fernandez	12-10-89 vs. Phoenix	106	Tim Brown	12-8-91 vs. Buffalo
118	Fred Biletnikoff	10-24-65 vs. Boston	106	Rickey Dudley	9-28-97 vs. St. Louis
118	Warren Wells	10-27-68 vs. Cincinnati	106	James Jett	12-20-98 at San Diego
118	Jerry Rice	9-28-03 vs. San Diego	106	Ronald Curry	12-23-06 vs. Kansas City
117	James Jett	11-28-93 at Cincinnati	105	Jack Larscheid	9-11-60 vs. Houston
117	Willie Gault	12-22-90 at Minnesota	105	Warren Wells	11-16-69 vs. San Diego
117	Tim Brown	11-14-99 vs. San Diego	105	Fred Biletnikoff	11-11-73 vs. Pittsburgh
117	Andre Rison	11-13-00 at Denver	105	Todd Christensen	9-28-86 vs. San Diego
117	Tim Brown	11-25-01 at N.Y. Giants	105	Rickey Dudley	12-8-98 at Baltimore
117	Jerry Porter	10-6-02 at Buffalo	104	Alexander Wright	12-19-93 vs. Tampa Bay
116	Tim Brown	10-18-93 at Denver	104	Art Powell	9-2-66 at Miami
116	Tony Teresa	9 -11-60 vs. Houston	104	Dave Casper	10-10-76 at San Diego
116	Art Powell	12-12-65 vs. N.Y. Jets	104	Marcus Allen	10-30-83 vs. Seattle
116	Art Powell	11-24-66 vs. Buffalo	104	Todd Christensen	12-21-86 vs. Indianapolis
116	Fred Biletnikoff	10-22-73 at Denver	104	Mervyn Fernandez	10-2-88 vs. Cincinnati
116	Mike Siani	10-22-73 at Denver	104	Tim Brown	9-13-92 at Cincinnati
116	Todd Christensen	9-12-85 at Kansas City	104	Tim Brown	12-6-98 vs. Miami
116	Rickey Dudley	11-9-97 vs. New Orleans	104	Doug Jolley	12-8-02 at San Diego
116	James Jett	9-20-98 vs. Denver	103	Cliff Branch	10-31-76 vs. Denver
116	Randy Moss	12-31-05 vs. N.Y. Giants	103	Sam Graddy	9-9-91 at Houston
115	Bo Roberson	10-16-64 at Boston	103	Jerry Rice	11-11-02 at Denver
115	Fred Biletnikoff	11-22-70 vs. San Diego	102	Warren Wells	12-7-69 vs. Cincinnati
115	Cliff Branch	11-13-77 vs. Houston	102	Cliff Branch	11-10-74 vs. Detroit
114	Billy Cannon	9-17-67 vs. Boston	102	Marcus Allen	9-7-86 at Denver
114	Todd Christensen	11-13-83 vs. Denver	102	Willie Gault	
					10-2-88 vs. Cincinnati
114	Fred Biletnikoff	11-5-72 at Kansas City	102	Mervyn Fernandez	11-19-89 at Houston
114	Tim Brown	11-28-88 at Seattle	102	Tim Brown	12-17-95 at Seattle
114	Sam Graddy	9-20-92 vs. Cleveland	101	Clem Daniels	10-29-67 vs. San Diego
114	Tim Brown	10-7-01 vs. Dallas	101	Warren Wells	10-19-69 vs. Buffalo
113	Warren Wells	12-15-68 at San Diego	101	Dave Casper	10-3-77 at Kansas City
113	Fred Biletnikoff	9-20-70 at Cincinnati	101	Willie Gault	12-10-90 at Detroit
113	Fred Biletnikoff	11-23-75 at Washington	101	Doug Gabriel	10-23-05 vs. Buffalo
113	Dokie Williams	11-16-86 vs. Cleveland	100	Dave Casper	9-10-78 at San Diego
113	James Lofton	10-9-88 vs. Miami	100	Napoleon Kaufman	10-5-97 vs. San Diego
113		12-18-88 vs. Seattle	100		9-25-05 at Philadelphia
	Mervyn Fernandez			Courtney Anderson	9-25-05 at Philadelphia 12-31-05 vs. N.Y. Giants
113	Tim Brown	10-31-99 vs. Miami	100	Doug Gabriel	12-31-05 VS. IN. T. GIANTS
113	Jerry Rice	12-8-02 at San Diego		400 WARR RECE:	//NO OAMEO
113	Jerry Porter	10-24-04 vs. New Orleans	_	100-YARD RECEIV	
112	Clem Daniels	10-30-66 at Boston	Gms.	Name	Yrs. Played
112	Cliff Branch	12-6-76 vs. Cincinnati	43	Tim Brown	1988-03
112	Dave Casper	11-5-78 at Kansas City	22	Cliff Branch	1972-85
112	Calvin Muhammad	10-2-83 at Washington	21	Fred Biletnikoff	1965-78
112	Todd Christensen	11-10-85 at San Diego	17	Art Powell	1963-66
-			1		

14 13 11 9 6	Todd Christensen Warren Wells Mervyn Fernandez Jerry Rice Willie Gault	1979-88 1967-70 1987-92 2001-04 1988-93
6	Dave Casper James Jett	1974-80,1984 1993-02
6	Jerry Porter	2000-06
5 5	Dokie Williams	1983-87
5 5	James Lofton Randy Moss	1987-88 2005-06
5	Ronald Curry	2002-08
4	Clem Daniels	1961-67
3	Billy Cannon	1964-69
3	Mike Siani	1972-77
3	Marcus Allen	1982-92
3	Rickey Dudley	1996-00
2	Raymond Chester Hewritt Dixon	1970-72,1978-81 1966-70
2	Bo Roberson	1962-65
2	Sam Graddy	1989-92
2	Doug Gabriel	2003-06
2	Zach Miller	2007-09
1	Morris Bradshaw	1974-81
1	Bob Chandler	1980-82
1	Dick Dorsey Charles Hardy	1962 1960-62
1	Jack Larscheid	1960-62
1	Derrick Ramsev	1978-82
1	Tony Teresa	1960
1	Mark van Eeghen	1974-81
1	Calvin Muhammad	1982-83
1	Malcolm Barnwell	1981-84
1	Jessie Hester	1985-87
1	Rod Barksdale Steve Smith	1986 1987-93
1	Mike Dyal	1989-90
i	Ethan Horton	1987, 1989-93
1	Alexander Wright	1992-94
1	Daryl Hobbs	1993-95
1	Raghib Ismail	1993-95
1	Napoleon Kaufman Andre Rison	1995-00 2000
1	Doug Jolley	2000-03
1	Charlie Garner	2001-03
i	Courtney Anderson	2004-06
1	Louis Murphy	2009
246	By 51 Receivers	
	300 YARDS PASSING	3

300 YARDS PAS	SCINC.

	300 YARDS PASSING			
Y	ds.	Name	Game	
42	24	Jeff Hostetler	10-31-93 vs. San Diego	
41	19	Cotton Davidson	10-25-64 vs. Denver	
40)7	Tom Flores	12-22-63 vs. Houston	
40)3	Rich Gannon	9-15-02 at Pittsburgh	
39	95	Todd Marinovich	9-20-92 vs. Cleveland	
38		Rich Gannon	11-13-00 at Denver	
38	31	Rich Gannon	9-29-02 vs. Tennessee	
38	30	Jay Schroeder	9-13-92 at Cincinnati	
37		Steve Beuerlein	9-18-88 vs. L.A. Rams	
37		Jeff George	9-21-97 vs. N.Y. Jets	
37		Jim Plunkett	10-2-83 at Washington	
37		Kerry Collins	12-19-04 vs. Tennessee	
36		Daryle Lamonica	10-27-68 at Cincinnati	
36		Marc Wilson	11-2-86 vs. Denver	
36		Jim Plunkett	11-30-86 vs. Philadelphia	
36		Daryle Lamonica	10-11-70 vs. Denver	
36		Jim Plunkett	9-24-84 vs. San Diego	
36		Ken Stabler	10-21-79 at N.Y. Jets	
36		Rich Gannon	10-20-02 vs. San Diego	
35		Cotton Davidson	11-22-64 vs. N.Y. Jets	
35		Rich Gannon	10-6-02 at Buffalo	
35		Daryle Lamonica	12-8-68 vs. Denver	
35		Jay Schroeder	12-18-88 vs. Seattle	
35		Rich Gannon	10-24-99 vs. N.Y. Jets	
	52	Rich Gannon	11-11-02 at Denver	
35		Kerry Collins	10-24-04 vs. New Orleans	
34		Daryle Lamonica	12-3-67 at San Diego	
34		Jim Plunkett	11-20-86 at San Diego	
34		Rich Gannon	9-28-03 vs. San Diego	
34		Marc Wilson	9-7-86 at Denver	
34		Kerry Collins	9-25-05 at Philadelphia	
34	14	Daryle Lamonica	9-21-68 at Miami	

344	Daunte Culpepper	11-18-07 at Minnesota
343	Ken Stabler	9-16-79 at Seattle
343	Kerry Collins	12-5-04 vs. Kansas City
342	Ken Stabler	9-12-76 vs. Pittsburgh
342	Ken Stabler	12-16-79 vs. Seattle
342	Rich Gannon	9-9-01 at Kansas City
342	Rich Gannon	12-2-02 vs. N.Y. Jets
340	Rich Gannon	11-24-02 at Arizona
339	Ken Stabler	10-10-76 at San Diego
339	Marc Wilson	12-13-87 at Kansas City
		11-28-04 at Denver
339	Kerry Collins	
338	Jeff Hostetler	9-18-94 at Denver
337	Cotton Davidson	10-16-64 vs. Boston
337	Marc Wilson	12-6-87 vs. Buffalo
336	Darvle Lamonica	12-17-67 vs. N.Y. Jets
335	Vince Evans	10-22-95 vs. Indianapolis
334	Rich Gannon	10-27-02 at Kansas City
333	Daryle Lamonica	11-30-69 at N.Y. Jets
333	Jeff Hostetler	10-8-95 vs. Seattle
333	Charlie Frye	12-27-09 at Cleveland
332	Marc Wilson	10-21-84 at San Diego
332	Rich Gannon	
		10-13-02 at St. Louis
331	Kerry Collins	12-31-05 vs. N.Y. Giants
328	Rich Gannon	12-8-02 at San Diego
324	Jay Schroeder	10-2-88 vs. Cincinnati
324	Rich Gannon	1-2-00 at Kansas City
322	Jim Plunkett	12-18-83 vs. San Diego
321		
	Jim Plunkett	11-28-82 at Cincinnati
319	Jeff Hostetler	12-5-94 at San Diego
318	Jim Plunkett	12-18-82 vs. L.A. Rams
318	Marc Wilson	10-23-83 at Dallas
317	Dan Pastorini	9-7-80 at Kansas City
316	Daryle Lamonica	10-29-67 vs. San Diego
315	Cotton Davidson	9-15-63 vs. Buffalo
314	Marc Wilson	9-28-86 vs. San Diego
313	Daryle Lamonica	10-19-69 vs. Buffalo
313	Ken Stabler	10-22-73 at Denver
313	Jim Plunkett	9-16-84 at Kansas City
313	Rich Gannon	12-30-01 at Denver
313	Josh McCown	9-9-07 vs. Detroit
311		
	Daryle Lamonica	11-17-68 vs. N.Y. Jets
311	Rich Gannon	11-18-01 vs. San Diego
310	Jeff Hostetler	1-2-94 vs. Denver
310	Jeff Hostetler	11-20-94 vs. New Orleans
310	Rich Gannon	10-8-00 at San Francisco
310	Kerry Collins	11-13-05 vs. Denver
	Marc Wilson	10-7-84 vs. Seattle
309		
308	Bruce Gradkowski	12-6-09 at Pittsburgh
307	Ken Stabler	9-10-78 at San Diego
305	Rich Gannon	9-12-04 at Pittsburgh
304	Ken Stabler	10-28-73 at Baltimore
304	Jeff George	11-2-97 at Carolina
303	Jim Plunkett	12-12-82 at Kansas City
303	Jim Plunkett	9-12-85 at Kansas City
303	Jeff George	9-13-98 vs. N.Y. Giants
302	Rich Gannon	12-2-01 vs. Arizona
301	Tom Flores	10-16-66 at Kansas City

300-YARD PASSING GAMES

300-YARD PASSING GAMES				
Gms.	Name	Yrs. Played		
20	Rich Gannon	1999-04		
10	Daryle Lamonica	1967-74		
10	Jim Plunkett	1978-86		
8	Ken Stabler	1970-79		
8	Marc Wilson	1980-87		
7	Kerry Collins	2004-05		
6	Jeff Hostetler	1993-95		
4	Cotton Davidson	1962-69		
3	Jay Schroeder	1988-92		
3	Jeff George	1997-98		
2	Tom Flores	1960-66		
1	Dan Pastorini	1980		
1	Steve Beuerlein	1988-90		
1	Todd Marinovich	1991-92		
1	Vince Evans	1987-95		
1	Daunte Culpepper	2007		
1	Josh McCown	2007		
1	Bruce Gradkowski	2009		
1	Charlie Frye	2009		
89	By 19 Passers			

RAIDERS IN PROFESSIONAL FOOTBALL HALL OF FAME



JIM OTTO

C MIAMI (FLA.) 15 YEARS JOINED RAIDERS: AFL DRAFT, 1959

Inducted into Pro Football Hall of Fame on Aug. 2, 1980...The only All-League center the American Football League ever had (1960-69)...Chosen to Hall of Fame AFL All-Star Team of the Decade...Named the All-American Football Conference center for three more seasons, 1970-72...Started in 210 consecutive league games, most in Raiders history...Including preseason, postseason and all-star games, he played in 308 games as a Raider...Last of the original Raiders...Participated in nine AFL All-Star Games and in the first three AFC-NFC Pro Bowls...During his 15-year career,



the Raiders won seven division championships and the AFL Championship in 1967...Twice winner of the Gorman Award (1968 and 1971) as "Player Who Best Exemplifies the Pride and Spirit of the Oakland Raiders"...Selected to AFL-NFL 25-year All-Star Team...Third AFL player inducted into Hall of Fame...Elected to the Hall of Fame in his first year of eligibility... Rejoined Raiders front office in special projects in 1995.

GEORGE BLANDA

QB-K KENTUCKY 26 YEARS JOINED RAIDERS: TRADE, HOUSTON, 1967

Inducted into Pro Football Hall of Fame on Aug. 1, 1981...The first player and one of only two in history to celebrate a Silver Anniversary in pro football, ending his NFL career in 1975 with an all-time high 26 seasons...Set an NFL record with 2,002 points...Completed 1,911 passes in career for 26,920 yards and threw for 236 touchdowns...Played in 224 straight games, 340 overall...Raiders all-time scoring leader with 863 points...Led NFL eight times in extra points scored in a season, including 64 in 1961...Missed only 16 of 959 extra point attempts in 26 years...Kicked 335 field goals,



including nine of 50 yards or more...Named 1970 Player of the Year for quarterbacking and kicking feats...Winner of 1970 Gorman Award as "Player Who Best Exemplifies the Pride and Spirit of the Oakland Raiders"...Set Raider single-season scoring record with 117 points in 1968...Played in 11 championship games, seven with Raiders...Played on three AFL Championship teams, one with Oakland and two with Houston...Named to AFL-NFL 25-year All-Star Team...Chosen for the Hall of Fame in his first year of eligibility.

WILLIE BROWN

CB GRAMBLING 16 YEARS JOINED RAIDERS: TRADE, DENVER, 1967

Inducted into Pro Football Hall of Fame on July 28, 1984...Shares Raider all-time lead in interceptions with 39...All-Pro seven times, played in five AFL All-Star Games and four NFL Pro Bowls...Named to All-Time AFL team at cornerback in 1969...Played in three AFL and six AFC Championship Games with Raiders, plus Super Bowls II and XI...Set Super Bowl record with 75-yard interception return for touchdown against Minnesota in Super Bowl XI...Had two other postseason interception returns for touchdowns — against Miami in 1970 and Pittsburgh in 1973...Intercepted at least one pass for



a then-NFL record 16 straight seasons...Intercepted 54 passes in career, with 472 return yards, two touchdowns in league play...Tied NFL record with four interceptions against N.Y. Jets on Nov. 15, 1964...Played in 205 games...MVP in 1965 AFL All-Star Game...Winner of 1968 Gorman Award as "Player Who Best Exemplifies the Pride and Spirit of the Oakland Raiders"...Raiders defensive captain for 10 years...Selected to AFL-NFL 25-year All-Star Team...Chosen to the Hall of Fame in first year of eligibility...Originally signed as free agent by Houston Oilers, played four seasons with Denver Broncos...Served as Raiders defensive backfield coach from 1979-88...Head football coach at Long Beach State in 1991 and at L.A. Jordan High School in 1994...Inducted to Louisiana Sports Hall of Fame in 1992 and into Mississippi Sports Hall of Fame in 1994...Rejoined Raiders in 1995 as director of squad development and returned to on-field coaching, tutoring Raider cornerbacks until retiring as a position coach...Still serves the Silver and Black in a squad development capacity.

GENE UPSHAW

G TEXAS A&I 15 YEARS JOINED RAIDERS: 1ST ROUND DRAFT CHOICE, 1967

Inducted into Pro Football Hall of Fame on Aug. 8, 1987...All-Pro or All-Conference eight times, played in six Pro Bowls and one AFL All-Star Game...Games played (217) is second-most in team history...Missed only one league game in career...207 consecutive league games and starts are both second on Raider list...First player in NFL history to participate in Super Bowls in three different decades (after 1967,1976 and 1980 seasons)...Holds Raider all-time record with 24 playoff game starts...Offensive team captain



for nine years (1973-81)...Only second guard inducted into Pro Football Hall of Fame...During 15-year active pro career, the Raiders made 11 playoff appearances, won eight division titles, one AFL Championship, two AFC titles and two World Championships of Professional Football...Named to AFL-NFL 25-year All-Star, NFL 75th Anniversary All-Time and All-Monday Night Teams...Chosen to the Hall of Fame in first year of eligibility...Served as executive director of NFL Players Association from 1983 until his passing in 2008.

FRED BILETNIKOFF

WR FLORIDA STATE 14 YEARS JOINED RAIDERS: 2ND ROUND DRAFT CHOICE, 1965

Inducted into Pro Football Hall of Fame on July 30, 1988...No. 2 all-time in history of Silver and Black with 589 career catches...Ranked fourth on the NFL all-time receiving list at time of retirement...Also No. 2 among all-time Raiders in receiving yards (8,974) and receiving touchdowns (76)...Also caught 70 passes for 1,167 yards and 10 touchdowns in postseason games, ranking second on all-time NFL list upon retirement...Played in three AFL title games, five AFC Championships and Super Bowls II and XI...MVP of Super Bowl




XI with four catches for 79 yards...Held NFL record of 10 straight seasons with 40 or more receptions (1967-76)...Raiders leading receiver for six consecutive seasons (1968-73)...Led NFL in receiving with 61 catches in 1971, then led AFC in 1972 with 58...All-AFL in 1969, All-AFC in 1970, 1972 and 1973...Played in two AFL All-Star Games and four Pro Bowls...Played in 190 games in 14 seasons...Had 21, 100-yard receiving games...Had four, 100-yard receiving games in playoffs...Never played in a losing season with the Raiders...Originally selected in the second round of the 1965 AFL Draft after record-setting collegiate career at Florida State...Named to Walter Camp All-Century Team...Rejoined Raiders as wide receivers coach in 1989...Award in his name goes to nation's top collegiate wide receiver...Was Raiders wide receivers coach from 1989-94, handled quality control from 1995-96 and returned to coach receivers in 1997 until retiring from coaching following the 2006 season.

ART SHELL

T MARYLAND-EASTERN SHORE 15 YEARS JOINED RAIDERS: 3RD ROUND DRAFT CHOICE, 1968

Inducted into Pro Football Hall of Fame on Aug. 5, 1989...All-American Football Conference selection six straight years from 1973-78...All-Pro in 1973, 1974 and 1977...Played in 207 league games, fourth-highest in history of Silver and Black...Selected to play in eight Pro Bowls, second-most of any Raider player, during career which spanned three decades...Played in 23 postseason contests, including eight AFL-AFC Championships and Raider victories in Super Bowls XI and XV...Credited with near-perfect performance




in Raiders Super Bowl XI victory over Minnesota, limiting Vikings highly regarded defensive end Jim Marshall to no tackles, sacks or assists during 32-14 win...Played in first 156 games before missing five games due to preseason injury...Launched another streak of 51 straight games...Named to NFL All-Monday Night Team...Originally selected in third round of the 1968 AFL Draft after stellar career as a two-way lineman at Maryland-Eastern Shore...Raiders offensive line coach after retiring as a player in 1982 until 1988, when he became head coach of the Silver and Black...Served as head coach of the Raiders until 1994 and re-joined the Silver and Black as head coach in 2006...Also served as an NFL assistant coach with Kansas City and Atlanta and was the NFL's senior vice president for football operations and development.

TED HENDRICKS

LB MIAMI (FLA.) 15 YEARS JOINED RAIDERS: FREE AGENT, 1975

Inducted into Pro Football Hall of Fame on Aug. 4, 1990...Played in every game during his 15 NFL seasons, including nine with Silver and Black...Played in 131 consecutive league games with Raiders, 215 in career, most by any linebacker in NFL history...Member of all three Raider teams that won the World Championship of Professional Football (1976, 1980 and 1983)...Intercepted 26 passes for 332 yards and one touchdown while recovering 16 opponents fumbles...Shares NFL record for most safeties in pro career with four...Also shares postseason NFL record for most opponent's



fumbles recovered in career with four...Scored three touchdowns in career — on a fumble recovery, interception return and return of blocked punt...Named All-AFC seven times, All-NFC once and played in eight AFC-NFC Pro Bowls...Second round pick in the 1969 Draft by Baltimore Colts...Was a member of Baltimore's Super Bowl V Championship team...Played for Colts before being traded to Green Bay in 1974, then joined Raiders as free agent in 1975...Three-time All-America linebacker/defensive end at the University of Miami...Named to the NFL 75th Anniversary All-Time team in 1994.

AL DAVIS

SCOUT, ASSISTANT COACH, HEAD COACH, LEAGUE COMMISSIONER, OWNER JOINED RAIDERS: 1963

Inducted into Pro Football Hall of Fame on Aug. 1, 1992...Went from assistant coach of the Los Angeles, now San Diego Chargers, to head coach and general manager of the Raiders, to commissioner of the American Football League and to principal owner and chief executive officer of the Raiders, transforming the failing franchise into pro football's winningest team...In first season in Oakland, team went 10-4 in 1963 with Davis being named Coach of the Year by AP, UPI, Sports Illustrated, The Sporting News and




his fellow coaches...Became the first sports figure ever honored by the Chamber of Commerce as Oakland's Young Man of the Year...In 1966, became commissioner of the AFL at 36 and was acclaimed nationally as the driving force who brought on the historic merger between the NFL and AFL...He played a vital role in the development of the game as a participant in the prestigious NFL Competition Committee and the NFL Owners Executive Committee...Has been chosen by a record nine Pro Football Hall of Fame inductees to present them at the Canton. Ohio ceremony — Lance Alworth, Jim Otto, George Blanda. Willie Brown, Gene Upshaw, Fred Biletnikoff, Art Shell, Ted Hendricks and John Madden... Became the first recipient of the NFL Players Association's Retired Players Award of Excellence "for his contributions to the men who played the game" in 1991...As a member of the Executive Committee of the NFL Management Council. Davis was a major factor in achieving a collective bargaining agreement with the players... Was offensive end coach of the Los Angeles Chargers from 1960-62, before being named Raiders head coach/general manager at age 33...He attended Wittenberg College and Syracuse, earning a degree in English while playing football, basketball and baseball in 1950...Named line coach at Adelphi College in New York...His innovative technical football articles, published in the leading coaching magazines, gained him wide acclaim...Went into the U.S. Army, being assigned as head football coach at Ft. Belvoir, Va....There he molded a national power service team and capped one season by defeating Maryland, national collegiate football champions, in a squad game...On the staff of the Baltimore Colts in 1954, at age 24, concentrating on player personnel...During 1955-56, served as line coach and chief recruiter at The Citadel...Then spent three years at USC as line coach and in 1959, was also defensive coordinator.

MIKE HAYNES

CB ARIZONA STATE 14 YEARS JOINED RAIDERS: TRADE, NEW ENGLAND, 1983

Inducted into Pro Football Hall of Fame on July 26, 1997...Made nine Pro Bowl appearances in pro career...Credited with 46 career interceptions while playing with the Raiders and New England... Totaled 688 yards in interception returns and returned two interceptions for touchdowns in pro career...Tied for Raiders lead with three interceptions in 1988...Played in 43 consecutive games with Raiders before missing action in mid-season in 1986...Led league in return yards in 1984 with 220 yards on six interception returns, including single longest interception return of 97 yards at Miami...



Had 13 career interceptions as a Raider...Joined Raiders in midseason 1983, played in final five league games plus three playoff wins...Had interception as Raiders downed Redskins in Super Bowl XVIII...Came to Raiders in trade with New England...Played out option with Patriots in 1982, completing seven seasons with New England...Made 58 consecutive starts with Patriots from 1976-79...Patriots top interceptor from 1976-78...New England's all-time punt return leader with 1,159 yards on 111 returns, a 10.4-yard average...Had two punt return touchdowns as a rookie in 1976, with runs of 89 and 62 yards...Also blocked and returned a field goal attempt for a 65-yard touchdown in 1980...Fifth player and first defensive back and 1976 Draft by New England...AFC Rookie of Year...All-Pro in 1978, 1982, 1984 and 1985 and All-Conference eight times...Named to NFL All-Time Team...All-America defensive back as junior and senior at Arizona State...Named MVP in 1976 Japan Bowl and 1973 Fiesta Bowl...Two-year letterman in track, winning conference long jump title one year and runner-up the other...Now is the NFL's vice president of player and employee development.

ERIC DICKERSON

RB SOUTHERN METHODIST 14 YEARS JOINED RAIDERS: TRADE, INDIANAPOLIS, 1992

Inducted into Pro Football Hall of Fame on Aug. 7, 1999...Played 11 NFL seasons and made six Pro Bowl appearances in pro career... Began NFL career as first round pick, second selection overall, by L.A. Rams in 1983...Also played for Indianapolis Colts (1987-91), Raiders (1992) and Atlanta Falcons (1993)...Led Raiders in rushing in 1992 with 729 yards...Played 11 seasons, 146 games...All-America, one of the best college runners in NCAA history...Rushed for 4,450 yards in four seasons at SMU...Holds NFL rookie season records for most rushing attempts — 390; most yards rushing



— 1,808; most touchdowns rushing — 18...Set NFL records for rushing yards in a season — 2,105; 100-yard rushing performances — 12; and combined yards from scrimmage — 2,244 in 1984...Retired from NFL ranked third in career rushing yardage — 13,259...Gained a playoff-record 248 yards rushing in 1985 NFC Divisional Playoff Game...In 1987, traded from Rams to Colts in blockbuster deal that also involved the Bills...Recorded a then-record seven consecutive seasons with 1,000 yards rushing...Named NFL Player of the Year, 1984; NFL Offensive Player of the Year, 1986...All-Pro 1983, 1984, 1986, 1987 and 1988...All-NFC 1983, 1984 and 1986...All-AFC 1987 and 1988...Born in Sealy, Texas.

HOWIE LONG

DE-DT VILLANOVA 13 YEARS JOINED RAIDERS: 2ND ROUND DRAFT CHOICE, 1981

Inducted into Pro Football Hall of Fame on July 29, 2000...Played 13 NFL seasons, all with the Raiders, and made eight Pro Bowl appearances in pro career...Moved into starting role with the Raiders beginning in the fifth game of the strike-shortened 1982 season... Just the second Raider defensive lineman to make a Pro Bowl... First or second team All-Pro choice in 1983, 1984, 1985, 1986 and 1989...Was also named All-AFC four times...In 1985, posted 10 sacks, with at least one in eight games and was selected as Raid-



er Lineman's Club Defensive Lineman of the Year by his teammates...Although he missed much of the 1988 season due to injury, he still managed to record three sacks and intercept the first pass of his career, which he returned 73 yards in a game against Houston...Member of the NFL's All-Decade Team of the 1980s, recorded 84 career sacks, not including 7.5 sacks in 1981 before the sack was an official NFL stat...Raiders second round pick in 1981 NFL Draft and the 48th player selected overall...Four-year letterman at Villanova and MVP in the 1980 Blue-Gray Game...Is a studio host for NFL pregame show on FOX.

RONNIE LOTT

DB SOUTHERN CALIFORNIA 14 YEARS JOINED RAIDERS: FREE AGENT, 1991

Inducted into Pro Football Hall of Fame on July 29, 2000...Played 14 NFL seasons — including two with the Raiders — and made 10 Pro Bowl appearances in pro career at three positions — cornerback, free safety and strong safety...Named All-Pro eight times, All-NFC six times and All-AFC once, selected to play in 10 Pro Bowls and was named to the NFL's 75th Anniversary Team...In his first NFL season, led a young secondary that helped the 49ers win Super Bowl XVI...Became the second rookie in NFL history to return three interceptions for touchdowns and finished second to Law-



rence Taylor for Rookie of the Year honors... Used at both left and right cornerback positions and as a free and strong safety during his 14-year career...In 1986, played 14 games at the

free safety position before an injury sidelined him for the final two games of the season...Still led the league with a career-most 10 interceptions, recorded 77 tackles, three forced fumbles and two sacks...During his career with the 49ers (1981-90), Los Angeles Raiders (1991-92) and the New York Jets (1993-94), recorded 63 career interceptions and twice led the league...Surpassed the 1,000-career tackle mark in 1993 and had five seasons of at least 100 tackles...In his 10 seasons with the 49ers, San Francisco won eight NFC Western Division titles and four Super Bowls...In 20 playoff contests (all starts), he recorded nine interceptions, 89 tackles, one forced fumble, one fumble recovery and two touchdowns...San Francisco 49ers first round draft pick and the eighth player chosen overall in the 1981 NFL Draft following All-American college career at Southern California.

DAVE CASPER

TE NOTRE DAME 11 YEARS JOINED RAIDERS: 2ND ROUND DRAFT CHOICE, 1974

Inducted into Pro Football Hall of Fame on Aug. 3, 2002...Played 11 seasons in the NFL, seven-and-a-half with the Raiders...During that time, named All-Pro and All-AFC four times and was selected to play in four Pro Bowls...Traded to the Houston Oilers for a first round and two second round draft picks midway through 1980 season, finished the season with 56 receptions and was named to his fifth Pro Bowl...In 1984, after a brief stint with the Minnesota Vikings, returned to the Raiders, finishing his career with 378



receptions for 5,216 yards and 52 touchdowns...Outstanding play contributed to Raiders success and a 32-14 victory over Vikings in Super Bowl XI...Outstanding blocker as well as receiver...Caught the game-winning 10-yard touchdown pass in 1977 double-overtime AFC playoff game...His infamous "Ghost to the Post," in reference to his 42-yard reception, set up the tying field goal at the end of regulation...All-America as an offensive tackle in 1972 and an All-America tight end in 1973 at Notre Dame...Second round pick by the Raiders in the 1974 NFL Draft... "The Ghost" is now an insurance executive.

MARCUS ALLEN

RB SOUTHERN CALIFORNIA 16 YEARS JOINED RAIDERS: 1ST ROUND DRAFT CHOICE, 1982

Inducted into Pro Football Hall of Fame on Aug. 3, 2003...The 10th player selected in the 1982 NFL Draft...Played 16 NFL seasons, including 11 with the Los Angeles Raiders...Gained 12,243 yards rushing, 5,411 yards receiving and scored 145 touchdowns...1981 Heisman Trophy winner while at Southern California and NFL Rookie of the Year in 1982...During his 11 seasons with the Raiders, named to the Pro Bowl five times and added a sixth appearance in 1994 as a member of the Kansas City Chiefs...Was the



Raiders leading rusher seven consecutive years...Led the Raiders in receptions with 51 in 1987...Named MVP in Super Bowl XVIII when the Raiders defeated the Washington Redskins 38-9 after rushing for 191 yards and scoring two touchdowns, one a then-Super Bowl record 74-yarder...In 1985, named NFL MVP after leading the league with 1,759 rushing yards on 380 carries for a 4.6 yards per carry average and 11 touchdowns...Also caught 67 passes for 555 yards and scored an additional three touchdowns...In 1995, made NFL history when he became the first player in league history to rush for more than 10,000 yards and catch passes for 5,000 more...Completed 12 of 27 passes for 282 yards and six touchdowns during his career...In 15 career playoff games, carried the ball 267 times for 1,347 yards and 11 touchdowns, averaging 5.0 yards per carry...Also added 52 catches for 522 yards and two receiving touchdowns...At the time of his retirement following the 1997 season, held the single-season record for most rushing and receiving yards combined (2,314), second in consecutive 100-yard games and was third in career-combined yardage.

JAMES LOFTON

WR STANFORD 16 YEARS JOINED RAIDERS: TRADE, GREEN BAY, 1987

Inducted into Pro Football Hall of Fame on Aug. 3, 2003...Traded to the Raiders in 1987 and played two seasons for the Silver and Black...Later spent four seasons with the Buffalo Bills and also played for the L.A. Rams and Philadelphia Eagles in final NFL season...Entered NFL as No. 1 draft pick of Green Bay in 1978 and spent eight seasons with Packers...In 16 seasons, caught 764 passes for 14,004 yards — an 18.3-yard average per catch...Recorded more than 50 catches in a season nine times...His 14,004



career reception yardage mark was an NFL-best at the time of his retirement, while his 43 games with 100 or more yards receiving ranked third...First NFL player to score a touchdown in 1970s, 1980s and 1990s...Named All-Pro four times, All-NFC three times and selected to play in eight Pro Bowls...In 1991, at age 35, became the oldest player in league history to record 1,000 receiving yards in a season and recorded a career-best 220 receiving yards in a game against the Cincinnati Bengals...In 13 playoff game appearances, caught 41 passes for 759 yards and eight touchdowns, including a seven-reception game in Super Bowl XXVI... In three of those playoff games, recorded 100-yard plus performances...Won NCAA long jump title as a senior at Stanford...Coached Raiders wide receivers in 2008 after serving in same capacity for San Diego.

BOB BROWN

T NEBRASKA 10 YEARS JOINED RAIDERS: TRADE, L.A. RAMS, 1971

Inducted into Pro Football Hall of Fame on Aug. 8, 2004...Played 10 pro seasons, his final three with the Raiders...First round draft pick (second overall) in the 1964 Draft by the Philadelphia Eagles...Named first team All-NFL seven times...Earned NFL/NFC Offensive Lineman of the Year honors three times...Elected to six Pro Bowls — three with Eagles, two with Rams and one with Raiders...Named to the NFL's All-Decade Team of the 1960s...All-NFL seven of his 10 seasons with the Philadelphia Eagles (1964-68).



L.A. Rams (1969-70) and Oakland Raiders (1971-73)...Two of the three years he did not make the All-NFL team, he was named second team All-NFL...In 1969, after five consecutive all-league seasons with the Eagles, was traded to Los Angeles and that year the Rams offensive line set an NFL record for protecting the passer...Voted college football's Lineman of the Year in 1963 by the Washington, D.C. Touchdown Club...All-America guard at Nebraska, was also drafted in the first round in 1964 by the Denver Broncos of the then-rival American Football League.

JOHN MADDEN

HEAD COACH CAL POLY, SAN LUIS OBISPO JOINED RAIDERS: 1967

Inducted into Pro Football Hall of Fame on Aug. 5, 2006...Assistant coach with Allan Hancock College, 1960-61; head coach with Allan Hancock College, 1962-63; assistant coach with San Diego State, 1964-66; assistant coach with The Oakland Raiders, 1967-68; head coach with the Raiders, 1969-78...Regular season record: 103-32-7... Postseason record: 9-7...Overall record: 112-39-7...His .759 winning percentage during regular season ranks highest among coaches with 100 career victories...One of the youngest head coaches in history when Raiders hired him in 1969 at age 32...AFL Coach of the Year,



1969...Under Madden, Oakland never suffered losing record...Led Raiders to Super Bowl XI... Team won 17 straight games between 1976-77 seasons, one short of NFL record at the time.... A leading pro football analyst for NBC after also holding the same position for ABC's "Monday Night Football." Fox and CBS...Retired from broadcasting following the 2008 season.

ROD WOODSON

DB PURDUE 17 YEARS

JOINED RAIDERS: FREE AGENT, 2002

Inducted into Pro Football Hall of Fame on Aug. 8, 2009...Finished career with the Raiders from 2002-03, leading Oakland to the AFC title and appearance in Super Bowl XXXVII...Played in 238 games with 229 starts in 17 seasons with Pittsburgh, San Francisco, Baltimore and Oakland...Had 71 interceptions for an NFL-record 1,483 career return yards...Also collected 2,362 yards on punt returns...Scored 17 career touchdowns...Holds NFL record with 12 interception returns for touchdowns...A six-time first team All-Pro choice (1989, 1990, 1992,




1993, 1994 and 2002)...One of five active players named to the NFL's 75th Anniversary Team in 1994...Named to the NFL All-Decade Team for the 1990s...Named NFL Defensive Player of the Year in 1993...Earned All-Pro honors as a cornerback, kick returner and safety...Selected to play in 11 Pro Bowls...Played in three Super Bowls with three different teams, including Super Bowl XXX with the Steelers, Super Bowl XXXV with the Ravens and Super Bowl XXXVII with the Raiders...An All-American cornerback at Purdue...The 10th overall pick by the Pittsburgh Steelers in the 1987 NFL Draft.

JERRY RICE

WR MISSISSIPPI VALLEY STATE 20 YEARS JOINED RAIDERS: FREE AGENT, 2001

Inducted into Pro Football Hall of Fame on Aug. 7, 2010...Played 20 NFL seasons, including four with the Oakland Raiders...Retired from professional football holding nearly every NFL career receiving record...Selected to play in 13 Pro Bowls...Named first team All-Pro 10 times...Played with the Raiders from 2001-04, helping lead Oakland to two playoff berths, an AFC title and an appearance in Super Bowl XXXVII...Played in 303 games with 284 starts in 20 seasons with San Francisco, Oakland and Seattle...Owner of 38 NFL career records at



the time of his retirement...Set the all-time record for receptions (1,549), receiving yards (22,895), touchdown receptions (197), yards from scrimmage (23,540), all-purpose yards (23,546), combined rushing and receiving touchdowns (207) and total touchdowns (208)...Set single-season NFL records in receiving yards (1,848) and touchdown receptions (22)...Also set NFL marks with at least 50 receptions in 17 seasons, 1,000 receiving yards in 14 seasons, 76 games with at least 100 receiving yards, 13 consecutive games with at least one touchdown reception and 274 consecutive games with a reception...Played on three Super Bowl-winning teams as a member of the San Francisco 49ers...Named MVP of Super Bowl XXIII, totaling 11 receptions for 215 yards and one touchdown as the 49ers defeated the Cincinnati Bengals, 20-16...Helped lead 49ers to a victory in Super Bowl XXIV with seven receptions for 148 yards and three touchdowns in a 55-10 win over the Denver Broncos...Had 10 receptions for 149 yards and three touchdowns in a 49-26 win over the San Diego Chargers in Super Bowl XXIX...Established career Super Bowl records in receptions (33), receiving yards (589), all-purpose yards (604) and touchdown receptions (eight)...Also set single-game Super Bowl records in receptions (11), receiving yards (215) and touchdowns (three, twice)...Played in an NFL-record 29 playoff games with the 49ers, Raiders and Seahawks...Set NFL postseason records in receptions (151), receiving touchdowns (22), receiving yards (2,245), eight games with at least 100 receiving yards and 28 consecutive playoff games with at least one reception...Named AP Offensive Player of the Year in 1987 and 1993...Tabbed for PFWA MVP honors in 1987...The MVP of the 1995 Pro Bowl...Garnered 1985 UPI NFC Rookie of the Year honors...Named to the NFL All-Decade Team for both the 1980s and 1990s...One of five active players to be named to the NFL's 75th Anniversary Team in 1994...An All-American receiver at Mississippi Valley State, finishing his collegiate career with 18 NCAA Division 1-AA records...The 16th overall pick by the San Francisco 49ers in the 1985 NFL Draft.

RAIDERS ALL-LEAGUE PERFORMERS

1960—Center Jim Otto

1961—Center Jim Otto

1962—Center Jim Otto, defensive back Fred Williamson.

1963—Center Jim Otto, wide receiver Art Powell, running back Clem Daniels, defensive back Fred Williamson.

1964—Center Jim Otto, wide receiver Art Powell.

1965—Center Jim Otto, wide receiver Art Powell, defensive back Dave Grayson.

1966—Center Jim Otto, guard Wayne Hawkins, defensive back Kent McCloughan.

1967—Center Jim Otto, guard Gene Upshaw, tackle Harry Schuh, tight end Billy Cannon, quarterback Daryle Lamonica, running back Hewritt Dixon, defensive end Ben Davidson, defensive tackle Tom Keating, linebacker Dan Conners, defensive back Kent McCloughan.

1968 — Center Jim Otto, guard Gene Upshaw, running back Hewritt Dixon, defensive tackle Dan Birdwell, linebacker Dan Conners, defensive backs Willie Brown, Dave Grayson.

1969—Center Jim Otto, guard Gene Upshaw, tackle Harry Schuh, wide receivers Fred Biletnikoff, Warren Wells, quarterback Daryle Lamonica, defensive backs Willie Brown, Dave Grayson, line-backer Dan Conners, defensive tackle Tom Keating.

1970—ALL PRO: Center Jim Otto, guard Gene Upshaw, cornerback Willie Brown, wide receiver Fred Biletnikoff. **ALL CONFERENCE**: Otto, Upshaw, Brown, Biletnikoff, quarterback Daryle Lamonica, running back Hewritt Dixon, wide receiver Warren Wells, defensive tackle Tom Keating, tackle Harry Schuh.

1971—ALL PRO: Center Jim Otto, cornerback Willie Brown, tackle Bob Brown. **ALL CONFERENCE:** Otto, W. Brown, B. Brown, tight end Raymond Chester, guard Gene Upshaw, kick return specialist Clarence Davis.

1972—ALL PRO: Wide receiver Fred Biletnikoff, tackle Bob Brown, guard Gene Upshaw, corner-back Willie Brown. **ALL CONFERENCE:** Biletnikoff, B. Brown, Upshaw, W. Brown, center Jim Otto, tight end Raymond Chester.

1973 — ALL PRO: Tackle Art Shell, cornerback Willie Brown, punter Ray Guy. ALL CONFERENCE: Shell, W. Brown, Guy, wide receiver Fred Biletnikoff, quarterback Ken Stabler.

1974—ALL PRO: Wide receiver Cliff Branch, tackle Art Shell, guard Gene Upshaw, quarterback Ken Stabler, punter Ray Guy. **ALL CONFERENCE:** Branch, Shell, Upshaw, Stabler, Guy, defensive tackle Otis Sistrunk, linebacker Phil Villapiano, safety Jack Tatum.

1975—ALL PRO: Wide receiver Cliff Branch, punter Ray Guy. **ALL CONFERENCE:** Branch, Guy, tackle Art Shell, linebacker Phil Villapiano, safety Jack Tatum.

1976—ALL PRO: Wide receiver Cliff Branch, tight end Dave Casper, punter Ray Guy. ALL CONFERENCE: Branch, Casper, Guy, linebacker Ted Hendricks, tackle Art Shell.

1977—ALL PRO: Wide receiver Cliff Branch, tight end Dave Casper, punter Ray Guy, tackle Art Shell, guard Gene Upshaw. **ALL CONFERENCE:** Casper, Branch, Guy, Shell, Upshaw, kicker Errol Mann, safety Jack Tatum.

1978—ALL PRO: Tight end Dave Casper, punter Ray Guy. **ALL CONFERENCE:** Casper, Guy, tackle Art Shell.

1979—ALL PRO: Tight ends Dave Casper, Ray Chester. ALL CONFERENCE: Casper, Chester.

1980—ALL PRO: Cornerback Lester Hayes, linebacker Ted Hendricks. **ALL CONFERENCE:** Hayes, Hendricks, punter Ray Guy.

1981—ALL PRO: Cornerback Lester Hayes. **ALL CONFERENCE:** Hayes, linebackers Ted Hendricks and Rod Martin.

1982—ALL PRO: Running back Marcus Allen, cornerback Lester Hayes, linebacker Ted Hendricks, linebacker Rod Martin. **ALL CONFERENCE:** Allen, Hayes, Hendricks, Martin.

1983—ALL PRO: Tight end Todd Christensen, defensive end Howie Long, linebacker Rod Martin. **ALL CONFERENCE:** Christensen, Long, Martin, cornerback Lester Hayes.

1984—ALL PRO: Tight end Todd Christensen, defensive end Howie Long, linebacker Rod Martin, cornerbacks Mike Haynes and Lester Hayes. ALL CONFERENCE: Long, Martin, Haynes, running

back Marcus Allen, tackle Henry Lawrence.

1985—ALL PRO: Running back Marcus Allen, tight end Todd Christensen, defensive end Howie Long, cornerback Mike Haynes. **ALL CONFERENCE:** Allen, Christensen, Long, Haynes, linebacker Matt Millen.

1986—ALL PRO: Tight end Todd Christensen, middle guard Bill Pickel, defensive end Howie Long. **ALL CONFERENCE:** Christensen, Pickel, Long, safety Vann McElroy.

1987—ALL CONFERENCE: Tight end Todd Christensen, safety Vann McElroy.

1988—ALL PRO: Kick returner Tim Brown. ALL CONFERENCE: Defensive end Greg Townsend.

1989—ALL CONFERENCE: Running back Bo Jackson, defensive end Greg Townsend.

1990—ALL PRO: Guard Steve Wisniewski, defensive end Greg Townsend. **ALL CONFERENCE:** Townsend, Wisniewski.

1991—ALL PRO: Punter Jeff Gossett, kicker Jeff Jaeger, safety Ronnie Lott, guard Steve Wisniewski, defensive end Greg Townsend, center Don Mosebar, kick returner Tim Brown. **ALL CONFERENCE:** Brown, Jaeger, Lott, Townsend, Wisniewski.

1992—ALL PRO: Guard Steve Wisniewski, cornerback Terry McDaniel. ALL CONFERENCE: McDaniel, Wisniewski.

1993—ALL PRO: Guard Steve Wisniewski, defensive end Anthony Smith, kick returner Raghib Ismail. **ALL CONFERENCE:** Cornerback Terry McDaniel, Wisniewski, Ismail, wide receiver Tim Brown, defensive end Howie Long.

1994—ALL PRO: Cornerback Terry McDaniel, defensive tackle Chester McGlockton, guard Steve Wisniewski. ALL CONFERENCE: Wide receiver Tim Brown, McDaniel, McGlockton, Wisniewski.

1995—ALL PRO: Cornerback Terry McDaniel, defensive tackle Chester McGlockton, guard Steve Wisniewski. **ALL CONFERENCE:** Wide receiver Tim Brown, McDaniel, McGlockton, defensive end Pat Swilling, Wisniewski.

1996—ALL PRO: Cornerback Terry McDaniel, defensive tackle Chester McGlockton, guard Steve Wisniewski, **ALL CONFERENCE:** Wide receiver Tim Brown, McGlockton, Wisniewski.

1997—ALL PRO: Wide receiver Tim Brown; defensive tackle Chester McGlockton, guard Steve Wisniewski. **ALL CONFERENCE:** Brown, McGlockton, Wisniewski.

1998—ALL PRO: Defensive tackle Darrell Russell. ALL CONFERENCE: Russell.

1999—ALL PRO: Defensive tackle Darrell Russell, cornerback Charles Woodson. ALL CON-FERENCE: Russell, Woodson, center Barret Robbins, wide receiver Tim Brown, linebacker Greg Biekert.

2000—ALL PRO: Quarterback Rich Gannon, punter Shane Lechler, guard Steve Wisniewski, cornerback Charles Woodson, linebacker Willliam Thomas, tackle Lincoln Kennedy. **ALL CONFERENCE:** Gannon, Wisniewski, Woodson.

2001—ALL PRO: Quarterback Rich Gannon, tackle Lincoln Kennedy, punter Shane Lechler, cornerback Charles Woodson. **ALL CONFERENCE:** Gannon, Lechler, Woodson.

2002 — **ALL PRO:** Defensive tackle Rod Coleman, quarterback Rich Gannon, tackle Lincoln Kennedy, defensive tackle John Parrella, wide receiver Jerry Rice, center Barret Robbins, safety Rod Woodson. **ALL CONFERENCE:** Gannon, Kennedy, Woodson.

2003 — ALL PRO: Punter Shane Lechler.

2004 — ALL PRO: Punter Shane Lechler.

2005 — ALL PRO: Defensive end Derrick Burgess. ALL CONFERENCE: Burgess.

2006 — ALL PRO: Cornerback Nnamdi Asomugha.

2007 — ALL PRO: Punter Shane Lechler, ALL CONFERENCE: Lechler.

2008 — **ALL PRO:** Cornerback Nnamdi Asomugha, punter Shane Lechler, punt returner Johnnie Lee Higgins. **ALL CONFERENCE:** Asomugha, Lechler, Higgins.

2009 — **ALL PRO:** Cornerback Nnamdi Asomugha, kicker Sebastian Janikowski, punter Shane Lechler. **ALL CONFERENCE:** Asomugha, Lechler.

RAIDERS IN THE PRO BOWL

Marcus Allen	RB	5	. (1982,84,85,86*,87)
Nnamdi Asomugha	CB	3	. (2006*,08,09)
Fred Biletnikoff	WR	4	. (1970,71,73,74)
Cliff Branch	WR	4	. (1974,75,76,77)
Bob Brown			
			. (1988,91,93,94,95,96,97,99,01)
Willie Brown			
Derrick Burgess			
Dave Casper			
Raymond Chester			
Todd Christensen			
Jon Condo			
Dave Dalby			
Hewritt Dixon			
Rich Gannon			
Kevin Gogan	G		. (1994)
Jeff Gossett			
Ray Guy	P	7	. (19/3,/4,/5,/6,//,/8,80)
Lester Hayes			
Mike Haynes			
Ted Hendricks			
Ethan Horton			
Jeff Hostetler			
Marv Hubbard			
Bo Jackson	RB	1	. (1990*)
Jeff Jaeger	K	1	. (1991)
Lincoln Kennedy	T	3	. (2000,01,02)
Kenny King	RB	1	. (1980*)
Daryle Lamonica	QB	2	. (1970,72)
Henry Lawrence	T	2	. (1983,84)
Shane Lechler			
			. (1983,84,85,86,87,89,92,93)
Ronnie Lott			
Rod Martin			
Terry McDaniel			
Vann McElroy			
Chester McGlockton			
Matt Millen			
Max Montoya			
Don Mosebar			
Jim Otto			
Greg Pruitt			
Jerry Rice			
Barret Robbins			
Darrell Russell			
Harry Schuh			
			. (1972,73,74,75,76,77,78,80)
Otis Sistrunk			
Ken Stabler			
Jack Tatum			
Greg Townsend			
Gene Upshaw			
Mark van Eeghen	RB	1	. (1977)
Phil Villapiano			
Warren Wells			
			. (1990,91,92*,93,94*,95,97,00)
Charles Woodson			
Rod Woodson			
* — Selected but did not pla			,

Selected but did not play

COACH OF THE YEAR

Another tribute to the unparalleled success of the Raider organization is the selection of five head coaches as "Coach of the Year."

Al Davis1	963
John Rauch1	967
John Madden	969
Tom Flores	982
Art Shell	990

RAIDERS IN AFL ALL-STAR GAME

George Atkinson	CB	. 2	(1968,69)
Fred Biletnikoff			
Dan Birdwell	DT	. 1	(1968)
George Blanda			
Willie Brown	CB	. 3	(1967,68,69)
Billy Cannon	TE	. 1	(1969)
Dan Conners	LB	.3	(1966,67,68)
Dave Costa	DT	.1	(1963)
Clem Daniels	RB	. 4	(1963,64,65,66)
Ben Davidson	DE	.3	(1966,67,68)
Cotton Davidson	QB	. 1	(1963)
Hewritt Dixon	RB	.3	(1966,67,68)
Tom Flores	QB	.1	(1966)
Dave Grayson	CB-S	.3	(1965,66,69)
Wayne Hawkins	G	.5	(1963,64,65,66,67)
Tom Keating	DT	. 2	(1966,67)
Daryle Lamonica	QB	.2	(1967,69*)
Isaac Lassiter	DE	11.1.1	(1966)
Archie Matsos	LB	. 1	(1963)
Kent McCloughan	CB	. 2	(1966,67*)
Alan Miller	RB	.1	(1961)
Gus Otto	LB	.1	(1969)
Jim Otto	. C	9	. (1961,62,63,64,65,66,67,68,69)
Art Powell	WR	. 4	(1963,64,65,66)
Harry Schuh	T	. 2	(1967,69)
Gene Upshaw	G	. 1	(1968)
Warren Wells	WR	. 1	(1968)
Fred Williamson	CB	. 3	(1961,62,63)
Nemiah Wilson	CB	. 1	(1967)

^{* —} Selected but did not play

Individual Super Bowl Records Held By Raiders

MOST INTERCEPTIONS (GAME)

3 Rod Martin (XV)

MOST PASS INTERCEPTIONS (CAREER)

*3 Rod Martin (XV, XVIII)

LOWEST INTERCEPTION PERCENTAGE (CAREER)

* 0.00 Jim Plunkett (XV, XVIII)
HIGHEST AVERAGE GAIN (CAREER)

9.6 Marcus Allen (XVIII)

* Shares record

RAIDERS POSTSEASON RESULTS

WON 25, LOST 18

12/31/67	W	40-7	HOUSTON (AFL Championship)
1/14/68	L	14-33	GREEN BAY (SB II in Miami)
12/22/68	W	41-6	KANSAS CITY (AFL Playoff)
12/29/68	L	23-27	at N.Y. Jets (AFL Championship)
12/21/69	W	56-7	HOUSTON (AFL Playoff)
1/4/70	L	7-17	KANSAS CITY (AFL Championship)
12/27/70	W	21-14	MIAMI (AFC Playoff)
1/3/71	L	17-27	at Baltimore (AFC Championship)
12/23/72	L	7-13	at Pittsburgh (AFC Playoff)
12/22/73	W	33-14	PITTSBURGH (AFC Playoff)
12/30/73	L	10-27	at Miami (AFC Championship) (80,047)
12/21/74	W	28-26	MIAMI (AFC Playoff)
12/29/74	L	13-24	PITTSBURGH (AFC Championship)(54,004)
12/28/75	W	31-28	CINCINNATI (AFC Playoff)
1/4/76	L	10-16	at Pittsburgh (AFC Championship)
12/18/76	W	24-21	NEW ENGLAND (AFC Playoff)
12/26/76	W	24-7	PITTSBURGH (AFC Championship)(53,821)
1/9/77	W	32-14	MINNESOTA (SB XI in Pasadena) (103,424)
12/24/77	W	37-31	at Baltimore (OT) (AFC Playoff)
1/1/78	L	17-20	at Denver (AFC Championship)
12/28/80	W	27-7	HOUSTON (AFC Wild Card Playoff)
1/4/81	W	14-12	at Cleveland (AFC Playoff)
1/11/81	W	34-27	at San Diego (AFC Championship)
1/25/81	W	27-10	PHILADELPHIA (SB XV in New Orleans)
1/8/83	W	27-10	CLEVELAND (AFC Playoff, Round 1)
1/15/83	L	14-17	N.Y. JETS (AFC Playoff, Round 2)(90,688)
1/1/84	W	38-10	PITTSBURGH (AFC Playoff)
1/8/84	W	30-14	SEATTLE (AFC Championship)(92,335)
1/22/84	W	38-9	WASHINGTON (SB XVIII in Tampa)
12/22/84	L	7-13	at Seattle (AFC Wild Card Playoff)
1/5/86	L	20-27	NEW ENGLAND (AFC Playoff)
1/13/91	W	20-10	CINCINNATI (AFC Playoff)
1/20/91	L	3-51	at Buffalo (AFC Championship)
12/28/91	L	6-10	at Kansas City (AFC Wild Card Playoff)
1/9/94	W	42-24	DENVER (AFC Wild Card Playoff)(67,800)
1/15/94	L	23-29	at Buffalo (AFC Playoff)
1/6/01	W	27-0	MIAMI (AFC Playoff)
1/14/01	L	3-16	BALTIMORE (AFC Championship)
1/12/02	W	38-24	N.Y. JETS (AFC Wild Card)
1/19/02	L	13-16	at New England (OT)(AFC Playoff)(60,292)
1/12/03	W	30-10	N.Y. JETS (AFC Playoff)(62,207)
1/19/03	W	41-24	TENNESSEE (AFC Championship) (62,544)
1/26/03	L	21-48	TAMPA BAY (SB XXXVII in San Diego)

RAIDERS POSTSEASON TEAM RECORDS

MOST POINTS SCORED

56 vs. Houston (12-21-69)

MOST POINTS, OPPONENT

51 at Buffalo (1-20-91) MOST POINTS SCORED, QUARTER

28 vs. Houston (12-21-69) MOST TOUCHDOWNS

8 vs. Houston (12-21-69)

MOST FIELD GOALS

4 vs. Houston (12-31-67)

4 vs. Pittsburgh (12-22-73) MOST PLAYS

89 at Baltimore (OT) (12-24-77)

MOST TOTAL YARDS 510 vs. Cleveland (1-8-83)

MOST RUSHING ATTEMPTS

55 vs. Pittsburgh (12-22-73)

MOST YARDS RUSHING

266 vs. Minnesota (1-9-77)

MOST TOUCHDOWNS, RUSHING 4 vs. Pittsburgh (1-1-84)

MOST FIRST DOWNS, RUSHING

14 vs. Pittsburgh (12-22-73)

BEST RUSHING AVERAGE

7.0 vs. Washington (1-22-84) MOST PASSING ATTEMPTS

47 at N.Y. Jets (12-29-68)

MOST PASS COMPLETIONS

29 vs. Tennessee (1-19-03) MOST YARDS PASSING

393 at N.Y. Jets (12-29-68)

BEST PASSING PERCENTAGE 82.4 vs. Pittsburgh (12-22-73) MOST TOUCHDOWNS PASSING

6 vs. Houston (12-21-69)

MOST PASSES HAD INTERCEPTED

6 at Buffalo (1-20-91)

MOST FIRST DOWNS PASSING

17 at Baltimore (OT) (12-24-77)

MOST PASSES INTERCEPTED

5 vs. Seattle (1-8-84)

5 vs. Tampa Bay (1-26-03) MOST YARDS, INTERCEPTIONS

98 vs. Miami (1-6-01)

MOST FIRST DOWNS

28 at Baltimore (OT) (12-24-77) MOST FIRST DOWNS, PENALTY

3 vs. Cincinnati (12-28-75)

3 at Baltimore (12-24-77)

at Denver (1-1-78)

3 vs. Miami (1-6-01)

3 vs. Tennessee (1-19-03)

MOST PENALTIES

14 vs. Houston (12-21-69)

14 vs. Tennessee (1-19-03)

MOST YARDS PENALIZED 127 vs. Tennessee (1-19-03)

MOST PUNTS

9 at New England (1-19-02)

9 vs. Houston (12-28-90) 9 at Cleveland (1-4-81)

MOST YARDS PUNTING

460 vs. Houston (12-28-80)

BEST PUNTING AVERAGE 56.0 at San Diego (1-11-81)

MOST YARDS PUNTING, OPPONENT 280 at New England (1-19-02)

MOST YARDS PASSING, OPPONENT

351 at San Diego (1-11-81) MOST TOTAL YARDS, OPPONENT

434 at San Diego (1-11-81) MOST TDS PASSING, OPPONENT

3 at N.Y. Jets (12-29-68)

3 vs. Denver (1-9-94)

MOST TDS RUSHING, OPPONENT

4 at Buffalo (1-20-91)

FEWEST POINTS SCORED, OPPONENT

0 vs. Miami (1-6-01)

FEWEST FIRST DOWNS, OPPONENT

10 vs. Miami (1-6-01)

FEWEST TOTAL YARDS, OPPONENT

146 vs. Houston (12-31-67)

FEWEST YARDS RUSHING.

OPPONENT

28 vs. Houston (12-21-69)

FEWEST YARDS PASSING. OPPONENT

26 vs. Miami (12-30-73)

MOST PUNTS, OPPONENT

13 at Baltimore (OT) (12-24-77) MOST SACKS

6 vs. Houston (12-21-69)

6 at Baltimore (OT) (12-24-77)

6 vs. Cleveland (1-8-83)

6 vs Washington (1-22-84)

RAIDERS POSTSEASON INDIVIDUAL RECORDS

SERVICE

GAMES, CAREER

- 24 Gene Upshaw (1967-81)
- 23 Art Shell (1968-82)
- 23 Dave Dalby (1972-85)
- 22 Cliff Branch (1972-85) 22 Ray Guy (1973-86)

STARTS, CAREER

- 24 Gene Upshaw (1967-81)
- 18 Fred Biletnikoff (1965-78)
- 18 Cliff Branch (1972-85)
- 18 Art Shell (1968-82)
- 17 Dave Dalby (1972-85)
- 17 Ted Hendricks (1975-83)

SCORING

CAREER

MOST POINTS

- 99 George Blanda (1967-75) 42 PAT, 19 FG
- 78 Chris Bahr (1980-88) 33 PAT, 15 FG

MOST TOUCHDOWNS

- 10 Fred Biletnikoff (1965-78)
- 10 Marcus Allen (1982-92)

MOST EXTRA POINTS

- 42 George Blanda (1967-75)
- 33 Chris Bahr (1980-88)

MOST FIELD GOALS

- 19 George Blanda (1967-75)
- 15 Chris Bahr (1980-88)

MOST FIELD GOAL ATTEMPTS

- 33 George Blanda (1967-75)
- 19 Chris Bahr (1980-88)

GAME

MOST POINTS

- 18 Fred Biletnikoff (12-22-68 vs. Kansas City)
- 18 Dave Casper (12-24-77 at Baltimore (OT))
- 18 Napoleon McCallum (1-9-94 vs. Denver)

MOST TOUCHDOWNS

- 3 Fred Biletnikoff (12-22-68 vs. Kansas Citv)
- 3 Dave Casper (12-24-77 at Baltimore (OT))
- 3 Napoleon McCallum (1-9-94 vs. Denver)

MOST EXTRA POINTS

- 8 George Blanda (12-21-69 vs. Houston)
- 5 George Blanda
- (12-22-68 vs. Kansas City)
- 5 Chris Bahr
- (1-1-84 vs. Pittsburgh) 5 Chris Bahr
- (1-22-84 vs. Washington) 5 Sebastian Janikowski
- (1-19-03 vs. Tennessee)

MOST FIELD GOALS

- 4 George Blanda (12-31-67 vs. Houston)
- 4 George Blanda (12-22-73 vs. Pittsburgh)

LONGEST FIELD GOAL 49 Jeff Jaeger

- (1-13-91 vs. Cincinnati)
- 48 George Blanda (1-3-71 at Baltimore)
- 47 Chris Bahr (12-28-80 vs. Houston)

PASSING CAREER

MOST PASSES ATTEMPTED

325 Ken Stabler (1970-79)

272 Jim Plunkett (1978-86)

238 Daryle Lamonica (1967-74)

MOST PASSES COMPLETED

188 Ken Stabler (1970-79)

162 Jim Plunkett (1978-86)

136 Rich Gannon (1999-04)

MOST TOUCHDOWN PASSES

- 19 Ken Stabler (1970-79)
- 18 Daryle Lamonica (1967-74)
- 11 Jim Plunkett (1978-86) 11 Rich Gannon (1999-04)

MOST YARDS GAINED PASSING

2,398 Ken Stabler (1970-79)

2,293 Jim Plunkett (1978-86)

1,748 Daryle Lamonica (1967-74)

MOST INTERCEPTIONS

12 Jim Plunkett (1978-86) 11 Ken Stabler (1970-79)

8 Rich Gannon (1999-04)

BEST PERCENTAGE (90+ ATTS.)

63.6 Rich Gannon (1999-04)

59.6 Jim Plunkett (1978-86)

57.8 Ken Stabler (1970-79)

GAME

MOST PASSES ATTEMPTED

47 Darvle Lamonica (12-29-68 at N.Y. Jets)

44 Rich Gannon

(1-26-03 vs. Tampa Bay)

MOST PASSES COMPLETED

29 Rich Gannon

(1-19-03 vs. Tennessee)

24 Jim Plunkett (1-8-83 vs. Cleveland)

24 Rich Gannon

(1-26-03 vs. Tampa Bav)

23 Rich Gannon

(1-12-02 vs. N.Y. Jets)

MOST TOUCHDOWN PASSES

6 Daryle Lamonica

(12-21-69 vs. Houston)

5 Darvle Lamonica

(12-22-68 vs. Kansas City)

BEST PERCENTAGE

82.4 Ken Stabler

(12-22-73 vs. Pittsburgh)

79.3 Rich Gannon

(1-12-02 vs. N.Y. Jets)

76.5 Daryle Lamonica

(12-21-69 vs. Houston)

MOST INTERCEPTIONS

5 Rich Gannon

(1-26-03 vs. Tampa Bay)

4 Todd Marinovich

(12-28-91 at Kansas City)

3 George Blanda

(1-3-71 at Baltimore)

3 Daryle Lamonica

(1-4-70 vs. Kansas Citv)

3 Ken Stabler

(12-29-74 vs. Pittsburgh)

3 Jim Plunkett

(1-15-83 vs. N.Y. Jets)

3 Marc Wilson

(1-5-86 vs. New England)

MOST YARDS GAINED PASSING

401 Darvle Lamonica (12-29-68 at N.Y. Jets)

386 Jim Plunkett

(1-8-83 vs. Cleveland) 347 Daryle Lamonica

(12-22-68 vs. Kansas City)

LONGEST PLAY

86 Jeff Hostetler to Tim Brown TD (1-15-94 at Buffalo)

82 Daryle Lamonica to Rod Sherman TD (12-27-70 vs. Miami)

RUSHING

CARFER

MOST RUSHING ATTEMPTS

163 Mark van Eeghen (1974-81)

157 Marcus Allen (1982-92)

128 Clarence Davis (1971-78)

MOST YARDS RUSHING

933 Marcus Allen (1982-92)

579 Mark van Eeghen (1974-81)

506 Clarence Davis (1971-78)

MOST TOUCHDOWNS RUSHING

8 Marcus Allen (1982-92)

5 Pete Banaszak (1966-78)

4 Mark van Eeghen (1974-81) **BEST AVERAGE PER RUSH**

5.9 Marcus Allen (1982-92)

3.9 Clarence Davis (1971-78)

3.7 Pete Banaszak (1966-78)

GAME

MOST RUSHING ATTEMPTS

25 Marcus Allen

(90+ ATTS.)

(1-8-84 vs. Seattle)

22 Mark van Eeghen (12-26-76 vs. Pittsburgh)

22 Marcus Allen

(1-5-86 vs. New England)

MOST YARDS RUSHING

191 Marcus Allen

(1-22-84 vs. Washington)

158 Charlie Garner

(1-12-02 vs. N.Y. Jets)

154 Marcus Allen

(1-8-84 vs. Seattle)

MOST TOUCHDOWNS RUSHING

3 Napoleon McCallum (1-9-94 vs. Denver)

2 Napoleon McCallum (1-15-94 at Buffalo)

2 Marv Hubbard

(12-22-73 vs. Pittsburgh)

2 Pete Banaszak

(1-9-77 vs. Minnesota) 2 Mark van Eeghen

(1-4-81 at Cleveland)

2 Marcus Allen (1-8-83 vs. Cleveland) 2 Marcus Allen

(1-1-84 vs. Pittsburgh)

2 Frank Hawkins

(1-8-84 vs. Seattle)

2 Marcus Allen

(1-22-84 vs. Washington)

BEST AVERAGE PER RUSH (MIN. 6 RUSHES)

12.8 Bo Jackson

(1-13-91 vs. Cincinnati)

10.5 Charlie Garner (1-12-02 vs. N.Y. Jets)

9.6 Marcus Allen (1-22-84 vs. Washington)

LONGEST RUN FROM SCRIMMAGE

80 Charlie Garner

(1-12-02 vs. N.Y. Jets) 74 Marcus Allen

(1-22-84 vs. Washington) 69 Hewritt Dixon

(12-31-67 vs. Houston)

RECEIVING

CAREER

MOST PASS RECEPTIONS

73 Cliff Branch (1972-85)

70 Fred Biletnikoff (1965-78)

36 Marcus Allen (1982-92)

MOST YARDS GAINED

1.289 Cliff Branch (1972-85) 1,167 Fred Biletnikoff (1965-78)

526 Tim Brown (1988-03)

MOST TOUCHDOWN RECEPTIONS 10 Fred Biletnikoff (1965-78)

7 Dave Casper (1974-80.84)

5 Cliff Branch (1972-85)

LONGEST PASS RECEPTION

86 Tim Brown

(1-15-94 at Buffalo) BEST AVERAGE PER CATCH

(15+ RECEPTIONS)

17.7 Cliff Branch (1974-85) 17.1 Raymond Chester (1970-72, 78-81)

GAME

MOST PASS RECEPTIONS

9 Tim Brown

(1-19-03 vs. Tennessee)

9 Jerry Rice

(1-12-02 vs. N.Y. Jets) 9 Fred Biletnikoff

(12-18-76 vs. New England) 9 Cliff Branch

(12-29-74 vs. Pittsburgh)

MOST YARDS GAINED 190 Fred Biletnikoff

(12-29-68 at N.Y. Jets)

186 Cliff Branch

(12-29-74 vs. Pittsburgh)

183 Jerry Rice

(1-12-02 vs. N.Y. Jets)

MOST TOUCHDOWN RECEPTIONS

3 Fred Biletnikoff

(12-22-68 vs. Kansas City) 3 Dave Casper

(12-24-77 at Baltimore (OT))

LONGEST PASS RECEPTION

86 Tim Brown

(1-15-94 at Buffalo)

BEST AVERAGE GAIN PER CATCH (3+ REC.)

37.0 James Jett

(1-9-94 vs. Denver)

28.7 Tim Brown

(1-9-94 vs. Denver)

PUNT RETURNS

CAREER

MOST PUNT RETURNS

- 18 Neal Colzie (1975-78)
- 13 George Atkinson (1968-77) 13 Greg Pruitt (1982-84)

MOST YARDS RETURNED

- 221 Neal Colzie (1975-78)
- 101 Greg Pruitt (1982-84)

MOST TOUCHDOWNS

None

BEST AVERAGE PER RETURN (10+ RETURNS)

- 12.3 Neal Colzie (1975-78)
- 8.0 Rodger Bird (1967-71)

GAME

MOST PUNT RETURNS

- 5 Rodger Bird (12-31-67 vs. Houston)
- 5 Neal Colzie
- - (12-24-77 at Baltimore (OT))
- 5 Grea Pruitt
 - (1-1-84 vs. Pittsburgh)

MOST YARDS RETURNED

- 64 Neal Colzie
 - (12-28-75 vs. Cincinnati)
- 53 Neal Colzie
 - (12-18-76 vs. New England)

MOST TOUCHDOWNS

None

BEST AVERAGE PER RETURN (3+ RETURNS)

- 17.7 Neal Colzie
 - (12-18-76 vs. New England)
- 16.0 Neal Colzie
 - (12-28-75 vs. Cincinnati)

LONGEST PUNT RETURN

- 37 George Atkinson
- (12-23-72 at Pittsburgh) 25 Neal Colzie

 - (1-1-77 vs. Minnesota)

KICKOFF RETURNS

CARFER

MOST KICKOFF RETURNS

- 16 Carl Garrett (1976-77) 16 Clarence Davis (1971-78)
- MOST YARDS RETURNED

481 Carl Garrett (1976-77)

- 343 Clarence Davis (1971-78)
- BEST AVERAGE PER RETURN (10+ RETURNS)
- 30.0 Carl Garrett (1976-77)
- 27.9 George Atkinson (1968-77) MOST TOUCHDOWNS

None

GAME

MOST KICKOFF RETURNS 8 Marcus Knight (1-26-03 vs.

- Tampa Bay)
- 5 Carl Garrett
 - (12-24-77 at Baltimore (OT))
- 4 by Several Players

MOST YARDS RETURNED

- 169 Carl Garrett
 - (12-24-77 at Baltimore (OT))
- 119 Carl Garrett
- (12-18-76 vs. New England)

MOST TOUCHDOWNS

None

BEST AVERAGE PER RETURN (3+ RET.)

- 37.0 Carl Garrett (1-1-78 at Denver)
- 33.8 Carl Garrett (12-24-77 at Baltimore (OT))

LONGEST KICKOFF RETURN

- 62 Carl Garrett (1-1-78 at Denver)
- 52 George Atkinson (1-4-70 vs. Kansas City)

INTERCEPTIONS

CAREER

MOST INTERCEPTIONS

- 8 Lester Hayes (1977-86)
 - 7 Willie Brown (1967-77)

MOST YARDS RETURNED

- 196 Willie Brown (1967-77)
- 98 George Atkinson (1968-77)

MOST TOUCHDOWNS

- 3 Willie Brown (1967-77)
- 2 Lester Hayes (1977-86)
- 1 George Atkinson (1968-77) 1 Tory James (2002)

GAME

MOST INTERCEPTIONS

- 3 Rod Martin
 - (1-25-81 vs. Philadelphia)
- 2 Jack Tatum
 - (1-4-76 vs. Pittsburgh)
- 2 Lester Hayes
 - (1-28-80 vs. Houston)
- 2 Lester Haves
- (1-4-81 at Cleveland)
- 2 Mike Davis
 - (1-8-84 vs. Seattle)
- 2 Tory James
- (1-6-01 vs. Miami)

MOST YARDS RETURNED

- 98 Tory James (1-6-01 vs. Miami)
- 75 Willie Brown
- (1-9-77 vs. Minnesota) MOST TOUCHDOWNS

1 George Atkinson

- (12-21-69 vs. Houston)
- 1 Willie Brown
 - (12-27-70 vs. Miami)
- 1 Willie Brown (12-22-73 vs. Pittsburgh)

- 1 Willie Brown (1-9-77 vs. Minnesota)
- Lester Haves
 - (12-28-80 vs. Houston)
- 1 Lester Hayes (1-1-84 vs. Pittsburgh)
- Jack Squirek
- (1-22-84 vs. Washington)
- 1 Tory James (1-6-01 vs. Miami)

LONGEST INTERCEPTION RETURN

- 90 Tory James
 - (1-6-01 vs. Miami)
- 75 Willie Brown (1-9-77 vs. Minnesota)

PUNTING

CAREER

MOST PUNTS

- 111 Ray Guy (1973-86)
- 42 Mike Eischeid (1966-71) MOST YARDS PUNTING

4.695 Ray Guy (1973-86)

- 1.797 Mike Eischeid (1966-71)
- BEST AVERAGE PER PUNT 42.8 Mike Eischeid (1966-71)

42.3 Ray Guy (1973-86)

GAME MOST PUNTS

- 9 Shane Lechler (1-19-02 at New England)
- 9 Ray Guy
 - (1-4-81 at Cleveland)
- 9 Ray Guy

(12-28-80 vs. Houston) MOST YARDS PUNTING

- 460 Ray Guy
- (12-28-80 vs. Houston)
- 374 Ray Guy

(12-24-77 at Baltimore (OT))

BEST AVG. PER PUNT

- (3+ PUNTS)
- 56.0 Ray Guy
 - (1-11-81 at San Diego)
- 51.0 Ray Guy

(12-28-80 vs. Houston)

- LONGEST PUNT
 - 71 Ray Guy
 - (1-11-81 at San Diego)
 - 66 Ray Guy (12-28-80 vs. Houston)

RAIDERS MONDAY NIGHT RECORD

			1970-2009 (36-25-1)
10/19/70	W	34-20	WASHINGTON
10/4/71	W	34-20	at Cleveland
10/9/72	W	34-0	at Houston
12/11/72	W	24-16	NEW YORK JETS
10/22/73	T	23-23	at Denver(51,270)
9/16/74	L	20-21	at Buffalo
9/22/75	W	31-21	at Miami
12/8/75	W	17-10	DENVER
9/20/76	W	24-21	at Kansas City
12/6/76	W	35-20	CINCINNATI
10/3/77	W	37-28	at Kansas City
11/28/77	W	34-13	BUFFALO
11/13/78	W	34-21	at Cincinnati
10/8/79	W	13-3	MIAMI (54,600) at New Orleans (71,323)
12/3/79	W	42-35 45-34	at New Orleans
10/20/80	W	45-34 19-17	at Pillsburgh
1/17/80 12/1/80	W	9-3	DENVER
9/14/81	W	9-3 36-10	at Minnesota
12/7/81	W	30-10	PITTSBURGH
12/7/61	L	10-23	at San Diego
11/22/82	W	28-24	SAN DIEGO(55,060)
9/19/83	W	27-14	MIAMI
9/24/84	W	33-30	SAN DIEGO
11/12/84	L	14-17	at Seattle
12/10/84	W	24-3	at Detroit
10/28/85	W	34-21	SAN DIEGO
12/23/85	W	16-6	at L.A. Rams
2/8/86	Ľ	0-37	at Seattle
10/12/87	Ē	14-30	at Denver
11/30/87	w	37-14	at Seattle
9/26/88	W	30-27	at Denver (OT)
11/28/88	Ĺ	27-35	at Seattle
10/9/89	W	14-7	at New York Jets
11/19/90	W	13-10	at Miami(72,393)
12/10/90	W	38-31	at Detroit
10/28/91	L	21-24	at Kansas City
12/16/91	L	0-27	at New Orleans
9/28/92	L	7-28	at Kansas City
12/14/92	L	7-20	at Miami(72,220)
10/18/93	W	23-20	at Denver(75,937)
9/5/94	L	14-44	at San Francisco
12/5/94	W	24-17	at San Diego
10/16/95	L	0-27	at Denver(75,914)
11/27/95	L	6-12	at San Diego
10/21/96	W	23-14	at San Diego
11/4/96	L	21-22	DENVER
12/9/96	W	26-7	KANSAS CITY
9/8/97	L	27-28	KANSAS CITY
11/24/97	L	3-31	at Denver
11/22/99	L L	21-27 24-27	at Denver (OT)
11/13/00	W		
11/5/01 11/11/02	W	38-28 34-10	DENVER
12/2/02	W	26-20	NEW YORK JETS
9/22/03	L VV	10-31	at Denver(62,257)
10/20/03	Ĺ	10-31	KANSAS CITY
12/22/03	Ĺ	7-41	GREEN BAY
9/11/06	Ĺ	0-27	SAN DIEGO
11/6/06	Ĺ	0-27	at Seattle
9/8/08	Ĺ	14-41	DENVER
9/14/09	Ĺ	20-24	SAN DIEGO
٥,, ٥٥	-		5 = 3.5

RAIDERS SHUTOUT VICTORIES

(LEAGUE	GAMES	ONLY)
---------	-------	-------

12/16/62	20-0	BOSTON PATRIOTS
9/10/67	51-0	DENVER BRONCOS
11/24/68	34-0	at Cincinnati Bengals
9/26/71	34-0	at San Diego Chargers
10/9/72	34-0	at Houston Oilers
11/4/73	42-0	NEW YORK GIANTS
9/29/74	17-0	at Pittsburgh Steelers
10/5/75	6-0	at San Diego Chargers
10/26/75	25-0	SAN DIEGO CHARGERS
12/12/76	24-0	at San Diego Chargers
9/18/77	24-0	SAN DIEGO CHARGERS
		NEW YORK JETS
9/13/87		at Green Bay Packers
9/15/91	16-0	INDIANAPOLIS COLTS
		at Seattle Seahawks
		DENVER BRONCOS
12/19/99	45-0	TAMPA BAY BUCCANEERS
12/28/02	24-0	KANSAS CITY CHIEFS

OVERTIME GAME RESULTS

Won 15, Lost 18

11/23/75	W	26-23 at Washington
11/30/75	W	37-34
12/24/77	W	37-31
10/1/78	W	25-19
9/14/80	L	24-30 at San Diego
10/28/84	L	19-22 DENVĒR
11/10/85	L	34-40 at San Diego
11/24/85	W	31-28 DENVER
12/8/85	W	17-14
11/20/86	W	37-31at San Diego
11/30/86	L	27-33PHILADELPHIA
9/26/88	W	30-27
12/3/89	W	16-13 DENVER
10/13/91	W	23-20 at Seattle
12/8/91	L	27-30BUFFALO
9/13/92	L	21-24
1/2/94	W	33-30 DENVER
10/16/94	L	17-20
9/17/95	L	17-23 at Kansas City
11/10/96	L	7-20
11/17/96	L	13-16MINNESOTÁ
8/31/97	L	21-24
11/22/99	L	21-27
1/2/00	W	41-38 at Kansas City
10/8/00	W	34-28 at San Francisco
12/2/01	L	31-34ARIZONA
1/19/02	L	13-16 at New England (AFC Playoff)
10/20/02	L	21-27
11/3/02	L	20-23 SAN FRANCISCO
9/28/03	W	34-31
11/9/03	L	24-27 NEW YORK JETS
9/16/07	L	20-23
10/19/08	W	16-13 NEW YORK JETS

RAIDERS ATTENDANCE RECORDS

TOTAL ATTENDANCE—HOME AND AWAY

Year	League Home	Games Away	Total Preseason	Total Postseason	Total Games	Total
1960	87,281	94,010	48,643		19	209,934
1961	53,582	114,083	35,736		19	203,401
1962	76,893	133,081	49,053		19	259,027
1963	122,048	163,013	58,710		19	343,771
1964	127,369	185,249	80,152		19	372,770
1965	136,064	231,468	88,544		19	456,076
1966	253,508	229,605	104,144		18	587,257
1967	276,498	296,833	121,708	128,876	21	823,915
1968	328,705	287,007	209,469	115,984	21	941,165
1969	371,714	301,976	213,235	108,083	21	995,008
1970	381,418	378,080	333,790	110,769	22	1,204,037
1971	382,755	438,141	335,309	,	20	1,156,205
1972	379,522	405,628	351,940	50,350	21	1,187,440
1973	396,604	357,000	336,441	133,709	22	1,233,754
1974	376,541	428,572	266,455	108,024	22	1,179,592
1975	377,380	381,744	316,225	103,097	22	1,178,446
1976	375,013	407,915	253,139	211,282	23	1,247,349
1977	379,878	453,905	329,692	135,807	22	1,299,282
1978	435,225	515,731	220,527	,	20	1,171,483
1979	436,560	510,588	227,684		21	1,174,832
1980	394,682	531,815	186,011	262,187	24	1,374,695
1981	391,913	520,920	192,072	- , -	20	1,104,905
1982	227,193	269,997	228,717	147,934	15	873,841
1983	420,776	517,409	198,309	257,689	23	1,394,183
1984	560,181	541,835	216,908	64,910	21	1,383,834
1985	562,446	528,767	219,063	89,289	21	1,399,567
1986	560,081	520,717	213,923		20	1,294,721
1987	429,813*	441,488**	208,530		19***	1,079,831
1988	459,841	541,288	223,589		20	1,224,718
1989	423,641	563,263	165,596		20	1,152,500
1990	476,581	577,187	257,850	173,120	23	1,484,783
1991	521,600	530,509	242,663	77,191	22	1,371,963
1992	431,495	535,471	217,126		20	1,184,092
1993	399,076	548,340	265,725	148,090	23	1,361,231
1994	421,756	558,455	257,895		21	1,238,106
1995	423,376	556,666	209,046		20	1,189,088
1996	425,018	530,488	220,575		21	1,176,081
1997	375,499	514,622	171,339		20	1,061,460
1998	386,548	529,419	185,001		20	1,100,968
1999	497,041	634,089	186,426		20	1,131,130
2000	462,515	536,140	185,380	124,782	22	1,308,817
2001	472,091	563,480	266,369	121,795	23	1,423,735
2002	485,092	559,050	207,225	192,354	23	1,443,721
2003	440,063	535,730	193,686		20	1,169,479
2004	405,936	551,687	172,423		20	1,130,046
2005	418,450	595,011	200,161		20	1,213,622
2006	467,964	571,742	244,374		21	1,284,080
2007	472,876	560,974	218,849		20	1,252,699
2008	462,800	561,223	228,246		20	1,252,269
2009	354,276	573,263	194,354		20	1,121,893

^{*—}Includes two games played with replacement players

^{**—}Includes one game played with replacement players

^{***—}Includes three games played with replacement players

AVERAGE HOME LEAGUE GAME TICKET COUNTS

	AVER	AGE HOME LEAGUE GAME TICKET COUNTS
1960	9,612	Kezar Stadium (4)
	10,006	Candlestick Park (3)
1961	7,655	Candlestick Park (7)
1962	10,985	Frank Youell Field (7)
1963	17,435	Frank Youell Field (7)
1964	18,196	Frank Youell Field (7)
1965	21,012	Frank Youell Field (7)
1966	36,215	Oakland Coliseum (7)
1967	39,450	Oakland Coliseum (7)
1968	46,958	Oakland Coliseum (7)
1969	53,102	Oakland Coliseum (7)
1970	54,488	Oakland Coliseum (7)
1971	54,679	Oakland Coliseum (7)
1972	54,217	Oakland Coliseum (7)
1973	56,658	Oakland Coliseum (6); Cal Berkeley (1)
1974	53,792	Oakland Coliseum (7)
1975	53,911	Oakland Coliseum (7)
1976	53,573	Oakland Coliseum (7)
1977	54,268	Oakland Coliseum (7)
1978	54,403	Oakland Coliseum (8)
1979	54,570	Oakland Coliseum (8)
1980	49,335	Oakland Coliseum (8)
1981	48,989	Oakland Coliseum (8)
1982	56,798	Los Angeles Memorial Coliseum (4)
1983	52,597	Los Angeles Memorial Coliseum (8)
1984	70,023	Los Angeles Memorial Coliseum (8)
1985	70,306	Los Angeles Memorial Coliseum (8)
1986	70,010	Los Angeles Memorial Coliseum (8)
1987	53,727*	Los Angeles Memorial Coliseum (8)
1988	57,480	Los Angeles Memorial Coliseum (8)
1989	52,955	Los Angeles Memorial Coliseum (8)
1990	59,580	Los Angeles Memorial Coliseum (8)
1991	65,200	Los Angeles Memorial Coliseum (8)
1992	53,937	Los Angeles Memorial Coliseum (8)
1993	49,885	Los Angeles Memorial Coliseum (8)
1994	52,719	Los Angeles Memorial Coliseum (8)
1995	52,922	Oakland-Alameda County Coliseum (8)
1996	53,127	Oakland-Alameda County Coliseum (8)
1997	46,938	Oakland-Alameda County Coliseum (8)
1998	48,319	Network Associates Coliseum (8)
1999	49,768	Network Associates Coliseum (8)
2000	57,814	Network Associates Coliseum (8)
2001	59,011	Network Associates Coliseum (8)
2002	60,037	Network Associates Coliseum (8)
2003	55,008	Network Associates Coliseum (8)
2004	50,742	Network Associates Coliseum (8)
2005	52,306	McAfee Coliseum (8)
2006	58,496	McAfee Coliseum (8)
2007	59,110	McAfee Coliseum (8)
2008	57,850	Oakland-Alameda County Coliseum (8)
2009	44,285	Oakland-Alameda County Coliseum (8)
	,	ith replacement players

*Includes two games played with replacement players.

HOME RECORDS BY S	STADIUM			
	WON	LOST	TIED	PCT.
Kezar Stadium (1960)	2	2	0	.500
Candlestick Park (1960-61)	2	8	0	.200
Frank Youell Field (1962-65)	17	11	0	.607
Oakland-Alameda County Coliseum (1966-81, 1995-09)	142	90	3	.612
Memorial Stadium, Berkeley (1973)	1	0	0	1.000
Los Angeles Memorial Coliseum (1982-94)	64	36	0	.640
TOTAL	228	147	3	.608

LEAGUE GAME RECORDS

	LEA	IGUE GAI	WE KECO	KD3	
	HOME		I	AWAY	
92,496	Denver	1986	90,129	at Washington	2005
92,488	San Francisco	1991	84,285	at Cleveland	1971
92,488	Dallas	1992	83,489	at Dallas	2009
92,487	San Francisco	1985	83,102	at New Orleans	1971
92,469	Denver	1984	82,094	at Kansas City	1972
90,016	Denver	1989	81,503	at Cleveland	1977
87,291	Pittsburgh	1984	80,638	at Detroit	1981
	NFL TEAMS AT RAIDERS			RAIDERS AT NFL CITIES	
61,595	Arizona	2006	58,814	at Arizona	2002
61,196	Atlanta	2008	70,616	at Atlanta	2004
54,689	Baltimore (Colts)	1971	59,008	at Baltimore (Colts)	1973
45,398	Baltimore (Ravens)	2003	71,254	at Baltimore (Ravens)	2008
86,746	Buffalo	1991	80,332	at Buffalo	1990
60,637	Carolina	2000	73,518	at Carolina	2004
86,011	Chicago	1987	66,950	at Chicago	1993
59,012	Cincinnati	1985	65,882	at Cincinnati	2006
70,030	Cleveland	1986	84,285	at Cleveland	1971
92,488	Dallas (Cowboys)	1992	83,489	at Dallas (Cowboys)	2009
12,500	Dallas (Texans)	1962	21,000	at Dallas (Texans)	1960
92,496	Denver	1986	76,753	at Denver	2003
61,547	Detroit	2007	80,638	at Detroit	1981
62,298	Green Bay	2003	59,872	at Green Bay	1999
54,705	Houston (Oilers)	1971	62,425	at Houston (Oilers)	1991
49,603	Houston (Texans)	2007	70,741	at Houston (Texans)	2004
62,000	Indianapolis	2007	57,230	at Indianapolis	2004
46,433	Jacksonville	1996	66,905	at Jacksonville	2007
68,771	Kansas City	1986	82,094	at Kansas City	1972
86,203	L.A. Rams	1991	71,039	at L.A. Rams	1977
74,121	Miami (at Berkeley)	1973	80,047	at Miami	1975
56,653	Minnesota	2003	64,080	at Minnesota	1999
62,552	New England	2002	61,279	at New England	1976
56,269	New Orleans	1985	83,102	at New Orleans	1971
73,318	New York Giants	1986	79,012	at New York Giants	2009
62,632	New York Jets	2000	78,039	at New York Jets	2006
60,117	Philadelphia	1986	71,252	at Philadelphia	1980
87,291	Pittsburgh	1984	62,260	at Pittsburgh	2002
80,674	San Diego	1984	68,097	at San Diego	2008
92,488	San Francisco	1991	69,357	at San Francisco	1994
81,201	Seattle	1985	68,681	at Seattle	2000
43,869	St. Louis (Cardinals)	1983	49,051	at St. Louis (Cardinals)	1973
50,164	St. Louis (Rams)	2006	66,070	at St. Louis (Rams)	2002
60,874	Tampa Bay	2004	64,847	at Tampa Bay	2008
61,934	Tennessee	2001	68,809	at Tennessee	2003
56,763	Washington	1989	90,129	at Washington	2005

POSTSEASON GAME RECORDS

	HOME		1	AWAY	
92,488	Cincinnati	1990	103,424	Minnesota (SB XI)	1976
92,434	Pittsburgh	1983	80,632	at Buffalo	1990
92,335	Seattle	1983	80,290	at Buffalo	1993
90,888	N.Y. Jets	1982	80,047	at Miami	1973
89,289	New England	1985	79,473	at Cleveland	1980
			77,191	at Kansas City	1991
	NFL TEAMS AT RAIDERS				
62,748	Baltimore	2000		RAIDERS AT NFL CITIES	
92,488	Cincinnati	1990	60,763	at Baltimore	1977
57,246	Cleveland	1982	80,632	at Buffalo	1990
67,800	Denver	1993	79,473	at Cleveland	1980
54,539	Houston	1980	75,044	at Denver	1977
54,544	Kansas City	1969	77,191	at Kansas City	1991
61,998	Miami	2000	75,105	at Miami	1973
89,289	New England	1985	62,627	at New York Jets	1968
90,688	New York Jets	1982	50,350	at Pittsburgh	1972
92,434	Pittsburgh	1983	52,675	at San Diego	1980
92,335	Seattle	1983	64,910	at Seattle	1984
62,554	Tennessee	2002	60,292	at New England	2001

Preseason Vs. All Opponents

Opponent	1st Met	W	L	T V	Vin Pct.
Arizona Cardinals	1976	7	4	0	.636
Atlanta Falcons	1974	3	1	0	.750
Buffalo Bills	1960	5	1	0	.833
Chicago Bears	1977	4	4	0	.500
Cleveland Browns	1982	1	3	0	.250
Dallas Cowboys	1972	17	9	0	.654
Denver Broncos	1961	7	4	0	.636
Detroit Lions	1974	4	1	0	.800
Green Bay Packers	1970	5	3	0	.625
Houston Texans	2005	0	1	0	.000
Indianapolis Colts	1968	2	4	0	.333
Kansas City Chiefs	1960	1	8	0	.111
Miami Dolphins	1984	0	3	0	.000
Minnesota Vikings	1973	1	3	0	.250
New England Patriots	1960	6	5	1	.545
New Orleans Saints	1990	2	2	0	.500
New York Jets	1960	7	2 2	0	.778
Philadelphia Eagles	1970	3	2	0	.600
Pittsburgh Steelers	1970	1	2	0	.333
St. Louis Rams	1970	11	7	0	.611
San Diego Chargers	1960	7	7	0	.500
San Francisco 49ers	1967	19	18	0	.514
Seattle Seahawks	1976	2	6	0	.250
Tampa Bay Buccaneers	1998	0	1	0	.000
Tennessee Titans	1961	5	5	0	.500
Washington Redskins	1980	1	4	0	.200
TOTALS		121	110	1	.524

Preseason Results

			1960 (2-3)	
7/31	L	13-20	DALLAS TEXANS (Kezar)	
8/13	W	23-17	N.Y. Titans at Sacramento	
8/19	L	17-24	L.A. CHARGERS (Kezar)	
8/24	W	26-21	at Buffalo	
8/28	L	14-28	Boston at Amherst, Mass)0)
			1961 (1-3)	
8/3	L	17-35	Houston at Honolulu)0)
8/10	L	21-48	Denver at Spokane)0)
8/27	L	7-35	at San Diego	
9/4	W	49-12	DENVER (Candlestick))0)
			1962 (1-4)	
8/4	L	3-13	Dallas Texans at Atlanta(8,00	
8/11	W	21-20	Boston at Providence, R.I(9,00	
8/18	L	6-22	Dallas Texans at Midland, Texas	
8/26	L	27-33	SAN DIEGO (Youell)	
8/31	L	12-41	Denver at Stockton)0)
			1963 (3-2)	
8/4	W	24-17	BOSTON (Youell)(9,72	21)
8/11	W	35-19	DENVER (Youell)	55)
8/17	L	21-35	Kansas City at Seattle	
8/23	W	43-16	NEW YORK JETS (Youell)(8,31	
8/31	L	3-13	at San Diego	7)
			1964 (3-2)	
8/9	L	14-21	KANSAS CITY (Youell)	(8
8/14	W	20-7	at Denver(13,54	1 5)
8/23	W	34-31	BUFFALO (Youell)	
8/29	W	34-20	Houston at Las Vegas	,
9/5	L	10-24	at San Diego	
			* Night gai	me

1965 (3-2)

			1965 (3-2)
8/7	W	10-3	at San Diego
8/14	L	17-27	Denver at Salt Lake City(18,000)
8/22	W	23-6	KANSAS CITY (Youell)
8/28	L	17-46	San Diego at Portland, Ore
9/4	W	30-20	Denver at Sacramento
0, .	••	00 20	1966 (2-2)
0/0		47.00	· ·
8/2	L	17-26	at Houston
8/13	W	17-7	at San Diego
8/20	L	10-21	Boston at Anaheim
8/28	W	52-21	at Denver(14,074)
			1967 (2-3)
8/5	W	24-23	SAN DIEGO
8/12	W	24-7	HOUSTON(23,647)*
8/19	L	0-48	Kansas City at Portland, Ore
8/27	L	17-21	Denver at North Platte, Neb
9/3	L	10-13	SAN FRANCISCO
			1968 (3-2)
8/3	L	12-14	BALTIMORE(51,154)*
8/10	W	37-7	SAN DIEGO
8/24	L	21-31	at Kansas City
9/1	W	26-19	at San Francisco (Kezar)
	W		
9/7	VV	23-7	Denver at Portland, Ore
			1969 (2-3)
8/2	L	17-23	Kansas City at Birmingham, Ala(21,000)*
8/9	L	30-34	BALTIMORE
8/16	L	7-10	at San Diego
8/25	W	24-6	NEW YORK JETS(52,927)*
8/31	W	42-28	SAN FRANCISCO
			1970 (2-4)
8/8	L	21-33	BALTIMORE(53,519)
8/17	W	30-19	at Philadelphia
8/22	Ë	23-34	at L.A. Rams
8/30	Ĺ	7-37	GREEN BAY(53,395)
9/6	W	31-17	at San Francisco
9/12	L	6-20	PITTSBURGH(53,005)
3/12	_	0-20	
			1971 (5-1)
8/9	L	24-25	PHILADELPHIA
8/14	W	41-20	NEW YORK JETS
8/21	W	20-7	L.A. RAMS (Berkeley)
8/28	W	17-13	at Green Bay
9/4	W	34-28	SAN FRANCISCO
9/11	W	24-3	Baltimore at Jacksonville, Fla
			1972 (4-2)
8/5	W	31-24	NEW ENGLAND
8/14	W	16-0	BALTIMORE
8/19	W	34-9	at L.A. Rams
8/26	W	31-13	BUFFALO (Berkeley)
9/3	L	21-34	at San Francisco
9/9	L	10-16	at Dallas(62,607)*
			1973 (4-1-1)
8/5	Т	17-17	at New England(43,914)*
8/11	W	27-26	DALLAS
8/18	W	27-26 16-3	L.A. RAMS (Berkeley)
-, -			
8/25 9/1	L W	10-34 23-17	MINNESOTA (Berkeley)
9/1 9/8	W	23-17 17-7	at Buffalo
3/0	VV	17-7	(-, -,
			1974 (5-1)
8/3	W	27-7	DALLAS
8/10	W	28-16	ATLANTA (Berkeley)
8/16	W	41-10	at Detroit
8/24	L	14-25	PHILADELPHIA
9/2	W	20-19	at San Francisco
9/7	W	31-6	NEW YORK JETS (Berkeley)

1	0	7	5	1	5	_	٦	1

			1975 (5-1)
8/10	W	34-0	DETROIT (Berkeley)
8/17	W	24-21	PITTSBURGH (Berkeley)
8/23	W	22-7	at Atlanta
8/30	W	40-21	SAN FRANCISCO
9/5 9/11	W L	31-20 0-6	at Dallas
9/11	_	0-6	1976 (5-1)
7/01	W	07.14	
7/31 8/7	W	27-14 20-9	DALLAS
8/13	W	41-17	at NY Jets (Yankee Stadium)(10,726)*
8/21	Ľ	14-23	L.A. RAMS
8/29	W	14-9	at San Francisco
9/4	W	45-28	SEATTLE
			1977 (4-2)
8/8	W	40-0	HOUSTON(51,777)*
8/13	L	13-20	CHICAGO
8/18	L	10-12	at Seattle
8/27	W	35-7	SAN DIEGO(52,346)*
9/3	W	33-0	SAN FRANCISCO
9/9	W	21-0	at L.A. Rams
			1978 (2-2)
8/5	W	14-13	at Chicago(54,758)*
8/12	L	7-21	NEW ENGLAND
8/20	W	31-14	at San Francisco
8/26	L	3-28	L.A. RAMS(53,776)*
			1979 (3-2)
7/28	W	20-13	Dallas at Canton, Ohio(20,648)
8/4	L W	14-20 (OT) 41-10	at L.A. Rams
8/11 8/19	L	14-35	at New England(46,518)
8/25	W	48-21	BUFFALO
0/20	••	10 21	1980 (2-2)
8/9	L	14-33	at San Francisco
8/16	W	31-29	NEW ENGLAND
8/23	Ë	17-34	at Washington
8/30	W	24-23	PHILADELPHIA
			1981 (2-2)
8/8	W	17-16	ATLANTA
8/15	L	14-34	at Green Bay
8/22	L		
8/29		21-23	at New England(43,032)
	W	21-23 21-7	at New England
	W		
8/14	W	21-7 17-14	SAN FRANCISCO
8/21	W L	21-7 17-14 16-30	SAN FRANCISCO (51,192)* 1982 (2-2) at San Francisco (61,065) at Detroit (59,924)*
8/21 8/29	W L W	21-7 17-14 16-30 24-3	SAN FRANCISCO (51,192)* 1982 (2-2) at San Francisco (61,065) at Detroit (59,924)* GREEN BAY (54,268)*
8/21	W L	21-7 17-14 16-30	SAN FRANCISCO
8/21 8/29 9/4	W L W L	21-7 17-14 16-30 24-3 10-37	SAN FRANCISCO
8/21 8/29 9/4	W L W L	21-7 17-14 16-30 24-3 10-37 26-23 (OT)	SAN FRANCISCO
8/21 8/29 9/4 8/6 8/13	W L W L	21-7 17-14 16-30 24-3 10-37 26-23 (OT) 17-20	SAN FRANCISCO (51,192)* 1982 (2-2) at San Francisco (61,065) at Detroit (59,924)* GREEN BAY (54,268)* CLEVELAND (53,460)* 1983 (1-3) SAN FRANCISCO (41,337)* at New York Jets (51,454)*
8/21 8/29 9/4 8/6 8/13 8/20	W L W L	21-7 17-14 16-30 24-3 10-37 26-23 (OT) 17-20 21-27	SAN FRANCISCO (51,192)* 1982 (2-2) at San Francisco (61,065) at Detroit (59,924)* GREEN BAY (54,268)* CLEVELAND (53,460)* 1983 (1-3) SAN FRANCISCO (41,337)* at New York Jets (51,454)* CHICAGO (41,032)*
8/21 8/29 9/4 8/6 8/13	W L W L	21-7 17-14 16-30 24-3 10-37 26-23 (OT) 17-20	SAN FRANCISCO (51,192)* 1982 (2-2) at San Francisco (61,065) at Detroit (59,924)* GREEN BAY (54,268)* CLEVELAND (53,460)* 1983 (1-3) SAN FRANCISCO (41,337)* at New York Jets (51,454)* CHICAGO (41,032)* at Cleveland (64,486)*
8/21 8/29 9/4 8/6 8/13 8/20 8/26	W L W L	21-7 17-14 16-30 24-3 10-37 26-23 (OT) 17-20 21-27 17-20	SAN FRANCISCO (51,192)* 1982 (2-2) at San Francisco (61,065) at Detroit (59,924)* GREEN BAY (54,268)* CLEVELAND (53,460)* 1983 (1-3) SAN FRANCISCO (41,337)* at New York Jets (51,454)* CHICAGO (41,032)* at Cleveland (64,486)*
8/21 8/29 9/4 8/6 8/13 8/20 8/26	W L W L L	21-7 17-14 16-30 24-3 10-37 26-23 (OT) 17-20 21-27 17-20	SAN FRANCISCO (51,192)* 1982 (2-2) at San Francisco (61,065) at Detroit (59,924)* GREEN BAY (54,268)* CLEVELAND (53,460)* 1983 (1-3) SAN FRANCISCO (41,337)* at New York Jets (51,454)* CHICAGO (41,032)* at Cleveland (64,486)* 1984 (1-3) at San Francisco (61,361)*
8/21 8/29 9/4 8/6 8/13 8/20 8/26	W L W L	21-7 17-14 16-30 24-3 10-37 26-23 (OT) 17-20 21-27 17-20	SAN FRANCISCO (51,192)* 1982 (2-2) at San Francisco (61,065) at Detroit (59,924)* GREEN BAY (54,268)* CLEVELAND (53,460)* 1983 (1-3) SAN FRANCISCO (41,337)* at New York Jets (51,454)* CHICAGO (41,032)* at Cleveland (64,486)*
8/21 8/29 9/4 8/6 8/13 8/20 8/26	W L W L L L W	21-7 17-14 16-30 24-3 10-37 26-23 (OT) 17-20 21-27 17-20 10-13 21-20	SAN FRANCISCO (51,192)* 1982 (2-2) at San Francisco
8/21 8/29 9/4 8/6 8/13 8/20 8/26 8/4 8/10 8/19	W L W L L L W L	21-7 17-14 16-30 24-3 10-37 26-23 (OT) 17-20 21-27 17-20 10-13 21-20 23-29	SAN FRANCISCO (51,192)* 1982 (2-2) at San Francisco
8/21 8/29 9/4 8/6 8/13 8/20 8/26 8/4 8/10 8/19 8/24	W L W L L L W L	21-7 17-14 16-30 24-3 10-37 26-23 (OT) 17-20 21-27 17-20 10-13 21-20 23-29	SAN FRANCISCO (51,192)* 1982 (2-2) at San Francisco
8/21 8/29 9/4 8/6 8/13 8/20 8/26 8/4 8/10 8/19	W L W L L L	21-7 17-14 16-30 24-3 10-37 26-23 (OT) 17-20 21-27 17-20 10-13 21-20 23-29 14-20	SAN FRANCISCO (51,192)* 1982 (2-2) at San Francisco
8/21 8/29 9/4 8/6 8/13 8/20 8/26 8/4 8/10 8/19 8/24	W L W L L L L L L L L L L L L L L L L L	21-7 17-14 16-30 24-3 10-37 26-23 (OT) 17-20 21-27 17-20 10-13 21-20 23-29 14-20	SAN FRANCISCO (51,192)* 1982 (2-2) at San Francisco
8/21 8/29 9/4 8/6 8/13 8/20 8/26 8/4 8/10 8/19 8/10 8/18	W L W L L L L L L L L	21-7 17-14 16-30 24-3 10-37 26-23 (OT) 17-20 21-27 17-20 10-13 21-20 23-29 14-20 21-28 9-14	SAN FRANCISCO (51,192)* 1982 (2-2) at San Francisco (61,065) at Detroit (59,924)* GREEN BAY (54,268)* CLEVELAND (53,460)* 1983 (1-3) SAN FRANCISCO (41,337)* at New York Jets (51,454)* CHICAGO (41,032)* at Cleveland (64,486)* 1984 (1-3) at San Francisco (61,361)* at Washington (55,415)* MIAMI (47,060) NEW YORK JETS (53,072)* 1985 (1-3) SAN FRANCISCO (61,784)* WASHINGTON (56,939)

*Night game

1986 (2-2)

			1986 (2-2)
8/10	L	0-32	at San Francisco
8/16	W	24-19	DALLAS
8/22	W	24-10	NEW ENGLAND
8/28	L	22-25	CLEVELAND
			1987 (1-3)
8/15	L	16-42	SAN FRANCISCO
8/22	L	3-7	BUFFALO(47,281)*
8/30	W	34-10	at Dallas(50,729)*
9/5	L	17-20	CHICAGO
			1988 (1-3)
8/6	L	10-24	at San Francisco
8/13	ī	17-27	DALLAS
8/20	Ĺ	27-45	WASHINGTON(45,982)*
8/26	W	37-22	Chicago(63,079)*
			1989 (0-4)
8/12	L	7-37	SAN FRANCISCO(36,739)*
8/19	Ĺ	20-27	DALLAS
8/26	Ĺ	21-23	Houston at Oakland(50,642)*
9/2	Ē	38-41	CHICAGO
0/=	_	00	1990 (4-1)
0/5		10.17	
8/5	L W	10-17	New Orleans at London, England
8/11 8/18	W	23-13 16-14	at San Francisco
8/24	W	20-3	at Chicago
9/1	W	34-7	SAN DIEGO(30,326)
3/ 1	VV	34-7	
			1991 (3-2)
7/27	L	17-24	SAN FRANCISCO
8/3	L W	17-19	Miami at Tokyo, Japan
8/12	W	13-10	at Dallas(55,981)*
8/17 8/23	W	13-10 17-7	CHICAGO
0/20	VV	17-7	
			1992 (1-3)
8/8	L	10-24	at San Francisco
0//-			
8/15	L	16-19 (OT)	at L.A. Rams
8/22	L L	16-19 (OT) 23-27	at L.A. Rams
	L	16-19 (OT)	at L.A. Rams (61,113)* WASHINGTON (53,424) HOUSTON (50,084)
8/22	L L	16-19 (OT) 23-27	at L.A. Rams (61,113)* WASHINGTON (53,424) HOUSTON (50,084) 1993 (2-3)
8/22 8/29 7/31	L L W	16-19 (OT) 23-27 30-26	at L.A. Rams (61,113)* WASHINGTON (53,424) HOUSTON (50,084) 1993 (2-3) vs. Green Bay at Canton, Ohio (23,863)
8/22 8/29 7/31 8/8	L L W	16-19 (OT) 23-27 30-26 19-3 0-27	at L.A. Rams (61,113)* WASHINGTON (53,424) HOUSTON (50,084) 1993 (2-3) vs. Green Bay at Canton, Ohio (23,863) vs. San Francisco at Palo Alto (82,908)
8/22 8/29 7/31 8/8 8/14	L W W L L	16-19 (OT) 23-27 30-26 19-3 0-27 7-13	at L.A. Rams (61,113)* WASHINGTON. (53,424) HOUSTON. (50,084) 1993 (2-3) vs. Green Bay at Canton, Ohio (23,863) vs. San Francisco at Palo Alto. (82,908) at Dallas. (62,557)*
8/22 8/29 7/31 8/8 8/14 8/20	L W W L L	16-19 (OT) 23-27 30-26 19-3 0-27 7-13 7-18	at L.A. Rams (61,113)* WASHINGTON. (53,424) HOUSTON (50,084) 1993 (2-3) vs. Green Bay at Canton, Ohio (23,863) vs. San Francisco at Palo Alto. (82,908) at Dallas (62,557)* at Indianapolis (45,959)*
8/22 8/29 7/31 8/8 8/14	L W W L L	16-19 (OT) 23-27 30-26 19-3 0-27 7-13	at L.A. Rams (61,113)* WASHINGTON. (53,424) HOUSTON (50,084) 1993 (2-3) vs. Green Bay at Canton, Ohio (23,863) vs. San Francisco at Palo Alto. (82,908) at Dallas. (62,557)* at Indianapolis (45,959)* at L.A. Rams (50,438)*
8/22 8/29 7/31 8/8 8/14 8/20	L W W L L	16-19 (OT) 23-27 30-26 19-3 0-27 7-13 7-18	at L.A. Rams (61,113)* WASHINGTON. (53,424) HOUSTON (50,084) 1993 (2-3) vs. Green Bay at Canton, Ohio (23,863) vs. San Francisco at Palo Alto. (82,908) at Dallas (62,557)* at Indianapolis (45,959)*
8/22 8/29 7/31 8/8 8/14 8/20	L W W L L W	16-19 (OT) 23-27 30-26 19-3 0-27 7-13 7-18	at L.A. Rams (61,113)* WASHINGTON. (53,424) HOUSTON (50,084) 1993 (2-3) vs. Green Bay at Canton, Ohio (23,863) vs. San Francisco at Palo Alto. (82,908) at Dallas. (62,557)* at Indianapolis (45,959)* at L.A. Rams (50,438)*
8/22 8/29 7/31 8/8 8/14 8/20 8/28 7/31 8/7	L W W L L W W	16-19 (OT) 23-27 30-26 19-3 0-27 7-13 7-18 20-19 25-22 (OT) 27-19	at L.A. Rams (61,113)* WASHINGTON. (53,424) HOUSTON. (50,084) 1993 (2-3) vs. Green Bay at Canton, Ohio (23,863) vs. San Francisco at Palo Alto. (82,908) at Dallas. (62,557)* at Indianapolis (45,959)* at L.A. Rams (50,438)* 1994 (4-1) Denver at Barcelona, Spain (37,406)* at Dallas. (61,932)*
8/22 8/29 7/31 8/8 8/14 8/20 8/28 7/31 8/7 8/13	L W W L L W W K	16-19 (OT) 23-27 30-26 19-3 0-27 7-13 7-18 20-19 25-22 (OT) 27-19 17-27	at L.A. Rams (61,113)* WASHINGTON. (53,424) HOUSTON. (50,084) 1993 (2-3) vs. Green Bay at Canton, Ohio (23,863) vs. San Francisco at Palo Alto. (82,908) at Dallas. (62,557)* at Indianapolis (45,959)* at L.A. Rams (50,438)* 1994 (4-1) Denver at Barcelona, Spain (37,406)* at Dallas. (61,932)* at Pittsburgh (58,058)*
8/22 8/29 7/31 8/8 8/14 8/20 8/28 7/31 8/7 8/13 8/20	L W W L L W W W L W	16-19 (OT) 23-27 30-26 19-3 0-27 7-13 7-18 20-19 25-22 (OT) 27-19 17-27 29-20	at L.A. Rams (61,113)* WASHINGTON. (53,424) HOUSTON (50,084) 1993 (2-3) vs. Green Bay at Canton, Ohio (23,863) vs. San Francisco at Palo Alto. (82,908) at Dallas. (62,557)* at Indianapolis (45,959)* at L.A. Rams (50,438)* 1994 (4-1) Denver at Barcelona, Spain (37,406)* at Dallas. (61,932)* at Pittsburgh (58,058)* at L.A. Rams (50,315)*
8/22 8/29 7/31 8/8 8/14 8/20 8/28 7/31 8/7 8/13	L W W L L W W K	16-19 (OT) 23-27 30-26 19-3 0-27 7-13 7-18 20-19 25-22 (OT) 27-19 17-27	at L.A. Rams (61,113)* WASHINGTON. (53,424) HOUSTON. (50,084) 1993 (2-3) vs. Green Bay at Canton, Ohio (23,863) vs. San Francisco at Palo Alto. (82,908) at Dallas. (62,557)* at Indianapolis (45,959)* at L.A. Rams (50,438)* 1994 (4-1) Denver at Barcelona, Spain (37,406)* at Dallas. (61,932)* at Pittsburgh (58,058)* at L.A. Rams (50,315)* at Houston (50,182)
8/22 8/29 7/31 8/8 8/14 8/20 8/28 7/31 8/7 8/13 8/20	L W W L L W W W L W	16-19 (OT) 23-27 30-26 19-3 0-27 7-13 7-18 20-19 25-22 (OT) 27-19 17-27 29-20	at L.A. Rams (61,113)* WASHINGTON. (53,424) HOUSTON (50,084) 1993 (2-3) vs. Green Bay at Canton, Ohio (23,863) vs. San Francisco at Palo Alto. (82,908) at Dallas. (62,557)* at Indianapolis (45,959)* at L.A. Rams (50,438)* 1994 (4-1) Denver at Barcelona, Spain (37,406)* at Dallas. (61,932)* at Pittsburgh (58,058)* at L.A. Rams (50,315)*
8/22 8/29 7/31 8/8 8/14 8/20 8/28 7/31 8/7 8/13 8/20	L W W L L W W W L W	16-19 (OT) 23-27 30-26 19-3 0-27 7-13 7-18 20-19 25-22 (OT) 27-19 17-27 29-20	at L.A. Rams (61,113)* WASHINGTON. (53,424) HOUSTON. (50,084) 1993 (2-3) vs. Green Bay at Canton, Ohio (23,863) vs. San Francisco at Palo Alto. (82,908) at Dallas. (62,557)* at Indianapolis (45,959)* at L.A. Rams (50,438)* 1994 (4-1) Denver at Barcelona, Spain (37,406)* at Dallas. (61,932)* at Pittsburgh (58,058)* at L.A. Rams (50,315)* at Houston (50,182)
8/22 8/29 7/31 8/8 8/14 8/20 8/28 7/31 8/7 8/13 8/20 8/27	L W W L L W W W W W	16-19 (OT) 23-27 30-26 19-3 0-27 7-13 7-18 20-19 25-22 (OT) 27-19 17-27 29-20 24-23	at L.A. Rams (61,113)* WASHINGTON. (53,424) HOUSTON (50,084) 1993 (2-3) vs. Green Bay at Canton, Ohio (23,863) vs. San Francisco at Palo Alto. (82,908) at Dallas. (62,557)* at Indianapolis (45,959)* at L.A. Rams (50,438)* 1994 (4-1) Denver at Barcelona, Spain (37,406)* at Dallas. (61,932)* at Pittsburgh (58,058)* at L.A. Rams (50,315)* at Houston (50,182)
8/22 8/29 7/31 8/8 8/14 8/20 8/28 7/31 8/7 8/13 8/20 8/27	L W W L L W W W W W W W W	16-19 (OT) 23-27 30-26 19-3 0-27 7-13 7-18 20-19 25-22 (OT) 27-19 17-27 29-20 24-23 27-14 27-22 17-20	at L.A. Rams (61,113)* WASHINGTON. (53,424) HOUSTON (50,084) 1993 (2-3) vs. Green Bay at Canton, Ohio (23,863) vs. San Francisco at Palo Alto. (82,908) at Dallas. (62,557)* at Indianapolis (45,959)* at L.A. Rams (50,438)* 1994 (4-1) Denver at Barcelona, Spain (37,406)* at Dallas. (61,932)* at Pittsburgh (58,058)* at L.A. Rams (50,315)* at Houston (50,182) 1995 (3-1)*** at Dallas. (62,031)* ST. LOUIS. (50,000) at Minnesota (45,306)*
8/22 8/29 7/31 8/8 8/14 8/20 8/28 7/31 8/7 8/13 8/20 8/27 8/5 8/12	L W W L L W W W W W W W W	16-19 (OT) 23-27 30-26 19-3 0-27 7-13 7-18 20-19 25-22 (OT) 27-19 17-27 29-20 24-23 27-14 27-22	at L.A. Rams (61,113)* WASHINGTON (53,424) HOUSTON (50,084) 1993 (2-3) vs. Green Bay at Canton, Ohio (82,908) at Dallas (62,557)* at Indianapolis (45,959)* at L.A. Rams (50,438)* 1994 (4-1) Denver at Barcelona, Spain (37,406)* at Dallas (61,932)* at Pittsburgh (58,058)* at L.A. Rams (50,315)* at Houston (50,182) 1995 (3-1)*** at Dallas (62,031)* ST. LOUIS (50,000) at Minnesota (45,306)* NEW ENGLAND at Palo Alto (51,709)*
8/22 8/29 7/31 8/8 8/14 8/20 8/28 7/31 8/7 8/13 8/20 8/27	L W W L L W W W W W W W W	16-19 (OT) 23-27 30-26 19-3 0-27 7-13 7-18 20-19 25-22 (OT) 27-19 17-27 29-20 24-23 27-14 27-22 17-20	at L.A. Rams (61,113)* WASHINGTON. (53,424) HOUSTON (50,084) 1993 (2-3) vs. Green Bay at Canton, Ohio (23,863) vs. San Francisco at Palo Alto. (82,908) at Dallas. (62,557)* at Indianapolis (45,959)* at L.A. Rams (50,438)* 1994 (4-1) Denver at Barcelona, Spain (37,406)* at Dallas. (61,932)* at Pittsburgh (58,058)* at L.A. Rams (50,315)* at Houston (50,182) 1995 (3-1)*** at Dallas. (62,031)* ST. LOUIS. (50,000) at Minnesota (45,306)*
8/22 8/29 7/31 8/8 8/14 8/20 8/28 7/31 8/7 8/13 8/20 8/27	L W W L L W W W W W W W W	16-19 (OT) 23-27 30-26 19-3 0-27 7-13 7-18 20-19 25-22 (OT) 27-19 17-27 29-20 24-23 27-14 27-22 17-20	at L.A. Rams (61,113)* WASHINGTON (53,424) HOUSTON (50,084) 1993 (2-3) vs. Green Bay at Canton, Ohio (82,908) at Dallas (62,557)* at Indianapolis (45,959)* at L.A. Rams (50,438)* 1994 (4-1) Denver at Barcelona, Spain (37,406)* at Dallas (61,932)* at Pittsburgh (58,058)* at L.A. Rams (50,315)* at Houston (50,182) 1995 (3-1)*** at Dallas (62,031)* ST. LOUIS (50,000) at Minnesota (45,306)* NEW ENGLAND at Palo Alto (51,709)*
8/22 8/29 7/31 8/8 8/14 8/20 8/28 7/31 8/7 8/13 8/20 8/27 8/5 8/12 8/18 8/25	L W W L L W W W W W W W W	16-19 (OT) 23-27 30-26 19-3 0-27 7-13 7-18 20-19 25-22 (OT) 27-19 17-27 29-20 24-23 27-14 27-22 17-20 32-24	at L.A. Rams (61,113)* WASHINGTON (53,424) HOUSTON (50,084) 1993 (2-3) vs. Green Bay at Canton, Ohio (82,908) at Dallas (62,557)* at Indianapolis (45,959)* at L.A. Rams (50,438)* 1994 (4-1) Denver at Barcelona, Spain (37,406)* at Dallas (61,932)* at Pittsburgh (58,058)* at L.A. Rams (50,315)* at Houston (50,182) 1995 (3-1)*** at Dallas (62,031)* ST. LOUIS (50,000) at Minnesota (45,306)* NEW ENGLAND at Palo Alto (51,709)*
8/22 8/29 7/31 8/8 8/14 8/20 8/28 7/31 8/7 8/13 8/20 8/27 8/5 8/12 8/18 8/25 7/27	L W W L L W W W W W W W W L	16-19 (OT) 23-27 30-26 19-3 0-27 7-13 7-18 20-19 25-22 (OT) 27-19 17-27 29-20 24-23 27-14 27-22 17-20 32-24	at L.A. Rams (61,113)* WASHINGTON. (53,424) HOUSTON. (50,084) 1993 (2-3) vs. Green Bay at Canton, Ohio (23,863) vs. San Francisco at Palo Alto. (82,908) at Dallas. (62,557)* at Indianapolis (45,959)* at L.A. Rams (50,438)* 1994 (4-1) Denver at Barcelona, Spain (37,406)* at Dallas. (61,932)* at Pittsburgh (58,058)* at L.A. Rams (50,315)* at Houston (50,182) 1995 (3-1)*** at Dallas. (62,031)* ST. LOUIS. (50,000) at Minnesota (45,306)* NEW ENGLAND at Palo Alto (51,709)* 1996 (2-3) at Dallas. (61,524)*
8/22 8/29 7/31 8/8 8/14 8/20 8/28 7/31 8/7 8/13 8/20 8/27 8/5 8/12 8/18 8/25 7/27 8/8 8/8 8/15		16-19 (OT) 23-27 30-26 19-3 0-27 7-13 7-18 20-19 25-22 (OT) 27-19 17-27 29-20 24-23 27-14 27-22 17-20 32-24 34-35 26-3 19-24 6-27	at L.A. Rams (61,113)* WASHINGTON (53,424) HOUSTON (50,084) 1993 (2-3) vs. Green Bay at Canton, Ohio (23,863) vs. San Francisco at Palo Alto (82,908) at Dallas (62,557)* at Indianapolis (45,959)* at L.A. Rams (50,438)* 1994 (4-1) Denver at Barcelona, Spain (37,406)* at Dallas (61,932)* at Pittsburgh (58,058)* at L.A. Rams (50,315)* at Houston (50,182) 1995 (3-1)*** at Dallas (62,031)* ST. LOUIS (50,000) at Minnesota (45,306)* NEW ENGLAND at Palo Alto (51,709)* 1996 (2-3) at Dallas (61,524)* at Arizona (36,869)* SEATTLE (38,219) at Atlanta (30,553)*
8/22 8/29 7/31 8/8 8/14 8/20 8/28 7/31 8/7 8/13 8/20 8/27 8/5 8/12 8/12 8/25 7/27 8/2 8/8	L W W L L W W W W L W W L	16-19 (OT) 23-27 30-26 19-3 0-27 7-13 7-18 20-19 25-22 (OT) 27-19 17-27 29-20 24-23 27-14 27-22 17-20 32-24 34-35 26-3 19-24	at L.A. Rams (61,113)* WASHINGTON. (53,424) HOUSTON (50,084) 1993 (2-3) vs. Green Bay at Canton, Ohio (23,863) vs. San Francisco at Palo Alto. (82,908) at Dallas. (62,557)* at Indianapolis (45,959)* at L.A. Rams (50,438)* 1994 (4-1) Denver at Barcelona, Spain (37,406)* at Dallas. (61,932)* at Pittsburgh (58,058)* at L.A. Rams (50,315)* at Houston (50,182) 1995 (3-1)*** at Dallas. (62,031)* ST. LOUIS. (50,000) at Minnesota (45,306)* NEW ENGLAND at Palo Alto (51,709)* 1996 (2-3) at Dallas. (61,524)* at Arizona. (36,869)* SEATTLE (38,219) at Atlanta (30,553)* N.Y. JETS (40,795)*
8/22 8/29 7/31 8/8 8/14 8/20 8/28 7/31 8/7 8/13 8/20 8/27 8/5 8/12 8/18 8/25 7/27 8/8 8/8 8/15		16-19 (OT) 23-27 30-26 19-3 0-27 7-13 7-18 20-19 25-22 (OT) 27-19 17-27 29-20 24-23 27-14 27-22 17-20 32-24 34-35 26-3 19-24 6-27	at L.A. Rams (61,113)* WASHINGTON (53,424) HOUSTON (50,084) 1993 (2-3) vs. Green Bay at Canton, Ohio (23,863) vs. San Francisco at Palo Alto (82,908) at Dallas (62,557)* at Indianapolis (45,959)* at L.A. Rams (50,438)* 1994 (4-1) Denver at Barcelona, Spain (37,406)* at Dallas (61,932)* at Pittsburgh (58,058)* at L.A. Rams (50,315)* at Houston (50,182) 1995 (3-1)*** at Dallas (62,031)* ST. LOUIS (50,000) at Minnesota (45,306)* NEW ENGLAND at Palo Alto (51,709)* 1996 (2-3) at Dallas (61,524)* at Arizona (36,869)* SEATTLE (38,219) at Atlanta (30,553)*
8/22 8/29 7/31 8/8 8/14 8/20 8/28 7/31 8/7 8/13 8/20 8/27 8/5 8/12 8/18 8/25 7/27 8/8 8/8 8/15		16-19 (OT) 23-27 30-26 19-3 0-27 7-13 7-18 20-19 25-22 (OT) 27-19 17-27 29-20 24-23 27-14 27-22 17-20 32-24 34-35 26-3 19-24 6-27	at L.A. Rams (61,113)* WASHINGTON. (53,424) HOUSTON (50,084) 1993 (2-3) vs. Green Bay at Canton, Ohio (23,863) vs. San Francisco at Palo Alto. (82,908) at Dallas. (62,557)* at Indianapolis (45,959)* at L.A. Rams (50,438)* 1994 (4-1) Denver at Barcelona, Spain (37,406)* at Dallas. (61,932)* at Pittsburgh (58,058)* at L.A. Rams (50,315)* at Houston (50,182) 1995 (3-1)*** at Dallas. (62,031)* ST. LOUIS. (50,000) at Minnesota (45,306)* NEW ENGLAND at Palo Alto (51,709)* 1996 (2-3) at Dallas. (61,524)* at Arizona. (36,869)* SEATTLE (38,219) at Atlanta (30,553)* N.Y. JETS (40,795)*
8/22 8/29 7/31 8/8 8/14 8/20 8/28 7/31 8/7 8/13 8/20 8/27 8/5 8/12 8/18 8/25 7/27 8/2 8/8 8/15 8/23	L L W W L L W W L W L W L W L W L W L W	16-19 (OT) 23-27 30-26 19-3 0-27 7-13 7-18 20-19 25-22 (OT) 27-19 17-27 29-20 24-23 27-14 27-22 17-20 32-24 34-35 26-3 19-24 6-27 44-27	at L.A. Rams (61,113)* WASHINGTON (53,424) HOUSTON (50,084) 1993 (2-3) vs. Green Bay at Canton, Ohio (23,863) vs. San Francisco at Palo Alto (82,908) at Dallas (62,557)* at Indianapolis (45,959)* at L.A. Rams (50,438)* 1994 (4-1) Denver at Barcelona, Spain (37,406)* at Dallas (61,932)* at Pittsburgh (58,058)* at L.A. Rams (50,315)* at Houston (50,182) 1995 (3-1)*** at Dallas (62,031)* ST. LOUIS (50,000) at Minnesota (45,306)* NEW ENGLAND at Palo Alto (51,709)* 1996 (2-3) at Dallas (61,524)* at Arizona (36,869)* SEATTLE (38,219) at Atlanta (30,553)* N.Y. JETS (40,795)*
8/22 8/29 7/31 8/8 8/14 8/20 8/28 7/31 8/7 8/13 8/20 8/27 8/5 8/12 8/12 8/12 8/25 7/27 8/2 8/8 8/15 8/23	L W W L L W W W W L W W L W W W W W W W	16-19 (OT) 23-27 30-26 19-3 0-27 7-13 7-18 20-19 25-22 (OT) 27-19 17-27 29-20 24-23 27-14 27-22 17-20 32-24 34-35 26-3 19-24 6-27 44-27	at L.A. Rams (61,113)* WASHINGTON. (53,424) HOUSTON (50,084) 1993 (2-3) vs. Green Bay at Canton, Ohio (82,908) at Dallas. (62,557)* at Indianapolis (45,959)* at L.A. Rams (50,438)* 1994 (4-1) Denver at Barcelona, Spain (37,406)* at Dallas. (61,932)* at Pittsburgh (58,058)* at L.A. Rams (50,315)* at Houston (50,182) 1995 (3-1)*** at Dallas. (62,031)* ST. LOUIS. (50,000) at Minnesota (45,306)* NEW ENGLAND at Palo Alto (51,709)* 1996 (2-3) at Dallas. (61,524)* at Arizona. (36,869)* SEATTLE (38,219) at Atlanta (30,553)* N.Y. JETS (40,795)* 1997 (2-2) at Dallas. (61,028)* GREEN BAY (42,956) NEW ORLEANS (36,771)
8/22 8/29 7/31 8/8 8/14 8/20 8/28 7/31 8/7 8/13 8/20 8/27 8/5 8/12 8/12 8/25 7/27 8/2 8/8 8/15 8/23	L W W L L W W W L W L W L W	16-19 (OT) 23-27 30-26 19-3 0-27 7-13 7-18 20-19 25-22 (OT) 27-19 17-27 29-20 24-23 27-14 27-22 17-20 32-24 34-35 26-3 19-24 6-27 44-27	at L.A. Rams (61,113)* WASHINGTON. (53,424) HOUSTON (50,084) 1993 (2-3) vs. Green Bay at Canton, Ohio (23,863) vs. San Francisco at Palo Alto (82,908) at Dallas. (62,557)* at Indianapolis (45,959)* at L.A. Rams (50,438)* 1994 (4-1) Denver at Barcelona, Spain (37,406)* at Dallas. (61,932)* at Pittsburgh (58,058)* at L.A. Rams (50,315)* at Houston (50,182) 1995 (3-1)*** at Dallas. (62,031)* ST. LOUIS. (50,000) at Minnesota (45,306)* NEW ENGLAND at Palo Alto (51,709)* 1996 (2-3) at Dallas (61,524)* at Arizona (36,869)* SEATTLE (38,219) at Atlanta (30,553)* N.Y. JETS (40,795)* 1997 (2-2) at Dallas. (61,028)* GREEN BAY (42,956)

1998 (2-2)

8/8			1998 (2-2)	
	W	16-3	at Dallas	
8/16	W	27-21	at Green Bay	
-, -				
8/24	L	7-41	TAMPA BAY	
8/29	L	14-21	ARIZONA	
			1999 (3-1)	
- /-			· ·	
8/7	W	18-17	at St. Louis	
8/15	W	10-3	DALLAS	
8/30	L	8-16	SAN FRANCISCO	
9/3	W	43-7	ARIZONA	
3/0	**	70 /		
			2000 (3-1)	
8/5	L	17-31	at St. Louis	
8/13	W	21-20	at Dallas	
8/18	W	23-17	DETROIT(32,365)	
8/24	W	20-0	SEATTLE	
			2001 (3-2)	
			•	
8/4	W	21-14	DALLAS	
8/11	W	10-7	at Arizona(33,482)*	
8/19	L	17-20	at San Francisco	
8/27	Ĺ	6-21	Dallas at Mexico City, Mexico	
8/31	W	24-13	GREEN BAY(38,783)*	
0/31	VV	24-13		
			2002 (2-2)	
8/8	L	6-20	at Dallas(62,836)*	
8/15	L	14-24	at Tennessee	
8/24	W	17-10	SAN FRANCISCO	
8/29	W	31-3	ARIZONA	
			* * * *	
			2003 (1-3)	
8/8	W	7-6	ST. LOUIS	
8/14	L	10-14	at San Francisco	
8/22	Ē	6-21	MINNESOTA(37,411)*	
8/28	L	13-52	at Dallas	
			2004 (3-1)	
0/14	14/	20.22		
8/14	W	30-33	at San Francisco	
8/21	L	20-21	DALLAS	
8/28	W	17-16	at Arizona(35,070)*	
9/2	W	28-24	ST. LOUIS	
-/-				
			2005 (1-3)	
8/13	L	13-21	at San Francisco	
8/20	L	17-19	at Houston	
8/26	Ē	16-17	ARIZONA	
	_		ANIZONA(30,400)	
9/1	W		NEW OD EANO (00 101) +	
		13-6	NEW ORLEANS	
0/0	14/		2006 (4-1)	
8/6	W	16-10	2006 (4-1) Philadelphia at Canton, Ohio	
8/14	W	16-10 16-13	2006 (4-1) Philadelphia at Canton, Ohio	
-, -		16-10	2006 (4-1) Philadelphia at Canton, Ohio	
8/14 8/20	W	16-10 16-13	2006 (4-1) Philadelphia at Canton, Ohio (22,200)* at Minnesota (63,278)* SAN FRANCISCO (47,849)*	
8/14 8/20 8/25	W W W	16-10 16-13 23-7 21-3	2006 (4-1) Philadelphia at Canton, Ohio (22,200)* at Minnesota (63,278)* SAN FRANCISCO (47,849)* DETROIT (43,889)*	
8/14 8/20	W	16-10 16-13 23-7	2006 (4-1) Philadelphia at Canton, Ohio (22,200)* at Minnesota (63,278)* SAN FRANCISCO (47,849)* DETROIT (43,889)* at Seattle (67,158)*	
8/14 8/20 8/25	W W W	16-10 16-13 23-7 21-3	2006 (4-1) Philadelphia at Canton, Ohio (22,200)* at Minnesota (63,278)* SAN FRANCISCO (47,849)* DETROIT (43,889)*	
8/14 8/20 8/25 8/31	W W W L	16-10 16-13 23-7 21-3 7-30	2006 (4-1) Philadelphia at Canton, Ohio (22,200)* at Minnesota (63,278)* SAN FRANCISCO (47,849)* DETROIT (43,889)* at Seattle (67,158)*	
8/14 8/20 8/25 8/31	W W W L	16-10 16-13 23-7 21-3 7-30	2006 (4-1) Philadelphia at Canton, Ohio (22,200)* at Minnesota (63,278)* SAN FRANCISCO (47,849)* DETROIT (43,889)* at Seattle (67,158)* 2007 (2-2) ARIZONA (39,911)*	
8/14 8/20 8/25 8/31 8/11 8/18	W W W L	16-10 16-13 23-7 21-3 7-30 27-23 21-26	2006 (4-1) Philadelphia at Canton, Ohio (22,200)* at Minnesota (63,278)* SAN FRANCISCO (47,849)* DETROIT (43,889)* at Seattle (67,158)* 2007 (2-2) ARIZONA (39,911)* at San Francisco (68,107)*	
8/14 8/20 8/25 8/31 8/11 8/18 8/24	W W W L	16-10 16-13 23-7 21-3 7-30 27-23 21-26 20-10	2006 (4-1) Philadelphia at Canton, Ohio (22,200)* at Minnesota (63,278)* SAN FRANCISCO (47,849)* DETROIT (43,889)* at Seattle (67,158)* 2007 (2-2) ARIZONA (39,911)* at San Francisco (68,107)* ST. LOUIS (44,131)*	
8/14 8/20 8/25 8/31 8/11 8/18	W W W L	16-10 16-13 23-7 21-3 7-30 27-23 21-26	2006 (4-1) Philadelphia at Canton, Ohio (22,200)* at Minnesota (63,278)* SAN FRANCISCO (47,849)* DETROIT (43,889)* at Seattle (67,158)* 2007 (2-2) (39,911)* at San Francisco (68,107)* ST. LOUIS (44,131)* at Seattle (66,700)*	
8/14 8/20 8/25 8/31 8/11 8/18 8/24	W W W L	16-10 16-13 23-7 21-3 7-30 27-23 21-26 20-10	2006 (4-1) Philadelphia at Canton, Ohio (22,200)* at Minnesota (63,278)* SAN FRANCISCO (47,849)* DETROIT (43,889)* at Seattle (67,158)* 2007 (2-2) (39,911)* at San Francisco (68,107)* ST. LOUIS (44,131)* at Seattle (66,700)*	
8/14 8/20 8/25 8/31 8/11 8/18 8/24 8/30	W W W L W L	16-10 16-13 23-7 21-3 7-30 27-23 21-26 20-10 14-19	2006 (4-1) Philadelphia at Canton, Ohio (22,200)* at Minnesota (63,278)* SAN FRANCISCO (47,849)* DETROIT (43,889)* at Seattle (67,158)* 2007 (2-2) ARIZONA (39,911)* at San Francisco (68,107)* ST. LOUIS (44,131)* at Seattle (66,700)* 2008 (1-3)	
8/14 8/20 8/25 8/31 8/11 8/18 8/24 8/30	W W W L W L	16-10 16-13 23-7 21-3 7-30 27-23 21-26 20-10 14-19	2006 (4-1) Philadelphia at Canton, Ohio (22,200)* at Minnesota (63,278)* SAN FRANCISCO (47,849)* DETROIT (43,889)* at Seattle (67,158)* 2007 (2-2) ARIZONA (39,911)* at San Francisco (68,107)* ST. LOUIS (44,131)* at Seattle (66,700)* 2008 (1-3) SAN FRANCISCO (52,609)*	
8/14 8/20 8/25 8/31 8/11 8/18 8/24 8/30	W W W L W L	16-10 16-13 23-7 21-3 7-30 27-23 21-26 20-10 14-19	2006 (4-1) Philadelphia at Canton, Ohio (22,200)* at Minnesota (63,278)* SAN FRANCISCO (47,849)* DETROIT (43,889)* at Seattle (67,158)* 2007 (2-2) ARIZONA (39,911)* at San Francisco (68,107)* ST. LOUIS (44,131)* at Seattle (66,700)* 2008 (1-3)	
8/14 8/20 8/25 8/31 8/11 8/18 8/24 8/30 8/8 8/15	W W W L W L	16-10 16-13 23-7 21-3 7-30 27-23 21-26 20-10 14-19	2006 (4-1) Philadelphia at Canton, Ohio (22,200)* at Minnesota (63,278)* SAN FRANCISCO (47,849)* DETROIT (43,889)* at Seattle (67,158)* 2007 (2-2) ARIZONA (39,911)* at San Francisco (68,107)* ST. LOUIS (44,131)* at Seattle (66,700)* 2008 (1-3) SAN FRANCISCO (52,609)* at Tennessee (69,143)*	
8/14 8/20 8/25 8/31 8/11 8/18 8/24 8/30 8/8 8/15 8/23	W W W L W L W L	16-10 16-13 23-7 21-3 7-30 27-23 21-26 20-10 14-19 18-6 16-17 0-24	2006 (4-1) Philadelphia at Canton, Ohio (22,200)* at Minnesota (63,278)* SAN FRANCISCO (47,849)* DETROIT (43,889)* at Seattle (67,158)* 2007 (2-2) ARIZONA (39,911)* at San Francisco (68,107)* ST. LOUIS (44,131)* at Seattle (66,700)* 2008 (1-3) SAN FRANCISCO (52,609)* at Tennessee (69,143)* ARIZONA (39,331)*	
8/14 8/20 8/25 8/31 8/11 8/18 8/24 8/30 8/8 8/15	W W W L W L W L	16-10 16-13 23-7 21-3 7-30 27-23 21-26 20-10 14-19	2006 (4-1) Philadelphia at Canton, Ohio (22,200)* at Minnesota (63,278)* SAN FRANCISCO (47,849)* DETROIT (43,889)* at Seattle (67,158)* 2007 (2-2) ARIZONA (39,911)* at San Francisco (68,107)* ST. LOUIS (44,131)* at Seattle (66,700)* 2008 (1-3) SAN FRANCISCO (52,609)* at Tennessee (69,143)* ARIZONA (39,331)* at Seattle (67,163)*	
8/14 8/20 8/25 8/31 8/11 8/18 8/24 8/30 8/8 8/15 8/23	W W W L W L W L	16-10 16-13 23-7 21-3 7-30 27-23 21-26 20-10 14-19 18-6 16-17 0-24	2006 (4-1) Philadelphia at Canton, Ohio (22,200)* at Minnesota (63,278)* SAN FRANCISCO (47,849)* DETROIT (43,889)* at Seattle (67,158)* 2007 (2-2) ARIZONA (39,911)* at San Francisco (68,107)* ST. LOUIS (44,131)* at Seattle (66,700)* 2008 (1-3) SAN FRANCISCO (52,609)* at Tennessee (69,143)* ARIZONA (39,331)*	
8/14 8/20 8/25 8/31 8/11 8/18 8/24 8/30 8/8 8/15 8/23 8/29	W W W L W L W L	16-10 16-13 23-7 21-3 7-30 27-23 21-26 20-10 14-19 18-6 16-17 0-24 16-23	2006 (4-1) Philadelphia at Canton, Ohio (22,200)* at Minnesota (63,278)* SAN FRANCISCO (47,849)* DETROIT (43,889)* at Seattle (67,158)* 2007 (2-2) ARIZONA (39,911)* at San Francisco (68,107)* ST. LOUIS (44,131)* at Seattle (66,700)* 2008 (1-3) SAN FRANCISCO (52,609)* at Tennessee (69,143)* ARIZONA (39,331)* at Seattle (67,163)* 2009 (1-3)	
8/14 8/20 8/25 8/31 8/11 8/18 8/24 8/30 8/8 8/15 8/23 8/29	W W W L W L W L	16-10 16-13 23-7 21-3 7-30 27-23 21-26 20-10 14-19 18-6 16-17 0-24 16-23 31-10	2006 (4-1) Philadelphia at Canton, Ohio (22,200)* at Minnesota (63,278)* SAN FRANCISCO (47,849)* DETROIT (43,889)* at Seattle (67,158)* 2007 (2-2) ARIZONA (39,911)* at San Francisco (68,107)* ST. LOUIS (44,131)* at Seattle (66,700)* 2008 (1-3) SAN FRANCISCO (52,609)* at Tennessee (69,143)* ARIZONA (39,331)* at Seattle (67,163)* 2009 (1-3) DALLAS (33,165)*	
8/14 8/20 8/25 8/31 8/11 8/18 8/24 8/30 8/8 8/15 8/23 8/29 8/13 8/22	W W W L W L W L	16-10 16-13 23-7 21-3 7-30 27-23 21-26 20-10 14-19 18-6 16-17 0-24 16-23 31-10 20-21	2006 (4-1) Philadelphia at Canton, Ohio (22,200)* at Minnesota (63,278)* SAN FRANCISCO (47,849)* DETROIT (43,889)* at Seattle (67,158)* 2007 (2-2) ARIZONA (39,911)* at San Francisco (68,107)* ST LOUIS (44,131)* at Seattle (66,700)* 2008 (1-3) SAN FRANCISCO (52,609)* at Tennessee (69,143)* ARIZONA (39,331)* at Seattle (67,163)* 2009 (1-3) DALLAS at San Francisco (61,907)*	
8/14 8/20 8/25 8/31 8/11 8/18 8/24 8/30 8/8 8/15 8/23 8/29 8/13 8/29	W W W L W L W L	16-10 16-13 23-7 21-3 7-30 27-23 21-26 20-10 14-19 18-6 16-17 0-24 16-23 31-10 20-21 7-45	2006 (4-1) Philadelphia at Canton, Ohio (22,200)* at Minnesota (63,278)* SAN FRANCISCO (47,849)* DETROIT (43,889)* at Seattle (67,158)* 2007 (2-2) ARIZONA (39,911)* at San Francisco (68,107)* ST. LOUIS (44,131)* at Seattle (66,700)* 2008 (1-3) SAN FRANCISCO (52,609)* at Tennessee (69,143)* ARIZONA (39,331)* at Seattle (67,163)* 2009 (1-3) DALLAS (33,165)* at San Francisco (61,907)* NEW ORLEANS (32,585)	
8/14 8/20 8/25 8/31 8/11 8/18 8/24 8/30 8/8 8/15 8/23 8/29 8/13 8/22	W W W L W L W L	16-10 16-13 23-7 21-3 7-30 27-23 21-26 20-10 14-19 18-6 16-17 0-24 16-23 31-10 20-21	2006 (4-1) Philadelphia at Canton, Ohio (22,200)* at Minnesota (63,278)* SAN FRANCISCO (47,849)* DETROIT (43,889)* at Seattle (67,158)* 2007 (2-2) ARIZONA (39,911)* at San Francisco (68,107)* ST. LOUIS (44,131)* at Seattle (66,700)* 2008 (1-3) SAN FRANCISCO (52,609)* at Tennessee (69,143)* ARIZONA (39,331)* at Seattle (67,163)* 2009 (1-3) DALLAS (33,165)* at San Francisco (61,907)* NEW ORLEANS (32,585) at Seattle (66,697)*	
8/14 8/20 8/25 8/31 8/11 8/18 8/24 8/30 8/8 8/15 8/23 8/29 8/13 8/29	W W W L W L W L	16-10 16-13 23-7 21-3 7-30 27-23 21-26 20-10 14-19 18-6 16-17 0-24 16-23 31-10 20-21 7-45	2006 (4-1) Philadelphia at Canton, Ohio (22,200)* at Minnesota (63,278)* SAN FRANCISCO (47,849)* DETROIT (43,889)* at Seattle (67,158)* 2007 (2-2) ARIZONA (39,911)* at San Francisco (68,107)* ST. LOUIS (44,131)* at Seattle (66,700)* 2008 (1-3) SAN FRANCISCO (52,609)* at Tennessee (69,143)* ARIZONA (39,331)* at Seattle (67,163)* 2009 (1-3) DALLAS (33,165)* at San Francisco (61,907)* NEW ORLEANS (32,585) at Seattle (66,697)* *Night game	
8/14 8/20 8/25 8/31 8/11 8/18 8/24 8/30 8/8 8/15 8/23 8/29 8/13 8/29	W W W L W L W L	16-10 16-13 23-7 21-3 7-30 27-23 21-26 20-10 14-19 18-6 16-17 0-24 16-23 31-10 20-21 7-45	2006 (4-1) Philadelphia at Canton, Ohio (22,200)* at Minnesota (63,278)* SAN FRANCISCO (47,849)* DETROIT (43,889)* at Seattle (67,158)* 2007 (2-2) ARIZONA (39,911)* at San Francisco (68,107)* ST. LOUIS (44,131)* at Seattle (66,700)* 2008 (1-3) SAN FRANCISCO (52,609)* at Tennessee (69,143)* ARIZONA (39,331)* at Seattle (67,163)* 2009 (1-3) DALLAS (33,165)* at San Francisco (61,907)* NEW ORLEANS (32,585) at Seattle (66,697)*	

LEAGUE GAMES Vs. ALL OPPONENTS

Opponent	1st Met	W	L	T \	Vin Pct.
Arizona Cardinals	1973	5	2	0	.714
Atlanta Falcons	1971	7	5	0	.583
Baltimore Ravens	1996	1	5	0	.167
Buffalo Bills	1960	19	16	0	.543
Carolina Panthers	1997	2	2	0	.500
Chicago Bears	1972	6	6	0	.500
Cincinnati Bengals	1968	18	8	0	.692
Cleveland Browns	1970	10	8	0	.556
Dallas Cowboys	1974	6	4	0	.600
Denver Broncos	1960	56	41	2	.577
Detroit Lions	1970	6	4	0	.600
Green Bay Packers	1972	5	5	0	.500
Houston Texans	2004	1	4	0	.200
Indianapolis Colts	1971	7	4	0	.636
Jacksonville Jaguars	1996	1	3	0	.250
Kansas City Chiefs	1960	45	52	2	.464
Miami Dolphins	1966	16	12	1	.571
Minnesota Vikings	1973	8	4	0	.667
New England Patriots	1960	14	14	1	.500
New Orleans Saints	1971	5	5	1	.500
New York Giants	1973	7	4	0	.636
New York Jets	1960	20	15	2	.571
Philadelphia Eagles	1971	5	5	0	.500
Pittsburgh Steelers	1970	10	8	0	.556
St. Louis Rams	1972	7	4	0	.636
San Diego Chargers	1960	54	44	2	.551
San Francisco 49ers	1970	6	5	0	.545
Seattle Seahawks	1977	27	23	0	.540
Tampa Bay Buccaneers	1976	6	1	0	.857
Tennessee Titans	1960	23	18	0	.561
Washington Redskins	1970	7	4	0	.636
TOTALŠ		410	335	11	.550

LEAGUE GAMES Vs. ALL OPPONENTS

1960	(6-8))
------	-------	---

9/11	L	22-37	HOUSTON (Kezar)	(12,703)
9/16	L	16-34	DALLAS TEXANS (Kezar)	(8,021)*
9/25	W	14-13	at Houston (Jeppesen)	
10/2	L	14-31	at Denver	(18,372)
10/9	W	20-19	at Dallas Texans (Cotton Bowl)	(21,000)
10/16	W	27-14	BOSTON (Kezar)	(11,500)
10/23	L	9-38	at Buffalo	
10/28	W	28-27	at N.Y. Titans (Polo Grounds)	(10,000)*
11/4	L	28-34	at Boston (Boston U.)	(8,446)*
11/13	W	20-7	BUFFALO (Kezar)	
11/27	L	28-52	at L.A. Chargers (Coliseum)	(15,075)
12/4	L	17-41	L.A. CHARGERS (Candlestick)	(12,061)
12/11	L	28-31	N.Y. TITANS (Candlestick)	(9,037)
12/17	W	48-10	DENVER (Candlestick)	(5,159)
			1961 (2-12)	
9/9	L	0-55	at Houston (Jeppesen)	(16,231)*
9/17	L	0-44	at San Diego (Balboa)	
9/24	L	35-42	DALLAS TEXANS (Candlestick)	
10/1	W	33-19	DENVER (Candlestick)	
10/15	L	24-27	at Denver	
10/22	L	10-41	SAN DIEGO (Candlestick)	(12,014)
10/29	L	6-14	N.Y. TITANS (Candlestick)	
11/5	W	31-22	at Buffalo	(17,027)
11/11	L	12-23	at N.Y. Titans (Polo Grounds)	(16,811)*
11/17	L	17-20	at Boston (Boston U.)	
11/26	L	11-43	at Dallas Texans (Cotton Bowl)	(14,500)

12/3	L	21-26	BUFFALO (Candlestick)
12/10	L	21-35	BOSTON (Candlestick)
12/17	L	16-47	HOUSTON (Candlestick)
			1962 (1-13)
			· · · · · · · · · · · · · · · · · · ·
9/9	L	17-28	N.Y. TITANS (Youell)
9/23	L	16-26	DALLAS TEXANS (Youell)
	ī		
9/30	_	33-42	SAN DIEGO (Youell)
10/5	L	7-44	at Denver(22,452)*
10/14	L	6-23	DENVER (Youell)
10/20	L	6-14	at Buffalo
10/26	L	16-26	at Boston (Boston U.)
11/4	L	21-31	at N.Y. Titans (Polo Grounds)
11/11	L	20-28	HOUSTON (Youell)
11/18	L	6-10	BUFFALO (Youell)
11/25	Ĺ	7-35	at Dallas Texans (Cotton Bowl)
12/2	L	21-31	at San Diego (Balboa)
12/9	L	17-32	at Houston (Jeppesen)
12/16	W	20-0	BOSTON (Youell)
, . 0	•••	20 0	
			1963 (10-4)
9/7	W	24-13	at Houston (Jeppesen)
9/15	W	35-17	BUFFALO (Youell)
9/22	L	14-20	BOSTON (Youell)
9/28	L	7-10	at N.Y. Jets (Polo Grounds)
10/5	L	0-12	at Buffalo
10/11	L	14-20	at Boston (Fenway)
10/20	W	49-26	N.Y. JETS (Youell)
10/27	W	34-33	at San Diego (Balboa)
11/3	W	10-7	KANSAS CITY (Youell)
11/8	W	22-7	at Kansas City (Municipal) (24,879)*
11/28	W	26-10	at Denver(14,763)
	W	41-27	
12/8			SAN DIEGO (Youell)
12/15	W	35-31	DENVER (Youell)
12/22	W	52-49	HOUSTON (Youell)
,			
,			1964 (5-7-2)
	L	14-17	· · · · · · · · · · · · · · · · · · ·
9/13	L	14-17	BOSTON (Youell)
9/13 9/19	L	28-42	BOSTON (Youell)
9/13 9/19 9/27		28-42 9-21	BOSTON (Youell) .(21,126) at Houston (Jeppesen) .(26,482)* KANSAS CITY (Youell) .(18,163)
9/13 9/19	L	28-42	BOSTON (Youell)
9/13 9/19 9/27 10/3	L L L	28-42 9-21 20-23	BOSTON (Youell) .(21,126) at Houston (Jeppesen) .(26,482)* KANSAS CITY (Youell) .(18,163) at Buffalo .(36,451)*
9/13 9/19 9/27 10/3 10/10	L L L	28-42 9-21 20-23 13-35	BOSTON (Youell) .(21,126) at Houston (Jeppesen) .(26,482)* KANSAS CITY (Youell) .(18,163) at Buffalo .(36,451)* at N.Y. Jets .(36,499)*
9/13 9/19 9/27 10/3 10/10 10/16	L L L T	28-42 9-21 20-23 13-35 43-43	BOSTON (Youell)
9/13 9/19 9/27 10/3 10/10	L L L	28-42 9-21 20-23 13-35	BOSTON (Youell) .(21,126) at Houston (Jeppesen) .(26,482)* KANSAS CITY (Youell) .(18,163) at Buffalo .(36,451)* at N.Y. Jets .(36,499)*
9/13 9/19 9/27 10/3 10/10 10/16 10/25	L L L T	28-42 9-21 20-23 13-35 43-43	BOSTON (Youell)(21,126) at Houston (Jeppesen)(26,482)* KANSAS CITY (Youell)(18,163) at Buffalo(36,451)* at N.Y. Jets
9/13 9/19 9/27 10/3 10/10 10/16 10/25 11/1	L L L T W L	28-42 9-21 20-23 13-35 43-43 40-7 17-31	BOSTON (Youell)
9/13 9/19 9/27 10/3 10/10 10/16 10/25 11/1 11/8	L L L T W L	28-42 9-21 20-23 13-35 43-43 40-7 17-31 7-42	BOSTON (Youell)
9/13 9/19 9/27 10/3 10/10 10/16 10/25 11/1 11/8 11/15	L L L T W L L	28-42 9-21 20-23 13-35 43-43 40-7 17-31 7-42 20-10	BOSTON (Youell)
9/13 9/19 9/27 10/3 10/10 10/16 10/25 11/1 11/8	L L L T W L	28-42 9-21 20-23 13-35 43-43 40-7 17-31 7-42	BOSTON (Youell)
9/13 9/19 9/27 10/3 10/10 10/16 10/25 11/1 11/8 11/15 11/22	L L L T W L L	28-42 9-21 20-23 13-35 43-43 40-7 17-31 7-42 20-10	BOSTON (Youell)
9/13 9/19 9/27 10/3 10/10 10/16 10/25 11/1 11/8 11/15 11/22 11/29	L L T W L W W	28-42 9-21 20-23 13-35 43-43 40-7 17-31 7-42 20-10 35-26 20-20	BOSTON (Youell)
9/13 9/19 9/27 10/3 10/10 10/16 10/25 11/1 11/8 11/15 11/22 11/29 12/6	L L L T W L W W T	28-42 9-21 20-23 13-35 43-43 40-7 17-31 7-42 20-10 35-26 20-20 16-13	BOSTON (Youell)
9/13 9/19 9/27 10/3 10/10 10/16 10/25 11/1 11/8 11/15 11/22 11/29	L L T W L W W	28-42 9-21 20-23 13-35 43-43 40-7 17-31 7-42 20-10 35-26 20-20	BOSTON (Youell)
9/13 9/19 9/27 10/3 10/10 10/16 10/25 11/1 11/8 11/15 11/22 11/29 12/6	L L L T W L W W T	28-42 9-21 20-23 13-35 43-43 40-7 17-31 7-42 20-10 35-26 20-20 16-13	BOSTON (Youell)
9/13 9/19 9/27 10/3 10/10 10/16 10/25 11/1 11/8 11/15 11/22 11/29 12/6	L L L T W L L W W T W	28-42 9-21 20-23 13-35 43-43 40-7 17-31 7-42 20-10 35-26 20-20 16-13 21-20	BOSTON (Youell)
9/13 9/19 9/27 10/3 10/10 10/16 10/25 11/1 11/8 11/15 11/22 11/29 12/6	L L L T W L W W T	28-42 9-21 20-23 13-35 43-43 40-7 17-31 7-42 20-10 35-26 20-20 16-13	BOSTON (Youell)
9/13 9/19 9/27 10/3 10/10 10/16 10/25 11/1 11/8 11/15 11/22 11/29 12/6 12/20	L L L T W L L W W T W	28-42 9-21 20-23 13-35 43-43 40-7 17-31 7-42 20-10 35-26 20-20 16-13 21-20	BOSTON (Youell)
9/13 9/19 9/27 10/3 10/10 10/16 10/25 11/1 11/8 11/15 11/22 11/29 12/6 12/20	L L L T W L L W W T W	28-42 9-21 20-23 13-35 43-43 40-7 17-31 7-42 20-10 35-26 20-20 16-13 21-20 37-10 6-17	BOSTON (Youell)
9/13 9/19 9/27 10/3 10/10 10/16 10/25 11/1 11/8 11/15 11/22 11/29 12/6 12/20	L L L T W L L W W T W W	28-42 9-21 20-23 13-35 43-43 40-7 17-31 7-42 20-10 35-26 20-20 16-13 21-20 37-10 6-17 21-17	BOSTON (Youell)
9/13 9/19 9/27 10/3 10/10 10/16 10/25 11/1 11/8 11/15 11/22 11/29 12/6 12/20 9/12 9/19 9/26 10/3	L L L W W T W W W T	28-42 9-21 20-23 13-35 43-43 40-7 17-31 7-42 20-10 35-26 20-20 16-13 21-20 37-10 6-17 21-17 12-17	BOSTON (Youell)
9/13 9/19 9/27 10/3 10/10 10/16 10/25 11/1 11/8 11/15 11/22 11/29 12/6 12/20	L L L T W L L W W T W W	28-42 9-21 20-23 13-35 43-43 40-7 17-31 7-42 20-10 35-26 20-20 16-13 21-20 37-10 6-17 21-17	BOSTON (Youell)
9/13 9/19 9/27 10/3 10/10 10/16 10/25 11/1 11/8 11/15 11/22 11/29 12/6 12/20 9/12 9/12 9/12 9/16 10/3 10/8	L L L T W L L W W W W W W L W	28-42 9-21 20-23 13-35 43-43 40-7 17-31 7-42 20-10 35-26 20-20 16-13 21-20 37-10 6-17 21-17 12-17 24-10	BOSTON (Youell)
9/13 9/19 9/27 10/3 10/10 10/16 10/25 11/1 11/8 11/15 11/22 11/29 12/6 12/20 9/12 9/19 9/26 10/3 10/8 10/16	L L L T W L L W W T W W L W L	28-42 9-21 20-23 13-35 43-43 40-7 17-31 7-42 20-10 35-26 20-20 16-13 21-20 37-10 6-17 21-17 12-17 24-10 24-24	BOSTON (Youell)
9/13 9/19 9/27 10/3 10/10 10/16 10/25 11/1 11/8 11/15 11/22 11/29 12/6 12/20 9/12 9/19 9/26 10/3 10/8 10/16 10/24	L L L W W T W W W L W L W	28-42 9-21 20-23 13-35 43-43 40-7 17-31 7-42 20-10 35-26 20-20 16-13 21-20 37-10 6-17 21-17 12-17 24-10 24-24 30-21	BOSTON (Youell)
9/13 9/19 9/27 10/3 10/10 10/16 10/25 11/1 11/8 11/15 11/22 11/29 12/6 12/20 9/12 9/19 9/26 10/3 10/8 10/16		28-42 9-21 20-23 13-35 43-43 40-7 17-31 7-42 20-10 35-26 20-20 16-13 21-20 37-10 6-17 21-17 12-17 24-10 24-24	BOSTON (Youell)
9/13 9/19 9/27 10/3 10/10 10/16 10/25 11/1 11/8 11/15 11/22 11/29 12/6 12/20 9/12 9/12 9/19 9/26 10/3 10/16 10/24 10/31	L L L W W T W W W L W L W	28-42 9-21 20-23 13-35 43-43 40-7 17-31 7-42 20-10 35-26 20-20 16-13 21-20 37-10 6-17 21-17 12-17 24-10 24-24 30-21 7-14	BOSTON (Youell)
9/13 9/19 9/27 10/3 10/10 10/16 10/25 11/1 11/8 11/15 11/22 11/29 12/6 12/20 9/12 9/19 9/26 10/3 10/8 10/16 10/24 10/31 11/7		28-42 9-21 20-23 13-35 43-43 40-7 17-31 7-42 20-10 35-26 20-20 16-13 21-20 37-10 6-17 21-17 12-17 24-10 24-24 30-21 7-14 33-21	BOSTON (Youell)
9/13 9/19 9/27 10/3 10/10 10/16 10/25 11/1 11/8 11/15 11/22 11/29 12/6 12/20 9/12 9/12 9/12 9/12 9/16 10/3 10/16 10/24 10/31 11/7 11/14		28-42 9-21 20-23 13-35 43-43 40-7 17-31 7-42 20-10 35-26 20-20 16-13 21-20 37-10 6-17 21-17 12-17 24-10 24-24 30-21 7-14 33-21 14-17	BOSTON (Youell)
9/13 9/19 9/27 10/3 10/10 10/16 10/25 11/1 11/8 11/15 11/29 12/6 12/20 9/12 9/19 9/26 10/3 10/8 10/16 10/24 10/31 11/7 11/14 11/21		28-42 9-21 20-23 13-35 43-43 40-7 17-31 7-42 20-10 35-26 20-20 16-13 21-20 37-10 6-17 21-17 12-17 24-10 24-24 30-21 7-14 33-21 14-17 28-20	BOSTON (Youell)
9/13 9/19 9/27 10/3 10/10 10/16 10/25 11/1 11/8 11/15 11/22 11/29 12/6 12/20 9/12 9/12 9/12 9/12 9/16 10/3 10/16 10/24 10/31 11/7 11/14		28-42 9-21 20-23 13-35 43-43 40-7 17-31 7-42 20-10 35-26 20-20 16-13 21-20 37-10 6-17 21-17 12-17 24-10 24-24 30-21 7-14 33-21 14-17	BOSTON (Youell)
9/13 9/19 9/27 10/3 10/10 10/16 10/25 11/1 11/8 11/15 11/22 11/29 12/6 12/20 9/12 9/19 9/26 10/3 10/8 10/16 10/24 10/31 11/7 11/14 11/21 12/5		28-42 9-21 20-23 13-35 43-43 40-7 17-31 7-42 20-10 35-26 20-20 16-13 21-20 37-10 6-17 21-17 12-17 24-10 24-24 30-21 7-14 33-21 14-17 28-20 24-13	BOSTON (Youell)
9/13 9/19 9/27 10/3 10/10 10/16 10/25 11/1 11/8 11/15 11/22 11/29 12/6 12/20 9/12 9/12 9/19 9/26 10/3 10/8 10/16 10/24 10/31 11/7 11/14 11/21 12/5 12/12		28-42 9-21 20-23 13-35 43-43 40-7 17-31 7-42 20-10 35-26 20-20 16-13 21-20 37-10 6-17 21-17 12-17 24-10 24-24 30-21 7-14 33-21 14-17 28-20 24-13 24-14	BOSTON (Youell)
9/13 9/19 9/27 10/3 10/10 10/16 10/25 11/1 11/8 11/15 11/22 11/29 12/6 12/20 9/12 9/19 9/26 10/3 10/8 10/16 10/24 10/31 11/7 11/14 11/21 12/5		28-42 9-21 20-23 13-35 43-43 40-7 17-31 7-42 20-10 35-26 20-20 16-13 21-20 37-10 6-17 21-17 12-17 24-10 24-24 30-21 7-14 33-21 14-17 28-20 24-13	BOSTON (Youell)
9/13 9/19 9/27 10/3 10/10 10/16 10/25 11/1 11/8 11/15 11/22 11/29 12/6 12/20 9/12 9/12 9/19 9/26 10/3 10/8 10/16 10/24 10/31 11/7 11/14 11/21 12/5 12/12		28-42 9-21 20-23 13-35 43-43 40-7 17-31 7-42 20-10 35-26 20-20 16-13 21-20 37-10 6-17 21-17 12-17 24-10 24-24 30-21 7-14 33-21 14-17 28-20 24-13 24-14	BOSTON (Youell)

1966 (8-5-1)

			1900 (8-3-1)
9/2	W	23-14	at Miami (Orange Bowl)
9/10	L	0-31	at Houston (Rice)
9/18	Ĺ	10-32	KANSAS CITY
	ī		
9/25	_	20-29	SAN DIEGO
10/9	W	21-10	MIAMI(30,787)
10/16	W	34-13	at Kansas City
10/23	W	24-21	at N.Y. Jets
10/30	L	21-24	at Boston (Fenway)
11/6	W	38-23	HOUSTON(34,102)
11/13	W	41-19	at San Diego (Balboa)
11/20	W	17-3	at Denver
11/24	Ļ	10-31	BUFFALO(36,781)
12/3	T	28-28	N.Y. JETS
12/11	W	28-10	DENVER(31,765)
			1967 (13-1)
0/40	14/	54.0	•
9/10	W	51-0	DENVER
9/17	W	35-7	BOSTON
10/1	W	23-21	KANSAS CITY
10/7	L	14-27	at N.Y. Jets
10/15	W	24-20	at Buffalo
10/22	W	48-14	at Boston (Fenway)
10/22	W	51-10	SAN DIEGO
11/5	W	21-17	at Denver(29,043)
11/19	W	31-17	MIAMI(37,295)
11/23	W	44-22	at Kansas City
12/3	W	41-21	at San Diego
12/10	W	19-7	at Houston (Rice)
12/17	W	38-29	N.Y. JETS
12/24	W	28-21	BUFFALO(30,738)
12/24	VV	20-21	
			POSTSEASON (1-1)
12/31	W	40-7	HOUSTON (AFL Championship)
1/14	L	14-33	Green Bay (SB II at Miami)
	_	14-33	Green Day (3D ii at Miarii)
.,	-	14-33	
			1968 (12-2)
9/15	W	48-6	1968 (12-2) at Buffalo
			1968 (12-2)
9/15	W	48-6	1968 (12-2) at Buffalo
9/15 9/21 9/29	W W	48-6 47-21	1968 (12-2) at Buffalo
9/15 9/21 9/29 10/6	W W W	48-6 47-21 24-15 41-10	1968 (12-2) at Buffalo (43,057) at Miami (30,021)* at Houston (46,098) BOSTON (44,253)
9/15 9/21 9/29 10/6 10/13	W W W L	48-6 47-21 24-15 41-10 14-23	1968 (12-2) at Buffalo (43,057) at Miami (30,021)* at Houston (46,098) BOSTON (44,253) SAN DIEGO (53,257)
9/15 9/21 9/29 10/6 10/13 10/20	W W W L L	48-6 47-21 24-15 41-10 14-23 10-24	1968 (12-2) at Buffalo (43,057) at Miami (30,021)* at Houston (46,098) BOSTON (44,525) SAN DIEGO (53,257) at Kansas City (50,015)
9/15 9/21 9/29 10/6 10/13 10/20 10/27	W W W L L	48-6 47-21 24-15 41-10 14-23 10-24 31-10	1968 (12-2) at Buffalo (43,057) at Miami (30,021)* at Houston (46,098) BOSTON (44,253) SAN DIEGO (53,257) at Kansas City (50,015) CINCINNATI (37,083)
9/15 9/21 9/29 10/6 10/13 10/20 10/27 11/3	W W W W L L	48-6 47-21 24-15 41-10 14-23 10-24 31-10 38-21	1968 (12-2) at Buffalo (43,057) at Miami (30,021)* at Houston (46,098) BOSTON (44,253) SAN DIEGO (53,257) at Kansas City (50,015) CINCINNATI (37,083) KANSAS CITY (53,357)
9/15 9/21 9/29 10/6 10/13 10/20 10/27 11/3 11/10	W W W L L W	48-6 47-21 24-15 41-10 14-23 10-24 31-10 38-21 43-7	1968 (12-2) at Buffalo (43,057) at Miami (30,021)* at Houston (46,098) BOSTON (44,253) SAN DIEGO (53,257) at Kansas City (50,015) CINCINNATI (37,083) KANSAS CITY (53,357) at Denver (50,002)
9/15 9/21 9/29 10/6 10/13 10/20 10/27 11/3	W W W W L L	48-6 47-21 24-15 41-10 14-23 10-24 31-10 38-21	1968 (12-2) at Buffalo (43,057) at Miami (30,021)* at Houston (46,098) BOSTON (44,253) SAN DIEGO (53,257) at Kansas City (50,015) CINCINNATI (37,083) KANSAS CITY (53,357)
9/15 9/21 9/29 10/6 10/13 10/20 10/27 11/3 11/10	W W W L L W	48-6 47-21 24-15 41-10 14-23 10-24 31-10 38-21 43-7	1968 (12-2) at Buffalo (43,057) at Miami (30,021)* at Houston (46,098) BOSTON (44,253) SAN DIEGO (53,257) at Kansas City (50,015) CINCINNATI (37,083) KANSAS CITY (53,357) at Denver (50,002)
9/15 9/21 9/29 10/6 10/13 10/20 10/27 11/3 11/10 11/17	W W W L L W W	48-6 47-21 24-15 41-10 14-23 10-24 31-10 38-21 43-7 43-32 34-0	1968 (12-2) at Buffalo (43,057) at Miami (30,021)* at Houston (46,098) BOSTON (44,253) SAN DIEGO (53,257) at Kansas City (50,015) CINCINNATI (37,083) KANSAS CITY (53,357) at Denver (50,002) N.Y. JETS (53,118) at Cincinnati (Nippert) (27,116)
9/15 9/21 9/29 10/6 10/13 10/20 10/27 11/3 11/10 11/17 11/24 11/28	W W W L L W W W W	48-6 47-21 24-15 41-10 14-23 10-24 31-10 38-21 43-7 43-32 34-0 13-10	1968 (12-2) at Buffalo (43,057) at Miami (30,021)* at Houston (46,098) BOSTON (44,253) SAN DIEGO (53,257) at Kansas City (50,015) CINCINNATI (37,083) KANSAS CITY (53,357) at Denver (50,002) N.Y. JETS (53,118) at Cincinnati (Nippert) (27,116) BUFFALO (39,883)
9/15 9/21 9/29 10/6 10/13 10/20 10/27 11/3 11/10 11/17 11/24 11/28	W W W L L W W W W	48-6 47-21 24-15 41-10 14-23 10-24 31-10 38-21 43-7 43-32 34-0 13-10 33-27	1968 (12-2) at Buffalo (43,057) at Miami (30,021)* at Houston (46,098) BOSTON (44,253) SAN DIEGO (53,257) at Kansas City (50,015) CINCINNATI (37,083) KANSAS CITY (53,357) at Denver (50,002) N.Y. JETS (53,118) at Cincinnati (Nippert) (27,116) BUFFALO (39,883) DENVER (47,754)
9/15 9/21 9/29 10/6 10/13 10/20 10/27 11/3 11/10 11/17 11/24 11/28	W W W L L W W W W	48-6 47-21 24-15 41-10 14-23 10-24 31-10 38-21 43-7 43-32 34-0 13-10	1968 (12-2) at Buffalo (43,057) at Miami (30,021)* at Houston (46,098) BOSTON (44,253) SAN DIEGO (53,257) at Kansas City (50,015) CINCINNATI (37,083) KANSAS CITY (53,357) at Denver (50,002) N.Y. JETS (53,118) at Cincinnati (Nippert) (27,116) BUFFALO (39,883) DENVER (47,754) at San Diego (40,698)
9/15 9/21 9/29 10/6 10/13 10/20 10/27 11/3 11/10 11/17 11/28 12/8 12/15	W W W L L W W W W	48-6 47-21 24-15 41-10 14-23 10-24 31-10 38-21 43-7 43-32 34-0 13-10 33-27 34-27	1968 (12-2) at Buffalo (43,057) at Miami (30,021)* at Houston (46,098) BOSTON (44,253) SAN DIEGO (53,257) at Kansas City (50,015) CINCINNIATI (37,083) KANSAS CITY (53,357) at Denver (50,002) N.Y. JETS (53,118) at Cincinnati (Nippert) (27,116) BUFFALO (39,883) DENVER (47,754) at San Diego (40,698) POSTSEASON (1-1)
9/15 9/21 9/29 10/6 10/13 10/20 10/27 11/3 11/10 11/17 11/24 11/28	W W W L L W W W W	48-6 47-21 24-15 41-10 14-23 10-24 31-10 38-21 43-7 43-32 34-0 13-10 33-27	1968 (12-2) at Buffalo (43,057) at Miami (30,021)* at Houston (46,098) BOSTON (44,253) SAN DIEGO (53,257) at Kansas City (50,015) CINCINNATI (37,083) KANSAS CITY (53,357) at Denver (50,002) N.Y. JETS (53,118) at Cincinnati (Nippert) (27,116) BUFFALO (39,883) DENVER (47,754) at San Diego (40,698)
9/15 9/21 9/29 10/6 10/13 10/20 10/27 11/3 11/10 11/17 11/28 12/8 12/15	W W W L L W W W W	48-6 47-21 24-15 41-10 14-23 10-24 31-10 38-21 43-7 43-32 34-0 13-10 33-27 34-27	1968 (12-2) at Buffalo (43,057) at Miami (30,021)* at Houston (46,098) BOSTON (44,253) SAN DIEGO (53,257) at Kansas City (50,015) CINCINNIATI (37,083) KANSAS CITY (53,357) at Denver (50,002) N.Y. JETS (53,118) at Cincinnati (Nippert) (27,116) BUFFALO (39,883) DENVER (47,754) at San Diego (40,698) POSTSEASON (1-1)
9/15 9/21 9/29 10/6 10/13 10/20 10/27 11/3 11/10 11/17 11/24 11/28 12/15	W W W W L L W W W W W	48-6 47-21 24-15 41-10 14-23 10-24 31-10 38-21 43-7 43-32 34-0 13-10 33-27 34-27	1968 (12-2) at Buffalo (43,057) at Miami (30,021)* at Houston (46,098) BOSTON (44,253) SAN DIEGO (53,257) at Kansas City (50,015) CINCINNATI (37,083) KANSAS CITY (53,357) at Denver (50,002) N.Y. JETS (53,118) at Cincinnati (Nippert) (27,116) BUFFALO (39,883) DENVER (47,754) at San Diego (40,698) POSTSEASON (1-1) KANSAS CITY (AFL Playoff) kANSAS CITY (AFL Playoff) (53,357) at N.Y. Jets (AFL Championship) (62,627)
9/15 9/21 9/29 10/6 10/13 10/20 10/27 11/3 11/10 11/17 11/24 11/28 12/8 12/15	W W W L L W W W W W W W	48-6 47-21 24-15 41-10 14-23 10-24 31-10 38-21 43-7 43-32 34-0 13-10 33-27 34-27	1968 (12-2) at Buffalo (43,057) at Miami (30,021)* at Houston (46,098) BOSTON (44,253) SAN DIEGO (53,257) at Kansas City (50,015) CINCINNATI (37,083) KANSAS CITY (53,357) at Denver (50,002) N.Y. JETS (53,118) at Cincinnati (Nippert) (27,116) BUFFALO (39,883) DENVER (47,754) at San Diego (40,698) POSTSEASON (1-1) KANSAS CITY (AFL Playoff) kANSAS CITY (AFL Playoff) (53,357) at N.Y. Jets (AFL Championship) (62,627)
9/15 9/21 9/29 10/6 10/13 10/20 10/27 11/3 11/10 11/17 11/24 11/28 12/8 12/15 12/29	W W W W W W W W W W W W W W W W W W W	48-6 47-21 24-15 41-10 14-23 10-24 31-10 38-21 43-7 43-32 34-0 13-10 33-27 34-27 41-6 23-27	1968 (12-2) at Buffalo (43,057) at Miami (30,021)* at Houston (46,098) BOSTON (44,253) SAN DIEGO (53,257) at Kansas City (50,015) CINCINNATI (37,083) KANSAS CITY (53,357) at Denver (50,002) N.Y. JETS (53,181) at Cincinnati (Nippert) (27,116) BUFFALO (39,883) DENVER (47,754) at San Diego (40,698) POSTSEASON (1-1) KANSAS CITY (AFL Playoff) (53,357) at N.Y. Jets (AFL Championship) (62,627) 1969 (12-1-1) HOUSTON (49,361)
9/15 9/21 9/29 10/6 10/13 10/20 10/27 11/3 11/10 11/17 11/24 11/28 12/8 12/15	W W W L L W W W W W W W	48-6 47-21 24-15 41-10 14-23 10-24 31-10 38-21 43-7 43-32 34-0 13-10 33-27 34-27	1968 (12-2) at Buffalo (43,057) at Miami (30,021)* at Houston (46,098) BOSTON (44,253) SAN DIEGO (53,257) at Kansas City (50,015) CINCINNATI (37,083) KANSAS CITY (53,357) at Denver (50,002) N.Y. JETS (53,118) at Cincinnati (Nippert) (27,116) BUFFALO (39,883) DENVER (47,754) at San Diego (40,698) POSTSEASON (1-1) KANSAS CITY (AFL Playoff) (53,357) at N.Y. Jets (AFL Championship) (62,627) 1969 (12-1-1) (62,627)
9/15 9/21 9/29 10/6 10/13 10/20 10/27 11/3 11/10 11/17 11/24 11/28 12/8 12/15 12/29	W W W W W W W W W W W W W W W W W W W	48-6 47-21 24-15 41-10 14-23 10-24 31-10 38-21 43-7 43-32 34-0 13-10 33-27 34-27 41-6 23-27	1968 (12-2) at Buffalo (43,057) at Miami (30,021)* at Houston (46,098) BOSTON (44,253) SAN DIEGO (53,257) at Kansas City (50,015) CINCINNATI (37,083) KANSAS CITY (53,357) at Denver (50,002) N.Y. JETS (53,118) at Cincinnati (Nippert) (27,116) BUFFALO (39,883) DENVER (47,754) at San Diego (40,698) POSTSEASON (1-1) KANSAS CITY (AFL Playoff) (53,357) at N.Y. Jets (AFL Championship) (62,627) 1969 (12-1-1) HOUSTON (49,361) MIAMI. (50,277)*
9/15 9/21 9/29 10/6 10/13 10/20 10/27 11/3 11/10 11/17 11/24 11/28 12/8 12/15 12/22 12/29	W W W W W W W W W W W W W W W W W W W	48-6 47-21 24-15 41-10 14-23 10-24 31-10 38-21 43-7 43-32 34-0 13-10 33-27 34-27 41-6 23-27	1968 (12-2) at Buffalo (43,057) at Miami (30,021)* at Houston (46,098) BOSTON (44,253) SAN DIEGO (53,257) at Kansas City (50,015) CINCINNATI (37,083) KANSAS CITY (53,357) at Denver (50,002) N.Y. JETS (53,181) at Cincinnati (Nippert) (27,116) BUFFALO (39,883) DENVER (47,754) at San Diego (40,698) POSTSEASON (1-1) KANSAS CITY (AFL Playoff) (53,357) at N.Y. Jets (AFL Championship) (62,627) 1969 (12-1-1) HOUSTON (49,361)
9/15 9/21 9/29 10/6 10/13 10/20 10/27 11/3 11/10 11/17 11/24 11/28 12/15 12/22 12/29 9/14 9/20 9/28 10/4	W W W W W W W W W W W W W W T	48-6 47-21 24-15 41-10 14-23 10-24 31-10 38-21 43-7 43-32 34-0 13-10 33-27 34-27 41-6 23-27 21-17 20-17 38-23 20-20	1968 (12-2) at Buffalo (43,057) at Miami (30,021)* at Houston (46,098) BOSTON (44,253) SAN DIEGO (53,257) at Kansas City (50,015) CINCINNATI (37,083) KANSAS CITY (53,357) at Denver (50,002) N.Y. JETS (53,118) at Cincinnati (Nippert) (27,116) BUFFALO (39,883) DENVER (47,754) at San Diego (40,698) POSTSEASON (1-1) KANSAS CITY (AFL Playoff) (53,357) at N.Y. Jets (AFL Championship) (62,627) 1969 (12-1-1) HOUSTON (49,361) MIAMI. (50,2777)* at Boston (Boston College) (19,069) at Miami (35,614)*
9/15 9/21 9/29 10/6 10/13 10/20 10/27 11/3 11/10 11/17 11/24 11/28 12/8 12/15 12/22 12/29 9/14 9/20 9/28 10/4 10/12	W W W W W W W W W W W W W W W W W W W	48-6 47-21 24-15 41-10 14-23 10-24 31-10 38-21 43-7 43-32 34-0 13-10 33-27 34-27 41-6 23-27 21-17 20-17 38-23 20-20 24-14	1968 (12-2) at Buffalo (43,057) at Miami (30,021)* at Houston (46,098) BOSTON (44,253) SAN DIEGO (53,257) at Kansas City (50,015) CINCINNATI (37,083) KANSAS CITY (53,357) at Denver (50,002) N.Y. JETS (53,118) at Cincinnati (Nippert) (27,116) BUFFALO (39,883) DENVER (47,754) at San Diego (40,698) POSTSEASON (1-1) KANSAS CITY (AFL Playoff) (53,357) at N.Y. Jets (AFL Championship) (62,627) 1969 (12-1-1) (49,361) MIAMI. (50,277)* at Boston (Boston College) (19,069) at Miami (35,614)* at Denver (49,511)
9/15 9/21 9/29 10/6 10/13 10/20 10/27 11/3 11/10 11/17 11/24 11/28 12/8 12/15 12/22 12/29 9/14 9/20 9/28 10/4 10/12 10/19	W W W W W W W W W W W W W W W W W W W	48-6 47-21 24-15 41-10 14-23 10-24 31-10 38-21 43-7 43-32 34-0 13-10 33-27 34-27 41-6 23-27 21-17 20-17 38-23 20-20 24-14 50-21	1968 (12-2) at Buffalo (43,057) at Miami (30,021)* at Houston (46,098) BOSTON (44,253) SAN DIEGO (53,257) at Kansas City (50,015) CINCINNATI (37,083) KANSAS CITY (53,357) at Denver (50,002) N.Y. JETS (53,118) at Cincinnati (Nippert) (27,116) BUFFALO (39,883) DENVER (47,754) at San Diego (40,698) POSTSEASON (1-1) KANSAS CITY (AFL Playoff) (53,357) at N.Y. Jets (AFL Championship) (62,627) 1969 (12-1-1) HOUSTON (49,361) MIAMI. (50,277)* at Boston (Boston College) (19,069) at Miami (35,614)* at Denver (49,511) BUFFALO (54,418)
9/15 9/21 9/29 10/6 10/13 10/20 10/27 11/3 11/10 11/17 11/24 11/28 12/8 12/15 12/22 12/29 9/14 9/20 9/28 10/4 10/12 10/19 10/26	W W W W W W W W W W W W W W W W W W W	48-6 47-21 24-15 41-10 14-23 10-24 31-10 38-21 43-7 43-32 34-0 13-10 33-27 34-27 41-6 23-27 21-17 20-17 38-23 20-20 24-14 50-21 24-12	1968 (12-2) at Buffalo (43,057) at Miami (30,021)* at Houston (46,098) BOSTON (44,253) SAN DIEGO (53,257) at Kansas City (50,015) CINCINNATI (37,083) KANSAS CITY (53,357) at Denver (50,002) N.Y. JETS (53,118) at Cincinnati (Nippert) (27,116) BUFFALO (39,883) DENVER (47,754) at San Diego (40,698) POSTSEASON (1-1) (53,357) xt N.Y. Jets (AFL Playoff) (53,357) at N.Y. Jets (AFL Championship) (62,627) 1969 (12-1-1) HOUSTON (49,361) MIAMI. (50,277)* at Boston (Boston College) (19,069) at Miami (35,614)* at Denver (49,511) BUFFALO (54,418) at San Diego (54,008)
9/15 9/21 9/29 10/6 10/13 10/20 10/27 11/3 11/10 11/17 11/24 11/28 12/8 12/15 12/22 12/29 9/14 9/20 9/28 10/4 10/12 10/12 10/12 10/12	W W W W W W W W W W W W W W W W W W W	48-6 47-21 24-15 41-10 14-23 10-24 31-10 38-21 43-7 43-32 34-0 13-10 33-27 34-27 41-6 23-27 21-17 20-17 38-23 20-20 24-14 50-21 24-12 17-31	at Buffalo (43,057) at Miami (30,021)* at Houston (46,098) BOSTON (44,253) SAN DIEGO (53,257) at Kansas City (50,015) CINCINNATI (37,083) KANSAS CITY (53,357) at Denver (50,002) N.Y. JETS (53,118) at Cincinnati (Nippert) (27,116) BUFFALO (39,883) DENVER (47,754) at San Diego (40,698) POSTSEASON (1-1) KANSAS CITY (AFL Playoff) (53,357) at N.Y. Jets (AFL Championship) (62,627) 1969 (12-1-1) HOUSTON (49,361) MIAMI (50,277)* at Boston (Boston College) (19,069) at Miami (35,614)* at Denver (49,511) BUFFALO (54,418) at San Diego (54,008) at Cincinnati (27,927)
9/15 9/21 9/29 10/6 10/13 10/20 10/27 11/3 11/10 11/17 11/24 11/28 12/15 12/22 12/29 9/14 9/20 9/28 10/4 10/12 10/19 10/26 11/2 11/9	W W W W W W W W W W W W W W W W W W W	48-6 47-21 24-15 41-10 14-23 10-24 31-10 38-21 43-7 43-32 34-0 13-10 33-27 34-27 41-6 23-27 21-17 20-17 38-23 20-20 24-14 50-21 24-12 17-31 41-10	at Buffalo (43,057) at Miami (30,021)* at Houston (46,098) BOSTON (44,253) SAN DIEGO (53,257) at Kansas City (50,015) CINCINNATI (37,083) KANSAS CITY (53,357) at Denver (50,002) N.Y. JETS (53,118) at Cincinnati (Nippert) (27,116) BUFFALO (39,883) DENVER (47,754) at San Diego (40,698) POSTSEASON (1-1) KANSAS CITY (AFL Playoff) (53,357) at N.Y. Jets (AFL Championship) (62,627) 1969 (12-1-1) HOUSTON (49,361) MIAMI. (50,277)* at Boston (Boston College) (19,069) at Miami (35,614)* at Denver (49,511) BUFFALO (54,418) at San Diego (54,408) at San Diego (54,408) at San Diego (54,408) at San Diego (54,418) at San Diego (54,418) at San Diego (54,416)
9/15 9/21 9/29 10/6 10/13 10/20 10/27 11/3 11/10 11/17 11/24 11/28 12/8 12/15 12/22 12/29 9/14 9/20 9/28 10/4 10/12 10/12 10/12 10/12	W W W W W W W W W W W W W W W W W W W	48-6 47-21 24-15 41-10 14-23 10-24 31-10 38-21 43-7 43-32 34-0 13-10 33-27 34-27 41-6 23-27 21-17 20-17 38-23 20-20 24-14 50-21 24-12 17-31	at Buffalo (43,057) at Miami (30,021)* at Houston (46,098) BOSTON (44,253) SAN DIEGO (53,257) at Kansas City (50,015) CINCINNATI (37,083) KANSAS CITY (53,357) at Denver (50,002) N.Y. JETS (53,118) at Cincinnati (Nippert) (27,116) BUFFALO (39,883) DENVER (47,754) at San Diego (40,698) POSTSEASON (1-1) KANSAS CITY (AFL Playoff) (53,357) at N.Y. Jets (AFL Championship) (62,627) 1969 (12-1-1) HOUSTON (49,361) MIAMI (50,277)* at Boston (Boston College) (19,069) at Miami (35,614)* at Denver (49,511) BUFFALO (54,418) at San Diego (54,008) at Cincinnati (27,927)
9/15 9/21 9/29 10/6 10/13 10/20 10/27 11/3 11/10 11/17 11/24 11/28 12/15 12/22 12/29 9/14 9/20 9/28 10/4 10/12 10/19 10/26 11/2 11/9	W W W W W W W W W W W W W W W W W W W	48-6 47-21 24-15 41-10 14-23 10-24 31-10 38-21 43-7 43-32 34-0 13-10 33-27 34-27 41-6 23-27 21-17 20-17 38-23 20-20 24-14 50-21 24-12 17-31 41-10	at Buffalo (43,057) at Miami (30,021)* at Houston (46,098) BOSTON (44,253) SAN DIEGO (53,257) at Kansas City (50,015) CINCINNATI (37,083) KANSAS CITY (53,357) at Denver (50,002) N.Y. JETS (53,118) at Cincinnati (Nippert) (27,116) BUFFALO (39,883) DENVER (47,754) at San Diego (40,698) POSTSEASON (1-1) KANSAS CITY (AFL Playoff) (53,357) at N.Y. Jets (AFL Championship) (62,627) 1969 (12-1-1) HOUSTON (49,361) MIAMI. (50,277)* at Boston (Boston College) (19,069) at Miami (35,614)* at Denver (49,511) BUFFALO (54,418) at San Diego (54,408) at San Diego (54,408) at San Diego (54,408) at San Diego (54,418) at San Diego (54,418) at San Diego (54,416)
9/15 9/21 9/29 10/6 10/13 10/20 10/27 11/3 11/10 11/17 11/24 11/28 12/8 12/15 12/29 9/14 9/20 9/28 10/4 10/12 10/19 10/26 11/2 11/2 11/2 11/2	W W W W W W W W W W W W W W W W W W W	48-6 47-21 24-15 41-10 14-23 10-24 31-10 38-21 43-7 43-32 34-0 13-10 33-27 34-27 41-6 23-27 21-17 20-17 38-23 20-20 24-14 50-21 24-12 17-31 41-10 21-16	at Buffalo (43,057) at Miami (30,021)* at Houston (46,098) BOSTON (44,253) SAN DIEGO (53,257) at Kansas City (50,015) CINCINNATI (37,083) KANSAS CITY (53,357) at Denver (50,002) N.Y. JETS (53,157) at Cincinnati (Nippert) (27,116) BUFFALO (39,883) DENVER (47,754) at San Diego (40,698) POSTSEASON (1-1) KANSAS CITY (AFL Playoff) (53,357) at N.Y. Jets (AFL Championship) (62,627) 1969 (12-1-1) HOUSTON (49,361) MIAMI (50,277)* at Boston (Boston College) (19,069) at Miami (35,614)* at Denver (49,511) BUFFALO (54,418) at San Diego (54,008) at Cincinnati (27,927) DENVER (54,416) ASAN DIEGO (54,372) at Kansas City (51,982)
9/15 9/21 9/29 10/6 10/13 10/20 10/27 11/3 11/10 11/17 11/24 11/28 12/8 12/15 12/22 12/29 9/14 9/20 9/28 10/4 10/12 10/19 10/26 11/2 11/9 11/16	W W W W W W W W W W W W W W W W W W W	48-6 47-21 24-15 41-10 14-23 10-24 31-10 38-21 43-7 43-32 34-0 13-10 33-27 34-27 41-6 23-27 21-17 20-17 38-23 20-20 24-14 50-21 24-12 17-31 41-10 21-16 27-24	at Buffalo (43,057) at Miami (30,021)* at Houston (46,098) BOSTON (44,253) SAN DIEGO (53,257) at Kansas City (50,015) CINCINNATI (37,083) KANSAS CITY (53,357) at Denver (50,002) N.Y. JETS (53,118) at Cincinnati (Nippert) (27,116) BUFFALO (39,883) DENVER (47,754) at San Diego (40,698) POSTSEASON (1-1) KANSAS CITY (AFL Playoff) (53,357) at N.Y. Jets (AFL Championship) (62,627) 1969 (12-1-1) HOUSTON (49,361) MIAMI. (50,277)* at Boston (Boston College) (19,069) at Miami (35,614)* at Denver (49,511) BUFFALO (54,418) at San Diego (54,008) at Cincinnati (27,927) DENVER (54,416) SAN DIEGO (54,372)

12/13	W	10-6	KANSAS CITY (54,443)
,	••		POSTSEASON (1-1)
10/01	14/	F0.7	
12/21	W	56-7	HOUSTON (AFL Playoff)(53,539)
1/4/70	L	7-17	KANSAS CITY (AFL Championship) (54,544)
			1970 (8-4-2)
9/20	L	21-31	at Cincinnati
9/27	T	27-27	at San Diego
10/3	Ĺ	13-20	at Miami(57,540)*
10/11	w	35-23	DENVER(54,436)
10/19	W	34-20	WASHINGTON
	W		· , ,
10/25		31-14	PITTSBURGH
11/1	T	17-17	at Kansas City
11/8	W	23-20	CLEVELAND
11/15	W	24-19	at Denver(50,959)
11/22	W	20-17	SAN DIEGO
11/26	L	14-28	at Detroit (Tiger Stadium)
12/6	W	14-13	at N.Y. Jets(62,905)
12/12	W	20-6	KANSAS CITY
12/20	L	7-38	SAN FRANCISCO
			POSTSEASON (1-1)
10/07	W	21-14	MIAMI (AFC Playoff)
12/27			
1/3/71	L	17-27	at Baltimore (AFC Championship)
			1971 (8-4-2)
9/19	L	6-20	at New England (Schaefer)
9/26	W	34-0	at San Diego
10/4	W	34-20	at Cleveland
10/10	W	27-16	at Denver(51.200)
10/17	W	34-10	PHILADELPHIA(54,615)
10/17	W	31-27	CINCINNATI
	T		(, ,
10/31	-	20-20	KANSAS CITY
11/7	T	21-21	at New Orleans (Tulane)
11/14	W	41-21	HOUSTON(54,705)
11/21	W	34-33	SAN DIEGO
11/28	L	14-37	BALTIMORE(54,689)
12/5	L	13-24	at Atlanta
12/12	L	14-16	at Kansas City
12/19	W	21-13	DENVER
			1972 (10-3-1)
9/17		28-34	
- /	L W		at Pittsburgh(50,141)
9/24		20-14	at Green Bay
10/1	T	17-17	SAN DIEGO
10/9	W	34-0	at Houston
10/15	W	28-16	BUFFALO(53,501)
10/22	L	23-30	DENVER
10/29	W	45-17	L.A. RAMS(54,660)
11/5	L	14-27	at Kansas City
11/12	W	20-14	at Cincinnati
11/19	W	37-20	at Denver(51,656)
11/26	W	26-3	KANSAS CITY
12/3	W	21-19	at San Diego
12/11	W	24-16	N.Y. JETS(54.843)*
12/17	W	28-21	CHICAGO(54,711)
,	••		POSTSEASON (0-1)
12/23	L	7-13	at Pittsburgh (AFC Playoff)
12/23	L	7-13	
			1973 (9-4-1)
9/16	L	16-24	at Minnesota
9/23	W	12-7	MIAMI (Berkeley)
9/30	L	3-16	at Kansas City(72,621)
10/7	W	17-10	at St. Louis
10/14	W	27-17	at San Diego(52,630)
10/14	T	23-23	at Denver(51,270)*
10/22	w	34-21	at Baltimore
11/4	W		N.Y. GIANTS
		42-0 0.17	
11/11	L	9-17	PITTSBURGH
			*Night game

11/18	L	3-7	CLEVELAND
11/25	W	31-3	SAN DIEGO
12/2	W	17-6	at Houston(25,801)
12/8	W	37-7	KANSAS CITY
12/16	W	21-17	DENVER(54,020)
, . 0	••		POSTSEASON (1-1)
10/00	W	00.14	PITTSBURGH (AFC Playoff)
12/22		33-14	
12/30	L	10-27	at Miami (AFC Championship)
			1974 (12-2)
9/16	L	20-21	at Buffalo
9/22	W	27-7	KANSAS CITY
9/29	W	17-0	at Pittsburgh
10/6	W	40-24	at Cleveland
10/13	W	14-10	at San Diego
10/20	W	30-27	CINCINNATI(54,020)
10/27	W	35-24	at San Francisco
11/3	W	28-17	at Denver(51,706)
11/10	W	35-13	DETROIT(54,020)
11/17	W	17-10	SAN DIEGO
11/24	Ĺ	17-20	DENVER
12/1	W	41-26	NEW ENGLAND
12/8	W	7-6	at Kansas City
12/14	W	27-23	DALLAS
12/17	VV	21-20	
			POSTSEASON (1-1)
12/21	W	28-26	MIAMI (AFC Playoff)
12/29	L	13-24	PITTSBURGH (AFC Championship)
			1975 (11-3)
9/22	W	31-21	at Miami(78,744)*
9/28	W	31-20	at Baltimore
10/5	W	6-0	at San Diego
10/12	L	10-42	at Kansas City
10/12	Ĺ	10-14	at Cincinnati
10/26	W	25-0	SAN DIEGO
11/2	W	42-17	at Denver(52,868)
11/9	W	48-10	NEW ORLEANS(53,764)
11/16	W	38-17	CLEVELAND
11/23	W	26-23 (OT)	at Washington
11/30	W	37-34 (OT)	ATLANTA
12/8	W	17-10	DENVER(54,037)*
12/14	L	26-27	HOUSTON(54,020)
12/21	W	28-20	KANSAS CITY
			POSTSEASON (1-1)
12/28	W	31-28	CINCINNATI (AFC Playoff)
1/4/76	Ĺ	10-16	at Pittsburgh (AFC Championship)
., .,			1976 (13-1)
0/40	14/	04.00	
9/12	W	31-28	PITTSBURGH
9/20	W	24-21	at Kansas City
9/26	W	14-13	at Houston(45,426)
10/3	L	17-48	at New England
10/10	W	27-17	at San Diego
10/17	W	17-10	at Denver(63,532)
10/24	W	18-14	GREEN BAY
10/31	W	19-6	DENVER(53,805)
11/7	W	28-27	at Chicago
11/14	W	21-10	KANSAS CITY
11/21	W	26-7	at Philadelphia
11/28	W	49-16	TAMPA BAY
12/6	W	35-20	CINCINNATI
12/0	W	24-0	SAN DIEGO
12/12	VV	24-0	, ,
			POSTSEASON (3-0)
12/18	W	24-21	NEW ENGLAND (AFC Playoff)
12/26	W	24-7	PITTSBURGH (AFC Championship)
1/9/77	W	32-14	Minnesota (SB XI at Pasadena)

1977 (11-3)

			1977 (11-3)
9/18	W	24-0	SAN DIEGO
-, -			
9/25	W	16-7	at Pittsburgh
10/3	W	37-28	at Kansas City
	W	26-10	
10/9			at Cleveland
10/16	L	7-30	DENVER
10/23	W	28-27	at N.Y. Jets(60,359)
10/30	W	24-14	at Denver(75,086)
11/6	W	44-7	SEATTLE
11/13	W	34-29	HOUSTON(54,598)
11/20	L	7-12	at San Diego
11/28	W	34-13	BUFFALO(54,598)*
12/4	L	14-20	at L.A. Rams
12/11	W	35-13	MINNESOTA
	W	21-20	KANSAS CITY
12/18	VV	21-20	KANSAS CITT(54,499)
			POSTSEASON (1-1)
10/04	W	37-31 (OT)	at Baltimore (AFC Playoff)(60,763)
12/24			
1/1/78	L	17-20	at Denver (AFC Championship)
			1978 (9-7)
9/3	L	6-14	at Denver(75,092)
9/10	W	21-20	at San Diego
9/17	W	28-3	at Green Bay
9/24	L	14-21	NEW ENGLAND(53,500)*
10/1	W	25-19 (OT)	at Chicago(57,359)
10/8	W	21-17	HOUSTON(54,468)
10/15	W	28-6	KANSAS CITY
10/22	L	7-27	at Seattle
10/29	L	23-27	SAN DIEGO
11/5	W	20-10	at Kansas City
11/13	W	34-21	at Cincinnati
11/19	W	29-17	DETROIT
11/26	L	16-17	SEATTLE
	Ē	6-21	
12/3			DENVER(54,616)*
	L	6-23	at Miami
12/10		0-23	
12/10	_		
12/10	W	27-20	MINNESOTA
	_		MINNESOTA
12/17	W	27-20	MINNESOTA(54,599)
12/17 9/2	_		MINNESOTA
12/17 9/2	W	27-20	MINNESOTA
12/17 9/2 9/9	W W L	27-20 24-17 10-30	MINNESOTA (54,599) 1979 (9-7) at L.A. Rams (63,925) at San Diego (52,413)
12/17 9/2 9/9 9/16	W W L L	27-20 24-17 10-30 10-27	MINNESOTA .(54,599) 1979 (9-7) at L.A. Rams .(63,925) at San Diego .(52,413) at Seattle .(64,761)
12/17 9/2 9/9	W W L	27-20 24-17 10-30	MINNESOTA (54,599) 1979 (9-7) at L.A. Rams (63,925) at San Diego (52,413)
9/2 9/9 9/16 9/23	W W L L	27-20 24-17 10-30 10-27 7-35	MINNESOTA .(54,599) 1979 (9-7) at L.A. Rams .(63,925) at San Diego .(52,413) at Seattle .(64,761) at Kansas City .(69,308)
9/2 9/9 9/16 9/23 9/30	W L L L	27-20 24-17 10-30 10-27 7-35 27-3	MINNESOTA (54,599) 1979 (9-7) at L.A. Rams (63,925) at San Diego (52,413) at Seattle (64,761) at Kansas City (69,308) DENVER (54,599)
9/2 9/9 9/16 9/23 9/30 10/8	W L L L W	27-20 24-17 10-30 10-27 7-35 27-3 13-3	MINNESOTA (54,599) 1979 (9-7) at L.A. Rams (63,925) at San Diego (52,413) at Seattle (64,761) at Kansas City (69,308) DENVER (54,599) MIAMI (54,600)*
9/2 9/9 9/16 9/23 9/30	W L L L	27-20 24-17 10-30 10-27 7-35 27-3	MINNESOTA (54,599) 1979 (9-7) at L.A. Rams (63,925) at San Diego (52,413) at Seattle (64,761) at Kansas City (69,308) DENVER (54,599)
9/2 9/9 9/16 9/23 9/30 10/8 10/14	W L L L W W	27-20 24-17 10-30 10-27 7-35 27-3 13-3 50-19	MINNESOTA
9/2 9/9 9/16 9/23 9/30 10/8 10/14 10/21	W L L W W W	27-20 24-17 10-30 10-27 7-35 27-3 13-3 50-19 19-28	MINNESOTA
9/2 9/9 9/16 9/23 9/30 10/8 10/14	W L L L W W	27-20 24-17 10-30 10-27 7-35 27-3 13-3 50-19	MINNESOTA
9/2 9/9 9/16 9/23 9/30 10/8 10/14 10/21 10/25	W L L W W W	27-20 24-17 10-30 10-27 7-35 27-3 13-3 50-19 19-28	MINNESOTA
12/17 9/2 9/9 9/16 9/23 9/30 10/8 10/14 10/21 10/25 11/4	W L L W W W W W W W	27-20 24-17 10-30 10-27 7-35 27-3 13-3 50-19 19-28 45-22 23-10	MINNESOTA (54,599) 1979 (9-7) at L.A. Rams (63,925) at San Diego (52,413) at Seattle (64,761) at Kansas City (69,308) DENVER (54,599) MIAMI (54,600)* ATLANTA (54,446) at N.Y. Jets (60,372) SAN DIEGO (54,583)* SAN FRANCISCO (54,583)
9/2 9/9 9/16 9/23 9/30 10/8 10/14 10/21 10/25 11/4 11/11	W L L W W L W L L	27-20 24-17 10-30 10-27 7-35 27-3 13-3 50-19 19-28 45-22 23-10 17-31	MINNESOTA (54,599) 1979 (9-7) at L.A. Rams .(63,925) at San Diego .(52,413) at Seattle .(64,761) at Kansas City .(69,308) DENVER .(54,599) MIAMI .(54,600)* ATLANTA .(54,446) at N.Y. Jets .(60,372) SAN DIEGO .(54,583)* SAN FRANCISCO .(54,583) at Houston .(53,383)
12/17 9/2 9/9 9/16 9/23 9/30 10/8 10/14 10/21 10/25 11/4	W L L W W W W W W W	27-20 24-17 10-30 10-27 7-35 27-3 13-3 50-19 19-28 45-22 23-10	MINNESOTA (54,599) 1979 (9-7) at L.A. Rams (63,925) at San Diego (52,413) at Seattle (64,761) at Kansas City (69,308) DENVER (54,599) MIAMI (54,600)* ATLANTA (54,446) at N.Y. Jets (60,372) SAN DIEGO (54,583)* SAN FRANCISCO (54,583)
9/2 9/9 9/16 9/23 9/30 10/8 10/14 10/21 10/25 11/4 11/11 11/18	W L L W W L W L L	27-20 24-17 10-30 10-27 7-35 27-3 13-3 50-19 19-28 45-22 23-10 17-31 21-24	MINNESOTA (54,599) 1979 (9-7) at L.A. Rams (63,925) at San Diego (52,413) at Seattle (64,761) at Kansas City (69,308) DENVER (54,599) MIAMI (54,600)* ATLANTA (54,446) at N.Y. Jets (60,372) SAN DIEGO (54,583)* SAN FRANCISCO (54,583) ATLOUSTON (53,383) KANSAS CITY (54,583)
9/2 9/9 9/16 9/23 9/30 10/8 10/14 10/21 10/25 11/4 11/11 11/18 11/25	W L L W W L W W L L W	27-20 24-17 10-30 10-27 7-35 27-3 13-3 50-19 19-28 45-22 23-10 17-31 21-24 14-10	MINNESOTA (54,599) 1979 (9-7) at L.A. Rams (63,925) at San Diego (52,413) at Seattle (64,761) at Kansas City (69,308) DENVER. (54,599) MIAMI (54,600)* ATLANTA (54,400)* at N.Y. Jets (60,372) SAN DIEGO (54,583)* SAN FRANCISCO (54,583) at Houston (53,383) KANSAS CITY (54,583) at Denver (75,103)
9/2 9/9 9/16 9/23 9/30 10/8 10/14 10/21 10/25 11/4 11/11 11/18 11/25 12/3	W L L W W L L W W W L L W W W	27-20 24-17 10-30 10-27 7-35 27-3 13-3 50-19 19-28 45-22 23-10 17-31 21-24 14-10 42-35	MINNESOTA (54,599) 1979 (9-7) at L.A. Rams .(63,925) at San Diego .(52,413) at Seattle .(64,761) at Kansas City .(69,308) DENVER. .(54,599) MIAMI .(54,600)* ATLANTA .(54,446) at N.Y. Jets .(60,372) SAN FRANCISCO .(54,583)* SAN FRANCISCO .(54,583) at Houston .(53,383) KANSAS CITY .(54,583) at Denver .(75,103) at New Orleans .(71,323)*
9/2 9/9 9/16 9/23 9/30 10/8 10/14 10/21 10/25 11/4 11/11 11/18 11/25	W L L W W L W W L L W	27-20 24-17 10-30 10-27 7-35 27-3 13-3 50-19 19-28 45-22 23-10 17-31 21-24 14-10	MINNESOTA (54,599) 1979 (9-7) at L.A. Rams (63,925) at San Diego (52,413) at Seattle (64,761) at Kansas City (69,308) DENVER. (54,599) MIAMI (54,600)* ATLANTA (54,400)* at N.Y. Jets (60,372) SAN DIEGO (54,583)* SAN FRANCISCO (54,583) at Houston (53,383) KANSAS CITY (54,583) at Denver (75,103)
9/2 9/9 9/16 9/23 9/30 10/8 10/14 10/25 11/4 11/11 11/18 11/25 12/3 12/9	W L L W W L L W W W L L W W W W W W W W	27-20 24-17 10-30 10-27 7-35 27-3 13-3 50-19 19-28 45-22 23-10 17-31 21-24 14-10 42-35 19-14	MINNESOTA (54,599) 1979 (9-7) at L.A. Rams .(63,925) at San Diego .(52,413) at Seattle .(64,761) at Kansas City .(69,308) DENVER. .(54,599) MIAMI .(54,600)* ATLANTA .(54,446) at N.Y. Jets .(60,372) SAN FRANCISCO .(54,583)* SAN FRANCISCO .(54,583) at Houston .(53,383) KANSAS CITY .(54,583) at Denver .(75,103) at New Orleans .(71,323)* CLEVELAND .(54,583)
9/2 9/9 9/16 9/23 9/30 10/8 10/14 10/21 10/25 11/4 11/11 11/18 11/25 12/3	W L L W W L L W W W L L W W W	27-20 24-17 10-30 10-27 7-35 27-3 13-3 50-19 19-28 45-22 23-10 17-31 21-24 14-10 42-35	MINNESOTA (54,599) 1979 (9-7) at L.A. Rams .(63,925) at San Diego .(52,413) at Seattle .(64,761) at Kansas City .(69,308) DENVER. .(54,599) MIAMI .(54,600)* ATLANTA .(54,446) at N.Y. Jets .(60,372) SAN FRANCISCO .(54,583)* SAN FRANCISCO .(54,583) at Houston .(53,383) KANSAS CITY .(54,583) at Denver .(75,103) at New Orleans .(71,323)* CLEVELAND .(54,583) SEATTLE .(54,538)
9/2 9/9 9/16 9/23 9/30 10/8 10/14 10/25 11/4 11/11 11/18 11/25 12/3 12/9	W L L W W L L W W W L L W W W W W W W W	27-20 24-17 10-30 10-27 7-35 27-3 13-3 50-19 19-28 45-22 23-10 17-31 21-24 14-10 42-35 19-14	MINNESOTA (54,599) 1979 (9-7) at L.A. Rams .(63,925) at San Diego .(52,413) at Seattle .(64,761) at Kansas City .(69,308) DENVER. .(54,599) MIAMI .(54,600)* ATLANTA .(54,446) at N.Y. Jets .(60,372) SAN FRANCISCO .(54,583)* SAN FRANCISCO .(54,583) at Houston .(53,383) KANSAS CITY .(54,583) at Denver .(75,103) at New Orleans .(71,323)* CLEVELAND .(54,583)
9/2 9/9 9/16 9/23 9/30 10/8 10/14 10/25 11/4 11/11 11/18 11/25 12/3 12/9 12/16	W L L W W L L W W L L L W W L L L W W L L L W W W L L L W W W L L L W W W L L L W W W L L L W W W L L W W W L L W W W L L W W W L L W W W L L W W W L L W W W L L W W W L L W W W L L W W W L L W W W L L W W W L L W W W L L W W W L L W W W L L W W W L L W W W L L W W W W L L W W W W L L W W W W L L W W W W L L W W W W L W W W L W W W L W W W W L W W W W L W W W W L W W W W W W L W	27-20 24-17 10-30 10-27 7-35 27-3 13-3 50-19 19-28 45-22 23-10 17-31 21-24 14-10 42-35 19-14 24-29	MINNESOTA (54,599) 1979 (9-7) at L.A. Rams (63,925) at San Diego (52,413) at Seattle (64,761) at Kansas City (69,308) DENVER (54,599) MIAMI (54,600)* ATLANTA (54,446) at N.Y. Jets (60,372) SAN DIEGO (54,583)* SAN FRANCISCO (54,583) at Houston (53,383) KANSAS CITY (54,583) at Denver (75,103) at New Orleans (71,323)* CLEVELAND (54,583) SEATTLE (54,538)
9/2 9/9 9/16 9/23 9/30 10/8 10/14 10/21 10/25 11/4 11/11 11/18 11/25 12/3 12/9 12/16	W L L W W L W W L L W W W L L W W W L L W W W L L W W W L L W W W L L W W W L L W W W L L W W W L W W W L W W W L W W W W L W W W W L W	27-20 24-17 10-30 10-27 7-35 27-3 13-3 50-19 19-28 45-22 23-10 17-31 21-24 14-10 42-35 19-14 24-29	MINNESOTA (54,599) 1979 (9-7) at L.A. Rams .(63,925) at San Diego .(52,413) at Seattle .(64,761) at Kansas City .(69,308) DENVER .(54,599) MIAMI .(54,600)* ATLANTA .(54,446) at N.Y. Jets .(60,372) SAN DIEGO .(54,583)* SAN FRANCISCO .(54,583) at Houston .(53,383) KANSAS CITY .(54,583) at Denver .(75,103) at New Orleans .(71,323)* CLEVELAND .(54,583) SEATTLE .(54,538) 1980 (11-5) at Kansas City .(57,055)
9/2 9/9 9/16 9/23 9/30 10/8 10/14 10/25 11/4 11/11 11/18 11/25 12/3 12/9 12/16	W L L W W L L W W L L L W W L L L W W L L L W W W L L L W W W L L L W W W L L L W W W L L L W W W L L W W W L L W W W L L W W W L L W W W L L W W W L L W W W L L W W W L L W W W L L W W W L L W W W L L W W W L L W W W L L W W W L L W W W L L W W W L L W W W L L W W W W L L W W W W L L W W W W L L W W W W L L W W W W L W W W L W W W L W W W W L W W W W L W W W W L W W W W W W L W	27-20 24-17 10-30 10-27 7-35 27-3 13-3 50-19 19-28 45-22 23-10 17-31 21-24 14-10 42-35 19-14 24-29	MINNESOTA (54,599) 1979 (9-7) at L.A. Rams (63,925) at San Diego (52,413) at Seattle (64,761) at Kansas City (69,308) DENVER (54,599) MIAMI (54,600)* ATLANTA (54,446) at N.Y. Jets (60,372) SAN DIEGO (54,583)* SAN FRANCISCO (54,583) at Houston (53,383) KANSAS CITY (54,583) at Denver (75,103) at New Orleans (71,323)* CLEVELAND (54,583) SEATTLE (54,538)
9/2 9/9 9/16 9/23 9/30 10/8 10/14 10/25 11/4 11/11 11/18 11/25 12/3 12/9 12/16	W L L W W W L L W W W L L W W W L L W W W L L W W W L L W W W L L W W W L L W W W L L W W W L L W W W L L W W W L L W W W L L W W W L L W W W L L W W W L L W W W L L W W W L L W W W L L W W W L L W W W L L W W W L L W W W L L W W W W L L W W W W L L W W W W L L W W W W L L W W W W L L W W W W L W W W L W W W L W W W L W W W W L W W W L W W W L W W W L W W W L W W W W L W W W W L W W W W L W W W W W L W W W W W L W W W W W W L W W W W W W W W L W	27-20 24-17 10-30 10-27 7-35 27-3 13-3 50-19 19-28 45-22 23-10 17-31 21-24 14-10 42-35 19-14 24-29 27-14 24-30 (OT)	MINNESOTA (54,599) 1979 (9-7) at L.A. Rams (63,925) at San Diego (52,413) at Seattle (64,761) at Kansas City (69,308) (54,599) MIAMI (54,600)* ATLANTA (54,446) at N.Y. Jets (60,372) SAN DIEGO (54,583)* SAN FRANCISCO (54,583)* at Houston (53,383) KANSAS CITY (54,583) at Denver (75,103) at New Orleans (71,323)* CLEVELAND (54,583) SEATTLE (54,538) 1980 (11-5) at Kansas City (57,055) at San Diego (52,675)
9/2 9/9 9/16 9/23 9/30 10/8 10/14 10/25 11/4 11/11 11/18 11/25 12/3 12/9 12/16 9/7 9/14 9/21	W L L W W W L L W W W L L W W W L L W W W L L W W W L L W W W L L W W W L W W W L W W W L W W W L W W W W L W	27-20 24-17 10-30 10-27 7-35 27-3 13-3 50-19 19-28 45-22 23-10 17-31 21-24 14-10 42-35 19-14 24-29 27-14 24-30 (OT) 24-21	MINNESOTA (54,599) 1979 (9-7) at L.A. Rams .(63,925) at San Diego .(52,413) at Seattle .(64,761) at Kansas City .(69,308) DENVER. .(54,599) MIAMI. .(54,600)* ATLANTA .(54,446) at N.Y. Jets .(60,372) SAN FRANCISCO .(54,583)* SAN FRANCISCO .(54,583) at Houston .(53,383) KANSAS CITY .(54,583) at Denver .(75,103) at New Orleans .(71,323)* CLEVELAND .(54,583) SEATTLE .(54,538) 1980 (11-5) at Kansas City .(57,055) at San Diego .(52,675) WASHINGTON .(47,335)
9/2 9/9 9/16 9/23 9/30 10/8 10/14 10/25 11/4 11/11 11/18 11/25 12/3 12/9 12/16 9/7 9/14 9/21 9/28	W L L W W L L W W L L W W L L W W L L W W L L W W L L W W L L W W L L W W L W L W W L W L W W L W W L W W L W W L W W L W W L W W L W W L W W L W W L W W W L W W W L W W W L W W W L W W W L W W W L W W W L W W W L W W W L W W W L W W W L W W W L W W W L W W W W L W W W W L W	27-20 24-17 10-30 10-27 7-35 27-3 13-3 50-19 19-28 45-22 23-10 17-31 21-24 14-10 42-35 19-14 24-29 27-14 24-30 (OT) 24-21 7-24	MINNESOTA (54,599) 1979 (9-7) at L.A. Rams .(63,925) at San Diego .(52,413) at Seattle .(64,761) at Kansas City .(69,308) DENVER. .(54,599) MIAMI. .(54,600)* ATLANTA .(54,446) at N.Y. Jets .(60,372) SAN FRANCISCO .(54,583)* SAN FRANCISCO .(54,583) at Houston .(53,383) KANSAS CITY .(54,583) at Denver .(75,103) at New Orleans .(71,323)* CLEVELAND .(54,583) SEATTLE .(54,538) 1980 (11-5) at Kansas City .(57,055) at San Diego .(52,675) WASHINGTON .(47,335) at Buffalo .(80,020)
9/2 9/9 9/16 9/23 9/30 10/8 10/14 10/25 11/4 11/11 11/18 11/25 12/3 12/9 12/16 9/7 9/14 9/21	W L L W W W L L W W W L L W W W L L W W W L L W W W L L W W W L L W W W L W W W L W W W L W W W L W W W W L W	27-20 24-17 10-30 10-27 7-35 27-3 13-3 50-19 19-28 45-22 23-10 17-31 21-24 14-10 42-35 19-14 24-29 27-14 24-30 (OT) 24-21	MINNESOTA (54,599) 1979 (9-7) at L.A. Rams .(63,925) at San Diego .(52,413) at Seattle .(64,761) at Kansas City .(69,308) DENVER. .(54,599) MIAMI. .(54,600)* ATLANTA .(54,446) at N.Y. Jets .(60,372) SAN FRANCISCO .(54,583)* SAN FRANCISCO .(54,583) at Houston .(53,383) KANSAS CITY .(54,583) at Denver .(75,103) at New Orleans .(71,323)* CLEVELAND .(54,583) SEATTLE .(54,538) 1980 (11-5) at Kansas City .(57,055) at San Diego .(52,675) WASHINGTON .(47,335)
9/2 9/9 9/16 9/23 9/30 10/8 10/14 10/25 11/4 11/11 11/18 11/25 12/3 12/9 12/16 9/7 9/14 9/21 9/28 10/5	W L L W W W L W W L W W L L W W L L W W L L W W L L W W L L W L L W L L W L	27-20 24-17 10-30 10-27 7-35 27-3 13-3 50-19 19-28 45-22 23-10 17-31 21-24 14-10 42-35 19-14 24-29 27-14 24-29 27-14 24-30 (OT) 24-21 7-24 17-31	MINNESOTA (54,599) 1979 (9-7) at L.A. Rams .(63,925) at San Diego .(52,413) at Seattle .(64,761) at Kansas City .(69,308) DENVER .(54,599) MIAMI .(54,600)* ATLANTA .(54,446) at N.Y. Jets .(60,372) SAN FRANCISCO .(54,583)* SAN FRANCISCO .(54,583) at Houston .(53,383) KANSAS CITY .(54,583) at Denver .(75,103) at New Orleans .(71,323)* CLEVELAND .(54,583) SEATTLE .(54,538) 1980 (11-5) at Kansas City .(57,055) at San Diego .(52,675) WASHINGTON .(47,335) ANSAS CITY .(43,513)
9/2 9/9 9/16 9/23 9/30 10/8 10/14 10/21 10/25 11/4 11/11 11/18 11/25 12/3 12/9 12/16 9/7 9/14 9/21 9/28 10/5 10/12	W L L W W L W W L W W L W L W W L W W L W W L W W L W W L W W L W W L W W L W W L W W L W W L W W L W	27-20 24-17 10-30 10-27 7-35 27-3 13-3 50-19 19-28 45-22 23-10 17-31 21-24 14-10 42-35 19-14 24-29 27-14 24-30 (OT) 24-21 7-24 17-31 38-24	MINNESOTA (54,599) 1979 (9-7) at L.A. Rams (63,925) at San Diego .52,413) at Seattle (64,761) at Kansas City .69,308) DENVER .(54,599) MIAMI .(54,600)* ATLANTA .(54,446) at N.Y. Jets .(60,372) SAN DIEGO .(54,583)* SAN FRANCISCO .(54,583)* at Houston .(53,383) KANSAS CITY .(54,583) at Denver .(75,103) at New Orleans .(71,323)* CLEVELAND .(54,583) SEATTLE .(54,538) 1980 (11-5) at Kansas City .(57,055) at San Diego .(52,675) WASHINGTON .(47,335) at Buffalo .(80,020) KANSAS CITY .(43,513) SAN DIEGO .(49,009)
9/2 9/9 9/16 9/23 9/30 10/8 10/14 10/25 11/4 11/11 11/18 11/25 12/3 12/9 12/16 9/7 9/14 9/21 9/28 10/5	W L L W W W L W W L W W L L W W L L W W L L W W L L W W L L W L L W L L W L	27-20 24-17 10-30 10-27 7-35 27-3 13-3 50-19 19-28 45-22 23-10 17-31 21-24 14-10 42-35 19-14 24-29 27-14 24-29 27-14 24-30 (OT) 24-21 7-24 17-31	MINNESOTA (54,599) 1979 (9-7) at L.A. Rams .(63,925) at San Diego .(52,413) at Seattle .(64,761) at Kansas City .(69,308) DENVER .(54,599) MIAMI .(54,600)* ATLANTA .(54,446) at N.Y. Jets .(60,372) SAN FRANCISCO .(54,583)* SAN FRANCISCO .(54,583) at Houston .(53,383) KANSAS CITY .(54,583) at Denver .(75,103) at New Orleans .(71,323)* CLEVELAND .(54,583) SEATTLE .(54,538) 1980 (11-5) at Kansas City .(57,055) at San Diego .(52,675) WASHINGTON .(47,335) ANSAS CITY .(43,513)
9/2 9/9 9/16 9/23 9/30 10/8 10/14 10/25 11/4 11/11 11/18 11/25 12/3 12/9 12/16 9/7 9/14 9/21 9/28 10/5 10/12 10/20	W L L W W L W W L W W L W L W W L W W L W W L W W L W W L W W L W W L W W L W W L W W L W W L W W L W	27-20 24-17 10-30 10-27 7-35 27-3 13-3 50-19 19-28 45-22 23-10 17-31 21-24 14-10 42-35 19-14 24-29 27-14 24-30 (OT) 24-21 7-24 17-31 38-24 45-34	MINNESOTA (54,599) 1979 (9-7) at L.A. Rams . (63,925) at San Diego . (52,413) at Seattle . (64,761) at Kansas City . (69,308) DENVER. . (54,599) MIAMI. . (54,599) MIAMI. . (54,500)* ATLANTA . (54,446) at N. Y. Jets . (60,372) SAN DIEGO . (54,583)* SAN FRANCISCO . (54,583) AKANSAS CITY . (54,583) KANSAS CITY . (54,583) SEATTLE . (54,538) . 1980 (11-5) at Kansas City . (54,538) . 1980 (11-5) at San Diego . (52,675) WASHINGTON . (47,335) at Buifalo . (80,020) KANSAS CITY . (43,513) SAN DIEGO . (49,009) at Pittsburgh . (53,940)*
9/2 9/9 9/16 9/23 9/30 10/8 10/14 10/25 11/4 11/11 11/18 11/25 12/3 12/9 12/16 9/7 9/14 9/21 9/28 10/5 10/20 10/26	W L L W W W L L W W W L L W W W L L W W W W L L W W W W L L W	27-20 24-17 10-30 10-27 7-35 27-3 13-3 50-19 19-28 45-22 23-10 17-31 21-24 14-10 42-35 19-14 24-29 27-14 24-30 (OT) 24-21 7-24 17-31 38-24 45-34 33-14	MINNESOTA (54,599) 1979 (9-7) at L.A. Rams . (63,925) at San Diego . (52,413) at Seattle . (64,761) at Kansas City . (69,308) DENVER. . (54,599) MIAMI. . (54,599) MIAMI. . (54,600)* AT LANTA . (64,460)* AT LANTA . (60,372) SAN FRANCISCO . (54,583) SAN FRANCISCO . (54,583) AT HOUSTON . (54,583) KANSAS CITY . (54,583) SEATTLE . (54,538) 1980 (11-5) at Kansas City . (54,538) 1980 (11-5) at Kansas City . (54,538) 1980 (11-5) at San Diego . (52,675) WASHINGTON . (47,335) at Buffalo . (80,020) KANSAS CITY . (43,513) SAN DIEGO<
9/2 9/9 9/16 9/23 9/30 10/8 10/14 10/25 11/4 11/11 11/18 11/25 12/3 12/9 12/16 9/7 9/14 9/21 9/28 10/5 10/12 10/26 11/2	W L L W W W L L W W W L L W W W W W W W	27-20 24-17 10-30 10-27 7-35 27-3 13-3 50-19 19-28 45-22 23-10 17-31 21-24 14-10 42-35 19-14 24-29 27-14 24-30 (OT) 24-21 7-24 17-31 38-24 45-34 33-14 16-10	MINNESOTA (54,599) 1979 (9-7) at L.A. Rams .(63,925) at San Diego .(52,413) at Seattle .(64,761) at Kansas City .(69,308) DENVER. .(54,599) MIAMI. .(54,600)* ATLANTA .(54,446) at N.Y. Jets .(60,372) SAN DIEGO .(54,583)* SAN FRANCISCO .(54,583) at Houston .(53,383) KANSAS CITY .(54,583) at Denver .(75,103) at New Orleans .(71,323)* CLEVELAND .(54,583) SEATTLE .(54,538) 1980 (11-5) at Kansas City .(57,055) at San Diego .(52,675) WASHINGTON .(47,335) at Buffalo .(80,020) KANSAS CITY .(43,513) SAN DIEGO .(49,009) at Pittsburgh .(53,940)* SEATTLE .(51,141) MIAMI. .(48,473)
9/2 9/9 9/16 9/23 9/30 10/8 10/14 10/25 11/4 11/11 11/18 11/25 12/3 12/9 12/16 9/7 9/14 9/21 9/28 10/5 10/20 10/26	W L L W W W L L W W W L L W W W L L W W W W L L W W W W L L W	27-20 24-17 10-30 10-27 7-35 27-3 13-3 50-19 19-28 45-22 23-10 17-31 21-24 14-10 42-35 19-14 24-29 27-14 24-30 (OT) 24-21 7-24 17-31 38-24 45-34 33-14	MINNESOTA 1979 (9-7) at L.A. Rams .(63,925) at San Diego .(52,413) at Seattle .(64,761) at Kansas City .(69,308) DENVER .(54,599) MIAMI .(54,600)* ATLANTA .(54,446) at N.Y. Jets .(60,372) SAN DIEGO .(54,583)* SAN FRANCISCO .(54,583) at Houston .(53,383) KANSAS CITY .(54,583) at Denver .(75,103) at New Orleans .(71,323)* CLEVELAND .(54,583) SEATTLE .(54,538) 1980 (111-5) at Kansas City .(57,055) at San Diego .(52,675) WASHINGTON .(47,335) at Buffalo .(80,020) KANSAS CITY .(43,513) SAN DIEGO .(49,009) at Pittsburgh .(53,940)* SEATTLE .(51,141) MIAMI .(48,473) CINCINNATI .(46,070)
9/2 9/9 9/16 9/23 9/30 10/8 10/14 10/25 11/4 11/11 11/18 11/25 12/3 12/9 12/16 9/7 9/14 9/21 9/28 10/5 10/12 10/20 10/20 10/26 11/2 11/9	W L L W W W L W W L L W W W W W W W W W	27-20 24-17 10-30 10-27 7-35 27-3 13-3 50-19 19-28 45-22 23-10 17-31 21-24 14-10 42-35 19-14 24-29 27-14 24-30 (OT) 24-21 7-24 17-31 38-24 45-34 33-14 16-10 28-17	MINNESOTA 1979 (9-7) at L.A. Rams .(63,925) at San Diego .(52,413) at Seattle .(64,761) at Kansas City .(69,308) DENVER .(54,599) MIAMI .(54,600)* ATLANTA .(54,446) at N.Y. Jets .(60,372) SAN DIEGO .(54,583)* SAN FRANCISCO .(54,583) at Houston .(53,383) KANSAS CITY .(54,583) at Denver .(75,103) at New Orleans .(71,323)* CLEVELAND .(54,583) SEATTLE .(54,538) 1980 (111-5) at Kansas City .(57,055) at San Diego .(52,675) WASHINGTON .(47,335) at Buffalo .(80,020) KANSAS CITY .(43,513) SAN DIEGO .(49,009) at Pittsburgh .(53,940)* SEATTLE .(51,141) MIAMI .(48,473) CINCINNATI .(46,070)
9/2 9/9 9/16 9/23 9/30 10/8 10/14 10/21 10/25 11/4 11/11 11/18 11/25 12/3 12/9 12/16 9/7 9/14 9/21 9/28 10/5 10/20 10/26 11/2 11/9 11/17	W L L W W W L W W L L W W W W W W W W W	27-20 24-17 10-30 10-27 7-35 27-3 13-3 50-19 19-28 45-22 23-10 17-31 21-24 14-10 42-35 19-14 24-29 27-14 24-30 (OT) 24-21 7-24 17-31 38-24 45-34 33-14 16-10 28-17 19-17	MINNESOTA 1979 (9-7) at L.A. Rams .(63,925) at San Diego .(52,413) at Seattle .(64,761) at Kansas City .(69,308) DENVER. .(54,599) MIAMI. .(54,600)* ATLANTA .(54,446) at N.Y. Jets .(60,372) SAN DIEGO .(54,583)* SAN FRANCISCO .(54,583) at Houston .(53,383) KANSAS CITY .(54,583) at Denver .(75,103) at New Orleans .(71,323)* CLEVELAND .(54,583) SEATTLE .(54,538) 1980 (11-5) at Kansas City .(57,055) at San Diego .(52,675) WASHINGTON .(47,335) at Buffalo .(80,020) KANSAS CITY .(43,513) SAN DIEGO .(49,009) at Pittsburgh .(53,940)* SEATTLE .(51,141) MIAMI .(44,070) CINCINNATI .(46,070)
9/2 9/9 9/16 9/23 9/30 10/8 10/14 10/25 11/4 11/11 11/18 11/25 12/3 12/9 12/16 9/7 9/14 9/21 9/28 10/5 10/12 10/20 10/20 10/26 11/2 11/9	W L L W W W L W W L L W W W W W W W W W	27-20 24-17 10-30 10-27 7-35 27-3 13-3 50-19 19-28 45-22 23-10 17-31 21-24 14-10 42-35 19-14 24-29 27-14 24-30 (OT) 24-21 7-24 17-31 38-24 45-34 33-14 16-10 28-17	MINNESOTA 1979 (9-7) at L.A. Rams .(63,925) at San Diego .(52,413) at Seattle .(64,761) at Kansas City .(69,308) DENVER .(54,599) MIAMI .(54,600)* ATLANTA .(54,446) at N.Y. Jets .(60,372) SAN DIEGO .(54,583)* SAN FRANCISCO .(54,583) at Houston .(53,383) KANSAS CITY .(54,583) at Denver .(75,103) at New Orleans .(71,323)* CLEVELAND .(54,583) SEATTLE .(54,538) 1980 (111-5) at Kansas City .(57,055) at San Diego .(52,675) WASHINGTON .(47,335) at Buffalo .(80,020) KANSAS CITY .(43,513) SAN DIEGO .(49,009) at Pittsburgh .(53,940)* SEATTLE .(51,141) MIAMI .(48,473) CINCINNATI .(46,070)
9/2 9/9 9/16 9/23 9/30 10/8 10/14 10/21 10/25 11/4 11/11 11/18 11/25 12/3 12/9 12/16 9/7 9/14 9/21 9/28 10/5 10/20 10/26 11/2 11/9 11/17	W L L W W W L W W L L W W W W W W W W W	27-20 24-17 10-30 10-27 7-35 27-3 13-3 50-19 19-28 45-22 23-10 17-31 21-24 14-10 42-35 19-14 24-29 27-14 24-30 (OT) 24-21 7-24 17-31 38-24 45-34 33-14 16-10 28-17 19-17	MINNESOTA 1979 (9-7) at L.A. Rams .(63,925) at San Diego .(52,413) at Seattle .(64,761) at Kansas City .(69,308) DENVER. .(54,599) MIAMI. .(54,600)* ATLANTA .(54,446) at N.Y. Jets .(60,372) SAN DIEGO .(54,583)* SAN FRANCISCO .(54,583) at Houston .(53,383) KANSAS CITY .(54,583) at Denver .(75,103) at New Orleans .(71,323)* CLEVELAND .(54,583) SEATTLE .(54,538) 1980 (11-5) at Kansas City .(57,055) at San Diego .(52,675) WASHINGTON .(47,335) at Buffalo .(80,020) KANSAS CITY .(43,513) SAN DIEGO .(49,009) at Pittsburgh .(53,940)* SEATTLE .(51,141) MIAMI .(44,070) CINCINNATI .(46,070)

12/1	W	9-3	DENVER(54,563)
12/7	L	13-19	DALLAS
12/14	W	24-21	at Denver(75,103)
12/21	W	33-17	at N.Y. Giants
			POSTSEASON (4-0)
12/28	W	27-7	HOUSTON (AFC Wild Card Playoff)
1/4/81	W	14-12	at Cleveland (AFC Playoff)(79,473)
1/11/81	W	34-27	at San Diego (AFC Championship)
1/25/81	W	27-10	Philadelphia (SB XV at New Orleans)
			1981 (7-9)
			· ·
9/6	L	7-9	at Denver(75,123)
9/14	W	36-10	at Minnesota
9/20	W	20-10	SEATTLE(47.141)
9/27	L	0-16	at Detroit
10/4	L	0-17	DENVER(52,434)
10/11	L	0-27	at Kansas City
	w	18-16	
10/18			TAMPA BAY
10/25	L	17-28	KANSAS CITY
11/1	W	27-17	NEW ENGLAND
11/8	L	16-17	at Houston(53,465)
11/15	W	33-17	at Miami
11/22	L	21-55	SAN DIEGO
11/29	W	32-31	at Seattle
	W	30-27	
12/7			PITTSBURGH(54,555)*
12/13	L	6-23	CHICAGO
12/21	L	10-23	at San Diego
,	_		
			1982 (8-1)
9/12	W	23-17	at San Francisco
9/19	W	38-14	at Atlanta
11/22	W	28-24	SAN DIEGO (L.A. Coliseum)(55,060)*
11/28	L	17-31	at Cincinnati
12/5	W	28-23	SEATTLE
12/12	W	21-16	at Kansas City
12/18	W	37-31	L.A. RAMS(65,776)
12/26	W	27-10	DENVER
1/2/83	W	41-34	at San Diego
1/2/03	VV	41-34	,
			POSTSEASON (1-1)
1/8/83	W	27-10	CLEVELAND (AFC Playoff Round 1)(57,246)
1/15/83	Ë	14-17	
1/15/63	L	14-17	N.Y. JETS (AFC Playoff Round 2)
			1983 (12-4)
0/4	14/	00.10	· · ·
9/4	W	20-10	at Cincinnati(55,904)
9/4 9/11	W W	20-10 20-6	at Cincinnati
			at Cincinnati
9/11 9/19	W W	20-6 27-14	at Cincinnati
9/11 9/19 9/25	W W W	20-6 27-14 22-7	at Cincinnati
9/11 9/19 9/25 10/2	W W L	20-6 27-14 22-7 35-37	at Cincinnati. (55,904) HOUSTON (43,609) MIAMI. (60,696)* at Denver (75,103) at Washington (55,045)
9/11 9/19 9/25	W W W	20-6 27-14 22-7	at Cincinnati
9/11 9/19 9/25 10/2	W W L	20-6 27-14 22-7 35-37	at Cincinnati. (55,904) HOUSTON (43,609) MIAMI. (60,696)* at Denver (75,103) at Washington (55,045)
9/11 9/19 9/25 10/2 10/9 10/16	W W L W L	20-6 27-14 22-7 35-37 21-20 36-38	at Cincinnati. (55,904) HOUSTON (43,609) MIAMI (60,696)* at Denver (75,103) at Washington (55,045) KANSAS CITY (46,596) at Seattle (64,880)
9/11 9/19 9/25 10/2 10/9 10/16 10/23	W W L W L	20-6 27-14 22-7 35-37 21-20 36-38 40-38	at Cincinnati
9/11 9/19 9/25 10/2 10/9 10/16 10/23 10/30	W W L W L W	20-6 27-14 22-7 35-37 21-20 36-38 40-38 21-34	at Cincinnati
9/11 9/19 9/25 10/2 10/9 10/16 10/23	W W L W L	20-6 27-14 22-7 35-37 21-20 36-38 40-38	at Cincinnati
9/11 9/19 9/25 10/2 10/9 10/16 10/23 10/30	W W L W L W	20-6 27-14 22-7 35-37 21-20 36-38 40-38 21-34	at Cincinnati
9/11 9/19 9/25 10/2 10/9 10/16 10/23 10/30 11/6 11/13	W W L W L W L W	20-6 27-14 22-7 35-37 21-20 36-38 40-38 21-34 28-20 22-20	at Cincinnati
9/11 9/19 9/25 10/2 10/9 10/16 10/23 10/30 11/6 11/13 11/20	W W W L W L W W W	20-6 27-14 22-7 35-37 21-20 36-38 40-38 21-34 28-20 22-20 27-24	at Cincinnati
9/11 9/19 9/25 10/2 10/9 10/16 10/23 10/30 11/6 11/13 11/20 11/27	W W W L W L W W W	20-6 27-14 22-7 35-37 21-20 36-38 40-38 21-34 28-20 22-20 27-24 27-12	at Cincinnati
9/11 9/19 9/25 10/2 10/9 10/16 10/23 10/30 11/6 11/13 11/20	W W W L W L W W W	20-6 27-14 22-7 35-37 21-20 36-38 40-38 21-34 28-20 22-20 27-24	at Cincinnati
9/11 9/19 9/25 10/2 10/9 10/16 10/23 10/30 11/6 11/13 11/20 11/27 12/1	W W W L W L W W W	20-6 27-14 22-7 35-37 21-20 36-38 40-38 21-34 28-20 22-20 27-24 27-12	at Cincinnati
9/11 9/19 9/25 10/2 10/9 10/16 10/23 10/30 11/6 11/13 11/20 11/27 12/1 12/11	W W L W L W W W W W	20-6 27-14 22-7 35-37 21-20 36-38 40-38 21-34 28-20 22-20 27-24 27-12 42-10 24-34	at Cincinnati
9/11 9/19 9/25 10/2 10/9 10/16 10/23 10/30 11/6 11/13 11/20 11/27 12/1	W W L W L W W W W W	20-6 27-14 22-7 35-37 21-20 36-38 40-38 21-34 28-20 22-20 27-24 27-12 42-10	at Cincinnati
9/11 9/19 9/25 10/2 10/9 10/16 10/23 10/30 11/6 11/13 11/20 11/27 12/1 12/11	W W L W L W W W W W	20-6 27-14 22-7 35-37 21-20 36-38 40-38 21-34 28-20 22-20 27-24 27-12 42-10 24-34	at Cincinnati
9/11 9/19 9/25 10/2 10/9 10/16 10/23 10/30 11/6 11/13 11/20 11/27 12/1 12/11	W W L W L W W L W W W W W W W W W W W	20-6 27-14 22-7 35-37 21-20 36-38 40-38 21-34 28-20 22-20 27-24 27-12 42-10 24-34 30-14	at Cincinnati
9/11 9/19 9/25 10/2 10/9 10/16 10/23 10/30 11/6 11/13 11/20 11/27 12/1 12/11 12/18	W W W L W W W W W W W W W W W W W W W W	20-6 27-14 22-7 35-37 21-20 36-38 40-38 21-34 28-20 22-20 27-24 27-12 42-10 24-34 30-14	at Cincinnati
9/11 9/19 9/25 10/2 10/9 10/16 10/23 10/30 11/6 11/13 11/20 11/27 12/1 12/11 12/18	W W W L W W W W W W W W W W W W W W W W	20-6 27-14 22-7 35-37 21-20 36-38 40-38 21-34 28-20 22-20 27-24 27-12 42-10 24-34 30-14	at Cincinnati
9/11 9/19 9/25 10/2 10/9 10/16 10/23 10/30 11/6 11/13 11/20 11/27 12/1 12/11 12/18	W W W L W W W W W W W W W W W W W W W W	20-6 27-14 22-7 35-37 21-20 36-38 40-38 21-34 28-20 22-20 27-24 27-12 42-10 24-34 30-14	at Cincinnati
9/11 9/19 9/25 10/2 10/9 10/16 10/23 10/30 11/6 11/13 11/20 11/27 12/1 12/11 12/18	W W W L W W W W W W W W W W W W W W W W	20-6 27-14 22-7 35-37 21-20 36-38 40-38 21-34 28-20 22-20 27-24 27-12 42-10 24-34 30-14	at Cincinnati
9/11 9/19 9/25 10/2 10/9 10/16 10/23 10/30 11/6 11/13 11/20 11/27 12/1 12/11 12/18 1/1/84 1/8/84 1/22/84	W W W L W L W W W W W W W W W W W W W W	20-6 27-14 22-7 35-37 21-20 36-38 40-38 21-34 28-20 22-20 27-24 27-12 42-10 24-34 30-14 38-10 30-14 38-9	at Cincinnati
9/11 9/19 9/25 10/2 10/9 10/16 10/23 10/30 11/6 11/13 11/27 12/1 12/11 12/18 1/1/84 1/8/84 1/22/84	W W W L W W W W W W W W W W W W W W W W	20-6 27-14 22-7 35-37 21-20 36-38 40-38 21-34 28-20 22-20 27-24 27-12 42-10 24-34 30-14 38-10 30-14 38-9	at Cincinnati
9/11 9/19 9/25 10/2 10/9 10/16 10/23 10/30 11/6 11/13 11/20 11/27 12/1 12/11 12/18 1/1/84 1/8/84 1/22/84	W W W L W L W W W W W W W W W W W W W W	20-6 27-14 22-7 35-37 21-20 36-38 40-38 21-34 28-20 22-20 27-24 27-12 42-10 24-34 30-14 38-10 30-14 38-9	at Cincinnati
9/11 9/19 9/25 10/2 10/9 10/16 10/23 10/30 11/6 11/13 11/20 11/27 12/1 12/11 12/18 1/1/84 1/8/84 1/22/84	W W W L W W W W W W W W W W W W W W W W	20-6 27-14 22-7 35-37 21-20 36-38 40-38 21-34 28-20 22-20 27-24 27-12 42-10 24-34 30-14 38-10 30-14 38-9	at Cincinnati
9/11 9/19 9/25 10/2 10/9 10/16 10/23 10/30 11/6 11/13 11/20 11/27 12/11 12/11 12/18 1/1/84 1/8/84 1/22/84 9/2 9/9 9/16	W W W L W W W W W W W W W W W W W W W W	20-6 27-14 22-7 35-37 21-20 36-38 40-38 21-34 28-20 22-20 27-24 27-12 42-10 24-34 30-14 38-10 30-14 38-9	at Cincinnati
9/11 9/19 9/25 10/2 10/9 10/16 10/23 10/30 11/6 11/13 11/20 11/27 12/1 12/11 12/18 1/1/84 1/8/84 1/22/84	W W W L W W W W W W W W W W W W W W W W	20-6 27-14 22-7 35-37 21-20 36-38 40-38 21-34 28-20 22-20 27-24 27-12 42-10 24-34 30-14 38-10 30-14 38-9	at Cincinnati

9/30 10/7 10/14 10/21 10/28 11/4 11/12 11/18 11/25 12/2	L W W L L L W	13-16 28-14 23-20 44-37 19-22 (OT) 6-17 14-17 17-7 21-7 45-34	at Denver
12/10 12/16 12/22	W L L	24-3 7-13 7-13	at Detroit
12/22	L	7-13	1985 (12-4)
9/8 9/12 9/22 9/29 10/6 10/13 10/20 10/28 11/3 11/10 11/17 11/24 12/1	W L L W W W W L L L	31-0 20-36 10-34 35-20 19-10 23-13 21-20 34-21 3-33 34-40 (OT) 13-6 31-28 (OT) 34-24	N.Y. JETS (61,009) at Kansas City (74,359)* SAN FRANCISCO (92,487) at New England (60,793) KANSAS CITY (61,409) NEW ORLEANS (56,269) at Cleveland (79,833) SAN DIEGO (72,022)* at Seattle (64,924) at San Diego (60,142) CINCINNATI (59,012) DENVER (79,039) at Atlanta (44,712)
12/8 12/15 12/23	W W W	17-14 (OT) 13-3 16-6	at Denver
1/5/86	L	20-27	New England (AFC Playoff)
			1986 (8-8)
9/7 9/14 9/21 9/28 10/5 10/12 10/19 10/26 11/2 11/9 11/16 11/20 11/30 12/8 12/14 12/21	L L W W W W L W W L L L L	36-38 6-10 9-14 17-13 24-17 14-10 30-28 28-17 10-21 17-13 27-14 37-31 (OT) 27-33 (OT) 0-37 17-20 24-30	at Denver (75,898) at Washington (55,622) N.Y. GIANTS (73,318) SAN DIEGO (67,147) at Kansas City (78,671) SEATTLE (73,055) at Miami (75,284) at Houston (46,459) DENVER (92,496) at Dallas (63,147) CLEVELAND (70,030) at San Diego (60,692)* PHILADELPHIA (60,117) at Seattle (64,944)* KANSAS CITY (68,771) INDIANAPOLIS (55,147)
9/13	W	20-0	at Green Bay(56,999)
9/13 9/20 10/4 10/12 10/18 10/25 11//1 11/8 11/15 11/22 11/30 12/6 12/13 12/20 12/27	W W L L L W W L L L	20-0 27-7 35-17 14-30 17-23 13-35 23-26 20-31 14-16 17-23 37-14 34-21 10-16 17-24 3-6	DETROIT (52,105) KANSAS CITY (26,645) at Denver (63,452)* SAN DIEGO (34,807) SEATTLE (59,010) at Weinesota (63,208) at San Diego (61,970) DENVER (68,116) at Seattle (64,640)* BUFFALO (52,100) at Kansas City (70,219) CLEVELAND (51,019) CHICAGO (86,011) *Night game

1988 (7-9)

9/4 9/11 9/18 9/26 10/2 10/9 10/16 10/23 10/30 11/6	W L L W L W L	24-13 35-38 17-22 30-27 (OT) 21-45 14-24 27-17 6-20 17-10 13-3	SAN DIEGO (45,171) at Houston (47,305) L.A. RAMS (86,027) at Denver (76,180)* CINCINNATI (45,584) MIAMI (55,178) at Kansas City (78,516) at New Orleans (69,134) KANSAS CITY (44,032) at San Diego (60,786)*
11/13 11/20 11/28 12/4 12/11 12/18	W L L W L	9-3 6-12 27-35 21-20 21-37 37-43	at San Francisco
9/10 9/17 9/24 10/1 10/9 10/15 10/22 10/29 11/5 11/12 11/19 11/26 12/3 12/10 12/17	W L W W L W W L L L L L L L L L L L L L	40-14 19-24 21-31 20-24 14-7 20-14 7-10 37-24 28-7 12-14 7-23 24-21 16-13 (OT) 16-14 17-23 17-34	SAN DIEGO (43,086) at Kansas City (77,649) at Denver (76,055) SEATTLE (48,002) at N.Y. Jets (76,891)* KANSAS CITY (44,131) at Philadelphia (66,883) WASHINGTON (56,763) CINCINNATI (54,241) at San Diego (62,257)* at Houston (61,824) NEW ENGLAND (41,349) DENVER (90,016) PHOENIX (46,053) at Seattle (64,632)* at N.Y. Giants (77,073) 1990 (12-4)
9/9 9/16 9/23 9/30 10/7 10/14 10/21 11/4 11/11 11/19 11/25 12/2 12/10 12/16 12/22 12/30	W W W L L W W W W W W W W W W W W W W W	14-9 17-13 20-3 24-10 24-38 24-17 24-9 7-9 16-29 13-10 24-27 23-20 38-31 24-7 28-24 17-12	DENVER. (55,684) at Seattle (64,531) PITTSBURGH (51,063) CHICAGO (81,237) at Buffalo (80,332)* SEATTLE (51,101) at San Diego (62,565) at Kansas City (77,937) GREEN BAY (52,638) at Miami (72,393)* KANSAS CITY (65,303) at Denver (76,109) at Detroit (80,066)* CINCINNATI (55,110) at Minnesota (63,314) SAN DIEGO (64,445) POSTSEASON (1-1)
1/13/91 1/20/91	W L	20-10 3-51	CINCINNATI (AFC Playoff) (92,488) at Buffalo (AFC Championship) (80,632)
9/1 9/8 9/15 9/22 9/29 10/6 10/13 10/20 10/28 11/10 11/17	L W W L W L W W W	17-47 16-13 16-0 17-21 12-6 13-21 23-20 (OT) 20-17 21-24 17-16 31-7	1991 (9-7) at Houston (62,425) DENVER. (50,812) INDIANAPOLIS (42,008) at Atlanta (59,241) SAN FRANCISCO (92,488) SAN DIEGO (46,029) at Seattle (64,605)* L.A. RAMS (86,203) at Kansas City (77,870)* at Denver (76,087) SEATTLE (50,302)

11/24	W	38-14	at Cincinnati(60,046)
12/1	W	9-7	at San Diego
12/8	L	27-30 (OT)	BUFFALO(86,746)
12/16	Ē	0-27	at New Orleans
12/10	Ĺ	21-27	KANSAS CITY
12/22	L	21-21	
			POSTSEASON (0-1)
12/28	L	6-10	at Kansas City (AFC Wild Card Playoff)
			1992 (7-9)
0/0		10.17	
9/6	L	13-17	at Denver
9/13	L	21-24 (OT)	at Cincinnati(58,445)
9/20	L	16-28	CLEVELAND
9/28	L	7-27	at Kansas City
10/4	W	13-10	N.Y. GIANTS
10/11	W	20-3	BUFFALO(53,017)
10/18	W	19-0	at Seattle
10/25	L	13-28	DALLAS
11/8	L	10-31	at Philadelphia(66,726)
11/15	W	20-3	SEATTLE
11/22	W	24-0	DENVER(50,129)
11/29	Ë	3-27	at San Diego
12/6	W	28-7	KANSAS CITY
12/14	Ľ	7-20	at Miami
12/20	L	14-36	SAN DIEGO
12/26	W	21-20	at Washington
			1993 (10-6)
9/5	W	24-7	MINNESOTA
9/12	W	17-13	at Seattle(65,639)*
9/19	Ë	16-19	CLEVELAND
10/3	Ĺ	9-24	at Kansas City
10/3	W	24-20	
-, -			N.Y. JETS
10/18	W	23-20	at Denver
10/31	L	23-30	SAN DIEGO
11/7	W	16-14	at Chicago
11/14	L	20-31	KANSAS CITY
11/21	W	12-7	at San Diego
11/28	L	10-16	at Cincinnati(59,305)
12/5	W	25-24	at Buffalo
12/12	W	27-23	SEATTLE
12/19	W	27-20	TAMPA BAY
12/26	L	0-28	at Green Bay
1/2/94	W	33-30 (OT)	DENVER
1/2/01	••	00 00 (01)	
1/0/04	14/	10.01	POSTSEASON (1-1)
1/9/94	W	42-24	DENVER (AFC Wild Card Playoff)(67,800)
1/15/94	L	23-29	at Buffalo (AFC Playoff)
			1994 (9-7)
9/5	L	14-44	at San Francisco
9/11	Ĺ	9-38	SEATTLE
9/18	W	48-16	at Denver
	L	24-26	· , ,
9/25	W	21-17	SAN DIEGO
10/9			
10/16	L	17-20 (OT)	at Miami
10/23	W	30-17	ATLANTA
10/30	W	17-14	HOUSTON(43,221)
11/6	L	3-13	at Kansas City
11/13	W	20-17	at L.A. Rams
11/20	W	24-19	New Orleans
11/27	L	3-21	PITTSBURGH
12/5	W	24-17	at San Diego
12/11	W	23-13	DENVER
12/18	W	17-16	at Seattle
12/24	Ë	9-19	KANSAS CITY
· -/ -	-	3 10	
			1995 (8-8)***
9/3	W	17-7	SAN DIEGO
9/10	W	20-8	at Washington
			*Night game
			***First season of Raiders return to Oakland

9/17 9/24 10/1 10/8 10/16 10/22 11/5 11/12 11/19 11/27 12/3 12/10 12/17 12/24	L W W U W W L L L	17-23 (OT) 48-17 47-10 34-14 0-27 30-17 20-17 17-13 21-34 6-12 23-29 10-29 10-44 28-31	at Kansas City (79,359) PHILADELPHIA (50,101) at N.Y. Jets (77,716)* SEATTLE (50,732) at Denver (75,964)* INDIANAPOLIS (54,444) at Cincinnati (59,864) at N.Y. Giants (78,005) DALLAS (54,444) at San Diego (63,177)* KANSAS CITY (54,444) PITTSBURGH (54,444) at Seattle (66,127)* DENVER (55,4444)
0/1		14.10	1996 (7-9)
9/1	L	14-19	at Baltimore
9/8 9/15	L W	3-19 17-3	at Kansas City
9/22	L	34-40	SAN DIEGO
9/29	Ĺ	17-19	at Chicago
10/6	W	34-13	at N.Y. Jets(77,716)
10/13	W	37-21	DETROIT
10/21	W	23-14	at San Diego
11/4	L	21-22	DENVER(61,656)*
11/10 11/17	L L	17-20 (OT)	at Tampa Bay
11/17	W	13-16 (OT) 27-21	at Seattle
12/1	W	17-7	MIAMI
12/9	W	26-7	KANSAS CITY
12/15	L	19-24	at Denver
12/22	L	21-28	SEATTLE
			1997 (4-12)
8/31	L	21-24 (OT)	at Tennessee
9/8	L	27-28	KANSAS CITY(61,523)*
9/14	W	36-31	at Atlanta
9/21 9/28	L W	22-23 35-17	at N.Y. Jets
10/5	L	10-25	SAN DIEGO(43,648)
10/19	W	28-25	DENVER
10/26	Ĺ	34-45	at Seattle
11/2	L	14-38	at Carolina
11/9	L	10-13	NEW ORLEANS(40,091)
11/16	W	38-13	at San Diego
11/24 11/30	L L	3-31 16-34	at Denver
12/7	Ĺ	0-30	at Kansas City
12/14	Ē	21-22	SEATTLE
12/21	L	9-20	JACKSONVILLE(40,032)
			1998 (8-8)
9/6	L	8-28	at Kansas City
9/13	W	20-17	N.Y. GIANTS(40,545)
9/20	L	17-34	DENVER(56,578)
9/27	W	13-12	at Dallas
10/4	W	23-20	at Arizona(53,240)
10/11 10/25	W W	7-6 27-10	SAN DIEGO
11/1	W	31-18	at Seattle
11/8	Ĺ	10-13	at Baltimore
11/15	W	20-17	SEATTLE
11/22	L	14-40	at Denver
11/29	L	19-29	WASHINGTON
12/6	L	17-27	MIAMI(61,254)
12/13	L	21-44	at Buffalo
12/20 12/26	W L	17-10 24-31	at San Diego
12/20	L	24-01	(32,079)

1999 (8-8)

			1999 (8-8)
9/12	L	24-28	at Green Bay
9/19	W	22-17	at Minnesota
9/26	W	24-17	CHICAGO
10/3	L	21-22	at Seattle
10/10	L	13-16	DENVER(55,704)
	w	20-14	
10/17			at Buffalo
10/24	W	24-23	N.Y. JETS
10/31	L	9-16	MIAMI(61,556)
11/14	W	28-9	SAN DIEGO
11/22	L	21-27 (OT)	at Denver
11/28	L	34-37	KANSAS CITY
12/5	W	30-21	SEATTLE
12/9	Ë	14-21	at Tennessee
12/19	W	45-0	TAMPA BAY
12/26	L	20-23	at San Diego
1/2	W	41-38 (OT)	at Kansas City
1/2	**	41-30 (O1)	,
			2000 (12-4)
9/3	W	9-6	SAN DIEGO(56,373)
9/10	W	38-31	at Indianapolis
9/17	L	24-33	DENVER(62,078)
9/24	W	36-10	CLEVELAND
10/8	W	34-28 (OT)	at San Francisco
10/15	W	20-17	at Kansas City
10/22	W	31-3	SEATTLE
10/29	W	15-13	at San Diego
			3 , ,
11/5	W	49-31	KANSAS CITY
11/13	L	24-27	at Denver
11/19	W	31-22	at New Orleans
11/26	W	41-14	ATLANTA
12/3	L	20-21	at Pittsburgh
12/10	W	31-7	N.Y. JETS
12/16	L	24-27	at Seattle
12/24	W	52-9	CAROLINA(60,637)
			POSTSEASON (1-1)
4/0/04	147	07.0	POSTSEASON (1-1)
1/6/01	W	27-0	MIAMI (AFC Divisional Playoff)
1/6/01 1/14/01	W L	27-0 3-16	
			MIAMI (AFC Divisional Playoff)
1/14/01	L	3-16	MIAMI (AFC Divisional Playoff)
			MIAMI (AFC Divisional Playoff)
1/14/01 9/9	L W	3-16 27-24	MIAMI (AFC Divisional Playoff)
1/14/01 9/9 9/23	L W L	3-16 27-24 15-18	MIAMI (AFC Divisional Playoff) (61,998) BALTIMORE (AFC Championship) (62,748) 2001 (10-6) at Kansas City (78,844) at Miami (73,404)
1/14/01 9/9 9/23 9/30	W L W	3-16 27-24 15-18 38-14	MIAMI (AFC Divisional Playoff) (61,998) BALTIMORE (AFC Championship) (62,748) 2001 (10-6) at Kansas City (78,844) at Miami (73,404) SEATTLE (54,629)
1/14/01 9/9 9/23 9/30 10/7	L W L	3-16 27-24 15-18	MIAMI (AFC Divisional Playoff). (61,998) BALTIMORE (AFC Championship) (62,748) 2001 (10-6) at Kansas City (73,404) SEATTLE (54,629) DALLAS (61,535)
1/14/01 9/9 9/23 9/30	W L W	3-16 27-24 15-18 38-14	MIAMI (AFC Divisional Playoff) (61,998) BALTIMORE (AFC Championship) (62,748) 2001 (10-6) at Kansas City (78,844) at Miami (73,404) SEATTLE (54,629)
9/9 9/23 9/30 10/7 10/14	W L W W	3-16 27-24 15-18 38-14 28-21 23-18	MIAMI (AFC Divisional Playoff) (61,998) BALTIMORE (AFC Championship) (62,748) 2001 (10-6) at Kansas City (78,844) at Miami (73,404) SEATTLE (54,629) DALLAS (61,535) at Indianapolis (56,972)*
9/9 9/23 9/30 10/7 10/14 10/28	W L W W W	3-16 27-24 15-18 38-14 28-21 23-18 20-10	MIAMI (AFC Divisional Playoff) (61,998) BALTIMORE (AFC Championship) (62,748) 2001 (10-6) at Kansas City (78,844) at Miami (73,404) SEATTLE (54,629) DALLAS (61,535) at Indianapolis (56,972)* at Philadelphia (65,342)
1/14/01 9/9 9/23 9/30 10/7 10/14 10/28 11/5	W L W W W	3-16 27-24 15-18 38-14 28-21 23-18 20-10 38-28	MIAMI (AFC Divisional Playoff) (61,998) BALTIMORE (AFC Championship) (62,748) 2001 (10-6) at Kansas City (78,844) at Miami (73,404) SEATTLE (54,629) DALLAS (61,535) at Indianapolis (56,972)* at Philadelphia (65,342) DENVER. (62,637)*
9/9 9/23 9/30 10/7 10/14 10/28	W L W W W W	3-16 27-24 15-18 38-14 28-21 23-18 20-10 38-28 27-34	MIAMI (AFC Divisional Playoff) (61,998) BALTIMORE (AFC Championship) (62,748) 2001 (10-6) at Kansas City (78,844) at Miami (73,404) SEATTLE (54,629) DALLAS (61,535) at Indianapolis (56,972)* at Philadelphia (65,342) DENVER (62,637)* at Seattle (67,231)*
1/14/01 9/9 9/23 9/30 10/7 10/14 10/28 11/5 11/11	W L W W W	3-16 27-24 15-18 38-14 28-21 23-18 20-10 38-28 27-34	MIAMI (AFC Divisional Playoff) (61,998) BALTIMORE (AFC Championship) (62,748) 2001 (10-6) at Kansas City (78,844) at Miami (73,404) SEATTLE (54,629) DALLAS (61,535) at Indianapolis (56,972)* at Philadelphia (65,342) DENVER (62,637)* at Seattle (67,231)*
9/9 9/23 9/30 10/7 10/14 10/28 11/5 11/11 11/18	L W L W W W W L	3-16 27-24 15-18 38-14 28-21 23-18 20-10 38-28 27-34 34-24	MIAMI (AFC Divisional Playoff) (61,998) BALTIMORE (AFC Championship) (62,748) 2001 (10-6) at Kansas City (73,404) SEATTLE (54,629) DALLAS (61,535) at Indianapolis (56,972)* at Philadelphia (65,342) DENVER. (62,637)* at Seattle (67,231)* SAN DIEGO (61,960)
9/9 9/23 9/30 10/7 10/14 10/28 11/5 11/11 11/18 11/25	L W L W W W L W W W W	3-16 27-24 15-18 38-14 28-21 23-18 20-10 38-28 27-34 34-24 28-10	MIAMI (AFC Divisional Playoff) (61,998) BALTIMORE (AFC Championship) (62,748) 2001 (10-6) at Kansas City (73,404) at Miami (73,404) SEATTLE (54,629) DALLAS (61,535) at Indianapolis (56,972)* at Philadelphia (65,342) DENVER (62,637)* at Seattle (67,231)* SAN DIEGO (61,960) at N.Y. Giants (78,756)
9/9 9/23 9/30 10/7 10/14 10/28 11/5 11/11 11/18 11/25 12/2	L W L W W W W W L L W	3-16 27-24 15-18 38-14 28-21 23-18 20-10 38-28 27-34 34-24 28-10 31-34 (OT)	MIAMI (AFC Divisional Playoff) (61,998) BALTIMORE (AFC Championship) (62,748) 2001 (10-6) at Kansas City (73,404) SEATTLE (54,629) DALLAS (61,535) at Indianapolis (56,972)* at Philadelphia (65,342) DENVER (62,637)* at Seattle (67,231)* SAN DIEGO (61,960) at N.Y. Giants (78,756) ARIZONA (46,601)
9/9 9/23 9/30 10/7 10/14 10/28 11/5 11/11 11/18 11/25	L W L W W W L W W W W	3-16 27-24 15-18 38-14 28-21 23-18 20-10 38-28 27-34 34-24 28-10	MIAMI (AFC Divisional Playoff) (61,998) BALTIMORE (AFC Championship) (62,748) 2001 (10-6) at Kansas City (73,404) at Miami (73,404) SEATTLE (54,629) DALLAS (61,535) at Indianapolis (56,972)* at Philadelphia (65,342) DENVER (62,637)* at Seattle (67,231)* SAN DIEGO (61,960) at N.Y. Giants (78,756)
9/9 9/23 9/30 10/7 10/14 10/28 11/5 11/11 11/18 11/25 12/2 12/9	W L W W W W L W W L W	3-16 27-24 15-18 38-14 28-21 23-18 20-10 38-28 27-34 34-24 28-10 31-34 (OT) 28-26	MIAMI (AFC Divisional Playoff) (61,998) BALTIMORE (AFC Championship) (62,748) 2001 (10-6) at Kansas City (78,844) at Miami (73,404) SEATTLE (54,629) DALLAS (61,535) at Indianapolis (56,972)* at Philadelphia (65,342) DENVER (62,637)* at Seattle (67,231)* SAN DIEGO (61,960) at N.Y. Giants (78,756) ARIZONA (46,601) KANSAS CITY (60,784)
9/9 9/23 9/30 10/7 10/14 10/28 11/5 11/11 11/18 11/25 12/2 12/9 12/15	L W L W W W W W L W W W W W	3-16 27-24 15-18 38-14 28-21 23-18 20-10 38-28 27-34 34-24 28-10 31-34 (OT) 28-26 13-6	MIAMI (AFC Divisional Playoff) (61,998) BALTIMORE (AFC Championship) (62,748) 2001 (10-6) at Kansas City (73,404) SEATTLE (54,629) DALLAS (61,535) at Indianapolis (56,972)* at Philadelphia (65,342) DENVER (62,637)* at Seattle (67,231)* SAN DIEGO (61,960) at N.Y. Giants (78,756) ARIZONA (46,601) KANSAS CITY (60,784) at San Diego (67,349)*
9/9 9/23 9/30 10/7 10/14 10/28 11/5 11/11 11/18 11/25 12/2 12/9 12/15 12/22	L W L W W W L W W L W L L W L W L W W L	3-16 27-24 15-18 38-14 28-21 23-18 20-10 38-28 27-34 34-24 28-10 31-34 (OT) 28-26 13-6 10-13	MIAMI (AFC Divisional Playoff) (61,998) BALTIMORE (AFC Championship) (62,748) 2001 (10-6) at Kansas City (73,404) SEATTLE (54,629) DALLAS (61,535) at Indianapolis (56,972)* at Philadelphia (65,342) DENVER (62,637)* at Seattle (67,231)* SAN DIEGO (61,960) at N.Y. Giants (78,756) ARIZONA (46,601) KANSAS CITY (60,784)* TENNESSEE (61,934)*
9/9 9/23 9/30 10/7 10/14 10/28 11/5 11/11 11/18 11/25 12/2 12/9 12/15	L W L W W W W W L W W W W W	3-16 27-24 15-18 38-14 28-21 23-18 20-10 38-28 27-34 34-24 28-10 31-34 (OT) 28-26 13-6	MIAMI (AFC Divisional Playoff) (61,998) BALTIMORE (AFC Championship) (62,748) 2001 (10-6) at Kansas City (73,404) SEATTLE (54,629) DALLAS (61,535) at Indianapolis (56,972)* at Philadelphia (65,342) DENVER (62,637)* at Seattle (67,231)* SAN DIEGO (61,960) at N.Y. Giants (78,756) ARIZONA (46,601) KANSAS CITY (60,784) at San Diego (67,349)*
9/9 9/23 9/30 10/7 10/14 10/28 11/5 11/11 11/18 11/25 12/2 12/9 12/15 12/22 12/30	L W L W W W L W W L W L L W L W L W W L	3-16 27-24 15-18 38-14 28-21 23-18 20-10 38-28 27-34 34-24 28-10 31-34 (OT) 28-26 13-6 10-13	MIAMI (AFC Divisional Playoff) (61,998) BALTIMORE (AFC Championship) (62,748) 2001 (10-6) at Kansas City (73,404) SEATTLE (54,629) DALLAS (61,535) at Indianapolis (56,972)* at Philadelphia (65,342) DENVER (62,637)* at Seattle (67,231)* SAN DIEGO (61,960) at N.Y. Giants (78,756) ARIZONA (46,601) KANSAS CITY (60,784)* TENNESSEE (61,934)*
9/9 9/23 9/30 10/7 10/14 10/28 11/5 11/11 11/18 11/25 12/2 12/9 12/15 12/22	L W L W W W W L W L L L	3-16 27-24 15-18 38-14 28-21 23-18 20-10 38-28 27-34 34-24 28-10 31-34 (OT) 28-26 13-6 10-13 17-23	MIAMI (AFC Divisional Playoff) (61,998) BALTIMORE (AFC Championship) (62,748) 2001 (10-6) at Kansas City (73,404) SEATTLE (54,629) DALLAS (61,535) at Indianapolis (56,972)* at Philadelphia (65,342) DENVER (62,637)* at Seattle (67,231)* SAN DIEGO (61,960) at N.Y. Giants (78,756) ARIZONA (46,601) KANSAS CITY (60,784) at San Diego (67,349)* TENNESSEE (61,934)* TENNESSEE (61,934)* at Denver (75,582) N.Y. JETS (62,011)
9/9 9/23 9/30 10/7 10/14 10/28 11/5 11/11 11/18 11/25 12/2 12/9 12/15 12/22 12/30 1/6/02	L W L W W W L W L L L L	3-16 27-24 15-18 38-14 28-21 23-18 20-10 38-28 27-34 34-24 28-10 31-34 (OT) 28-26 13- 6 10-13 17-23 22-24	MIAMI (AFC Divisional Playoff) (61,998) BALTIMORE (AFC Championship) (62,748) 2001 (10-6) at Kansas City (73,404) SEATTLE (54,629) DALLAS (61,535) at Indianapolis (56,972)* at Philadelphia (65,342) DENVER (62,637)* at Seattle (67,231)* SAN DIEGO (61,960) at N.Y. Giants (78,756) ARIZONA (46,601) KANSAS CITY (60,784) at San Diego (67,349)* TENNESSEE (61,934)* TENNESSEE (61,934)* at Denver (75,582) N.Y. JETS (62,011)
9/9 9/23 9/30 10/7 10/14 10/28 11/5 11/11 11/18 11/25 12/2 12/9 12/15 12/22 12/30	L W L W W W W L W L L L	3-16 27-24 15-18 38-14 28-21 23-18 20-10 38-28 27-34 34-24 28-10 31-34 (OT) 28-26 13-6 10-13 17-23	MIAMI (AFC Divisional Playoff) (61,998) BALTIMORE (AFC Championship) (62,748) 2001 (10-6) at Kansas City (73,404) SEATTLE (54,629) DALLAS (61,535) at Indianapolis (56,972)* at Philadelphia (65,342) DENVER (62,637)* at Seattle (67,231)* SAN DIEGO (61,960) at N.Y. Giants (78,756) ARIZONA (46,601) KANSAS CITY (60,784) at San Diego (67,349)* TENNESSEE (61,934)* at Denver (75,582) N.Y. JETS (62,011) POSTSEASON (1-1) N.Y. JETS (AFC Wild Card Playoff) (61,503)
9/9 9/23 9/30 10/7 10/14 10/28 11/5 11/11 11/18 11/25 12/2 12/9 12/15 12/22 12/30 1/6/02	L W L W W W L W L L L L	3-16 27-24 15-18 38-14 28-21 23-18 20-10 38-28 27-34 34-24 28-10 31-34 (OT) 28-26 13-6 10-13 17-23 22-24	MIAMI (AFC Divisional Playoff) (61,998) BALTIMORE (AFC Championship) (62,748) 2001 (10-6) at Kansas City (73,404) SEATTLE (54,629) DALLAS (61,535) at Indianapolis (56,972)* at Philadelphia (65,342) DENVER (62,637)* at Seattle (67,231)* SAN DIEGO (61,960) at N.Y. Giants (78,756) ARIZONA (46,601) KANSAS CITY (60,784) at San Diego (67,349)* TENNESSEE (61,934)* at Denver (75,582) N.Y. JETS (62,011) POSTSEASON (1-1) N.Y. JETS (AFC Wild Card Playoff) (61,503)
9/9 9/23 9/30 10/7 10/14 10/28 11/5 11/11 11/18 11/25 12/2 12/9 12/15 12/22 12/30 1/6/02	L W L W W W W L W L W W W L W W W W W W	3-16 27-24 15-18 38-14 28-21 23-18 20-10 38-28 27-34 34-24 28-10 31-34 (OT) 28-26 13- 6 10-13 17-23 22-24	MIAMI (AFC Divisional Playoff) (61,998) BALTIMORE (AFC Championship) (62,748) 2001 (10-6) at Kansas City (73,404) SEATTLE (54,629) DALLAS (61,535) at Indianapolis (55,972)* at Philadelphia (65,342) DENVER (62,637)* at Seattle (67,231)* SAN DIEGO (61,960) at N.Y. Giants (78,756) ARIZONA (46,601) KANSAS CITY (60,784) at San Diego (67,349)* TENNESSEE (61,934)* at Denver (75,582) N.Y. JETS (62,011) POSTSEASON (1-1) N.Y. JETS (AFC Wild Card Playoff) (61,503) at New England (AFC Divisional Playoff) (60,292)*
9/9 9/23 9/30 10/7 10/14 10/28 11/5 11/11 11/18 11/25 12/2 12/9 12/15 12/22 12/30 1/6/02	L W L W W W W L W L W W W L W W W W W W	3-16 27-24 15-18 38-14 28-21 23-18 20-10 38-28 27-34 34-24 28-10 31-34 (OT) 28-26 13-6 10-13 17-23 22-24	MIAMI (AFC Divisional Playoff) (61,998) BALTIMORE (AFC Championship) (62,748) 2001 (10-6) at Kansas City (73,404) SEATTLE (54,629) DALLAS (61,535) at Indianapolis (55,972)* at Philadelphia (65,342) DENVER (62,637)* at Seattle (67,231)* SAN DIEGO (61,960) at N.Y. Giants (78,756) ARIZONA (46,601) KANSAS CITY (60,784) at San Diego (67,349)* TENNESSEE (61,934)* at Denver (75,582) N.Y. JETS (62,011) POSTSEASON (1-1) N.Y. JETS (AFC Wild Card Playoff) (61,503) at New England (AFC Divisional Playoff) (60,292)*
9/9 9/23 9/30 10/7 10/14 10/28 11/5 11/11 11/18 11/25 12/2 12/9 12/15 12/22 12/30 1/6/02	L W L W W W W L W L W W W L W W W W W W	3-16 27-24 15-18 38-14 28-21 23-18 20-10 38-28 27-34 34-24 28-10 31-34 (OT) 28-26 13-6 10-13 17-23 22-24	MIAMI (AFC Divisional Playoff) (61,998) BALTIMORE (AFC Championship) (62,748) 2001 (10-6) at Kansas City (73,404) SEATTLE (54,629) DALLAS (61,535) at Indianapolis (55,972)* at Philadelphia (65,342) DENVER (62,637)* at Seattle (67,231)* SAN DIEGO (61,960) at N.Y. Giants (78,756) ARIZONA (46,601) KANSAS CITY (60,784) at San Diego (67,349)* TENNESSEE (61,934)* at Denver (75,582) N.Y. JETS (62,011) POSTSEASON (1-1) N.Y. JETS (AFC Wild Card Playoff) (61,503) at New England (AFC Divisional Playoff) (60,292)*
9/9 9/23 9/23 9/23 10/7 10/14 10/28 11/5 11/11 11/18 11/25 12/2 12/9 12/15 12/22 12/30 1/6/02 1/12/02 1/19/02	L W L W W W L W W L L L L W L W W	3-16 27-24 15-18 38-14 28-21 23-18 20-10 38-28 27-34 34-24 28-10 31-34 (OT) 28-26 13-6 10-13 17-23 22-24 38-24 13-16 (OT)	MIAMI (AFC Divisional Playoff) (61,998) BALTIMORE (AFC Championship) (62,748) 2001 (10-6) at Kansas City (73,404) at Miami (73,404) SEATTLE (54,629) DALLAS (61,535) at Indianapolis (56,972)* at Philadelphia (65,342) DENVER. (62,637)* at Seattle (67,231)* SAN DIEGO (61,960) at N.Y. Giants (78,756) ARIZONA (46,601) KANSAS CITY (60,784) at San Diego (67,349)* TENNESSEE (61,934)* at Denver (75,582) N.Y. JETS (62,011) POSTSEASON (1-1) N.Y. JETS (AFC Wild Card Playoff) (61,503) at New England (AFC Divisional Playoff) (60,292)* 2002 (11-5) SEATTLE (53,260)
9/9 9/23 9/30 10/7 10/14 10/28 11/5 11/11 11/18 11/25 12/2 12/9 12/15 12/22 12/30 1/6/02 1/12/02 1/19/02	L W L W W W L L L L W L L W W W	3-16 27-24 15-18 38-14 28-21 23-18 20-10 38-28 27-34 34-24 28-10 31-34 (OT) 28-26 13-6 10-13 17-23 22-24 38-24 13-16 (OT)	MIAMI (AFC Divisional Playoff) (61,998) BALTIMORE (AFC Championship) (62,748) 2001 (10-6) at Kansas City (73,404) at Miami (73,404) SEATTLE (54,629) DALLAS (61,535) at Indianapolis (56,972)* at Philadelphia (65,342) DENVER (62,637)* at Seattle (67,231)* SAN DIEGO (61,960) at N.Y. Giants (78,756) ARIZONA (46,601) KANSAS CITY (60,784)* at San Diego (67,349)* TENNESSEE (61,934)* at Denver (75,582) N.Y. JETS (62,011) POSTSEASON (1-1) N.Y. JETS (AFC Wild Card Playoff) (61,503) at New England (AFC Divisional Playoff) (60,292)* 2002 (11-5) SEATTLE (53,260) at Pittsburgh (62,260)*
9/9 9/23 9/30 10/7 10/14 10/28 11/5 11/11 11/18 11/25 12/2 12/9 12/15 12/22 12/30 1/6/02 1/12/02 1/19/02 9/8 9/15 9/29	L	3-16 27-24 15-18 38-14 28-21 23-18 20-10 38-28 27-34 34-24 28-10 31-34 (OT) 28-26 13-6 10-13 17-23 22-24 38-24 13-16 (OT) 31-17 30-17 52-25	MIAMI (AFC Divisional Playoff) (61,998) BALTIMORE (AFC Championship) (62,748) 2001 (10-6) at Kansas City (78,844) at Miami (73,404) SEATTLE (54,629) DALLAS (61,535) at Indianapolis (56,972)* at Philadelphia (65,342) DENVER (62,637)* at Seattle (67,231)* SAN DIEGO (61,960) at N.Y. Giants (78,756) ARIZONA (46,601) KANSAS CITY (60,784) at San Diego (67,349)* TENNESSEE (61,934)* at Denver (75,582) N.Y. JETS (62,011) POSTSEASON (1-1) N.Y. JETS (AFC Wild Card Playoff) (61,503) at New England (AFC Divisional Playoff) (60,292)* 2002 (11-5) SEATTLE (53,260) at Pittsburgh (62,260)* TENNESSEE (58,719)
9/9 9/23 9/30 10/7 10/14 10/28 11/5 11/11 11/18 11/25 12/2 12/9 12/15 12/22 12/30 1/6/02 1/12/02 1/19/02	L W L W W W L L L L W L L W W W	3-16 27-24 15-18 38-14 28-21 23-18 20-10 38-28 27-34 34-24 28-10 31-34 (OT) 28-26 13-6 10-13 17-23 22-24 38-24 13-16 (OT)	MIAMI (AFC Divisional Playoff) (61,998) BALTIMORE (AFC Championship) (62,748) 2001 (10-6) at Kansas City (73,404) at Miami (73,404) SEATTLE (54,629) DALLAS (61,535) at Indianapolis (56,972)* at Philadelphia (65,342) DENVER (62,637)* at Seattle (67,231)* SAN DIEGO (61,960) at N.Y. Giants (78,756) ARIZONA (46,601) KANSAS CITY (60,784)* at San Diego (67,349)* TENNESSEE (61,934)* at Denver (75,582) N.Y. JETS (62,011) POSTSEASON (1-1) N.Y. JETS (AFC Wild Card Playoff) (61,503) at New England (AFC Divisional Playoff) (60,292)* 2002 (11-5) SEATTLE (53,260) at Pittsburgh (62,260)*
9/9 9/23 9/30 10/7 10/14 10/28 11/5 11/11 11/18 11/25 12/2 12/9 12/15 12/25 12/30 1/6/02 1/12/02 1/19/02 9/8 9/15 9/29 10/6	L	3-16 27-24 15-18 38-14 28-21 23-18 20-10 38-28 27-34 34-24 28-10 31-34 (OT) 28-26 13-6 10-13 17-23 22-24 38-24 13-16 (OT) 31-17 30-17 52-25 49-31	MIAMI (AFC Divisional Playoff) (61,998) BALTIMORE (AFC Championship) (62,748) 2001 (10-6) at Kansas City (73,404) SEATTLE (54,629) DALLAS (61,535) at Indianapolis (55,972)* at Philadelphia (65,342) DENVER (62,637*)* at Seattle (67,231)* SAN DIEGO (61,960) at N.Y. Giants (78,756) ARIZONA (46,601) KANSAS CITY (60,784) at San Diego (67,349)* TENNESSEE (61,934)* at Denver (75,582) N.Y. JETS (AFC Wild Card Playoff) (61,503) at New England (AFC Divisional Playoff) (60,292)* 2002 (11-5) SEATTLE (53,260) at Pittsburgh (62,260)* TENNESSEE (63,260) TENNESSEE (53,260) at Pittsburgh (62,260)* TENNESSEE (58,719) at Buffalo (73,038)
9/9 9/23 9/30 10/7 10/14 10/28 11/5 11/11 11/18 11/25 12/2 12/9 12/15 12/22 12/30 1/6/02 1/12/02 1/19/02 9/8 9/15 9/29 10/6 10/13	L	3-16 27-24 15-18 38-14 28-21 23-18 20-10 38-28 27-34 34-24 28-10 31-34 (OT) 28-26 13-6 10-13 17-23 22-24 38-24 13-16 (OT) 31-17 30-17 52-25 49-31 13-28	MIAMI (AFC Divisional Playoff) (61,998) BALTIMORE (AFC Championship) (62,748) 2001 (10-6) at Kansas City (73,404) SEATTLE (54,629) DALLAS (61,535) at Indianapolis (56,972)* at Philadelphia (65,342) DENVER (62,637)* at Seattle (67,231)* SAN DIEGO (61,960) at N.Y. Giants (78,756) ARIZONA (46,601) KANSAS CITY (60,784) at San Diego (67,349)* TENNESSEE (61,934)* at Denver (75,582) N.Y. JETS (62,011) POSTSEASON (1-1) N.Y. JETS (AFC Wild Card Playoff) (61,503) at New England (AFC Divisional Playoff) (60,292)* 2002 (11-5) SEATTLE (53,260) at Pittsburgh (62,260)* TENNESSEE (58,719) at Buffalo (73,038) at St. Louis (66,070)
9/9 9/23 9/30 10/7 10/14 10/28 11/5 11/11 11/18 11/25 12/2 12/9 12/15 12/25 12/30 1/6/02 1/12/02 1/19/02 9/8 9/15 9/29 10/6	L	3-16 27-24 15-18 38-14 28-21 23-18 20-10 38-28 27-34 34-24 28-10 31-34 (OT) 28-26 13-6 10-13 17-23 22-24 38-24 13-16 (OT) 31-17 30-17 52-25 49-31	MIAMI (AFC Divisional Playoff) (61,998) BALTIMORE (AFC Championship) (62,748) 2001 (10-6) at Kansas City (73,404) SEATTLE (54,629) DALLAS (61,535) at Indianapolis (55,972)* at Philadelphia (65,342) DENVER (62,637*)* at Seattle (67,231)* SAN DIEGO (61,960) at N.Y. Giants (78,756) ARIZONA (46,601) KANSAS CITY (60,784) at San Diego (67,349)* TENNESSEE (61,934)* at Denver (75,582) N.Y. JETS (AFC Wild Card Playoff) (61,503) at New England (AFC Divisional Playoff) (60,292)* 2002 (11-5) SEATTLE (53,260) at Pittsburgh (62,260)* TENNESSEE (63,260) TENNESSEE (53,260) at Pittsburgh (62,260)* TENNESSEE (58,719) at Buffalo (73,038)

10/27				
11/3	10/27	L	10-20	at Kansas City
11/11 W 34-10 at Denver (76,643)* 11/12 W 41-20 at Arizona (58,814) 12/2 W 26-20 N.Y. JETS (62,257)* 12/8 W 27-7 at San Diego (67,988) 12/15 L 17-23 at Miami (73,572) 12/16 L 17-23 at Miami (73,572) 12/12 W 24-0 ENVER (62,592) 12/28 W 24-0 ENVER (62,592) 12/28 W 24-0 ENVER (62,592) 1/12/03 W 30-10 N.Y. JETS (AFC Playoff) (62,207) 1/12/03 W 30-10 N.Y. JETS (AFC Playoff) (62,207) 1/19/03 W 41-24 TENNESSEE (AFC Championship) (62,541) 1/26/03 L 21-48 Tampa Bay (SB XXVII at San Diego) (67,603) 1/29 V 20-25 at Tennessee (88,809)* 1/29 2		1		
11/17 W 27-20 NEW ENGLAND (62,552)* 11/24 W 41-20 at Arizona (68,814) 12/2 W 26-20 N.Y. JETS (62,257)* 12/8 W 27-7 at San Diego (67,988) 12/15 L 17-23 at Miami (73,572) 12/22 W 28-16 DENVER (62,297)* 12/28 W 24-0 KANSAS CITY (62,078) 17/203 W 30-10 N.Y. JETS (AFC Playoff) (62,207) 17/203 W 41-24 TENNESSEE (AFC Championship) (62,2544) 17/203 W 41-24 TENNESSEE (AFC Championship) (62,544) 17/204 W 23-20 CINCINNATI (50,135) 9/7 L 20-25 at Tennessee (68,809)* 9/14 W 23-20 CINCINNATI (50,135) 9/28 W 34-31 (OT) SAN DIEGO (54,078) 10/5 L 11-34 at Denver (76,533) 9/28 W 34-31 (OT) SAN DIEGO (54,078) 10/20 L 10-17 KANSAS CITY (62,231)* 11/2 L 13-23 at Detroit (61,561) 11/16 W 28-18 MINNESOTA (56,653) 11/20 L 24-27 at Ransas City (78,889) 11/20 L 24-27 at Ransas City (78,889) 11/21 L 32-2 at San Diego (62,222) 12/22 L 7-41 GHEEN BAY (62,231)* 12/17 L 7-27 at Pittsburgh (63,501) 12/16 L 24-27 at Ransas City (78,889) 11/20 L 34-27 at Pittsburgh (63,501) 12/21 L 7-27 at Pittsburgh (63,630) 12/21 L 7-27 at Pittsburgh (63,222) 12/22 L 7-41 GHEEN BAY (62,228)* 12/23 L 14-21 at San Diego (66,220) 10/17 L 3-31 DENVER (62,229)* 10/10 L 4-35 at Holidinapolis (70,741) 10/10 L 14-35 at Holidinapolis (70,741) 10/10 U 19-13 DALLAS (70,033) 10/17 L 14-23 AND DIEGO (86,210	, -	_		
11/24 W				
12/2				
12/8				
12/15				(, ,
12/22 W 24-16 DENVER (62.592)				
12/28 W			17-23	
POSTSEASON (2-1)	12/22	W	28-16	DENVER(62,592)
1/12/03 W 30-10 N.Y. JETS (AFC Playoff) (62,207) (62,544) 1/26/03 L 21-48 TENNESSEE (AFC Championship) (62,544) 1/26/03 L 21-24 at Tennessee (68,809)* (67,603)	12/28	W	24-0	KANSAS CITY
1/12/03 W 30-10 N.Y. JETS (AFC Playoff) (62,207) (62,544) 1/26/03 L 21-48 TENNESSEE (AFC Championship) (62,544) 1/26/03 L 21-24 at Tennessee (68,809)* (67,603)				POSTSFASON (2-1)
1/19/03	1/12/03	\٨/	30-10	
1/26/03				
19/7				Temps Doy (CD VVV/II et Can Diege) (C7 CO2)
9/7 L 20-25 at Tennessee (68,809)* 9/14 W 23-20 CINCINNATI (50,135)* 9/28 W 34-31 (07) SAN DIEGO (54,075)* 9/28 W 34-31 (07) SAN DIEGO (64,079)* 10/5 L 21-24 at Chicago (61,099)* 10/12 L 7-13 at Cleveland (73,318)* 10/20 L 10-17 KANSAS CITY (62,391)* 11/2 L 13-23 at Detroit (61,561)* 11/9 L 24-27 (07) N.Y. JETS (51,090)* 11/10 W 28-18 MINNESOTA (56,653)* 11/23 L 24-27 at Kansas City (78,889)* 11/24 W 20-12 BALTIMORE (45,39)* 12/14 W 20-12 BALTIMORE (45,39)* 12/22 L 7-41 GREEN BAY (62,298)* 12/22 L 7-41 GREEN BAY (62,298)* 12/28 L 14-21 at San Diego (62,229)* 12/17 L 7-27 at Pittsburgh (60,147)* 19/19 W 13-10 BUFFALO (53,610)* 10/10 L 14-35 at Indianapolis (57,230)* 10/17 L 3-31 DENVER (62,507)* 10/19 W 17-20 At Carolina (73,518)* 11/21 L 17-23 SAN DIEGO (66,210)* 11/17 W 27-24 at Carolina (73,518)* 11/21 L 17-23 SAN DIEGO (66,210)* 11/22 L 3-31 At Kansas City (75,936)* 11/24 L 10-35 at Atlanta (70,616)* 11/25 L 27-34 KANSAS CITY (62,507)* 11/26 L 20-30 at New England (68,756)* 11/27 L 17-23 SAN DIEGO (66,210)* 11/28 W 25-24 at Denver (75,936)* 11/29 W 40-35 TENNESSEE (44,299)* 11/20 W 40-35 TENNESSEE (44,299)* 11/21 L 17-23 SAN DIEGO (66,210)* 11/22 L 6-13 JACKSONVILLE (41,112)* 2005 (4-12)* 2005 (4-12)* 2005 (4-12)* 2005 (4-12)* 2006 (66,210)* 2017 URL 21-33 MAMIN (49,907)* 2017 URL 21-32 AN DIEGO (66,210)* 2017 URL 21-32 AN DIEGO (66,210)* 2017 URL 21-32 AN DIEGO (66,210)* 2006 (66,210)* 2007 URL 21-32 AN DIEGO (66,210)* 2008 URL 21-32 AN DIEGO (66,210)* 2009 URL 21-32 AN DIEGO (66,210)* 2	1/20/03	L	21-40	
9/14 W 23-20 CINCINNATI (.50,135) 9/22				2003 (4-12)
9/14 W 23-20 CINCINNATI (50,135) 9/22 L 10-31 at Denver (76,753)* 9/28 W 34-31 (OT) SAN DIEGO (54,076) 10/5 L 21-24 at Chicago (61,099) 10/12 L 7-13 at Cleveland (73,318) 10/20 L 10-17 KANSAS CITY (62,391)* 11/21 L 13-23 at Detroit (61,561) 11/9 L 24-27 (OT) N.Y. JETS (51,909) 11/16 W 28-18 MINNESOTA (56,653) 11/30 L 8-22 DENVER (57,201) 11/27 L 7-27 at Pitsburgh (53,079) 12/14 W 20-12 BALTIMORE (45,398) 11/20 L 14-21 at San Diego (62,222) 2004 (5-11) 9/12 L 21-24 at Pitsburgh (60,147) 9/36 W 30-20 TAMPA BAY (60,874) 10/30 L 17-30 at Houston (70,741) 10/10 L 14-35 at Indianapolis (57,230) 10/17 L 3-31 DENVER (62,507) 10/17 L 3-31 DENVER (62,507) 11/17 W 27-24 at OS AN DIEGO (66,653) 11/17 W 27-24 at OS AN DIEGO (66,653) 11/17 W 27-24 at Carolina (73,518) 11/21 L 17-23 SAN DIEGO (66,250) 11/22 L 26-31 NEW ORLEANS (62,297) 11/24 L 26-31 NEW ORLEANS (63,377) 11/25 L 27-24 at Carolina (73,518) 11/21 L 17-23 SAN DIEGO (66,250) 11/22 L 27-34 KANSAS CITY (51,292) 11/24 L 26-31 NEW ORLEANS (68,374) 11/25 L 27-24 at Carolina (73,518) 11/21 L 17-23 SAN DIEGO (46,905) 11/28 W 25-24 at Denver (75,356) 11/29 W 40-35 TENNESSE (44,299) 12/25 L 30-31 at Kansas City (77,289) 12/27 L 6-13 JACKSONVILLE (44,299) 12/28 L 30-31 at Kansas City (77,289) 12/29 U 9-13 DELNER (62,273)* 12/20 U 14-37 SAN DIEGO (44,299) 12/25 L 30-31 at Kansas City (77,289) 11/20 W 40-35 TENNESSEE (44,299) 12/25 L 20-23 at Philadelphia (68,273)* 10/31 L 17-23 KANSAS CITY (51,292) 11/28 U 20-29 at Philadelphia (68,273)* 10/31 L 17-23 KANSAS CITY (62,273)* 10/24 L 26-31 NEW DIEGO (46,905) 11/26 L 20-29 at Philadelphia (67,735) 10/27 L 30-31 At Kansas City (77,289) 11/27 L 21-33 MIAMI (49,097)	9/7	L	20-25	at Tennessee
9/22	9/14	W	23-20	
9/28 W 34-31 (OT) SAN DIEGO (54.078) 10/5		1	10-31	
10/15				
10/12				
10/20				
11/2		_		
11/9 L 24-27 (OT) N.Y. JETS. (56,699) 11/16 W 28-18 MINNESOTA (56,699) 11/23 L 24-27 at Kansas City (78,889) 11/30 L 8-22 DENVER (57,201) 12/7 L 7-27 at Pittsburgh (53,201) 12/14 W 20-12 BALTIMORE. (45,388) 12/22 L 7-41 GREEN BAY. (62,299)* 12/28 L 14-21 at San Diego (62,222) 2004 (5-11) 9/12 L 21-24 at Pittsburgh (60,147) 9/19 W 13-10 BUFFALO. (53,610) 9/26 W 30-20 TAMPA BAY. (60,874) 9/19 W 13-10 BUFFALO. (50,614) 10/31 L 14-35 at Indianapolis (50,614) 10/17 L 3-31 DENVER. (62,507) 10/24 L				
11/16 W 28-18 MINNESOTA (56,653) 11/23 L 24-27 at Kansas City (78,889) 11/30 L 8-22 DENVER (57,201) 12/7 L 7-27 at Pittsburgh (53,079) 12/14 W 20-12 BALTIMORE (45,398) 12/22 L 7-41 GREEN BAY (62,298)* 12/28 L 14-21 at San Diego (62,222)				
11/23 L 24-27 at Kansas City (78,889) 11/30 L 8-22 DENVER. (57,201) 12/7 L 7-27 at Pittsburgh (53,079) 12/14 W 20-12 BALTIMORE. (45,398) 12/22 L 7-41 GREEN BAY. (62,298)* 12/28 L 14-21 at San Diego (62,229) 2004 (5-11) 9/12 L 21-24 at Pittsburgh (60,147) 9/19 W 13-10 BUFFALO. (53,610) 9/26 W 30-20 TAMPA BAY. (60,874)* 10/31 L 17-30 at Houston (70,741) 10/31 L 17-35 at Indianapolis (57,230) 10/17 L 3-31 DENVER. (62,507) 10/24 L 26-31 NEW ORLEANS. (45,337) 10/21 L 27-24 at Carolina (73,518) 11/27 W<			, ,	
11/30	11/16	W	28-18	
12/7 L 7-27 at Pittsburgh (53,079) 12/14 W 20-12 BALTIMORE (45,398) 12/28 L 14-21 at San Diego (62,229) 2004 (5-11) 9/12 L 21-24 at Pittsburgh (60,147) 9/19 W 13-10 BUFFALO (53,610) 9/26 W 30-20 TAMPA BAY (60,874)* 10/3 L 17-30 at Houston (70,741) 10/10 L 14-35 at Indianapolis (57,230) 10/17 L 3-31 DENVER (62,507) 10/24 L 26-31 NEW ORLEANS (45,337) 10/31 L 14-42 at San Diego (66,210) 11/7 W 27-24 at Carolina (73,518) 10/31 L 14-22 at Denver (75,936)* 11/28 W 25-24 at Denver (75,936)* 11/29 L	11/23	L	24-27	at Kansas City
12/14 W 20-12 BALTIMOŘE (45,398) 12/22 L 7-41 GREEN BAY (62,298)* 12/28 L 14-21 at San Diego (62,222)	11/30	L	8-22	DENVER
12/22 L 7-41 GREEN BAY. (62,298)* 12/28 L 14-21 at San Diego (62,222) 2004 (5-11) 9/12 L 21-24 at Pittsburgh (60,147) 9/19 W 13-10 BUFFALO (53,610) 9/26 W 30-20 TAMPA BAY (60,874)* 10/3 L 17-30 at Houston (70,741) 10/10 L 14-35 at Indianapolis (57,230) 10/17 L 3-31 DENVER (62,507) 10/24 L 26-31 NEW ORLEANS (45,337) 10/31 L 14-42 at San Diego (66,210) 11/7 W 27-24 at Carolina (73,518) 11/21 L 17-23 SAN DIEGO (46,905) 11/28 W 25-24 at Denver (75,936)* 12/15 L 27-34 KANSAS CITY (51,292) 12/12 L 10-35 at Atlanta (70,616) 12/19 W 40-35 TENNESSEE (42,292) 12/12 L 6-13 JACKSONVILLE (41,112) 20/8 L 20-30 at New England (68,756)* 9/18 L 20-30 at New England (68,756)* 9/18 L 17-23 KANSAS CITY (62,273)* 9/25 L 20-23 at Philadelphia (67,735) 10/2 W 19-13 DALLAS (62,273)* 9/25 L 20-23 at Philadelphia (67,735) 10/2 W 19-13 DALLAS (62,273)* 11/28 U 34-25 at Tennessee (69,149) 11/30 W 34-25 at Tennessee (69,149) 11/31 L 17-31 DENVER (62,2779) 11/32 U 16-13 at Washington (90,129) 11/17 L 10-26 at New York Jets (77,261)	12/7	L	7-27	at Pittsburgh
12/22	12/14	W	20-12	BALTIMORE(45,398)
12/28	12/22	L	7-41	
9/12 L 21-24 at Pittsburgh (60,147) 9/19 W 13-10 BUFFALO. (53,610) 9/26 W 30-20 TAMPA BAY (60,874)* 10/3 L 17-30 at Houston. (70,741) 10/10 L 14-35 at Indianapolis (57,230) 10/17 L 3-31 DENVER. (62,507) 10/24 L 26-31 NEW ORLEANS. (45,337) 10/31 L 14-42 at San Diego (66,210) 11/7 W 27-24 at Carolina (73,518) 11/21 L 17-23 SAN DIEGO (46,905) 11/28 W 25-24 at Denver (75,936)* 12/5 L 27-34 KANSAS CITY (51,292) 12/12 L 10-35 at Atlanta (77,289) 12/25 L 30-31 at Kansas City (77,289) 12/25 L 30-31 at New England (68,756)* 9/18 L 17-23 KANSAS CITY (62,273)* 9/25 L 20-23 at Philadelphia (62,7735) 10/24 W 19-13 DALLAS (62,273)* 9/25 L 20-23 at Philadelphia (67,735) 10/20 W 19-13 DALLAS (62,240) 10/16 L 14-27 SAN DIEGO (52,666) 10/23 W 38-17 BUFFALO (42,779) 11/20 W 16-13 at Washington (90,129) 11/21 L 10-26 at New York Jets (77,561) 12/18 L 7-9 CLEVELAND (41,862)				
9/12 L 21-24 at Pittsburgh (60,147) 9/19 W 13-10 BUFFALO (53,610) 9/26 W 30-20 TAMPA BAY (60,874)** 10/3 L 17-30 at Houston (70,741) 10/10 L 14-35 at Indianapolis (57,230) 10/17 L 3-31 DENVER (62,507) 10/24 L 26-31 NEW ORLEANS (45,337) 10/31 L 14-42 at San Diego (66,210) 11/7 W 27-24 at Carolina (73,518) 11/21 L 17-23 SAN DIEGO (46,905) 11/28 W 25-24 at Denver (75,936)* 12/5 L 27-34 KANSAS CITY (51,292) 12/12 L 10-35 at Atlanta (70,616) 12/19 W 40-35 TENNESSEE (44,299) 1/2 L 6-13 JACKSONVILE (7	, _ 0	_		
9/19 W 13-10 BUFFALO (53,610) 9/26 W 30-20 TAMPA BAY (60,874)* 10/3 L 17-30 at Houston (70,741) 10/10 L 14-35 at Indianapolis (57,230) 10/17 L 3-31 DENVER (62,507) 10/24 L 26-31 NEW ORLEANS (45,337) 10/31 L 14-42 at San Diego (66,210) 11/7 W 27-24 at Carolina (73,518) 11/21 L 17-23 SAN DIEGO (46,905) 11/28 W 25-24 at Denver (75,936)* 12/5 L 27-34 KANSAS CITY (51,292) 12/12 L 10-35 at Atlanta (70,616) 12/19 W 40-35 TENNESSEE (44,299) 12/25 L 30-31 at Kansas City (77,289) 12/25 L 30-30 at New England				· ·
9/26 W 30-20 TAMPA BAY (60,874)* 10/3 L 17-30 at Houston (70,741) 10/10 L 14-35 at Indianapolis (57,230) 10/17 L 3-31 DENVER (62,507) 10/24 L 26-31 NEW ORLEANS (45,337) 10/31 L 14-42 at San Diego (66,210) 11/7 W 27-24 at Carolina (73,518) 11/21 L 17-23 SAN DIEGO (46,905) 11/28 W 25-24 at Denver (75,936)* 12/5 L 27-34 KANSAS CITY (51,292) 12/12 L 10-35 at Atlanta (70,616) 12/19 W 40-35 TENNESSEE (44,299) 12/25 L 30-31 at Kansas City (77,289) 1/2 L 6-13 JACKSONVILLE (41,112) 2005 (4-12) 9/8 L 20-30 at New England (68,756)* 9/18 L 17-23 KANSAS CITY (62,273)* 9/25 L 20-23 at Philadelphia (67,735) 10/2 W 19-13 DALLAS (62,400) 10/16 L 14-27 SAN DIEGO (42,779) 10/30 W 34-25 at Tennessee (69,149) 11/6 L 23-27 at Kansas City (79,033) 11/13 L 17-31 DENVER (62,779) 11/27 L 21-33 MIAMI (49,097) 12/14 L 10-34 at San Diego (66,436)* 12/11 L 10-26 at New York Jets (77,561) 12/18 L 7-9 CLEVELAND (41,862) 12/24 L 3-22 at Denver (76,212)				
10/3 L 17-30 at Houston (70,741) 10/10 L 14-35 at Indianapolis (57,230) 10/17 L 3-31 DENVER (62,507) 10/24 L 26-31 NEW ORLEANS (45,337) 10/31 L 14-42 at San Diego (66,210) 11/7 W 27-24 at Carolina (73,518) 11/21 L 17-23 SAN DIEGO (46,905) 11/28 W 25-24 at Denver (75,936)* 12/5 L 27-34 KANSAS CITY (51,292) 12/12 L 10-35 at Atlanta (70,616) 12/19 W 40-35 TENNESSEE (44,299) 1/2 L 6-13 JACKSONVILLE (41,112) 2005 (4-12) 9/8 L 20-30 at New England (68,756)* 9/18 L 17-23 KANSAS CITY (62,273)* 9/25 L	9/19	W	13-10	BUFFALO(53,610)
10/10 L 14-35 at Indianapolis (57,230) 10/17 L 3-31 DENVER (62,507) 10/24 L 26-31 NEW ORLEANS (45,337) 10/31 L 14-42 at San Diego (66,210) 11/7 W 27-24 at Carolina (73,518) 11/21 L 17-23 SAN DIEGO (46,905) 11/28 W 25-24 at Denver (75,936)* 12/5 L 27-34 KANSAS CITY (51,292) 12/12 L 10-35 at Atlanta (70,616) 12/19 W 40-35 TENNESSEE (44,299) 12/25 L 30-31 at Kansas City (77,289) 1/2 L 6-13 JACKSONVILLE (41,112) 2005 (4-12) 9/8 L 20-30 at New England (68,756)* 9/18 L 17-23 KANSAS CITY (62,273)* 9/25 L	9/26	W	30-20	TAMPA BAY
10/17 L 3-31 DENVER. (62,507) 10/24 L 26-31 NEW ORLEANS. (45,337) 10/31 L 14-42 at San Diego (66,210) 11/7 W 27-24 at Carolina (73,518) 11/21 L 17-23 SAN DIEGO (46,905) 11/28 W 25-24 at Denver (75,936)* 12/5 L 27-34 KANSAS CITY (51,292) 12/19 L 10-35 at Atlanta (70,616) 12/19 W 40-35 TENNESSEE (44,299) 12/25 L 30-31 at Kansas City (77,289) 1/2 L 6-13 JACKSONVILLE (41,112) 2005 (4-12) 9/8 L 20-30 at New England (68,756)* 9/18 L 17-23 KANSAS CITY (62,273)* 9/25 L 20-23 at Philadelphia (67,735) 10/2	10/3	L	17-30	
10/17 L 3-31 DENVER. (62,507) 10/24 L 26-31 NEW ORLEANS. (45,337) 10/31 L 14-42 at San Diego (66,210) 11/7 W 27-24 at Carolina (73,518) 11/21 L 17-23 SAN DIEGO (46,905) 11/28 W 25-24 at Denver (75,936)* 12/5 L 27-34 KANSAS CITY (51,292) 12/19 L 10-35 at Atlanta (70,616) 12/19 W 40-35 TENNESSEE (44,299) 12/25 L 30-31 at Kansas City (77,289) 1/2 L 6-13 JACKSONVILLE (41,112) 2005 (4-12) 9/8 L 20-30 at New England (68,756)* 9/18 L 17-23 KANSAS CITY (62,273)* 9/25 L 20-23 at Philadelphia (67,735) 10/2	10/10	L	14-35	at Indianapolis
10/31 L 14-42 at San Diego (66,210) 11/7 W 27-24 at Carolina (73,518) 11/21 L 17-23 SAN DIEGO (46,905) 11/28 W 25-24 at Denver (75,936)* 12/5 L 27-34 KANSAS CITY (51,292) 12/12 L 10-35 at Atlanta (70,616) 12/19 W 40-35 TENNESSEE (44,299) 12/25 L 30-31 at Kansas City (77,289) 1/2 L 6-13 JACKSONVILLE (41,112) 2005 (4-12) 9/8 L 20-30 at New England (68,756)* 9/18 L 17-23 KANSAS CITY (62,273)* 9/25 L 20-23 at Philadelphia (67,735) 10/2 W 19-13 DALLAS (62,400) 10/16 L 14-27 SAN DIEGO (52,666) 10/23 W </td <td>10/17</td> <td>L</td> <td>3-31</td> <td></td>	10/17	L	3-31	
10/31 L 14-42 at San Diego (66,210) 11/7 W 27-24 at Carolina (73,518) 11/21 L 17-23 SAN DIEGO (46,905) 11/28 W 25-24 at Denver (75,936)* 12/5 L 27-34 KANSAS CITY (51,292) 12/12 L 10-35 at Atlanta (70,616) 12/19 W 40-35 TENNESSEE (44,299) 12/25 L 30-31 at Kansas City (77,289) 1/2 L 6-13 JACKSONVILLE (41,112) 2005 (4-12) 9/8 L 20-30 at New England (68,756)* 9/18 L 17-23 KANSAS CITY (62,273)* 9/25 L 20-23 at Philadelphia (67,735) 10/2 W 19-13 DALLAS (62,400) 10/16 L 14-27 SAN DIEGO (52,666) 10/23 W </td <td>10/24</td> <td>L</td> <td>26-31</td> <td>NEW ORLEANS(45,337)</td>	10/24	L	26-31	NEW ORLEANS(45,337)
11/7 W 27-24 at Carolina (73,518) 11/21 L 17-23 SAN DIEGO (46,905) 11/28 W 25-24 at Denver (75,936)* 12/5 L 27-34 KANSAS CITY (51,292) 12/12 L 10-35 at Atlanta (70,616) 12/19 W 40-35 TENNESSEE (44,299) 12/25 L 30-31 at Kansas City (77,289) 1/2 L 6-13 JACKSONVILLE (41,112) 2005 (4-12) 9/8 L 20-30 at New England (68,756)* 9/18 L 17-23 KANSAS CITY (62,273)* 9/25 L 20-23 at Philadelphia (67,735) 10/2 W 19-13 DALLAS (62,400) 10/16 L 14-27 SAN DIEGO (52,666) 10/23 W 38-17 BUFFALO (42,779) 10/30 W	10/31	L	14-42	at San Diego
11/21 L 17-23 SAN DIEGO (46,905) 11/28 W 25-24 at Denver (75,936)* 12/5 L 27-34 KANSAS CITY (51,292) 12/12 L 10-35 at Atlanta (70,616) 12/19 W 40-35 TENNESSEE (44,299) 12/25 L 30-31 at Kansas City (77,289) 1/2 L 6-13 JACKSONVILLE (41,112) 2005 (4-12) 9/8 L 20-30 at New England (68,756)* 9/18 L 17-23 KANSAS CITY (62,273)* 9/25 L 20-23 at Philadelphia (67,735) 10/2 W 19-13 DALLAS (62,400) 10/16 L 14-27 SAN DIEGO (52,666) 10/23 W 38-17 BUFFALO (42,779) 10/30 W 34-25 at Tennessee (69,149) 11/6 L		W	27-24	
11/28 W 25-24 at Denver (75,936)* 12/5 L 27-34 KANSAS CITY (51,292) 12/12 L 10-35 at Atlanta (70,616) 12/19 W 40-35 TENNESSEE (44,299) 12/25 L 30-31 at Kansas City (77,289) 1/2 L 6-13 JACKSONVILLE (41,112) 2005 (4-12) 9/8 L 20-30 at New England (68,756)* 9/18 L 17-23 KANSAS CITY (62,273)* 9/25 L 20-23 at Philadelphia (67,735) 10/2 W 19-13 DALLAS (62,400) 10/16 L 14-27 SAN DIEGO (52,666) 10/23 W 38-17 BUFFALO (42,779) 10/30 W 34-25 at Tennessee (69,149) 11/6 L 23-27 at Kansas City (79,033) 11/13 L<				
12/5 L 27-34 KANSAS CITY (51,292) 12/12 L 10-35 at Atlanta (70,616) 12/19 W 40-35 TENNESSEE (44,299) 12/25 L 30-31 at Kansas City (77,289) 1/2 L 6-13 JACKSONVILLE (41,112) 2005 (4-12) 9/8 L 20-30 at New England (68,756)* 9/18 L 17-23 KANSAS CITY (62,273)* 9/25 L 20-23 at Philadelphia (67,735) 10/2 W 19-13 DALLAS (62,400) 10/16 L 14-27 SAN DIEGO (52,666) 10/23 W 38-17 BUFFALO (42,779) 10/30 W 34-25 at Tennessee (69,149) 11/16 L 23-27 at Kansas City (79,033) 11/20 W 16-13 at Washington (90,129) 11/27 <t< td=""><td></td><td></td><td></td><td></td></t<>				
12/12 L 10-35 at Atlanta (70,616) 12/19 W 40-35 TENNESSEE (44,299) 12/25 L 30-31 at Kansas City (77,289) 1/2 L 6-13 JACKSONVILLE (41,112) 2005 (4-12) 9/8 L 20-30 at New England (68,756)* 9/18 L 17-23 KANSAS CITY (62,273)* 9/25 L 20-23 at Philadelphia (67,735) 10/2 W 19-13 DALLAS (62,400) 10/16 L 14-27 SAN DIEGO (52,666) 10/23 W 38-17 BUFFALO (42,779) 10/30 W 34-25 at Tennessee (69,149) 11/6 L 23-27 at Kansas City (79,033) 11/13 L 17-31 DENVER (62,779) 11/20 W 16-13 at Washington (90,129) 11/27 L </td <td></td> <td></td> <td></td> <td></td>				
12/19 W 40-35 TENNESSEE (44,299) 12/25 L 30-31 at Kansas City (77,289) 1/2 L 6-13 JACKSONVILLE (41,112) 2005 (4-12) 9/8 L 20-30 at New England (68,756)* 9/18 L 17-23 KANSAS CITY (62,273)* 9/25 L 20-23 at Philadelphia (67,735) 10/2 W 19-13 DALLAS (62,400) 10/16 L 14-27 SAN DIEGO (52,666) 10/23 W 38-17 BUFFALO (42,779) 10/30 W 34-25 at Tennessee (69,149) 11/6 L 23-27 at Kansas City (79,033) 11/13 L 17-31 DENVER (62,779) 11/20 W 16-13 at Washington (90,129) 11/27 L 21-33 MIAMI. (49,097) 12/4 L				
12/25 L 30-31 at Kansas City (77,289) 1/2 L 6-13 JACKSONVILLE (41,112) 2005 (4-12) 9/8 L 20-30 at New England (68,756)* 9/18 L 17-23 KANSAS CITY (62,273)* 9/25 L 20-23 at Philadelphia (67,735) 10/2 W 19-13 DALLAS (62,400) 10/16 L 14-27 SAN DIEGO (52,666) 10/23 W 38-17 BUFFALO (42,779) 10/30 W 34-25 at Tennessee (69,149) 11/6 L 23-27 at Kansas City (79,033) 11/13 L 17-31 DENVER (62,779) 11/20 W 16-13 at Washington (90,129) 11/27 L 21-33 MIAMI (49,097) 12/4 L 10-34 at San Diego (66,436)* 12/11 L <td></td> <td>_</td> <td></td> <td></td>		_		
1/2 L 6-13 JACKSONVILLE. (41,112) 2005 (4-12) 9/8 L 20-30 at New England (68,756)* 9/18 L 17-23 KANSAS CITY (62,273)* 9/25 L 20-23 at Philadelphia. (67,735) 10/2 W 19-13 DALLAS (62,400) 10/16 L 14-27 SAN DIEGO (52,666) 10/23 W 38-17 BUFFALO (42,779) 10/30 W 34-25 at Tennessee (69,149) 11/6 L 23-27 at Kansas City (79,033) 11/13 L 17-31 DENVER (62,779) 11/20 W 16-13 at Washington (90,129) 11/27 L 21-33 MIAMI (49,097) 12/4 L 10-34 at San Diego (56,436)* 12/11 L 10-26 at New York Jets (77,561) 12/18 L <td></td> <td></td> <td></td> <td></td>				
2005 (4-12) 9/8 L 20-30 at New England (68,756)* 9/18 L 17-23 KANSAS CITY (62,273)* 9/25 L 20-23 at Philadelphia (67,735) 10/2 W 19-13 DALLAS (62,400) 10/16 L 14-27 SAN DIEGO (52,666) 10/23 W 38-17 BUFFALO (42,779) 10/30 W 34-25 at Tennessee (69,149) 11/6 L 23-27 at Kansas City (79,033) 11/13 L 17-31 DENVER (62,779) 11/20 W 16-13 at Washington (90,129) 11/27 L 21-33 MIAMI (49,097) 12/4 L 10-34 at San Diego (66,436)* 12/11 L 10-26 at New York Jets (77,561) 12/18 L 7-9 CLEVELAND (41,862) 12/24 L <td></td> <td></td> <td></td> <td></td>				
9/8 L 20-30 at New England (68,756)* 9/18 L 17-23 KANSAS CITY (62,273)* 9/25 L 20-23 at Philadelphia (67,735) 10/2 W 19-13 DALLAS (62,400) 10/16 L 14-27 SAN DIEGO (52,666) 10/23 W 38-17 BUFFALO (42,779) 10/30 W 34-25 at Tennessee (69,149) 11/6 L 23-27 at Kansas City (79,033) 11/13 L 17-31 DENVER (62,779) 11/20 W 16-13 at Washington (90,129) 11/27 L 21-33 MIAMI (49,097) 12/4 L 10-34 at San Diego (66,436)* 12/11 L 10-26 at New York Jets (77,561) 12/18 L 7-9 CLEVELAND (41,862) 12/24 L 3-22 at Denver <	1/2	L	6-13	
9/18 L 17-23 KANSAS ČITY (62,273)* 9/25 L 20-23 at Philadelphia (67,735) 10/2 W 19-13 DALLAS (62,400) 10/16 L 14-27 SAN DIEGO (52,666) 10/23 W 38-17 BUFFALO (42,779) 10/30 W 34-25 at Tennessee (69,149) 11/6 L 23-27 at Kansas City (79,033) 11/13 L 17-31 DENVER (62,779) 11/20 W 16-13 at Washington (90,129) 11/27 L 21-33 MIAMI (49,097) 12/4 L 10-34 at San Diego (66,436)* 12/11 L 10-26 at New York Jets (77,561) 12/18 L 7-9 CLEVELAND (41,862) 12/24 L 3-22 at Denver (76,212)				2005 (4-12)
9/18 L 17-23 KANSAS ČITY (62,273)* 9/25 L 20-23 at Philadelphia (67,735) 10/2 W 19-13 DALLAS (62,400) 10/16 L 14-27 SAN DIEGO (52,666) 10/23 W 38-17 BUFFALO (42,779) 10/30 W 34-25 at Tennessee (69,149) 11/6 L 23-27 at Kansas City (79,033) 11/13 L 17-31 DENVER (62,779) 11/20 W 16-13 at Washington (90,129) 11/27 L 21-33 MIAMI (49,097) 12/4 L 10-34 at San Diego (66,436)* 12/11 L 10-26 at New York Jets (77,561) 12/18 L 7-9 CLEVELAND (41,862) 12/24 L 3-22 at Denver (76,212)	9/8	L	20-30	at New England
9/25 L 20-23 at Philadelphia (67,735) 10/2 W 19-13 DALLAS (62,400) 10/16 L 14-27 SAN DIEGO (52,666) 10/23 W 38-17 BUFFALO (42,779) 10/30 W 34-25 at Tennessee (69,149) 11/6 L 23-27 at Kansas City (79,033) 11/13 L 17-31 DENVER (62,779) 11/20 W 16-13 at Washington (90,129) 11/27 L 21-33 MIAMI. (49,097) 12/4 L 10-34 at San Diego (66,436)* 12/11 L 10-26 at New York Jets (77,561) 12/18 L 7-9 CLEVELAND (41,862) 12/24 L 3-22 at Denver (76,212)	9/18	L	17-23	KANSAS CITY
10/2 W 19-13 DALLAS (62,400) 10/16 L 14-27 SAN DIEGO (52,666) 10/23 W 38-17 BUFFALO (42,779) 10/30 W 34-25 at Tennessee (69,149) 11/6 L 23-27 at Kansas City (79,033) 11/13 L 17-31 DENVER (62,779) 11/20 W 16-13 at Washington (90,129) 11/27 L 21-33 MIAMI. (49,097) 12/4 L 10-34 at San Diego (66,436)* 12/11 L 10-26 at New York Jets (77,561) 12/18 L 7-9 CLEVELAND (41,862) 12/24 L 3-22 at Denver (76,212)		L	20-23	at Philadelphia(67 735)
10/16 L 14-27 SAN DIEGO (52,666) 10/23 W 38-17 BUFFALO (42,779) 10/30 W 34-25 at Tennessee (69,149) 11/6 L 23-27 at Kansas City (79,033) 11/13 L 17-31 DENVER (62,779) 11/20 W 16-13 at Washington (90,129) 11/27 L 21-33 MIAMI (49,097) 12/4 L 10-34 at San Diego (66,436)* 12/11 L 10-26 at New York Jets (77,561) 12/18 L 7-9 CLEVELAND (41,862) 12/24 L 3-22 at Denver (76,212)		W		
10/23 W 38-17 BUFFALO. (42,779) 10/30 W 34-25 at Tennessee (69,149) 11/6 L 23-27 at Kansas City (79,033) 11/13 L 17-31 DENVER (62,779) 11/20 W 16-13 at Washington (90,129) 11/27 L 21-33 MIAMI (49,097) 12/4 L 10-34 at San Diego (66,436)* 12/11 L 10-26 at New York Jets (77,561) 12/18 L 7-9 CLEVELAND (41,862) 12/24 L 3-22 at Denver (76,212)				
10/30 W 34-25 at Tennessee (69,149) 11/6 L 23-27 at Kansas City (79,033) 11/13 L 17-31 DENVER (62,779) 11/20 W 16-13 at Washington (90,129) 11/27 L 21-33 MIAMI (49,097) 12/4 L 10-34 at San Diego (66,436)* 12/11 L 10-26 at New York Jets (77,561) 12/18 L 7-9 CLEVELAND (41,862) 12/24 L 3-22 at Denver (76,212)				
11/6 L 23-27 at Kansas City				
11/13 L 17-31 DENVER. (62,779) 11/20 W 16-13 at Washington (90,129) 11/27 L 21-33 MIAMI. (49,097) 12/4 L 10-34 at San Diego (66,436)* 12/11 L 10-26 at New York Jets (77,561) 12/18 L 7-9 CLEVELAND (41,862) 12/24 L 3-22 at Denver (76,212)				
11/20 W 16-13 at Washington (90,129) 11/27 L 21-33 MIAMI (49,097) 12/4 L 10-34 at San Diego (66,436)* 12/11 L 10-26 at New York Jets (77,561) 12/18 L 7-9 CLEVELAND (41,862) 12/24 L 3-22 at Denver (76,212)				(-,)
11/27 L 21-33 MIAMI. .(49,097) 12/4 L 10-34 at San Diego .(66,436)* 12/11 L 10-26 at New York Jets .(77,561) 12/18 L 7-9 CLEVELAND .(41,862) 12/24 L 3-22 at Denver .(76,212)				
12/4 L 10-34 at San Diego (66,436)* 12/11 L 10-26 at New York Jets (77,561) 12/18 L 7-9 CLEVELAND (41,862) 12/24 L 3-22 at Denver (76,212)				
12/11 L 10-26 at New York Jets .(77,561) 12/18 L 7-9 CLEVELAND .(41,862) 12/24 L 3-22 at Denver .(76,212)				
12/18 L 7-9 CLEVELAND (41,862) 12/24 L 3-22 at Denver (76,212)				
12/24 L 3-22 at Denver				
12/31 L 21-30 N.Y. GIANTS(44,594)*				
	12/31	L	21-30	N.Y. GIANTS

2006 (2-14)

			2000 (2-1-7)	
9/11	L	0-27	SAN DIEGO	(62.578)*
	Ē	6-28	at Baltimore	
9/17	_			
10/1	L	21-24	CLEVELAND	(61,426)
10/8	L	20-34	at San Francisco	(68, 368)
10/15	L	3-13	at Denver	
10/22	W	22-9	ARIZONA	(61 595)
10/29	W	20-13		
			PITTSBURGH	
11/6	L	0-16	at Seattle	. (67.816)*
11/12	L	13-17	DENVER	
11/19	L	13-17	at Kansas City	(78,097)
11/26	L	14-21	at San Diego	(66 105)
12/3	L	14-23	HOUSTON	
12/10	L	10-27	at Cincinnati	(65.882)
	Ē			
12/17	_	0-20	ST. LOUIS	
12/23	L	9-20	KANSAS CITY	. (61.446)*
12/31	Ĺ	3-23	at N.Y. Jets	
12/31	L	3-23		(70,039)
			2007 (4-12)	
9/9	L	21-36	DETROIT	(61.547)
9/16	L		at Denver	
		20-23 (OT)		
9/23	W	26-24	CLEVELAND	(51.075)
9/30	W	35-17	at Miami	
10/14	L	14-28	at San Diego	(67,523)
10/21	L	10-12	KANSAS ČĪTY	(62,340)
	_			
10/28	L	9-13	at Tennessee	(69,143)
11/4	L	17-24	HOUSTON	(49 603)
11/11	L	6-17	CHICAGO	(62,715)
11/18	L	22-29	at Minnesota	(62.960)
11/25	W	20-17		
			at Kansas City	
12/2	W	34-20	DENVER	(61.990)
12/9	L	7-38	at Green Bay	
12/16	L	14-21	INDIANAPOLIS	(62,000)
12/23	L	11-49	at Jacksonville	(66 905)
12/30	L	17-30	SAN DIEGO	(61,706)
			0000 /5 111	
			2008 (5-11)	
9/8	L	14-41	DENVER	(62 762)*
			DEINVEIL	. (02,702)
9/14	W	23-8	at Kansas City	(74,480)
9/21	L	23-24	at Buffalo	(71 297)
9/28	L	18-28	SAN DIEGO	(61,808)
10/12	L	3-34	at New Orleans	(70.068)
	w			
10/19		16-13 (OT)	N.Y. JETS	
10/26	L	10-29	at Baltimore	(71.254)
11/2	L	0-24	ATLANTA	
11/9	L	6-17	CAROLINA	(47,888)
11/16	L	15-17	at Miami	(65 113)
11/23	W	31-10	at Denver	(76,067)
11/30	L	13-20	KANSAS CITY	(61 379)
	_			
12/4	L	7-34	at San Diego	
12/14	L	26-49	NEW ENGLAND	(62.179)
12/21	W		HOUSTON	
		27-16		
			at Tamana Day	
12/28	W	31-24	at lampa bay	(64,847)
12/28	W	31-24	at Tampa Bay	(64,847)
12/28	W	31-24	2009 (5-11)	(64,847)
			2009 (5-11)	
9/14	L	20-24	2009 (5-11) SAN DIEGO	. (61,940)*
9/14			2009 (5-11) SAN DIEGO	. (61,940)*
9/14 9/20	L W	20-24 13-10	2009 (5-11) SAN DIEGO	. (61,940)* (69,169)
9/14 9/20 9/27	L W L	20-24 13-10 3-23	2009 (5-11) SAN DIEGO at Kansas City DENVER	. (61,940)* (69,169) (45,602)
9/14 9/20	L W	20-24 13-10	2009 (5-11) SAN DIEGO	. (61,940)* (69,169) (45,602)
9/14 9/20 9/27 10/4	L W L	20-24 13-10 3-23 6-29	2009 (5-11) SAN DIEGO at Kansas City DENVER at Houston	. (61,940)* (69,169) (45,602) (70,291)
9/14 9/20 9/27 10/4 10/11	L W L L	20-24 13-10 3-23 6-29 7-44	2009 (5-11) SAN DIEGO at Kansas City DENVER at Houston at N.Y. Giants	. (61,940)* (69,169) (45,602) (70,291) (79,012)
9/14 9/20 9/27 10/4 10/11 10/18	L W L L	20-24 13-10 3-23 6-29 7-44 13-9	2009 (5-11) SAN DIEGO at Kansas City DENVER at Houston at N.Y. Giants PHILADELPHIA	. (61,940)* (69,169) (45,602) (70,291) (79,012) (49,642)
9/14 9/20 9/27 10/4 10/11 10/18	L W L L	20-24 13-10 3-23 6-29 7-44 13-9	2009 (5-11) SAN DIEGO at Kansas City DENVER at Houston at N.Y. Giants PHILADELPHIA	. (61,940)* (69,169) (45,602) (70,291) (79,012) (49,642)
9/14 9/20 9/27 10/4 10/11 10/18 10/25	L W L L W	20-24 13-10 3-23 6-29 7-44 13-9 0-38	2009 (5-11) SAN DIEGO at Kansas City DENVER at Houston at N.Y. Giants PHILADELPHIA N.Y. JETS	. (61,940)* (69,169) (45,602) (70,291) (79,012) (49,642) (39,354)
9/14 9/20 9/27 10/4 10/11 10/18 10/25 11/1	L W L L W L	20-24 13-10 3-23 6-29 7-44 13-9 0-38 16-24	2009 (5-11) SAN DIEGO at Kansas City DENVER at Houston at N.Y. Giants PHILADELPHIA N.Y. JETS at San Diego	. (61,940)* . (69,169) . (45,602) . (70,291) . (79,012) . (49,642) . (39,354) . (67,016)
9/14 9/20 9/27 10/4 10/11 10/18 10/25	L W L L W	20-24 13-10 3-23 6-29 7-44 13-9 0-38	2009 (5-11) SAN DIEGO at Kansas City DENVER at Houston at N.Y. Giants PHILADELPHIA N.Y. JETS	. (61,940)* . (69,169) . (45,602) . (70,291) . (79,012) . (49,642) . (39,354) . (67,016)
9/14 9/20 9/27 10/4 10/11 10/18 10/25 11/1 11/15	L W L L W L	20-24 13-10 3-23 6-29 7-44 13-9 0-38 16-24 10-16	2009 (5-11) SAN DIEGO at Kansas City DENVER at Houston at N.Y. Giants PHILADELPHIA N.Y. JETS at San Diego KANSAS CITY	. (61,940)* (69,169) (45,602) (70,291) (79,012) (49,642) (39,354) (67,016) (40,720)
9/14 9/20 9/27 10/4 10/11 10/18 10/25 11/1 11/15	L W L L L W	20-24 13-10 3-23 6-29 7-44 13-9 0-38 16-24 10-16 20-17	2009 (5-11) SAN DIEGO at Kansas City DENVER at Houston at N.Y. Giants PHILADELPHIA N.Y. JETS at San Diego KANSAS CITY CINCINNATI.	. (61,940)* (69,169) (45,602) (70,291) (79,012) (49,642) (39,354) (67,016) (40,720) (34,112)
9/14 9/20 9/27 10/4 10/11 10/18 10/25 11/1 11/15	L W L L W L	20-24 13-10 3-23 6-29 7-44 13-9 0-38 16-24 10-16	2009 (5-11) SAN DIEGO at Kansas City DENVER at Houston at N.Y. Giants PHILADELPHIA N.Y. JETS at San Diego KANSAS CITY	. (61,940)* (69,169) (45,602) (70,291) (79,012) (49,642) (39,354) (67,016) (40,720) (34,112)
9/14 9/20 9/27 10/4 10/11 10/18 10/25 11/1 11/15 11/22 11/26	L W L L W L L W L	20-24 13-10 3-23 6-29 7-44 13-9 0-38 16-24 10-16 20-17 7-24	2009 (5-11) SAN DIEGO at Kansas City DENVER at Houston at N.Y. Giants PHILADELPHIA N.Y. JETS at San Diego KANSAS CITY CINCINNATI at Dallas	. (61,940)* (69,169) (45,602) (70,291) (79,012) (49,642) (39,354) (67,016) (40,720) (34,112) (83,489)
9/14 9/20 9/27 10/4 10/11 10/18 10/25 11/1 11/15 11/22 11/26 12/6	L W L L W L L W	20-24 13-10 3-23 6-29 7-44 13-9 0-38 16-24 10-16 20-17 7-24 27-24	2009 (5-11) SAN DIEGO at Kansas City DENVER at Houston at N.Y. Giants PHILADELPHIA N.Y. JETS at San Diego KANSAS CITY CINCINNATI. at Dallas at Pittsburgh	. (61,940)* (69,169) (45,602) (70,291) (79,012) (49,642) (39,354) (67,016) (40,720) (34,112) (83,489) (61,820)
9/14 9/20 9/27 10/4 10/11 10/18 10/25 11/1 11/15 11/22 11/26 12/6 12/13	L W L L W L L W L	20-24 13-10 3-23 6-29 7-44 13-9 0-38 16-24 10-16 20-17 7-24	2009 (5-11) SAN DIEGO at Kansas City DENVER at Houston at N.Y. Giants PHILADELPHIA N.Y. JETS at San Diego KANSAS CITY CINCINNATI at Dallas at Pittsburgh WASHINGTON	. (61,940)* . (69,169) . (45,602) . (70,291) . (79,012) . (49,642) . (39,354) . (67,016) . (40,720) . (34,112) . (83,489) . (61,820) . (64,506)
9/14 9/20 9/27 10/4 10/11 10/18 10/25 11/1 11/15 11/22 11/26 12/6 12/13	L W L L W L L W L	20-24 13-10 3-23 6-29 7-44 13-9 0-38 16-24 10-16 20-17 7-24 27-24 13-34	2009 (5-11) SAN DIEGO at Kansas City DENVER at Houston at N.Y. Giants PHILADELPHIA N.Y. JETS at San Diego KANSAS CITY CINCINNATI at Dallas at Pittsburgh WASHINGTON	. (61,940)* . (69,169) . (45,602) . (70,291) . (79,012) . (49,642) . (39,354) . (67,016) . (40,720) . (34,112) . (83,489) . (61,820) . (64,506)
9/14 9/20 9/27 10/4 10/11 10/18 10/25 11/1 11/15 11/22 11/26 12/6 12/13 12/20	L	20-24 13-10 3-23 6-29 7-44 13-9 0-38 16-24 10-16 20-17 7-24 27-24 13-34 20-19	2009 (5-11) SAN DIEGO at Kansas City DENVER at Houston at N.Y. Giants PHILADELPHIA N.Y. JETS at San Diego KANSAS CITY CINCINNATI at Dallas at Pittsburgh WASHINGTON at Denver	. (61,940)* . (69,169) . (45,602) . (70,291) . (79,012) . (49,642) . (39,354) . (67,016) . (40,720) . (34,112) . (83,489) . (61,820) . (44,506) . (74,502)
9/14 9/20 9/27 10/4 10/11 10/18 10/25 11/1 11/15 11/22 11/26 12/6 12/13 12/20 12/27	L W L L W L W L W L W L W L	20-24 13-10 3-23 6-29 7-44 13-9 0-38 16-24 10-16 20-17 7-24 27-24 13-34 20-19 9-23	2009 (5-11) SAN DIEGO at Kansas City DENVER at Houston at N.Y. Giants PHILADELPHIA N.Y. JETS at San Diego KANSAS CITY CINCINNATI at Dallas at Pittsburgh WASHINGTON at Denver at Cleveland	. (61,940)* . (69,169) . (45,602) . (70,291) . (79,012) . (49,642) . (39,354) . (67,016) . (40,720) . (34,112) . (83,489) . (61,820) . (44,506) . (74,502) . (67,964)
9/14 9/20 9/27 10/4 10/11 10/18 10/25 11/1 11/15 11/22 11/26 12/6 12/13 12/20 12/27	L	20-24 13-10 3-23 6-29 7-44 13-9 0-38 16-24 10-16 20-17 7-24 27-24 13-34 20-19	2009 (5-11) SAN DIEGO at Kansas City DENVER at Houston at N.Y. Giants PHILADELPHIA N.Y. JETS at San Diego KANSAS CITY CINCINNATI at Dallas at Pittsburgh WASHINGTON at Denver at Cleveland	. (61,940)* . (69,169) . (45,602) . (70,291) . (79,012) . (49,642) . (39,354) . (67,016) . (40,720) . (34,112) . (83,489) . (61,820) . (44,506) . (74,502) . (67,964)
9/14 9/20 9/27 10/4 10/11 10/18 10/25 11/1 11/15 11/22 11/26 12/6 12/13 12/20	L W L L W L W L W L W L W L	20-24 13-10 3-23 6-29 7-44 13-9 0-38 16-24 10-16 20-17 7-24 27-24 13-34 20-19 9-23	2009 (5-11) SAN DIEGO at Kansas City DENVER at Houston at N.Y. Giants PHILADELPHIA N.Y. JETS at San Diego KANSAS CITY CINCINNATI at Dallas at Pittsburgh WASHINGTON at Denver at Cleveland BALTIMORE	. (61,940)* . (69,169) . (45,602) . (70,291) . (79,012) . (49,642) . (39,354) . (67,016) . (40,720) . (34,112) . (83,489) . (61,820) . (44,506) . (74,502) . (67,964) . (38,400)
9/14 9/20 9/27 10/4 10/11 10/18 10/25 11/1 11/15 11/22 11/26 12/6 12/13 12/20 12/27	L W L L W L W L W L W L W L	20-24 13-10 3-23 6-29 7-44 13-9 0-38 16-24 10-16 20-17 7-24 27-24 13-34 20-19 9-23	2009 (5-11) SAN DIEGO at Kansas City DENVER at Houston at N.Y. Giants PHILADELPHIA N.Y. JETS at San Diego KANSAS CITY CINCINNATI at Dallas at Pittsburgh WASHINGTON at Denver at Cleveland BALTIMORE	. (61,940)* . (69,169) . (45,602) . (70,291) . (79,012) . (49,642) . (39,354) . (67,016) . (40,720) . (34,112) . (83,489) . (61,820) . (44,506) . (74,502) . (67,964)

OPPONENTS BY SERIES

(League Games Only)

RAIDERS VS *ARIZONA

Daidara land sarias E 3

naiueis	leau series, 5-2
1973	Oakland 17. at St. Louis 10

1983 St. Louis 34, at Los Angeles 24 1989 at Los Angeles 16, Phoenix 14 1998 Oakland 23, at Arizona 20

2001 Arizona 34, at Oakland 31 (OT) 2002 Oakland 41, at Arizona 20

2006 at Oakland 22. Arizona 9

*Franchise in St. Louis prior to 1988; known as Phoenix Cardinals prior to 1994.

RAIDERS VS. ATLANTA

Raiders lead series, 7-5

1971 at Atlanta 24. Oakland 13 1975 at Oakland 37. Atlanta 34 (OT) 1979 at Oakland 50, Atlanta 19 1982 Los Angeles 38, at Atlanta 14 1985 Los Angeles 34, at Atlanta 24 1988 Atlanta 12, at Los Angeles 6 1991 at Atlanta 21, Los Angeles 17 1994 at Los Angeles 30. Atlanta 17 1997 Oakland 36, at Atlanta 31 2000 at Oakland 41, Atlanta 14 2004 at Atlanta 35. Oakland 10 2008 Atlanta 24, at Oakland 0

RAIDERS VS. BALTIMORE

Baltimore leads series, 5-1

at Baltimore 19, Oakland 14 1996 at Baltimore 13, Oakland 10 1998 2003 at Oakland 20, Baltimore 12 2006 at Baltimore 28, Oakland 6 2008 at Baltimore 29, Oakland 10 2009 Baltimore 21, at Oakland 13

RAIDERS VS. BUFFALO

Raiders lead series, 19-16 1960 at Buffalo 38, Oakland 9 at Oakland 20. Buffalo 7 1961 Oakland 31, at Buffalo 22 Buffalo 26, at Oakland 21 at Buffalo 14, Oakland 6 1962 Buffalo 10, at Oakland 6 1963 at Oakland 35. Buffalo 17 at Buffalo 12. Oakland 0 1964 at Buffalo 23. Oakland 20 at Oakland 16, Buffalo 13 at Buffalo 17. Oakland 12 1965 Buffalo 17, at Oakland 14 1966 Buffalo 31, at Oakland 10 1967 Oakland 24, at Buffalo 20 at Oakland 28, Buffalo 21 1968 Oakland 48, at Buffalo 6 at Oakland 13, Buffalo 10 1969 at Oakland 50. Buffalo 21 1977 at Oakland 34. Buffalo 13 1980 at Buffalo 24. Oakland 7 1983 Los Angeles 27, at Buffalo 24 1987 at Los Angeles 34, Buffalo 21 1988 at Buffalo 37, Los Angeles 21 1990 at Buffalo 38, Los Angeles 24 1991 Buffalo 30, at Los Angeles 27 (OT) 1992 at Los Angeles 20, Buffalo 3 1993 Los Angeles 25, at Buffalo 24 1998 at Buffalo 44, Oakland 21 1999 Oakland 20, at Buffalo 14 2002 Oakland 49, at Buffalo 31 2004 at Oakland 13. Buffalo 10 2005 at Oakland 38. Buffalo 17 2008 at Buffalo 24. Oakland 23

RAIDERS VS. CAROLINA

Series tied at 2-2

at Carolina 38. Oakland 14 1997 2000 at Oakland 52, Carolina 9 2004 Oakland 27, at Carolina 24 2008 Carolina 17, at Oakland 6

RAIDERS VS. CHICAGO

Series tied at 6-6

1972 at Oakland 28, Chicago 21 1976 Oakland 28, at Chicago 27 1978 Oakland 25, at Chicago 19 (OT) Chicago 23, at Oakland 6 1981 1984 at Chicago 17, Los Angeles 6 Chicago 6, at Los Angeles 3 1987 1990 at Los Angeles 24, Chicago 10 1993 Los Angeles 16, at Chicago 14 1996 at Chicago 19, Oakland 17 1999 at Oakland 24, Chicago 17 2003 at Chicago 24, Oakland 21 2007 Chicago 17, at Oakland 6

RAIDERS VS. CINCINNATI

Raiders lead series, 18-8

1991

1968 at Oakland 31, Cincinnati 10 Oakland 34, at Cincinnati 0 1969 at Cincinnati 31, Oakland 17 at Oakland 37, Cincinnati 17 1970 at Cincinnati 31, Oakland 21 1971 at Oakland 31. Cincinnati 27 1972 Oakland 20, at Cincinnati 14 1974 at Oakland 30. Cincinnati 27 1975 at Cincinnati 14. Oakland 10 1976 at Oakland 35. Cincinnati 20 1978 Oakland 34, at Cincinnati 21 1980 at Oakland 28. Cincinnati 17 1982 at Cincinnati 31, Los Angeles 17 1983 Los Angeles 20, at Cincinnati 10 1985 at Los Angeles 13, Cincinnati 6 1988 Cincinnati 45, at Los Angeles 21 1989 at Los Angeles 28, Cincinnati 7 1990 at Los Angeles 24, Cincinnati 7

Los Angeles 38, at Cincinnati 14

at Oakland 28, Buffalo 16

at Buffalo 21, Oakland 20

1972

1974

1992	at Cincinnati 24, Los Angeles 21 (OT)	1969	Oakland 24, at Denver 14
1993	at Cincinnati 16, Los Angeles 10		at Oakland 41, Denver 10
1995	Oakland 20, at Cincinnati 17	1970	at Oakland 35, Denver 23
1998	at Oakland 27, Cincinnati 10		Oakland 24, at Denver 19
2003	at Oakland 23, Cincinnati 20	1971	Oakland 27, at Denver 16
2006	at Cincinnati 27, Oakland 10		at Oakland 21, Denver 13
2009	at Oakland 20, Cincinnati 17	1972	Denver 30, at Oakland 23
			Oakland 37, at Denver 20
	ERS VS. CLEVELAND	1973	at Denver 23, Oakland 23
	rs lead series, 10-8		at Oakland 21, Denver 17
1970	at Oakland 23, Cleveland 20	1974	Oakland 28, at Denver 17
1971	Oakland 34, at Cleveland 20		Denver 20, at Oakland 17
1973	Cleveland 7, at Oakland 3	1975	Oakland 42, at Denver 17
1974	Oakland 40, at Cleveland 24		at Oakland 17, Denver 10
1975	at Oakland 38, Cleveland 17	1976	Oakland 17, at Denver 10
1977	Oakland 26, at Cleveland 10		at Oakland 19, Denver 6
1979	at Oakland 19, Cleveland 14	1977	Denver 30, at Oakland 7
1985	Los Angeles 21, at Cleveland 20		Oakland 24, at Denver 14
1986	at Los Angeles 27, Cleveland 14	1978	at Denver 14, Oakland 6
1987	Cleveland 24, at Los Angeles 17		Denver 21, at Oakland 6
1992	Cleveland 28, at Los Angeles 16	1979	at Oakland 27, Denver 3
1993	Cleveland 19, at Los Angeles 16		Oakland 14, at Denver 10
2000	at Oakland 36, Cleveland 10	1980	at Oakland 9, Denver 3
2003	at Cleveland 13, Oakland 7		Oakland 24, at Denver 21
2005	Cleveland 9, at Oakland 7	1981	at Denver 9, Oakland 7
2006	Cleveland 24, at Oakland 21		Denver 17, at Oakland 0
2007	at Oakland 26, Cleveland 24	1982	at Los Angeles 27, Denver 10
2009	at Cleveland 23, Oakland 9	1983	Los Angeles 22, at Denver 7
RAID	ERS VS. DALLAS		at Los Angeles 22, Denver 20
Raider	rs lead series, 6-4	1984	at Denver 16, Los Angeles 13
1974	at Oakland 27, Dallas 23		Denver 22, at Los Angeles 19 (OT)
1980	Dallas 19, at Oakland 13	1985	at Los Angeles 31, Denver 28 (OT)
1983	Los Angeles 40, at Dallas 38		Los Angeles 17, at Denver 14 (OT)
1986	Los Angeles 17, at Dallas 13	1986	at Denver 38, Los Angeles 36
1992	Dallas 28, at Los Angeles 13		Denver 21, at Los Angeles 10
1995	Dallas 34, at Oakland 21	1987	at Denver 30, Los Angeles 14
1998	Oakland 13, at Dallas 12		Denver 23, at Los Angeles 17
2001	at Oakland 28, Dallas 21	1988	Los Angeles 30, at Denver 27 (OT)
2005	at Oakland 19, Dallas 13		at Los Angeles 21, Denver 20
2009	at Dallas 24, Oakland 7	1989	at Denver 31, Los Angeles 21
RAID	ERS VS. DENVER		at Los Angeles 16, Denver 13 (OT)
Raider	rs lead series, 56-41-2	1990	at Los Angeles 14, Denver 9
1960	at Denver 31, Oakland 14		Los Angeles 23, at Denver 20
	at Oakland 48, Denver 10	1991	at Los Angeles 16, Denver 13
1961	at Oakland 33, Denver 19		Los Angeles 17, at Denver 16
	at Denver 27, Oakland 24	1992	at Denver, 17, Los Angeles 13
1962	at Denver 44, Oakland 7		at Los Angeles 24, Denver 0
1962	at Denver 44, Oakland 7 Denver 23, at Oakland 6	1993	Los Angeles 23, at Denver 20
		1993	
1962 1963	Denver 23, at Oakland 6 Oakland 26, at Denver 10	1993 1994	Los Angeles 23, at Denver 20
	Denver 23, at Oakland 6 Oakland 26, at Denver 10 at Oakland 35, Denver 31		Los Angeles 23, at Denver 20 at Los Angeles 33, Denver 30 (OT)
1963	Denver 23, at Oakland 6 Oakland 26, at Denver 10		Los Angeles 23, at Denver 20 at Los Angeles 33, Denver 30 (OT) Los Angeles 48, at Denver 16
1963	Denver 23, at Oakland 6 Oakland 26, at Denver 10 at Oakland 35, Denver 31 at Oakland 40, Denver 7	1994	Los Angeles 23, at Denver 20 at Los Angeles 33, Denver 30 (OT) Los Angeles 48, at Denver 16 at Los Angeles 23, Denver 13 at Denver 27, Oakland 0 Denver 31, at Oakland 28
1963 1964	Denver 23, at Oakland 6 Oakland 26, at Denver 10 at Oakland 35, Denver 31 at Oakland 40, Denver 7 at Denver 20, Oakland 20	1994	Los Angeles 23, at Denver 20 at Los Angeles 33, Denver 30 (OT) Los Angeles 48, at Denver 16 at Los Angeles 23, Denver 13 at Denver 27, Oakland 0
1963 1964	Denver 23, at Oakland 6 Oakland 26, at Denver 10 at Oakland 35, Denver 31 at Oakland 40, Denver 7 at Denver 20, Oakland 20 Oakland 28, at Denver 20	1994 1995	Los Angeles 23, at Denver 20 at Los Angeles 33, Denver 30 (OT) Los Angeles 48, at Denver 16 at Los Angeles 23, Denver 13 at Denver 27, Oakland 0 Denver 31, at Oakland 28 Denver 22, at Oakland 21 at Denver 24, Oakland 19
1963 1964 1965	Denver 23, at Oakland 6 Oakland 26, at Denver 10 at Oakland 35, Denver 31 at Oakland 40, Denver 7 at Denver 20, Oakland 20 Oakland 28, at Denver 20 at Oakland 24, Denver 13	1994 1995	Los Angeles 23, at Denver 20 at Los Angeles 33, Denver 30 (OT) Los Angeles 48, at Denver 16 at Los Angeles 23, Denver 13 at Denver 27, Oakland 0 Denver 31, at Oakland 28 Denver 22, at Oakland 21 at Denver 24, Oakland 19 at Oakland 28, Denver 25
1963 1964 1965	Denver 23, at Oakland 6 Oakland 26, at Denver 10 at Oakland 35, Denver 31 at Oakland 40, Denver 7 at Denver 20, Oakland 20 Oakland 28, at Denver 20 at Oakland 24, Denver 13 Oakland 17, at Denver 3	1994 1995 1996 1997	Los Angeles 23, at Denver 20 at Los Angeles 33, Denver 30 (OT) Los Angeles 48, at Denver 16 at Los Angeles 23, Denver 13 at Denver 27, Oakland 0 Denver 31, at Oakland 28 Denver 22, at Oakland 21 at Denver 24, Oakland 19 at Oakland 28, Denver 25 at Denver 31, Oakland 3
1963 1964 1965 1966	Denver 23, at Oakland 6 Oakland 26, at Denver 10 at Oakland 35, Denver 31 at Oakland 40, Denver 7 at Denver 20, Oakland 20 Oakland 28, at Denver 20 at Oakland 24, Denver 13 Oakland 17, at Denver 3 at Oakland 28, Denver 10	1994 1995 1996	Los Angeles 23, at Denver 20 at Los Angeles 33, Denver 30 (OT) Los Angeles 48, at Denver 16 at Los Angeles 23, Denver 13 at Denver 27, Oakland 0 Denver 31, at Oakland 28 Denver 22, at Oakland 21 at Denver 24, Oakland 19 at Oakland 28, Denver 25 at Denver 31, Oakland 3 Denver 34, at Oakland 17
1963 1964 1965 1966	Denver 23, at Oakland 6 Oakland 26, at Denver 10 at Oakland 35, Denver 31 at Oakland 40, Denver 7 at Denver 20, Oakland 20 Oakland 28, at Denver 20 at Oakland 24, Denver 13 Oakland 17, at Denver 3 at Oakland 28, Denver 10 at Oakland 51, Denver 0	1994 1995 1996 1997 1998	Los Angeles 23, at Denver 20 at Los Angeles 33, Denver 30 (OT) Los Angeles 48, at Denver 16 at Los Angeles 23, Denver 13 at Denver 27, Oakland 0 Denver 31, at Oakland 28 Denver 22, at Oakland 21 at Denver 24, Oakland 19 at Oakland 28, Denver 25 at Denver 31, Oakland 3 Denver 34, at Oakland 17 at Denver 40, Oakland 14
1963 1964 1965 1966 1967	Denver 23, at Oakland 6 Oakland 26, at Denver 10 at Oakland 35, Denver 31 at Oakland 40, Denver 7 at Denver 20, Oakland 20 Oakland 28, at Denver 20 at Oakland 24, Denver 13 Oakland 17, at Denver 3 at Oakland 28, Denver 10 at Oakland 51, Denver 0 Oakland 21, at Denver 17	1994 1995 1996 1997	Los Angeles 23, at Denver 20 at Los Angeles 33, Denver 30 (OT) Los Angeles 48, at Denver 16 at Los Angeles 23, Denver 13 at Denver 27, Oakland 0 Denver 31, at Oakland 28 Denver 22, at Oakland 21 at Denver 24, Oakland 19 at Oakland 28, Denver 25 at Denver 31, Oakland 3 Denver 34, at Oakland 17 at Denver 40, Oakland 14 Denver 16, at Oakland 13
1963 1964 1965 1966 1967	Denver 23, at Oakland 6 Oakland 26, at Denver 10 at Oakland 35, Denver 31 at Oakland 40, Denver 7 at Denver 20, Oakland 20 Oakland 28, at Denver 20 at Oakland 24, Denver 13 Oakland 17, at Denver 3 at Oakland 28, Denver 10 at Oakland 51, Denver 0 Oakland 21, at Denver 17 Oakland 43, at Denver 7	1994 1995 1996 1997 1998	Los Angeles 23, at Denver 20 at Los Angeles 33, Denver 30 (OT) Los Angeles 48, at Denver 16 at Los Angeles 23, Denver 13 at Denver 27, Oakland 0 Denver 31, at Oakland 28 Denver 22, at Oakland 21 at Denver 24, Oakland 19 at Oakland 28, Denver 25 at Denver 31, Oakland 3 Denver 34, at Oakland 17 at Denver 40, Oakland 14

2000	Denver 33, at Oakland 24	1995	at Oakland 30, Indianapolis 17
	at Denver 27, Oakland 24	2000	Oakland 38, at Indianapolis 31
2001	at Oakland 38, Denver 28	2001	Oakland 23, at Indianapolis 18
	at Denver 23, Oakland 17	2004	at Indianapolis 35, Oakland 14
2002	Oakland 34, at Denver 10	2007	Indianapolis 21, at Oakland 14
	at Oakland 28, Denver 16	*Franc	hise in Baltimore prior to 1984.
2003	at Denver 31, Oakland 10	RAID	ERS VS. JACKSONVILLE
	Denver 22, at Oakland 8	Jackso	onville leads series, 3-1
2004	Denver 31, at Oakland 3	1996	at Oakland 17, Jacksonville 3
0005	Oakland 25, at Denver 24	1997	Jacksonville 20, at Oakland 9
2005	Denver 31, at Oakland 17	2004	Jacksonville 13, at Oakland 6
2006	at Denver 22, Oakland 3 at Denver 13, Oakland 3	2007	at Jacksonville 49, Oakland 11
2000	Denver 17, at Oakland 13	RAID	ERS VS. *KANSAS CITY
2007	at Denver 23, Oakland 20 (OT)	Kansa	s City leads series, 52-45-2
2007	at Oakland 34, Denver 20	1960	Dallas 34, at Oakland 16
2008	Denver 41, at Oakland 14		Oakland 20, at Dallas 19
	Oakland 31, at Denver 10	1961	Dallas 42, at Oakland 35
2009	Denver 23, at Oakland 3		at Dallas 43, Oakland 11
	Oakland 20, at Denver 19	1962	Dallas 26, at Oakland 16
DAID	ERS VS. DETROIT		at Dallas 35, Oakland 7
	rs lead series. 6-4	1963	at Oakland 10, Kansas City 7
1970	at Detroit 28, Oakland 14		Oakland 22, at Kansas City 7
1974	at Oakland 35, Detroit 13	1964	Kansas City 21, at Oakland 9
1978	at Oakland 29, Detroit 17	1005	at Kansas City 42, Oakland 7
1981	at Detroit 16, Oakland 0	1965	at Oakland 37, Kansas City 10
1984	Los Angeles 24, at Detroit 3	1966	at Kansas Clty 14, Oakland 7 Kansas City 32, at Oakland 10
1987	at Los Angeles 27, Detroit 7	1900	Oakland 34, at Kansas City 13
1990	Los Angeles 38, at Detroit 31	1967	at Oakland 23, Kansas City 21
1996	at Oakland 37, Detroit 21	1007	Oakland 44, at Kansas City 22
2003	at Detroit 23, Oakland 13	1968	at Kansas City 24, Oakland 10
2007	Detroit 36, at Oakland 21		at Oakland 38, Kansas City 21
RAID	ERS VS. GREEN BAY	1969	Oakland 27, at Kansas City 24
Series	tied at 5-5		at Oakland 10, Kansas City 6
1972	Oakland 20, at Green Bay 14	1970	Oakland 17, at Kansas City 17
1976	at Oakland 18, Green Bay 14		at Oakland 20, Kansas City 6
1978	Oakland 28, at Green Bay 3	1971	at Oakland 20, Kansas City 20
1984	at Los Angeles 28, Green Bay 7		at Kansas City 16, Oakland 14
1987	Los Angeles 20, at Green Bay 0	1972	at Kansas City 27, Oakland 14
1990	Green Bay 29, at Los Angeles 16	4070	at Oakland 26, Kansas City 3
1993	at Green Bay 28, Los Angeles 0	1973	at Kansas City 16, Oakland 3
1999	at Green Bay 28, Oakland 24 Green Bay 41, at Oakland 7	1074	at Oakland 37, Kansas City 7
2003 2007	at Green Bay 38, Oakland 7	1974	at Oakland 27, Kansas City 7 Oakland 7, at Kansas City 6
		1975	at Kansas City 42, Oakland 10
	ERS VS. HOUSTON	1975	at Oakland 28, Kansas City 20
	on leads series, 4-1	1976	Oakland 24, at Kansas City 21
2004	at Houston 30, Oakland 17		at Oakland 21, Kansas City 10
2006	Houston 23, at Oakland 14	1977	Oakland 37, at Kansas City 28
2007 2008	Houston 24, at Oakland 17		at Oakland 21, Kansas City 20
2009	at Oakland 27, Houston 16 at Houston 29, Oakland 6	1978	at Oakland 28, Kansas City 6
			Oakland 20, at Kansas City 10
	ERS VS. *INDIANAPOLIS	1979	at Kansas City 35, Oakland 7
	rs lead series, 7-4		Kansas City 24, at Oakland 21
1971	Baltimore 37, at Oakland 14	1980	Oakland 27, at Kansas City 14
1973	Oakland 34, at Baltimore 21		Kansas City 31, at Oakland 17
1975	Oakland 31, at Baltimore 20	1981	at Kansas City 27, Oakland 0
1984 1986	at Los Angeles 21, Indianapolis 7 Indianapolis 30, at Los Angeles 24	1000	Kansas City 28, at Oakland 17
1900	at Los Angeles 16 Indiananolis 0	1982	Los Angeles 21, at Kansas City 1

at Los Angeles 16, Indianapolis 0

1991

1983	at Los Angeles 21, Kansas City 20	1969	at Oakland 20, Miami 17
1984	Los Angeles 23, at Kansas City 20	1070	Oakland 20, at Miami 20
1984	Los Angeles 22, at Kansas City 20	1970 1973	at Miami 20, Oakland 13 at Oakland 12, Miami 7
1985	at Los Angeles 17, Kansas City 7 at Kansas City 36, Los Angeles 20	1975	Oakland 31, at Miami 21
1900	at Los Angeles 19, Kansas City 10	1978	at Miami 23, Oakland 6
1986	Los Angeles 24, at Kansas City 17	1979	at Oakland 13, Miami 3
1900	Kansas City 20, at Los Angeles 17	1980	at Oakland 16, Miami 10
1987	at Los Angeles 35, Kansas City 17	1981	Oakland 33, at Miami 17
1307	at Kansas City 16, Los Angeles 10	1983	at Los Angeles 27, Miami 14
1988	Los Angeles 27, at Kansas City 17	1984	Los Angeles 45, at Miami 34
1000	at Los Angeles 17, Kansas City 10	1986	Los Angeles 30, at Miami 28
1989	at Kansas City 24, Los Angeles 19	1988	Miami 24, at Los Angeles 14
.000	at Los Angeles 20, Kansas City 14	1990	Los Angeles 13, at Miami 10
1990	at Kansas City 9, Los Angeles 7	1992	at Miami 20, Los Angeles 7
.000	Kansas City 27, at Los Angeles 24	1994	at Miami 20, Los Angeles 17 (OT)
1991	at Kansas City 24, Los Angeles 21	1996	at Oakland 17, Miami 7
	Kansas City 27, at Los Angeles 21	1997	Miami 34, at Oakland 16
1992	at Kansas City 27, Los Angeles 7	1998	Miami 27, at Oakland 17
	at Los Angeles 28, Kansas City 7	1999	Miami 16, at Oakland 9
1993	at Kansas City 24, Los Angeles 9	2001	at Miami 18, Oakland 15
	Kansas Clty 31, at Los Angeles 20	2002	at Miami 23, Oakland 17
1994	at Kansas City 13, Los Angeles 3	2005	Miami 33, at Oakland 21
	Kansas City 19, at Los Angeles 9	2007	Oakland 35, at Miami 17
1995	at Kansas City 23, Oakland 17 (OT)	2008	at Miami 17, Oakland 15
	Kansas City 29, at Oakland 23	RAID	ERS VS. MINNESOTA
1996	at Kansas City 19, Oakland 3		rs lead series, 8-4
	at Oakland 26, Kansas City 7	1973	at Minnesota 24, Oakland 16
1997	Kansas City 28, at Oakland 27	1977	at Oakland 35, Minnesota 13
	at Kansas City 30, Oakland 0	1978	at Oakland 27, Minnesota 20
1998	at Kansas City 28, Oakland 8	1981	Oakland 36, at Minnesota 10
	Kansas City 31, at Oakland 24	1984	at Los Angeles 23, Minnesota 20
1999	Kansas City 37, at Oakland 34	1987	at Minnesota 31, Los Angeles 20
	Oakland 41, at Kansas City 38 (OT)		Los Angeles 28, at Minnesota 24
		1990	LOS Aligeles 20, al Millilesola 24
2000	Oakland 20, at Kansas City 17	1990 1993	at Los Angeles 24, Minnesota 7
	Oakland 20, at Kansas City 17 at Oakland 49, Kansas City 31		
2000 2001	Oakland 20, at Kansas City 17 at Oakland 49, Kansas City 31 Oakland 27, at Kansas City 24	1993	at Los Angeles 24, Minnesota 7
2001	Oakland 20, at Kansas City 17 at Oakland 49, Kansas City 31 Oakland 27, at Kansas City 24 at Oakland 28, Kansas City 26	1993 1996	at Los Angeles 24, Minnesota 7 Minnesota 16, at Oakland 13 (OT)
	Oakland 20, at Kansas City 17 at Oakland 49, Kansas City 31 Oakland 27, at Kansas City 24 at Oakland 28, Kansas City 26 at Kansas City 20, Oakland 10	1993 1996 1999	at Los Angeles 24, Minnesota 7 Minnesota 16, at Oakland 13 (OT) Oakland 22, at Minnesota 17
2001 2002	Oakland 20, at Kansas City 17 at Oakland 49, Kansas City 31 Oakland 27, at Kansas City 24 at Oakland 28, Kansas City 26 at Kansas City 20, Oakland 10 at Oakland 24, Kansas City 0	1993 1996 1999 2003 2007	at Los Angeles 24, Minnesota 7 Minnesota 16, at Oakland 13 (OT) Oakland 22, at Minnesota 17 at Oakland 28, Minnesota 18
2001	Oakland 20, at Kansas City 17 at Oakland 49, Kansas City 31 Oakland 27, at Kansas City 24 at Oakland 28, Kansas City 26 at Kansas City 20, Oakland 10 at Oakland 24, Kansas City 0 Kansas City 17, at Oakland 10	1993 1996 1999 2003 2007	at Los Angeles 24, Minnesota 7 Minnesota 16, at Oakland 13 (OT) Oakland 22, at Minnesota 17 at Oakland 28, Minnesota 18 at Minnesota 29, Oakland 22
2001 2002 2003	Oakland 20, at Kansas City 17 at Oakland 49, Kansas City 31 Oakland 27, at Kansas City 24 at Oakland 28, Kansas City 26 at Kansas City 20, Oakland 10 at Oakland 24, Kansas City 0 Kansas City 17, at Oakland 10 at Kansas City 27, Oakland 24	1993 1996 1999 2003 2007	at Los Angeles 24, Minnesota 7 Minnesota 16, at Oakland 13 (OT) Oakland 22, at Minnesota 17 at Oakland 28, Minnesota 18 at Minnesota 29, Oakland 22 ERS VS. *NEW ENGLAND
2001 2002	Oakland 20, at Kansas City 17 at Oakland 49, Kansas City 31 Oakland 27, at Kansas City 24 at Oakland 28, Kansas City 26 at Kansas City 20, Oakland 10 at Oakland 24, Kansas City 0 Kansas City 17, at Oakland 10 at Kansas City 27, Oakland 24 Kansas City 34, at Oakland 27	1993 1996 1999 2003 2007 RAID Series	at Los Angeles 24, Minnesota 7 Minnesota 16, at Oakland 13 (OT) Oakland 22, at Minnesota 17 at Oakland 28, Minnesota 18 at Minnesota 29, Oakland 22 ERS VS. *NEW ENGLAND tied at 14-14-1
2001 2002 2003 2004	Oakland 20, at Kansas City 17 at Oakland 49, Kansas City 31 Oakland 27, at Kansas City 24 at Oakland 28, Kansas City 26 at Kansas City 20, Oakland 10 at Oakland 24, Kansas City 0 Kansas City 17, at Oakland 10 at Kansas City 27, Oakland 24 Kansas City 34, at Oakland 27 at Kansas City 31, Oakland 30	1993 1996 1999 2003 2007 RAID Series	at Los Angeles 24, Minnesota 7 Minnesota 16, at Oakland 13 (OT) Oakland 22, at Minnesota 17 at Oakland 28, Minnesota 18 at Minnesota 29, Oakland 22 ERS VS. *NEW ENGLAND tied at 14-14-1 at Oakland 27, Boston 14
2001 2002 2003	Oakland 20, at Kansas City 17 at Oakland 49, Kansas City 31 Oakland 27, at Kansas City 24 at Oakland 28, Kansas City 26 at Kansas City 20, Oakland 10 at Oakland 24, Kansas City 0 Kansas City 17, at Oakland 10 at Kansas City 27, Oakland 24 Kansas City 34, at Oakland 27 at Kansas City 31, Oakland 30 Kansas City 23, at Oakland 17	1993 1996 1999 2003 2007 RAID Series 1960	at Los Angeles 24, Minnesota 7 Minnesota 16, at Oakland 13 (OT) Oakland 22, at Minnesota 17 at Oakland 28, Minnesota 18 at Minnesota 29, Oakland 22 ERS VS. *NEW ENGLAND tied at 14-14-1 at Oakland 27, Boston 14 at Boston 34, Oakland 28
2001 2002 2003 2004	Oakland 20, at Kansas City 17 at Oakland 49, Kansas City 31 Oakland 27, at Kansas City 24 at Oakland 28, Kansas City 26 at Kansas City 20, Oakland 10 at Oakland 24, Kansas City 0 Kansas City 17, at Oakland 10 at Kansas City 27, Oakland 24 Kansas City 34, at Oakland 27 at Kansas City 31, Oakland 30	1993 1996 1999 2003 2007 RAID Series 1960	at Los Angeles 24, Minnesota 7 Minnesota 16, at Oakland 13 (OT) Oakland 22, at Minnesota 17 at Oakland 28, Minnesota 18 at Minnesota 29, Oakland 22 ERS VS. *NEW ENGLAND Itied at 14-14-1 at Oakland 27, Boston 14 at Boston 34, Oakland 28 at Boston 20, Oakland 17
2001 2002 2003 2004 2005	Oakland 20, at Kansas City 17 at Oakland 49, Kansas City 31 Oakland 27, at Kansas City 24 at Oakland 28, Kansas City 26 at Kansas City 20, Oakland 10 at Oakland 24, Kansas City 0 Kansas City 17, at Oakland 10 at Kansas City 27, Oakland 24 Kansas City 34, at Oakland 27 at Kansas City 34, at Oakland 30 Kansas City 23, at Oakland 17 at Kansas City 27, Oakland 23 at Kansas City 17, Oakland 23 at Kansas City 17, Oakland 13	1993 1996 1999 2003 2007 RAID Series 1960	at Los Angeles 24, Minnesota 7 Minnesota 16, at Oakland 13 (OT) Oakland 22, at Minnesota 17 at Oakland 28, Minnesota 18 at Minnesota 29, Oakland 22 ERS VS. *NEW ENGLAND tied at 14-14-1 at Oakland 27, Boston 14 at Boston 34, Oakland 28 at Boston 20, Oakland 17 Boston 35, at Oakland 21 at Boston 26, Oakland 16 at Oakland 20, Boston 0
2001 2002 2003 2004 2005	Oakland 20, at Kansas City 17 at Oakland 49, Kansas City 31 Oakland 27, at Kansas City 24 at Oakland 28, Kansas City 26 at Kansas City 20, Oakland 10 at Oakland 24, Kansas City 0 Kansas City 17, at Oakland 10 at Kansas City 27, Oakland 24 Kansas City 34, at Oakland 27 at Kansas City 31, Oakland 30 Kansas City 23, at Oakland 17 at Kansas City 27, Oakland 23	1993 1996 1999 2003 2007 RAID Series 1960	at Los Angeles 24, Minnesota 7 Minnesota 16, at Oakland 13 (OT) Oakland 22, at Minnesota 17 at Oakland 28, Minnesota 18 at Minnesota 29, Oakland 22 ERS VS. *NEW ENGLAND Itied at 14-14-1 at Oakland 27, Boston 14 at Boston 34, Oakland 28 at Boston 20, Oakland 17 Boston 35, at Oakland 21 at Boston 26, Oakland 16
2001 2002 2003 2004 2005 2006	Oakland 20, at Kansas City 17 at Oakland 49, Kansas City 31 Oakland 27, at Kansas City 24 at Oakland 28, Kansas City 26 at Kansas City 20, Oakland 10 at Oakland 24, Kansas City 0 Kansas City 17, at Oakland 10 at Kansas City 27, Oakland 24 Kansas City 34, at Oakland 27 at Kansas City 31, Oakland 30 Kansas City 23, at Oakland 17 at Kansas City 27, Oakland 23 at Kansas City 27, Oakland 23 at Kansas City 17, Oakland 13 Kansas City 20, at Oakland 9	1993 1996 1999 2003 2007 RAID Series 1960 1961	at Los Angeles 24, Minnesota 7 Minnesota 16, at Oakland 13 (OT) Oakland 22, at Minnesota 17 at Oakland 28, Minnesota 18 at Minnesota 29, Oakland 22 ERS VS. *NEW ENGLAND tied at 14-14-1 at Oakland 27, Boston 14 at Boston 34, Oakland 28 at Boston 20, Oakland 17 Boston 35, at Oakland 21 at Boston 26, Oakland 16 at Oakland 20, Boston 0
2001 2002 2003 2004 2005 2006	Oakland 20, at Kansas City 17 at Oakland 49, Kansas City 31 Oakland 27, at Kansas City 24 at Oakland 28, Kansas City 26 at Kansas City 20, Oakland 10 at Oakland 24, Kansas City 0 Kansas City 27, Oakland 10 at Kansas City 27, Oakland 24 Kansas City 31, Oakland 27 at Kansas City 31, Oakland 30 Kansas City 23, at Oakland 17 at Kansas City 27, Oakland 23 at Kansas City 27, Oakland 13 Kansas City 20, at Oakland 13 Kansas City 20, at Oakland 9 Kansas City 12, at Oakland 9 Kansas City 12, at Oakland 10	1993 1996 1999 2003 2007 RAID Series 1960 1961	at Los Angeles 24, Minnesota 7 Minnesota 16, at Oakland 13 (OT) Oakland 22, at Minnesota 17 at Oakland 28, Minnesota 18 at Minnesota 29, Oakland 22 ERS VS. *NEW ENGLAND tied at 14-14-1 at Oakland 27, Boston 14 at Boston 34, Oakland 28 at Boston 20, Oakland 17 Boston 35, at Oakland 21 at Boston 26, Oakland 16 at Oakland 20, Boston 0 Boston 20, at Oakland 14 at Boston 20, Oakland 14 at Boston 20, Oakland 14 Boston 17, at Oakland 14
2001 2002 2003 2004 2005 2006 2007	Oakland 20, at Kansas City 17 at Oakland 49, Kansas City 31 Oakland 27, at Kansas City 24 at Oakland 28, Kansas City 26 at Kansas City 20, Oakland 10 at Oakland 24, Kansas City 0 Kansas City 17, at Oakland 10 at Kansas City 27, Oakland 24 Kansas City 34, at Oakland 27 at Kansas City 31, Oakland 30 Kansas City 23, at Oakland 17 at Kansas City 27, Oakland 23 at Kansas City 27, Oakland 23 at Kansas City 17, Oakland 13 Kansas City 20, at Oakland 9 Kansas City 12, at Oakland 10 Oakland 20, at Kansas City 17	1993 1996 1999 2003 2007 RAID Series 1960 1961 1962	at Los Angeles 24, Minnesota 7 Minnesota 16, at Oakland 13 (OT) Oakland 22, at Minnesota 17 at Oakland 28, Minnesota 18 at Minnesota 29, Oakland 22 ERS VS. *NEW ENGLAND tied at 14-14-1 at Oakland 27, Boston 14 at Boston 34, Oakland 28 at Boston 20, Oakland 17 Boston 35, at Oakland 21 at Boston 26, Oakland 16 at Oakland 20, Boston 0 Boston 20, at Oakland 14 at Boston 20, Oakland 14 at Boston 17, at Oakland 14 Oakland 43, at Boston 43
2001 2002 2003 2004 2005 2006 2007	Oakland 20, at Kansas City 17 at Oakland 49, Kansas City 31 Oakland 27, at Kansas City 24 at Oakland 28, Kansas City 26 at Kansas City 20, Oakland 10 at Oakland 24, Kansas City 0 Kansas City 17, at Oakland 10 at Kansas City 27, Oakland 24 Kansas City 34, at Oakland 27 at Kansas City 31, Oakland 30 Kansas City 23, at Oakland 17 at Kansas City 27, Oakland 23 at Kansas City 17, Oakland 23 at Kansas City 17, Oakland 9 Kansas City 12, at Oakland 9 Kansas City 12, at Oakland 10 Oakland 20, at Kansas City 17 Oakland 10 Oakland 23, at Kansas City 8	1993 1996 1999 2003 2007 RAID Series 1960 1961 1962	at Los Angeles 24, Minnesota 7 Minnesota 16, at Oakland 13 (OT) Oakland 22, at Minnesota 17 at Oakland 28, Minnesota 18 at Minnesota 29, Oakland 22 ERS VS. *NEW ENGLAND Itied at 14-14-1 at Oakland 27, Boston 14 at Boston 34, Oakland 28 at Boston 20, Oakland 17 Boston 35, at Oakland 21 at Boston 26, Oakland 16 at Oakland 20, Boston 0 Boston 20, at Oakland 14 at Boston 17, at Oakland 14 Oakland 43, at Boston 43 Oakland 43, at Boston 43 Oakland 24, at Boston 10
2001 2002 2003 2004 2005 2006 2007 2008	Oakland 20, at Kansas City 17 at Oakland 49, Kansas City 31 Oakland 27, at Kansas City 24 at Oakland 28, Kansas City 26 at Kansas City 20, Oakland 10 at Oakland 24, Kansas City 0 Kansas City 17, at Oakland 10 at Kansas City 27, Oakland 24 Kansas City 31, Oakland 27 at Kansas City 31, Oakland 30 Kansas City 23, at Oakland 17 at Kansas City 27, Oakland 23 at Kansas City 17, Oakland 23 at Kansas City 17, Oakland 9 Kansas City 12, at Oakland 10 Oakland 20, at Kansas City 17 Oakland 10 Oakland 23, at Kansas City 8 Kansas City 20, at Oakland 13	1993 1996 1999 2003 2007 RAID Series 1960 1961 1962 1963 1964 1964	at Los Angeles 24, Minnesota 7 Minnesota 16, at Oakland 13 (OT) Oakland 22, at Minnesota 17 at Oakland 28, Minnesota 18 at Minnesota 29, Oakland 22 ERS VS. *NEW ENGLAND Itied at 14-14-1 at Oakland 27, Boston 14 at Boston 34, Oakland 28 at Boston 20, Oakland 17 Boston 35, at Oakland 21 at Boston 26, Oakland 16 at Oakland 20, Boston 0 Boston 20, at Oakland 14 at Boston 20, Oakland 14 Doston 17, at Oakland 14 Oakland 43, at Boston 43 Oakland 24, at Boston 10 at Oakland 30, Boston 21
2001 2002 2003 2004 2005 2006 2007 2008 2009	Oakland 20, at Kansas City 17 at Oakland 49, Kansas City 31 Oakland 27, at Kansas City 24 at Oakland 28, Kansas City 26 at Kansas City 20, Oakland 10 at Oakland 24, Kansas City 0 Kansas City 17, at Oakland 10 at Kansas City 17, at Oakland 24 Kansas City 31, Oakland 27 at Kansas City 31, Oakland 30 Kansas City 23, at Oakland 17 at Kansas City 27, Oakland 23 at Kansas City 17, Oakland 13 Kansas City 20, at Oakland 9 Kansas City 12, at Oakland 10 Oakland 20, at Kansas City 17 Oakland 10 Oakland 23, at Kansas City 8 Kansas City 20, at Oakland 13 Oakland 23, at Kansas City 8 Kansas City 20, at Oakland 13 Oakland 13, at Kansas City 10	1993 1996 1999 2003 2007 RAID Series 1960 1961 1962 1963 1964 1965	at Los Angeles 24, Minnesota 7 Minnesota 16, at Oakland 13 (OT) Oakland 22, at Minnesota 17 at Oakland 28, Minnesota 18 at Minnesota 29, Oakland 22 ERS VS. *NEW ENGLAND tited at 14-14-1 at Oakland 27, Boston 14 at Boston 34, Oakland 28 at Boston 20, Oakland 17 Boston 35, at Oakland 21 at Boston 26, Oakland 16 at Oakland 20, Boston 0 Boston 20, at Oakland 14 at Boston 20, Oakland 14 Boston 17, at Oakland 14 Oakland 43, at Boston 43 Oakland 24, at Boston 10 at Oakland 30, Boston 21 at Boston 24, Oakland 21
2001 2002 2003 2004 2005 2006 2007 2008 2009 *Know	Oakland 20, at Kansas City 17 at Oakland 49, Kansas City 31 Oakland 27, at Kansas City 24 at Oakland 28, Kansas City 26 at Kansas City 20, Oakland 10 at Oakland 24, Kansas City 0 Kansas City 17, at Oakland 10 at Kansas City 17, at Oakland 24 Kansas City 17, Oakland 24 Kansas City 31, Oakland 27 at Kansas City 31, Oakland 30 Kansas City 23, at Oakland 17 at Kansas City 27, Oakland 23 at Kansas City 17, Oakland 13 Kansas City 17, Oakland 13 Kansas City 12, at Oakland 9 Kansas City 12, at Oakland 10 Oakland 20, at Kansas City 17 Oakland 23, at Kansas City 8 Kansas City 20, at Oakland 13 Oakland 13, at Kansas City 10 Kansas City 16, at Oakland 10	1993 1996 1999 2003 2007 RAID Series 1960 1961 1962 1963 1964 1964	at Los Angeles 24, Minnesota 7 Minnesota 16, at Oakland 13 (OT) Oakland 22, at Minnesota 17 at Oakland 28, Minnesota 18 at Minnesota 29, Oakland 22 ERS VS. *NEW ENGLAND tied at 14-14-1 at Oakland 27, Boston 14 at Boston 34, Oakland 28 at Boston 20, Oakland 17 Boston 35, at Oakland 21 at Boston 26, Oakland 16 at Oakland 20, Boston 0 Boston 20, at Oakland 14 at Boston 20, Oakland 14 Boston 17, at Oakland 14 Oakland 43, at Boston 43 Oakland 24, at Boston 10 at Oakland 30, Boston 21 at Boston 24, Oakland 21 at Boston 24, Oakland 21 at Oakland 35, Boston 7
2001 2002 2003 2004 2005 2006 2007 2008 2009 *Know	Oakland 20, at Kansas City 17 at Oakland 49, Kansas City 31 Oakland 27, at Kansas City 24 at Oakland 28, Kansas City 26 at Kansas City 20, Oakland 10 at Oakland 24, Kansas City 0 Kansas City 17, at Oakland 10 at Kansas City 17, at Oakland 24 Kansas City 27, Oakland 24 Kansas City 31, Oakland 27 at Kansas City 31, Oakland 30 Kansas City 23, at Oakland 17 at Kansas City 27, Oakland 23 at Kansas City 17, Oakland 13 Kansas City 17, Oakland 13 Kansas City 20, at Oakland 9 Kansas City 12, at Oakland 10 Oakland 20, at Kansas City 17 Oakland 23, at Kansas City 8 Kansas City 20, at Oakland 13 Oakland 13, at Kansas City 10 Kansas City 16, at Oakland 10 mas Dallas Texans prior to 1963.	1993 1996 1999 2003 2007 RAID Series 1960 1961 1962 1963 1964 1965 1966 1967	at Los Angeles 24, Minnesota 7 Minnesota 16, at Oakland 13 (OT) Oakland 22, at Minnesota 17 at Oakland 28, Minnesota 18 at Minnesota 29, Oakland 22 ERS VS. *NEW ENGLAND tied at 14-14-1 at Oakland 27, Boston 14 at Boston 34, Oakland 28 at Boston 20, Oakland 17 Boston 35, at Oakland 17 Boston 35, at Oakland 16 at Oakland 20, Boston 0 Boston 20, at Oakland 14 at Boston 20, Oakland 14 at Boston 17, at Oakland 14 Oakland 43, at Boston 43 Oakland 24, at Boston 10 at Oakland 30, Boston 21 at Boston 24, Oakland 21 at Oakland 35, Boston 7 Oakland 48, at Boston 14
2001 2002 2003 2004 2005 2006 2007 2008 2009 *Know	Oakland 20, at Kansas City 17 at Oakland 49, Kansas City 31 Oakland 27, at Kansas City 24 at Oakland 28, Kansas City 26 at Kansas City 20, Oakland 10 at Oakland 24, Kansas City 0 Kansas City 17, at Oakland 10 at Kansas City 17, at Oakland 24 Kansas City 31, Oakland 27 at Kansas City 31, Oakland 27 at Kansas City 31, Oakland 30 Kansas City 23, at Oakland 17 at Kansas City 27, Oakland 23 at Kansas City 17, Oakland 23 at Kansas City 17, Oakland 13 Kansas City 20, at Oakland 9 Kansas City 12, at Oakland 10 Oakland 20, at Kansas City 17 Oakland 23, at Kansas City 8 Kansas City 20, at Oakland 13 Oakland 23, at Kansas City 8 Kansas City 16, at Oakland 10 rn as Dallas Texans prior to 1963. ERS VS. MIAMI rs lead series, 16-12-1	1993 1996 1999 2003 2007 RAID Series 1960 1961 1962 1963 1964 1965 1966 1967	at Los Angeles 24, Minnesota 7 Minnesota 16, at Oakland 13 (OT) Oakland 22, at Minnesota 17 at Oakland 28, Minnesota 18 at Minnesota 29, Oakland 22 ERS VS. *NEW ENGLAND tied at 14-14-1 at Oakland 27, Boston 14 at Boston 34, Oakland 28 at Boston 20, Oakland 17 Boston 35, at Oakland 21 at Boston 26, Oakland 16 at Oakland 20, Boston 0 Boston 20, at Oakland 14 at Boston 20, Oakland 14 Boston 17, at Oakland 14 Oakland 43, at Boston 43 Oakland 24, at Boston 10 at Oakland 30, Boston 21 at Boston 24, Oakland 21 at Boston 24, Oakland 21 at Oakland 35, Boston 7 Oakland 48, at Boston 14 at Oakland 48, at Boston 14 at Oakland 48, at Boston 14 at Oakland 48, at Boston 14
2001 2002 2003 2004 2005 2006 2007 2008 2009 *Know RAID Raider	Oakland 20, at Kansas City 17 at Oakland 49, Kansas City 31 Oakland 27, at Kansas City 24 at Oakland 28, Kansas City 26 at Kansas City 20, Oakland 10 at Oakland 24, Kansas City 0 Kansas City 17, at Oakland 10 at Kansas City 17, at Oakland 24 Kansas City 27, Oakland 24 Kansas City 31, Oakland 27 at Kansas City 31, Oakland 30 Kansas City 23, at Oakland 17 at Kansas City 27, Oakland 23 at Kansas City 17, Oakland 13 Kansas City 17, Oakland 13 Kansas City 20, at Oakland 9 Kansas City 12, at Oakland 10 Oakland 20, at Kansas City 17 Oakland 23, at Kansas City 8 Kansas City 20, at Oakland 13 Oakland 13, at Kansas City 10 Kansas City 16, at Oakland 10 mas Dallas Texans prior to 1963.	1993 1996 1999 2003 2007 RAID Series 1960 1961 1962 1963 1964 1965 1966 1967	at Los Angeles 24, Minnesota 7 Minnesota 16, at Oakland 13 (OT) Oakland 22, at Minnesota 17 at Oakland 28, Minnesota 18 at Minnesota 29, Oakland 22 ERS VS. *NEW ENGLAND tied at 14-14-1 at Oakland 27, Boston 14 at Boston 34, Oakland 28 at Boston 20, Oakland 17 Boston 35, at Oakland 21 at Boston 26, Oakland 16 at Oakland 20, Boston 0 Boston 20, at Oakland 14 at Boston 20, Oakland 14 doston 17, at Oakland 14 Oakland 43, at Boston 43 Oakland 24, at Boston 10 at Oakland 30, Boston 21 at Boston 24, Oakland 21 at Boston 24, Oakland 21 at Oakland 35, Boston 7 Oakland 48, at Boston 14 at Oakland 48, at Boston 14 at Oakland 48, at Boston 14 at Oakland 48, at Boston 10 Oakland 38, at Boston 10
2001 2002 2003 2004 2005 2006 2007 2008 2009 *Know RAID Raider	Oakland 20, at Kansas City 17 at Oakland 49, Kansas City 31 Oakland 27, at Kansas City 24 at Oakland 28, Kansas City 26 at Kansas City 20, Oakland 10 at Oakland 24, Kansas City 0 Kansas City 17, at Oakland 10 at Kansas City 27, Oakland 24 Kansas City 31, Oakland 27 at Kansas City 31, Oakland 27 at Kansas City 31, Oakland 30 Kansas City 23, at Oakland 17 at Kansas City 27, Oakland 23 at Kansas City 27, Oakland 23 at Kansas City 27, Oakland 13 Kansas City 20, at Oakland 10 Oakland 20, at Kansas City 17 Oakland 23, at Kansas City 8 Kansas City 20, at Oakland 13 Oakland 13, at Kansas City 10 Kansas City 16, at Oakland 10 vin as Dallas Texans prior to 1963. ERS VS. MIAMI rs lead series, 16-12-1 Oakland 23, at Miami 14	1993 1996 1999 2003 2007 RAID Series 1960 1961 1962 1963 1964 1965 1966 1967	at Los Angeles 24, Minnesota 7 Minnesota 16, at Oakland 13 (OT) Oakland 22, at Minnesota 17 at Oakland 28, Minnesota 18 at Minnesota 29, Oakland 22 ERS VS. *NEW ENGLAND tied at 14-14-1 at Oakland 27, Boston 14 at Boston 34, Oakland 28 at Boston 20, Oakland 17 Boston 35, at Oakland 21 at Boston 26, Oakland 16 at Oakland 20, Boston 0 Boston 20, at Oakland 14 at Boston 20, Oakland 14 doston 17, at Oakland 14 Oakland 43, at Boston 43 Oakland 29, at Boston 10 at Oakland 30, Boston 21 at Boston 24, Oakland 21 at Boston 24, Oakland 21 at Oakland 35, Boston 7 Oakland 48, at Boston 14 at Oakland 49, at Boston 10 Oakland 38, at Boston 10 Oakland 38, at Boston 10 Oakland 38, at Boston 23 at New England 20, Oakland 6
2001 2002 2003 2004 2005 2006 2007 2008 2009 *Know RAID Raider 1966	Oakland 20, at Kansas City 17 at Oakland 49, Kansas City 31 Oakland 27, at Kansas City 24 at Oakland 28, Kansas City 26 at Kansas City 20, Oakland 10 at Oakland 24, Kansas City 0 Kansas City 17, at Oakland 10 at Kansas City 27, Oakland 24 Kansas City 31, Oakland 27 at Kansas City 31, Oakland 27 at Kansas City 27, Oakland 27 at Kansas City 23, at Oakland 17 at Kansas City 23, at Oakland 17 at Kansas City 27, Oakland 23 at Kansas City 27, Oakland 13 Kansas City 20, at Oakland 10 Oakland 20, at Kansas City 17 Oakland 23, at Kansas City 8 Kansas City 20, at Oakland 13 Oakland 23, at Kansas City 10 Kansas City 16, at Oakland 10 oakland 13, at Kansas City 10 Kansas City 16, at Oakland 10 on as Dallas Texans prior to 1963. ERS VS. MIAMI rs lead series, 16-12-1 Oakland 23, at Miami 14 at Oakland 21, Miami 10	1993 1996 1999 2003 2007 RAID Series 1960 1961 1962 1963 1964 1965 1966 1967	at Los Angeles 24, Minnesota 7 Minnesota 16, at Oakland 13 (OT) Oakland 22, at Minnesota 17 at Oakland 28, Minnesota 18 at Minnesota 29, Oakland 22 ERS VS. *NEW ENGLAND tied at 14-14-1 at Oakland 27, Boston 14 at Boston 34, Oakland 28 at Boston 20, Oakland 17 Boston 35, at Oakland 21 at Boston 26, Oakland 16 at Oakland 20, Boston 0 Boston 20, at Oakland 14 at Boston 20, Oakland 14 doston 17, at Oakland 14 Oakland 43, at Boston 43 Oakland 24, at Boston 10 at Oakland 30, Boston 21 at Boston 24, Oakland 21 at Boston 24, Oakland 21 at Oakland 35, Boston 7 Oakland 48, at Boston 14 at Oakland 48, at Boston 14 at Oakland 48, at Boston 14 at Oakland 48, at Boston 10 Oakland 38, at Boston 10

1976	at New England 48, Oakland 17
1978	New England 21, at Oakland 14
1981	at Oakland 27, New England 17
1985	Los Angeles 35, at New England 20
1987	at New England 26, Los Angeles 23
1989	at Los Angeles 24, New England 21
1994	Los Angeles 21, at New England 17
2002	at Oakland 27, New England 20
2005	at New England 30, Oakland 20
2008	New England 49, at Oakland 26
*Franch	ise in Boston prior to 1971.
PAIDE	PS VS. NEW OPLEANS

Series tied at 5-5-1

Jenes i	ileu at 5-5-1
1971	Oakland 21, at New Orleans 21
1975	at Oakland 48, New Orleans 10
1979	Oakland 42, at New Orleans 35
1985	at Los Angeles 23, New Orleans 13
1988	at New Orleans 20, Los Angeles 6
1991	at New Orleans 27, Los Angeles 0
1994	at Los Angeles 24, New Orleans 19
1997	New Orleans 13, at Oakland 10
2000	Oakland 31, at New Orleans 22
2004	New Orleans 31, at Oakland 26
2008	at New Orleans 34, Oakland 3

RAIDERS VS. NEW YORK GIANTS Raiders lead series, 7-4

1973	at Oakland 42, NY Giants 0
1980	Oakland 33, at NY Giants 17
1983	at Los Angeles 27, NY Giants 12
1986	NY Giants 14, at Los Angeles 9
1989	at NY Giants 34, Los Angeles 17
1992	at Los Angeles 13, NY Giants 10
1995	Oakland 17, at NY Giants 13
1998	at Oakland 20, NY Giants 17
2001	Oakland 28, at NY Giants 10
2005	NY Giants 30, at Oakland 21
2009	at NY Giants 44, Oakland 7

RAIDERS VS. *NEW YORK JETS

Raiders	lead	series	20-	15-2

Raiders	lead series, 20-15-2
1960	Oakland 28, at NY Titans 27
	NY Titans 31, at Oakland 28
1961	NY Titans 14, at Oakland 6
	at NY Titans 23, Oakland 12
1962	NY Titans 28, at Oakland 17
	at NY Titans 31, Oakland 21
1963	at NY Jets 10, Oakland 7
	at Oakland 49, NY Jets 26
1964	at NY Jets 35, Oakland 13
	at Oakland 35, NY Jets 26
1965	Oakland 24, at NY Jets 24
	at Oakland 24, NY Jets 14
1966	Oakland 24, at NY Jets 21
	at Oakland 28, NY Jets 28
1967	at NY Jets 27, Oakland 14
	at Oakland 38, NY Jets 29
1968	at Oakland 43, NY Jets 32
1969	Oakland 27, at NY Jets 14
1970	Oakland 14 at NY Jets 13
1972	at Oakland 24, NY Jets 16

1979	at NY Jets 28, Oakland 19
1985	at Los Angeles 31, NY Jets 0
1989	Los Angeles 14, at NY Jets 7
1993	at Los Angeles 24, NY Jets 20
1995	Oakland 47, at NY Jets 10
1996	Oakland 34, at NY Jets 13
1997	at NY Jets 23, Oakland 22
1999	at Oakland 24, NY Jets 23
2000	at Oakland 31, NY Jets 7
2001	NY Jets 24, at Oakland 22
2002	at Oakland 26, NY Jets 20
2003	NY Jets 27, at Oakland 24 (OT)
2005	at NY Jets 26, Oakland 10
2006	at NY Jets 23, Oakland 3
2008	at Oakland 16, NY Jets 13 (OT)
2009	NY Jets 38, at Oakland 0
*Known	as NY Titans prior to 1963.

RAIDERS VS. PHILADELPHIA

Series tied at 5-5

1971	at Oakland 34, Philadelphia 10
1976	Oakland 26, at Philadelphia 7
1980	at Philadelphia 10, Oakland 7
1986	Philadelphia 33, at Los Angeles 27 (OT)
1989	at Philadelphia 10, Los Angeles 7
1992	at Philadelphia 31, Los Angeles 10
1995	at Oakland 48, Philadelphia 17
2001	Oakland 20, at Philadelphia 10
2005	at Philadelphia 23, Oakland 20
2009	at Oakland 13, Philadelphia 9

RAIDERS VS. PITTSBURGH

1970 at Oakland 31, Pittsburgh 14

Raiders lead series, 10-8

1972	at Pittsburgh 34, Oakland 28
1973	Pittsburgh 17, at Oakland 9
1974	Oakland 17, at Pittsburgh 0
1976	at Oakland 31, Pittsburgh 28
1977	Oakland 16, at Pittsburgh 7
1980	Oakland 45, at Pittsburgh 34
1981	at Oakland 30, Pittsburgh 27
1984	Pittsburgh 13, at Los Angeles 7
1990	at Los Angeles 20, Pittsburgh 3
1994	Pittsburgh 21, at Los Angeles 3
1995	Pittsburgh 29, at Oakland 10
2000	at Pittsburgh 21, Oakland 20
2002	Oakland 30, at Pittsburgh 17
2003	at Pittsburgh 27, Oakland 7
2004	at Pittsburgh 24, Oakland 21
2006	at Oakland 20, Pittsburgh 13
2009	Oakland 27, at Pittsburgh 24

RAIDERS VS. *ST. LOUIS

1997

Raiders	lead series, 7-4
1972	at Oakland 45, Los Angeles 17
1977	at Los Angeles 20, Oakland 14
1979	Oakland 24, at Los Angeles 17
1982	at Los Angeles 37, L.A. Rams 31
1985	Los Angeles 16, at L.A. Rams 6
1988	L.A. Rams 22, at Los Angeles 17
1991	at Los Angeles 20, L.A. Rams 17
1994	Los Angeles 20, at L.A. Rams 17

at Oakland 35, St. Louis 17

1977 Oakland 28, at NY Jets 27

2006	St. Louis 20, at Oakland 0	1000	Los Angeles 13, at San Diego 3
*Franc	chise in Los Angeles prior to 1995.	1989	at Los Angeles 40, San Diego 14
PAID	ERS VS. *SAN DIEGO		at San Diego 14, Los Angeles 12
	rs lead series, 54-44-2	1990	Los Angeles 24, at San Diego 9
1960	at Los Angeles 52, Oakland 28		at Los Angeles 17, San Diego 12
1500	Los Angeles 41, at Oakland 17	1991	San Diego 21, at Los Angeles 13
1961	at San Diego 44, Oakland 0		Los Angeles 9, at San Diego 7
1301	San Diego 41, at Oakland10	1992	at San Diego 27, Los Angeles 3
1962	San Diego 42, at Oakland 33		San Diego 36, at Los Angeles 14
1302	at San Diego 31, Oakland 21	1993	San Diego 30, at Los Angeles 23
1963	Oakland 34, at San Diego 33		Los Angeles 12, at San Diego 7
1000	at Oakland 41, San Diego 27	1994	San Diego 26, at Los Angeles 24
1964	at San Diego 31, Oakland 17		Los Angeles 24, at San Diego 17
	at Oakland 21 San Diego 20	1995	at Oakland 17, San Diego 7
1965	San Diego 17, at Oakland 6		at San Diego 12, Oakland 6
	at San Diego 24, Oakland 14	1996	San Diego 40, at Oakland 34
1966	San Diego 29, at Oakland 20		Oakland 23, at San Diego 14
	Oakland 41, at San Diego19	1997	San Diego 25, at Oakland 10
1967	at Oakland 51, San Diego 10		Oakland 38, at San Diego 13
	Oakland 41, at San Diego 21	1998	at Oakland 7, San Diego 6
1968	San Diego 23, at Oakland 14	1000	Oakland 17, at San Diego 10
	Oakland 34, at San Diego 27	1999	at Oakland 28, San Diego 9
1969	Oakland 24, at San Diego 12	0000	at San Diego 23, Oakland 20
	at Oakland 21, San Diego 16	2000	at Oakland 9, San Diego 6
1970	Oakland 27, at San Diego 27	2001	Oakland 15, at San Diego 13
	at Oakland 20, San Diego 17	2001	at Oakland 34, San Diego 24 Oakland 13, at San Diego 6
1971	Oakland 34, at San Diego 0	2002	San Diego 27, at Oakland 21 (OT)
	at Oakland 34, San Diego 33	2002	Oakland 27, at San Diego 7
1972	at Oakland 17, San Diego 17	2003	at Oakland 34, San Diego 31 (OT)
	Oakland 21, at San Diego 19	2000	at San Diego 21, Oakland 14
1973	Oakland 27, at San Diego 17	2004	at San Diego 42, Oakland 14
	at Oakland 31, San Diego 3	200.	San Diego 23, at Oakland 17
1974	Oakland 14, at San Diego 10	2005	San Diego 27, at Oakland 14
1075	at Oakland 17, San Diego 10		at San Diego 34, Oakland 10
1975	Oakland 6, at San Diego 0	2006	San Diego 27, at Oakland 0
1076	at Oakland 25, San Diego 0		at San Diego 21, Oakland 14
1976	Oakland 27, at San Diego 17	2007	at San Diego 28, Oakland 14
1077	at Oakland 24, San Diego 0		San Diego 30, at Oakland 17
1977	at Oakland 24, San Diego 0 at San Diego 12, Oakland 7	2008	San Diego 28, at Oakland 18
1978	Oakland 21, at San Diego 20		at San Diego 34, Oakland 7
1370	San Diego 27, at Oakland 23	2009	San Diego 24, at Oakland 20
1979	at San Diego 30, Oakland 10		at San Diego 24, Oakland 16
1070	at Oakland 45, San Diego 22	*Franc	chise in Los Angeles prior to 1961.
1980	at San Diego 30, Oakland 24 (OT)	RAID	ERS VS. SAN FRANCISCO
.000	at Oakland 38, San Diego 24		rs lead series, 6-5
1981	San Diego 55, at Oakland 21	1970	San Francisco 38, at Oakland 7
	at San Diego 23, Oakland 10	1974	Oakland 35, at San Francisco 24
1982	at Los Angeles 28, San Diego 24	1979	at Oakland 23, San Francisco 10
	Los Angeles 41, at San Diego 34	1982	Los Angeles 23, at San Francisco 17
1983	Los Angeles 42, at San Diego 10	1985	San Francisco 34, at Los Angeles 10
	at Los Angeles 30, San Diego 14	1988	Los Angeles 9, at San Francisco 3
1984	at Los Angeles 33, San Diego 30	1991	at Los Angeles 12, San Francisco 6
	Los Angeles 44, at San Diego 37	1994	at San Francisco 44, Los Angeles 14
1985	at Los Angeles 34, San Diego 21	2000	Oakland 34, at San Francisco 28 (OT)
	at San Diego 40, Los Angeles 34 (OT)	2002	San Francisco 23, at Oakland 20 (OT)
1986	at Los Angeles 17, San Diego 13	2006	at San Francisco 34, Oakland 20
	Los Angeles 37, at San Diego 31 (OT)		•
1987	San Diego 23, at Los Angeles 17		
	at Can Diago 16 Las Angeles 14	1	

at Los Angeles 24, San Diego 13

2002

at St. Louis 28, Oakland 13

at San Diego 16, Los Angeles 14

RAIDERS VS. SEATTLE

	RS VS. SEATTLE
	s lead series, 27-23
1977	at Oakland 44, Seattle 7
1978	at Seattle 27, Oakland 7
	Seattle 17, at Oakland 16
1979	at Seattle 27, Oakland 10
	Seattle 29, at Oakland 24
1980	at Oakland 33, Seattle14
	Oakland 19, at Seattle 17
1981	at Oakland 20, Seattle 10
	Oakland 32, at Seattle 31
1982	at Los Angeles 28, Seattle 23
1983	at Seattle 38, Los Angeles 36
	Seattle 34, at Los Angeles 21
1984	at Los Angeles 28, Seattle 14
	at Seattle 17, Los Angeles 14
1985	at Seattle 33, Los Angeles 3
1000	at Los Angeles 13, Seattle 3
1986	at Los Angeles 14, Seattle 10
1000	at Seattle 37, Los Angeles 0
1987	Seattle 35, at Los Angeles 13
1301	Los Angeles 37, at Seattle 14
1000	
1988	at Seattle 35, Los Angeles 27
1000	Seattle 43, at Los Angeles 37
1989	Seattle 24, at Los Angeles 20
	at Seattle 23, Los Angeles 17
1990	Los Angeles 17, at Seattle 13
	at Los Angeles 24, Seattle 17
1991	Los Angeles 23, at Seattle 20 (OT)
	at Los Angeles 31, Seattle 7
1992	Los Angeles 19, at Seattle 0
	at Los Angeles 20, Seattle 3
1993	Los Angeles 17, at Seattle 13
	at Los Angeles 27, Seattle 23
1994	Seattle 38, at Los Angeles 9
	Los Angeles 17, at Seattle 16
1995	at Oakland 34, Seattle 14
	at Seattle 44, Oakland 10
1996	Oakland 27, at Seattle 21
	Seattle 28, at Oakland 21
1997	at Seattle 45, Oakland 34
	Seattle 22, at Oakland 21
1998	Oakland 31, at Seattle 18
	at Oakland 20, Seattle 17
1999	at Seattle 22, Oakland 21
	at Oakland 30, Seattle 21
2000	at Oakland 31, Seattle 3
	at Seattle 27, Oakland 24
2001	at Oakland 38, Seattle 14
	at Seattle 34, Oakland 27
2002	at Oakland 31, Seattle 17
2006	at Seattle 16, Oakland 0
RAIDE	RS VS. TAMPA BAY

Raiders lead series, 6-1

naiueis	leau series, o-i
1976	at Oakland 49, Tampa Bay 16
1981	at Oakland 18, Tampa Bay 16
1993	at Los Angeles 27, Tampa Bay 20
1996	at Tampa Bay 20, Oakland 17 (OT)
1999	at Oakland 45, Tampa Bay 0
2004	at Oakland 30, Tampa Bay 20
2008	Oakland 31, at Tampa Bay 24

RAIDERS VS. *TENNESSEE

	KS VS. TEMMESSEE
Raiders	s lead series, 23-18
1960	Houston 37, at Oakland 22
	Oakland 14, at Houston 13
1961	at Houston 55, Oakland 0
	Houston 47, at Oakland 16
1962	Houston 28, at Oakland 20
	at Houston 32, Oakland 17
1963	Oakland 24, at Houston 13
	at Oakland 52, Houston 49
1964	at Houston 42, Oakland 28
	at Oakland 20, Houston 10
1965	at Oakland 21, Houston 17
	Oakland 33, at Houston 21
1966	at Houston 31, Oakland 0
	at Oakland 38, Houston 23
1967	Oakland 19, at Houston 7
1968	Oakland 24, at Houston15
1969	at Oakland 21, Houston 17
1971	at Oakland 41, Houston 21
1972	Oakland 34, at Houston 0
1973	Oakland 17, at Houston 6
1975	Houston 27, at Oakland 26
1976	Oakland 14, at Houston 13
1977	at Oakland 34, Houston 29
1978	at Oakland 21, Houston 17
1979	at Houston 31, Oakland 17
1981	at Houston 17, Oakland 16
1983	at Los Angeles 20, Houston 6
1984	Los Angeles 24, at Houston 14
1986	Los Angeles 28, at Houston 17
1988	at Houston 38, Los Angeles 35
1989	at Houston 23, Los Angeles 7
1991	at Houston 47, Los Angeles 17
1994	at Los Angeles 17, Houston 14
1997	at Tennessee 24, Oakland 21(OT)
1999	at Tennessee 21, Oakland 14
2001	Tennessee 13, at Oakland 10
2002	at Oakland 52, Tennessee 25
2003	at Tennessee 25, Oakland 20
2004	at Oakland 40, Tennessee 35
2005	Oakland 34, at Tennessee 25
2007	at Tennessee 13, Oakland 9

RAIDERS VS. WASHINGTON

*Known as Houston Oilers prior to 1997.

Raider	s lead series, 7-4
1970	at Oakland 34, Washington 20
1975	Oakland 26, at Washington 23 (OT)
1980	at Oakland 24, Washington 21
1983	at Washington 37, Los Angeles 35
1986	at Washington 10, Los Angeles 6
1989	at Los Angeles 37, Washington 24
1992	Los Angeles 21, at Washington 20
1995	Oakland 20, at Washington 8
1998	Washington 29, at Oakland 19
2005	Oakland 16, at Washington 13
2009	Washington 34, at Oakland 13

YEARLY STANDINGS

AMERICAN FOOTBALL LEAGUE 1960

	EA	STE	RN D	IVISIO	N	W	/ESTE	ERN	DIVI	SION	
Team	W	L	Т	Pts	Opp	Team	W	L	Т	Pts	Opp
Houston	10	4	0	379	285	Los Angeles	10	4	0	373	336
New York	7	7	0	382	399	Dallas	8	6	0	362	253
Buffalo	5	8	1	296	303	Raiders	6	8	0	319	388
Boston	5	9	0	286	349	Denver	4	9	1	309	393

CHAMPIONSHIP GAME: Houston 24, Los Angeles 16

1961

	EΑ	STE	RN D	IVISIO	N		,	WEST	ERN	DIVI	SION	
Team	W	L	Т	Pts	Opp		Team	W	L	Т	Pts	Opp
Houston	10	3	1	513	242		San Diego	12	2	0	396	219
Boston	9	4	1	413	313		Dallas	6	8	0	334	343
New York	7	7	0	301	390		Denver	3	11	0	251	432
Buffalo	6	8	0	294	342		Raiders	2	12	0	237	458
OLIA MADIONI	21 110 0				•							

CHAMPIONSHIP GAME: Houston 10, San Diego 3

1962

	EA	STE	RN D	IVISIO	,	WESTERN DIVISION							
Team	W	L	Т	Pts	Opp	Team	W	L	Т	Pts	Opp		
Houston	11	3	0	387	270	Dallas	11	3	0	389	233		
Boston	9	4	1	346	295	Denver	7	7	0	353	334		
Buffalo	7	6	1	309	272	San Diego	4	10	0	314	392		
New York	5	9	0	278	423	Raiders	1	13	0	213	370		

CHAMPIONSHIP GAME: Dallas 20, Houston 17 (OT)

1963

	EA	STE	RN D	IVISIO	N	WESTERN DIVISION						
Team	W	L	Т	Pts	Opp	Team	W	L	Т	Pts	Opp	
Boston*	7	6	1	327	257	San Diego	11	3	0	399	255	
Buffalo*	7	6	1	304	291	Raiders	10	4	0	363	282	
Houston	6	8	0	302	372	Kansas City	5	7	2	347	263	
New York	5	8	1	249	399	Denver	2	11	1	301	473	

^{*}Boston won playoff game 26-8

CHAMPIONSHIP GAME: San Diego 51, Boston 10

1964

	E	ASIE	KN D	IVISIC	N	WESTERN DIVISION							
Team	W	L	Т	Pts	Opp	Team	W	L	Т	Pts	Opp		
Buffalo	12	2	0	400	242	San Diego	8	5	1	341	300		
Boston	10	3	1	365	297	Kansas City	7	7	0	366	306		
New York	5	8	1	278	315	Raiders	5	7	2	303	350		
Houston	4	10	0	310	355	Denver	2	11	1	240	438		

CHAMPIONSHIP GAME: Buffalo 20, San Diego 7

	E/	ASTE	RN D	IVISIO	N	V	/EST	ERN	DIVI	SION	
Team	W	L	Т	Pts	Opp	Team	W	L	Т	Pts	Opp
Buffalo	10	3	1	313	226	San Diego	9	2	3	340	227
New York	5	8	1	285	303	Raiders	8	5	1	298	239
Boston	4	8	2	244	302	Kansas City	7	5	2	322	285
Houston	4	10	0	298	429	Denver	4	10	0	303	392

CHAMPIONSHIP GAME: Buffalo 23, San Diego 0

1966

	E	ASTE	RN D	IVISIO	N	W	/EST	ERN	DIVI	SION	
Team	W	L	Т	Pts	Opp	Team	W	L	Т	Pts	Opp
Buffalo	9	4	1	358	255	Kansas City	11	2	1	448	276
Boston	8	4	2	315	283	Raiders	8	5	1	315	288
New York	6	6	2	322	312	San Diego	7	6	1	335	284
Houston	3	11	0	335	396	Denver	4	10	0	196	381
Miami	3	11	0	213	362						

CHAMPIONSHIP GAME: Kansas City 31, Buffalo 7 SUPER BOWL I: Green Bay 35, Kansas City 10

1967

	E	ASTE	RN D	IVISIO	ON	V	WESTERN DIVISION						
Team	W	L	Т	Pts	Opp	Team	W	L	Т	Pts	Opp		
Houston	9	4	1	258	199	Raiders	13	1	0	468	233		
New York	8	5	1	371	329	Kansas City	9	5	0	408	254		
Buffalo	4	10	0	237	285	San Diego	8	5	1	360	352		
Miami	4	10	0	219	407	Denver	3	11	0	256	409		
Boston	3	10	1	280	389								

CHAMPIONSHIP GAME: Raiders 40, Houston 7 SUPER BOWL II: Green Bay 33, Raiders 14

1968

	E/	ASTE	RN D	IVISIC	N	WESTERN DIVISION						
Team	W	L	Т	Pts	Opp	Team	W	L	Т	Pts	Opp	
New York	11	3	0	419	280	Raiders*	12	2	0	453	233	
Houston	7	7	0	303	248	Kansas City*	12	2	0	371	170	
Miami	5	8	1	276	355	San Diego	9	5	0	382	310	
Boston	4	10	0	229	406	Denver	5	9	0	255	404	
Buffalo	1	12	1	199	367	Cincinnati	3	11	0	215	329	

^{*}Raiders won playoff game 41-6

CHAMPIONSHIP GAME: NY Jets 27, Raiders 23

SUPER BOWL III: NY Jets 16, Baltimore 7

1969

E/	ASTE	RN D	IVISIO	N	V	/ESTE	ERN	DIVI	SION	
W	L	Т	Pts	Opp	Team	W	L	Т	Pts	Opp
10	4	0	353	269	Raiders	12	1	1	377	242
6	6	2	278	279	Kansas City	11	3	0	359	177
4	10	0	266	316	San Diego	8	6	0	288	276
4	10	0	230	359	Denver	5	8	1	297	344
3	10	1	233	332	Cincinnati	4	9	1	280	367
	W 10 6 4 4	W L 10 4 6 6 4 10 4 10	W L T 10 4 0 6 6 2 4 10 0 4 10 0	W L T Pts 10 4 0 353 6 6 2 278 4 10 0 266 4 10 0 230	10	W L T Pts Opp Team 10 4 0 353 269 Raiders 6 6 2 278 279 Kansas City 4 10 0 266 316 San Diego 4 10 0 230 359 Denver	W L T Pts Opp Team W 10 4 0 353 269 Raiders 12 6 6 2 278 279 Kansas City 11 4 10 0 266 316 San Diego 8 4 10 0 230 359 Denver 5	W L T Pts Opp Team W L 10 4 0 353 269 Raiders 12 1 6 6 2 278 279 Kansas City 11 3 4 10 0 266 316 San Diego 8 6 4 10 0 230 359 Denver 5 8	W L T Pts Opp Team W L T 10 4 0 353 269 Raiders 12 1 1 6 6 2 278 279 Kansas City 11 3 0 4 10 0 266 316 San Diego 8 6 0 4 10 0 230 359 Denver 5 8 1	W L T Pts Opp Team W L T Pts 10 4 0 353 269 Raiders 12 1 1 377 6 6 2 278 279 Kansas City 11 3 0 359 4 10 0 266 316 San Diego 8 6 0 288 4 10 0 230 359 Denver 5 8 1 297

PLAYOFF: Kansas City 13, NY Jets 6 PLAYOFF: **Raiders 56, Houston 7**

CHAMPIONSHIP GAME: Kansas City 17, Raiders 7 SUPER BOWL IV: Kansas City 23, Minnesota 7

236 OAKLAND RAIDERS

NATIONAL FOOTBALL LEAGUE 1970

AMEF	RICAN	I CONI	FERE	NCE		NATIO	NAL	CON	IFEF	RENCE		
\	Neste	rn Div	ision			W	este/	rn Di	visio	n		
Team	W	L	Т	Pts	Opp	Team	W	L	Т	Pts	Opp	
Raiders	8	4	2	300	293	San Francisco	10	3	1	352	267	
Kansas City	7	5	2	272	244	Los Angeles	9	4	1	325	202	
San Diego	5	6	3	282	278	Atlanta	4	8	2	206	261	
Denver	5	8	1	253	264	New Orleans	2	11	1	172	347	
	Centr	al Divi	sion			(Central Division					
Cincinnati	8	6	0	312	255	Minnesota	12	2	0	335	143	
Cleveland	7	7	0	286	265	Detroit	10	4	0	347	202	
Pittsburgh	5	9	0	210	272	Chicago	6	8	0	256	261	
Houston	3	10	1	217	352 Green Bay 6 8 0 196 293							
I	Easte	rn Divi	sion			Eastern Division						
Baltimore	11	2	1	321	234	Dallas	10	4	0	299	221	
Miami	10	4	0	297	228	NY Giants	9	5	0	301	270	
NY Jets	4	10	0	255	286	St. Louis	8	5	1	325	228	
Buffalo	3	10	1	204	337	Washington	6	8	0	297	314	
Boston	2	12	0	149	361	Philadelphia	3	10	1	241	332	
AFC PLAYO	AFC PLAYOFFS: Raiders 21. Miami 14: Baltimore 17. Cincinnati 0											

AFC PLAYOFFS: Raiders 21, Miami 14; Baltimore 17, Cincinnati 0

AFC CHAMPIONSHIP: Baltimore 27, Raiders 17

NFC PLAYOFFS: Dallas 5, Detroit 0; San Francisco 17, Minnesota 14

NFC CHAMPIONSHIP: Dallas 17, San Francisco 10

SUPER BOWL V: Baltimore 16, Dallas 13

1971

AMER	RICAN	CON	FERE	NCE		NATIO	NAL	CON	IFEF	RENCE		
V	Veste	rn Div	ision			W	este/	rn Di	visio	on		
Team	W	L	Т	Pts	Opp	Team	W	L	Т	Pts	Opp	
Kansas City	10	3	1	302	208	San Francisco	9	5	0	300	216	
Raiders	8	4	2	344	278	Los Angeles	8	5	1	313	260	
San Diego	6	8	0	311	341	Atlanta	7	6	1	274	277	
Denver	4	9	1	203	275	New Orleans 4 8 2 266 347						
(Centra	al Divi	sion			Central Division						
Cleveland	9	5	0	285	273	Minnesota	11	3	0	245	139	
Pittsburgh	6	8	0	246	292	Detroit	7	6	1	341	286	
Houston	4	9	1	251	330	Chicago	6	8	0	185	276	
Cincinnati	4	10	0	284	265	Green Bay	4	8	2	274	298	
E	Easter	n Divi	ision			E	aste	rn Div	/isic	n		
Miami	10	3	1	315	174	Dallas	11	3	0	406	222	
Baltimore	10	4	0	313	140	Washington	9	4	1	276	190	
New Englan	d 6	8	0	238	325	Philadelphia	6	7	1	221	302	
NY Jets	6	8	0	212	299	St. Louis	4	9	1	231	279	
Buffalo	1	13	0	184	394	NY Giants	4	10	0	228	362	
AEC DI AVOI	AEC BLAVOEES: Migmi 27 Kongo City 24 (2 OT): Boltimore 20 Clayeland 2											

AFC PLAYOFFS: Miami 27, Kansas City 24 (2 OT); Baltimore 20, Cleveland 3

AFC CHAMPIONSHIP: Miami 21, Baltimore 0

NFC PLAYOFFS: San Francisco 24, Washington 20; Dallas 20, Minnesota 12

NFC CHAMPIONSHIP: Dallas 14, San Francisco 3

SUPER BOWL VI: Dallas 24, Miami 3

AMEF	RICAN	CON	FERE	ENCE		NATIONAL CONFERENCE						
\	Neste	rn Div	ision	l		W	este/	rn Di	visio	n		
Team	W	L	Т	Pts	Opp	Team	W	L	Т	Pts	Opp	
Raiders	10	3	1	365	248	San Francisco	8	5	1	353	249	
Kansas City	8	6	0	287	254	Atlanta	7	7	0	269	274	
Denver	5	9	0	325	350	Los Angeles	6	7	1	291	286	
San Diego	4	9	1	264	344	New Orleans 2 11 1 215 36						
	Centra	al Divi	sion			C	Central Division					
Pittsburgh	11	3	0	343	175	Green Bay	10	4	0	304	226	
Cleveland	10	4	0	268	249	Detroit	8	5	1	339	290	
Cincinnati	8	6	0	299	229	Minnesota	7	7	0	301	252	
Houston	1	13	0	164	380	Chicago	4	9	1	225	275	
I	Easter	n Divi	ision			E	aste	rn Div	visio	n		
Miami	14	0	0	385	171	Washington	11	3	0	336	218	
NY Jets	7	7	0	367	324	Dallas	10	4	0	319	240	
Baltimore	5	9	0	235	252	NY Giants	8	6	0	331	247	
Buffalo	4	9	1	257	377	St. Louis	4	9	1	193	303	
New Englan	d 3	11	0	192	446	Philadelphia	2	11	1	145	352	
AFC PLAYO	FC PLAYOFFS: Pittsburgh 13, Raiders 7; Miami 20, Cleveland 14											

AFC CHAMPIONSHIP: Miami 21, Pittsburgh 17

NFC PLAYOFFS: Dallas 30, San Francisco 28; Washington 16, Green Bay 3

NFC CHAMPIONSHIP: Washington 26, Dallas 3 SUPER BOWL VII: Miami 14, Washington 7

1973

AMER	RICAN	CON	FERE	ENCE		NATIO	NATIONAL CONFERENCE Western Division					
١	Neste	rn Div	ision	1		\	Neste	rn Di	visio	n		
Team	W	L	Т	Pts	Opp	Team	W	L	Т	Pts	Opp	
Raiders	9	4	1	292	175	Los Angeles	12	2	0	388	178	
Denver	7	5	2	354	296	Atlanta	9	5	0	318	224	
Kansas City	7	5	2	231	192	New Orleans	5	9	0	163	312	
San Diego	2	11	1	188	386	San Francisco	5	9	0	262	319	
(Centr	al Divi	sion			Central Division						
Cincinnati	10	4	0	286	231	Minnesota	12	2	0	296	168	
Pittsburgh	10	4	0	347	210	Detroit	6	7	1	271	247	
Cleveland	7	5	2	234	255	Green Bay	5	7	2	202	259	
Houston	1	13	0	199	447	Chicago	3	11	0	195	334	
I	Easte	rn Divi	ision				Easte	rn Di	visio	n		
Miami	12	2	0	343	150	Dallas	10	4	0	382	203	
Buffalo	9	5	0	259	230	Washington	10	4	0	325	198	
New Englan	d 5	9	0	258	300	Philadelphia	5	8	1	310	393	
Baltimore	4	10	0	226	341	St. Louis	4	9	1	286	365	
NY Jets	4	10	0	240	306	NY Giants	2	11	1	226	362	

AFC PLAYOFFS: Raiders 33, Pittsburgh 14; Miami 34, Cincinnati 16

AFC CHAMPIONSHIP: Miami 27, Raiders 10

NFC PLAYOFFS: Minnesota 27, Washington 20; Dallas 27, Los Angeles 16

NFC CHAMPIONSHIP: Minnesota 27, Dallas 10 SUPER BOWL VIII: Miami 24, Minnesota 7

AMER	RICAN	I CONI	FERE	ENCE		NATIONAL CONFERENCE					
V	Veste	rn Div	ision			W	este	rn Di	visio	n	
Team	W	L	Т	Pts	Opp	Team	W	L	Т	Pts	Opp
Raiders	12	2	0	355	228	Los Angeles	10	4	0	263	181
Denver	7	6	1	302	294	San Francisco	6	8	0	226	236
Kansas City	5	9	0	233	293	New Orleans	5	9	0	166	263
San Diego	5	9	0	212	285	Atlanta	3	11	0	111	271
	Centi	al Divi	sion			Central Division					
Pittsburgh	10	3	1	305	189	Minnesota	10	4	0	310	195
Cincinnati	7	7	0	283	259	Detroit	7	7	0	256	270
Houston	7	7	0	236	282	Green Bay	6	8	0	210	206
Cleveland	4	10	0	251	344	Chicago	4	10	0	152	279
E	Easte	rn Divi	sion			E	aste	rn Div	/isic	n	
Miami	11	3	0	327	216	St. Louis	10	4	0	285	218
Buffalo	9	5	0	264	244	Washington	10	4	0	320	196
New Englan	d 7	7	0	348	289	Dallas	8	6	0	297	235
NY Jets	7	7	0	279	300	Philadelphia	7	7	0	242	217
Baltimore	2	12	0	190	329	NY Giants	2	12	0	195	299
AFC PLAYO	FC PLAYOFFS: Raiders 28 Miami 26: Pittsburgh 32 Ruffalo 14										

AFC PLAYOFFS: Raiders 28, Miami 26; Pittsburgh 32, Buffalo 14

AFC CHAMPIONSHIP: Pittsburgh 24, Raiders 13

NFC PLAYOFFS: Minnesota 30, St Louis 14; Los Angeles 19, Washington 10

NFC CHAMPIONSHIP: Minnesota 14, Los Angeles 10

SUPER BOWL IX: Pittsburgh 16, Minnesota 6

1975

AMEF	_	CON		_		NATIONAL CONFERENCE Western Division					
Team	W	L	Т	Pts	Opp	Team	W	L	Т	Pts	Opp
Raiders	11	3	0	375	255	Los Angeles	12	2	0	312	135
Denver	6	8	0	254	307	San Francisco	5	9	0	255	286
Kansas City	5	9	0	282	341	Atlanta	4	10	0	240	289
San Diego	2	12	0	189	345	New Orleans	2	12	0	165	360
	Centra	al Divi	sion				Central Division				
Pittsburgh	12	2	0	373	162	Minnesota	12	2	0	377	180
Cincinnati	11	3	0	340	246	Detroit	7	7	0	245	262
Houston	10	4	0	293	226	Chicago	4	10	0	191	379
Cleveland	3	11	0	218	372	Green Bay	4	10	0	226	285
I	Easte	rn Divi	ision				Easte	rn Di	visio	n	
Baltimore	10	4	0	395	269	St. Louis	11	3	0	356	276
Miami	10	4	0	357	222	Dallas	10	4	0	350	268
Buffalo	8	6	0	420	355	Washington	8	6	0	325	276
New Englan	ıd 3	11	0	258	358	NY Giants	5	9	0	216	306
NY Jets	3	11	0	258	433	Philadelphia	4	10	0	225	302

AFC PLAYOFFS: Raiders 31, Cincinnati 28; Pittsburgh 28, Baltimore 10

AFC CHAMPIONSHIP: Pittsburgh 16, Raiders 10

NFC PLAYOFFS: Dallas 17, Minnesota 14; Los Angeles 35, St. Louis 23

NFC CHAMPIONSHIP: Dallas 37, Los Angeles 7

SUPER BOWL X: Pittsburgh 21, Dallas 17

AMER	RICAN	CON	FERE	ENCE		NATI	ONAL	CON	IFE	RENCE		
,	Weste	rn Div	isior	1		,	Weste	rn Di	visi	on		
Team	W	L	Т	Pts	Opp	Team	W	L	Т	Pts	Opp	
Raiders	13	1	0	350	237	Los Angeles	10	3	1	351	190	
Denver	9	5	0	315	206	San Francisco	8 c	6	0	270	190	
San Diego	6	8	0	248	285	Atlanta	4	10	0	172	312	
Kansas City	5	9	0	290	376	New Orleans	4	10	0	253	346	
Tampa Bay	0	14	0	125	412	Seattle 2 12 0 229 4						
(Centr	al Divi	sion			Central Division						
Pittsburgh	10	4	0	342	138	Minnesota	11	2	1	305	176	
Cincinnati	10	4	0	335	210	Chicago	7	7	0	253	216	
Cleveland	9	5	0	267	287	Detroit	6	8	0	262	220	
Houston	5	9	0	222	273	Green Bay	5	9	0	218	299	
I	Easte	rn Divi	sion				Easte	rn Di	visi	on		
Baltimore	11	3	0	417	246	Dallas	11	3	0	296	194	
New Englan	d 11	3	0	376	236	Washington	10	4	0	291	217	
Miami	6	8	0	263	264	St. Louis	10	4	0	309	267	
NY Jets	3	11	0	169	383	Philadelphia	4	10	0	165	286	
Buffalo	2	12	0	245	363	NY Giants	3	11	0	170	250	

AFC PLAYOFFS: Raiders 24, New England 21; Pittsburgh 40, Baltimore 14

AFC CHAMPIONSHIP: Raiders 24, Pittsburgh 7

NFC PLAYOFFS: Minnesota 35, Washington 20; LA Rams 14, Dallas 12

NFC CHAMPIONSHIP: Minnesota 24, LA Rams 13 SUPER BOWL XI: Raiders 32, Minnesota 14

1977

AMER	ICAN	I CON	FERE	NCE		NATIONAL CONFERENCE					
1	Neste	ern Div	rision	1		W	/este	rn Di	visio	n	
Team	W	L	Т	Pts	Opp	Team	W	L	Т	Pts	Opp
Denver	12	2	0	274	148	Los Angeles	10	4	0	302	146
Raiders	11	3	0	351	230	Atlanta	7	7	0	179	129
San Diego	7	7	0	222	205	San Francisco	5	9	0	220	260
Seattle	5	9	0	282	373	New Orleans	3	11	0	232	336
Kansas City	2	12	0	225	349						
	Centr	ral Div	ision			C	Central Division				
Pittsburgh	9	5	0	283	243	Minnesota	9	5	0	231	227
Houston	8	6	0	299	230	Chicago	9	5	0	255	253
Cincinnati	8	6	0	238	235	Detroit	6	8	0	183	252
Cleveland	6	8	0	269	267	Green Bay	4	10	0	134	219
						Tampa Bay	2	12	0	103	223
I	Easte	rn Div	ision			E	aste	rn Div	/isic	n	
Baltimore	10	4	0	295	221	Dallas	12	2	0	345	212
Miami	10	4	0	313	197	Washington	9	5	0	196	189
New Englan	d 9	5	0	278	217	St. Louis	7	7	0	272	287
NY Jets	3	11	0	191	300	Philadelphia	5	9	0	220	207
Buffalo	3	11	0	160	313	NY Giants	5	9	0	181	265
A EC DL AVOI	EEC. I	Dalda	- 07	Daldi.		4. Dammar 04 Dittaland		4			

AFC PLAYOFFS: Raiders 37, Baltimore 31; Denver 34, Pittsburgh 21

AFC CHAMPIONSHIP: Denver 20, Raiders 17

NFC PLAYOFFS: Dallas 37, Chicago 7; Minnesota 14, Los Angeles 7

NFC CHAMPIONSHIP: Dallas 23, Minnesota 6

SUPER BOWL XII: Dallas 27, Denver 10

AMER \		CON ern Div				NATIONAL CONFERENCE Western Division						
Team	W	L	Т	Pts	Opp	Team	W	L	Т	Pts	Opp	
Denver	10	6	0	282	198	Los Angeles	12	4	0	316	245	
Raiders	9	7	0	311	283	Atlanta	9	7	0	240	290	
Seattle	9	7	0	345	358	New Orleans	7	9	0	281	298	
San Diego	9	7	0	355	309	San Francisco	2	14	0	219	350	
Kansas City	4	12	0	243	327							
	Centr	al Div	ision			(Central Division					
Pittsburgh	14	2	0	356	195	Minnesota	8	7	1	294	306	
Houston	10	6	0	283	298	Green Bay	8	7	1	249	269	
Cleveland	8	8	0	334	356	Detroit	7	9	0	290	300	
Cincinnati	4	12	0	252	284	Chicago	7	9	0	253	274	
						Tampa Bay	5	11	0	241	259	
I	Easte	rn Div	ision	1		E	Easte	rn Di	/isio	n		
New England	d 11	5	0	358	286	Dallas	12	4	0	384	208	
Miami	11	5	0	372	254	Philadelphia	9	7	0	270	250	
NY Jets	8	8	0	359	364	Washington	8	8	0	273	283	
Buffalo	5	11	0	302	354	St. Louis	6	10	0	248	296	
Baltimore	5	11	0	239	421	NY Giants	6	10	0	264	298	
AFC WILD C	ARD	PLAYC	FF: I	Housto	n 17, N	liami 9						

AFC PLAYOFFS: Pittsburgh 33, Denver 10; Houston 31, New England 14

AFC CHAMPIONSHIP: Pittsburgh 34, Houston 5

NFC WILD CARD PLAYOFF: Atlanta 14, Philadelphia 13

NFC PLAYOFFS: Dallas 27, Atlanta 20; Los Angeles 34, Minnesota 10

NFC CHAMPIONSHIP: Dallas 28, Los Angeles 0 SUPER BOWL XIII: Pittsburgh 35, Dallas 31

1979

AMER \	_	CON rn Div		_				CON		ENCE on	
Team	W	L	Т	Pts	Opp	Team	W	L	Т	Pts	Opp
San Diego	12	4	0	411	246	Los Angeles	9	7	0	323	309
Denver	10	6	0	289	262	New Orleans	8	8	0	370	360
Seattle	9	7	0	378	372	Atlanta	6	10	0	300	388
Raiders	9	7	0	365	337	San Francisco	2	14	0	308	416
Kansas City	7	9	0	238	262						
•	Centr	al Div	ision			(Centr	al Div	/isio	n	
Pittsburgh	12	4	0	416	262	Tampa Bay	10	6	0	273	237
Houston	11	5	0	362	331	Chicago	10	6	0	306	249
Cleveland	9	7	0	359	352	Minnesota	7	9	0	259	337
Cincinnati	4	12	0	337	421	Green Bay	5	11	0	246	316
						Detroit	2	14	0	219	365
	Easte	rn Div	ision	1		E	aste	rn Div	/isio	n	
Mlami	10	6	0	341	257	Dallas	11	5	0	371	313
New Englan	d 9	7	0	411	326	Philadelphia	11	5	0	339	282
NY Jets	8	8	0	337	383	Washington	10	6	0	348	295
Buffalo	7	9	0	268	279	NY Giants	6	10	0	237	323
Baltimore	5	11	0	271	351	St. Louis	5	11	0	307	358
	ADD I		\ I	Jauata	n 10 F	lonyor 7					

AFC WILD CARD PLAYOFF: Houston 13, Denver 7

AFC PLAYOFFS: Houston 17, San Diego 14; Pittsburgh 34, Miami 14

AFC CHAMPIONSHIP: Pittsburgh 27, Houston 13

NFC WILD CARD PLAYOFF: Philadelphia 27, Chicago 17

NFC PLAYOFFS: Tampa Bay 24, Philadelphia 17; L.A. Rams 21, Dallas 19

NFC CHAMPIONSHIP: Los Angeles 9, Tampa Bay 0 SUPER BOWL XIV: Pittsburgh 31, L.A. Rams 19

AMER	RICAN	CON	FERE	ENCE		NATIONAL CONFERENCE						
,	Weste	rn Div	isior	1		W	/este	rn Di	visio	n		
Team	W	L	Т	Pts	Opp	Team	W	L	Т	Pts	Opp	
San Diego	11	5	0	418	327	Atlanta	12	4	0	405	272	
Raiders	11	5	0	364	306	Los Angeles	11	5	0	424	289	
Kansas City	8	8	0	319	336	San Francisco	6	10	0	320	415	
Denver	8	8	0	310	323	New Orleans	1	15	0	291	487	
Seattle	4	12	0	291	408							
	Centr	al Div	ision			C	entr	al Div	/isio	n		
Cleveland	11	5	0	357	310	Minnesota	9	7	0	317	308	
Houston	11	5	0	295	251	Detroit	9	7	0	334	272	
Pittsburgh	9	7	0	352	313	Chicago	7	9	0	304	264	
Cincinnati	6	10	0	244	312	Tampa Bay	5	10	1	271	341	
						Green Bay	5	10	1	231	371	
	Easte	rn Div	ision	1		E	Eastern Division					
Buffalo	11	5	0	320	260	Philadelphia	12	4	0	384	222	
New Englan	d 10	6	0	441	325	Dallas	12	4	0	454	311	
Miami	8	8	0	266	305	Washington	6	10	0	261	293	
Baltimore	7	9	0	355	387	St. Louis	5	11	0	299	350	
NY Jets	4	12	0	302	395	NY Giants	4	12	0	249	425	
AFC WILD C	CARD	PI AYC	FF: I	Raider	s 27. H	louston 7						

AFC PLAYOFFS: Raiders 14, Cleveland 12; San Diego 20, Buffalo 14

AFC CHAMPIONSHIP: Raiders 34, San Diego 27 NFC WILD CARD PLAYOFF: Dallas 34, LA Rams 13

NFC PLAYOFFS: Philadelphia 31, Minnesota 16; Dallas 30, Atlanta 27

NFC CHAMPIONSHIP: Philadelphia 20, Dallas 7 SUPER BOWL XV: Raiders 27, Philadelphia 10

1981

AMEF	_	CON rn Div		_			ONAL Veste			RENCE on	
Team	W	L	Т	Pts	Opp	Team	W	L	Т	Pts	Opp
San Diego	10	6	0	478	390	San Francisco	13	3	0	357	250
Denver	10	6	0	321	289	Atlanta	7	9	0	426	355
Kansas City	9	7	0	343	290	Los Angeles	6	10	0	303	351
Raiders	7	9	0	273	343	New Orleans	4	12	0	207	378
Seattle	6	10	0	322	388						
	Centr	al Div	ision	1		(Centr	al Div	/isio	n	
Cincinnati	12	4	0	421	304	Tampa Bay	9	7	0	315	268
Pittsburgh	8	8	0	356	297	Detroit	8	8	0	397	322
Houston	7	9	0	281	355	Green Bay	8	8	0	324	361
Cleveland	5	11	0	276	375	Minnesota	7	9	0	325	369
						Chicago	6	10	0	253	324
	Easte	rn Div	isior	1			Easte	rn Div	visio	n	
Miami	11	4	1	345	275	Dallas	12	4	0	367	277
NY Jets	10	5	1	355	287	Philadelphia	10	6	0	368	221
Buffalo	10	6	0	311	276	NY Giants	9	7	0	295	257
Baltimore	2	14	0	259	533	Washington	8	8	0	347	349
New Englan	d 2	14	0	322	370	St. Louis	7	9	0	315	408
	VDD	ם אער) E E . I	Ruffala	21 NIV	lote 27					

AFC WILD CARD PLAYOFF: Buffalo 31, NY Jets 27

AFC PLAYOFFS: San Diego 41, Miami 38 (OT); Cincinnati 28, Buffalo 21

AFC CHAMPIONSHIP: Cincinnati 27, San Diego 7

NFC PLAYOFFS: San Francisco 38, NY Giants 24; Dallas 38, Tampa Bay 0

NFC WILD CARD PLAYOFF: NY Giants 27, Philadelphia 21

NFC CHAMPIONSHIP: San Francisco 28, Dallas 27 SUPER BOWL XVI: San Francisco 26, Cincinnati 21

AMERIO W	CAN C	_		_		_	NATIONAL CONFERENCE Western Division						
Team	W	L	Т	Pts	Opp	Team	W	L	Т	Pts	Opp		
Raiders	8	1	0	260	200	Atlanta	5	4	0	183	199		
San Diego	6	3	0	288	221	New Orleans	4	5	0	129	160		
Seattle	4	5	0	127	147	San Francisco	3	6	0	209	206		
Kansas City	3	6	0	176	184	LA Rams	2	7	0	200	250		
Denver	2	7	0	148	226								
Central Division Central Division													
Cincinnati	7	2	0	232	177	Green Bay	5	3	1	226	169		
Pittsburgh	6	3	0	204	146	Tampa Bay	5	4	0	158	178		
Cleveland	4	5	0	140	182	Minnesota	5	4	0	187	198		
Houston	1	8	0	136	245	Detroit	4	5	0	181	176		
						Chicago	3	6	0	141	174		
Ea	astern	Div	ision			E	aster	n Div	/isio	n			
Miami	7	2	0	198	131	Washington	8	1	0	190	128		
NY Jets	6	3	0	245	166	Dallas	6	3	0	226	145		
New England	5	4	0	143	157	St. Louis	5	4	0	135	170		
Buffalo	4	5	0	150	154	NY Giants	4	5	0	164	160		
Baltimore	0	8	1	113	236	Philadelphia	3	6	0	191	195		
AFC 1ST ROL	JND P	LAY(OFFS	: Raid	lers 27,	Cleveland 10; Miam	ni 26,	New	Eng	land 1	3; San		
Diego 31, Pitts	sburgh	า 28;	NY J	ets 44	, Cincini	nati 17							
AFC 2ND ROL	JND P	LAY	OFFS	: NY .	Jets 17.	Raiders 14: Miami 3	4. Sa	an Die	eao 1	13			

i**s 17, Raiders 14**; Miami 34, San Diego 13

AFC CHAMPIONSHIP: Miami 14, NY Jets 0

NFC 1ST ROUND PLAYOFFS: Washington 31, Detroit 7; Green Bay 41, St. Louis 16; Dallas 30, Tampa Bay 17; Minnesota 30, Atlanta 24

NFC 2ND ROUND PLAYOFFS: Dallas 37, Green Bay 26; Washington 21, Minnesota 7

NFC CHAMPIONSHIP: Washington 31, Dallas 17 SUPER BOWL XVII: Washington 27, Miami 17

1983

AMER	RICAN Weste					NATIONAL CONFERENCE Western Division					
Team	W	L	Т	Pts	Opp	Team	N I	_ T	Pts	Opp	
Raiders	12	4	0	442	338	San Francisco 1	0 (6 0	432	293	
Seattle	9	7	0	403	397	LA Rams	9	7 0	361	344	
Denver	9	7	0	302	327	New Orleans	8	3 0	319	337	
Kansas City	6	10	0	386	367	Atlanta	7	9 0	370	389	
San Diego	6	10	0	358	462						
Ü	Centra	al Div	ision			Ce	ntral [Divisio	on		
Pittsburgh	10	6	0	355	303	Detroit	9	7 0	347	286	
Cleveland	9	7	0	356	342	Chicago	8	3 0	311	301	
Cincinnati	7	9	0	346	302	Green Bay	8	3 0	429	439	
Houston	2	14	0	288	460	Minnesota	8	3 0	316	348	
						Tampa Bay	2 1	4 0	241	380	
	Easte	rn Div	ision	1		Eas	tern l	Divisi	on		
Miami	12	4	0	389	250	Washington 1	4	2 0	541	332	
Buffalo	8	8	0	283	351	Dallas 1	2 4	4 0	479	360	
New Englan	d 8	8	0	274	289	St. Louis	8	7 1	374	428	
Baltimore	7	9	0	264	354	Philadelphia	5 1	1 0	233	322	
NY Jets	7	9	0	313	331	NY Giants	3 1	2 1	267	347	

AFC WILD CARD PLAYOFF: Seattle 31, Denver 7

AFC PLAYOFFS: Seattle 27, Miami 20; Raiders 38, Pittsburgh 10

AFC CHAMPIONSHIP: Raiders 30, Seattle 14

NFC WILD CARD PLAYOFF: LA Rams 24, Dallas 17

NFC PLAYOFFS: Washington 51, LA Rams 7; San Francisco 24, Detroit 23

NFC CHAMPIONSHIP: Washington 24, San Francisco 21

SUPER BOWL XVIII: Raiders 38, Washington 9

AMER V	_	CON ern Div		_		NATIONAL CONFERENCE Western Division						
Team	W	L	Т	Pts	Opp	Team	W	L	Т	Pts	Opp	
Denver	13	3	0	353	241	San Francisco	15	1	0	475	227	
Seattle	12	4	0	418	282	LA Rams	10	6	0	346	316	
Raiders	11	5	0	368	278	New Orleans	7	9	0	298	361	
Kansas City	8	8	0	314	324	Atlanta	4	12	0	281	382	
San Diego	7	9	0	394	413							
	Centr	al Div	ision	1			Central Division					
Pittsburgh	9	7	0	.387	310	Chicago	10	6	0	325	248	
Cincinnati	8	8	0	339	339	Green Bay	8	8	0	390	309	
Cleveland	5	11	0	250	297	Tampa Bay	6	10	0	335	380	
Houston	3	13	0	240	437	Detroit	4	11	1	283	408	
						Minnesota	3	13	0	276	484	
	Easte	rn Div	isior	1			Easte	rn Div	visio	n		
Miami	14	2	0	513	298	Washington	11	5	0	426	310	
New England	d 9	7	0	362	352	NY Giants	9	7	0	299	301	
NY Jets	7	9	0	332	364	St. Louis	9	7	0	423	345	
Indianapolis	4	12	0	239	414	Dallas	9	7	0	308	308	
Buffalo	2	14	0	250	454	Philadelphia	6	9	1	278	320	
	V D D	DI AVC	\EE. (Coottle	12 D	oidoro 7						

AFC WILD CARD PLAYOFF: Seattle 13, Raiders 7

AFC PLAYOFFS: Miami 31, Seattle 10; Pittsburgh 24, Denver 17

AFC CHAMPIONSHIP: Miami 45, Pittsburgh 28

NFC WILD CARD PLAYOFF: NY Giants 16, LA Rams 13

NFC PLAYOFFS: San Francisco 21, NY Giants 10; Chicago 23, Washington 19

NFC CHAMPIONSHIP: San Francisco 23; Chicago 0 SUPER BOWL XIX: San Francisco 38, Miami 16

1985

				-		
CAN (CONF	EREN	CE	NATIONAL CONFERENCE		
ester	n Divi	sion			Western Division	
W	L	Т	Pts	Opp	Team W L T Pts Op	р
12	4	0	354	308		77
11	5	0	380	329	San Francisco 10 6 0 411 26	63
8	8	0	349	303	New Orleans 5 11 0 294 40	01
8	8	0	467	435	Atlanta 4 12 0 282 45	52
6	10	0	317	360		
entra	I Divis	sion			Central Division	
8	8	0	287	294	Chicago 15 1 0 456 19	98
7	9	0	441	437	Green Bay 8 8 0 337 35	55
7	9	0	379	355	Minnesota 7 9 0 346 35	59
5	11	0	284	412	Detroit 7 9 0 307 36	66
					Tampa Bay 2 14 0 294 44	48
asteri	n Divis	sion			Eastern Division	
12	4	0	428	320	Dallas 10 6 0 357 33	33
11	5	0	393	264	NY Giants 10 6 0 399 28	83
11	5	0	362	290	Washington 10 6 0 297 3	12
5	11	0	320	386	Philadelphia 7 9 0 286 3	10
2	14	0	200	381	St. Louis 5 11 0 278 4	14
	ester W 12 11 8 8 6 6 6 6 6 6 6 7 7 5 5 6 6 6 6 6 7 7 5 6 6 6 6	### Comparison of Comparison o	Sestern Division W	W L T Pts 12 4 0 354 11 5 0 380 8 8 0 349 8 8 0 467 6 10 0 317 entral Division 8 8 0 287 7 9 0 441 7 9 0 379 5 11 0 284 estern Division 12 4 0 428 11 5 0 393 11 5 0 362 5 11 0 320	### Pivision W	Western Division Western Division Western Division Western Division Western Division Team Western Division Team Western Division Western Division Team Western Division Western Division San Francisco 10

AFC WILD CARD PLAYOFF: New England 26, NY Jets 14

AFC PLAYOFFS: Miami 24, Cleveland 21; New England 27, Raiders 20

AFC CHAMPIONSHIP: New England 31, Miami 14

NFC WILD CARD PLAYOFF: NY Giants 17, San Francisco 3 NFC PLAYOFFS: Chicago 21, NY Giants 0; LA Rams 20, Dallas 0

NFC CHAMPIONSHIP: Chicago 24, LA Rams 0 SUPER BOWL XX: Chicago 46, New England 10

AMER	ICAN	CONI	FERI	ENCE		NATIONAL CONFERENCE							
V	Veste	ern Div	isior	1		V	Veste	rn Di	visio	n			
Team	W	L	Т	Pts	Opp	Team	W	L	Т	Pts	Opp		
Denver	11	5	0	378	327	San Francisco	10	5	1	374	247		
Kansas City	10	6	0	358	326	LA Rams	10	6	0	309	267		
Seattle	10	6	0	366	293	Atlanta	7	8	1	280	280		
Raiders	8	8	0	323	346	New Orleans	7	9	0	288	287		
San Diego	4	12	0	335	396								
	Centi	ral Divi	sion				Centr	al Div	/isio	n			
Cleveland	12	4	0	391	310	Chicago	14	2	0	352	187		
Cincinnati	10	6	0	409	394	Minnesota	9	7	0	398	273		
Pittsburgh	6	10	0	307	336	Detroit	5	11	0	277	326		
Houston	5	11	0	274	329	Green Bay	4	12	0	254	418		
						Tampa Bay	2	14	0	239	473		
E	Easte	rn Div	ision	1		Eastern Division							
New England	11	5	0	412	307	NY Giants	14	2	0	371	236		
NY Jets	10	6	0	364	386	Washington	12	4	0	368	296		
Miami	8	8	0	430	405	Dallas	7	9	0	346	337		
Buffalo	4	12	0	287	348	Philadelphia	5	10	1	256	312		
Indianapolis	3	13	0	229	400	St. Louis	4	11	1	218	351		
AFC WILD C	ARD	PLAYO	FF: I	NY Jet	s 35, Ka	nsas City 15							

AFC PLAYOFFS: Cleveland 23, NY Jets 20; Denver 22, New England 17

AFC CHAMPIONSHIP: Denver 23, Cleveland 10

NFC WILD CARD PLAYOFFS: Washington 19, LA Rams 7

NFC PLAYOFFS: Washington 27, Chicago 13; NY Giants 49, San Francisco 3

NFC CHAMPIONSHIP: NY Giants 17, Washington 0 SUPER BOWL XXI: NY Giants 39, Denver 20

1987

						707					
	RICAN			_						ENCE	
,	Weste	rn Div	risior	1		V	Neste	rn Di	visio	n	
Team	W	L	Т	Pts	Opp	Team	W	L	Т	Pts	Opp
Denver	10	4	1	379	288	San Francisco	13	2	0	459	253
Seattle	9	6	0	371	314	New Orleans	12	3	0	422	283
San Diego	8	7	0	253	317	LA Rams	6	9	0	317	361
Raiders	5	10	0	301	289	Atlanta	3	12	0	205	436
Kansas City	4	11	0	273	388						
	Centr	al Div	ision			(Centr	al Div	/isio	n	
Cleveland	10	5	0	390	239	Chicago	11	4	0	356	282
Houston	9	6	0	345	349	Minnesota	8	7	0	336	335
Pittsburgh	8	7	0	285	299	Green Bay	5	9	1	255	300
Cincinnati	4	11	0	285	370	Tampa Bay	4	11	0	286	360
						Detroit	4	11	0	269	384
	Easte	rn Div	ision	1		Į.	Easte	rn Div	/isio	n	
Indianapolis	9	6	0	300	238	Washington	11	4	0	379	285
New Englan	nd 8	7	0	320	293	Dallas	7	8	0	340	348
Miami	8	7	0	362	335	St. Louis	7	8	0	362	368
Buffalo	7	8	0	270	305	Philadelphia	7	8	0	337	380
NY Jets	6	9	0	334	360	NY Giants	6	9	0	280	312

AFC WILD CARD PLAYOFF: Houston 23. Seattle 20

AFC PLAYOFFS: Cleveland 38, Indianapolis 21; Denver 34, Houston 10

AFC CHAMPIONSHIP: Denver 38. Cleveland 33

NFC WILD CARD PLAYOFF: Minnesota 44, New Orleans 10

NFC PLAYOFFS: Minnesota 36, San Francisco 24; Washington 21, Chicago 17

NFC CHAMPIONSHIP: Washington 17, Minnesota 10 SUPER BOWL XXII: Washington 42, Denver 10

AMER		CON ern Div					ONAL Weste			RENCE on			
Team	W	L	Т	Pts	Opp	Team	W	L	Т	Pts	Opp		
Seattle	9	7	0	339	329	San Francisco	10	6	0	369	294		
Denver	8	8	0	327	352	LA Rams	10	6	0	407	293		
Raiders	7	9	0	325	369	New Orleans	10	6	0	312	283		
San Diego	6	10	0	231	332	Atlanta	5	11	0	244	315		
Kansas City	4	11	1	254	320								
(Centr	al Div	ision				Central Division						
Cincinnati	12	4	0	448	329	Chicago	12	4	0	312	215		
Cleveland	10	6	0	304	288	Minnesota	11	5	0	406	233		
Houston	10	6	0	424	365	Tampa Bay	5	11	0	261	350		
Pittsburgh	5	11	0	336	421	Detroit	4	12	0	220	313		
						Green Bay	4	12	0	240	315		
E	Easte	rn Divi	ision				Easte	rn Div	isic	n			
Buffalo	12	4	0	329	237	Philadelphia	10	6	0	379	319		
Indianapolis	9	7	0	354	315	NY Giants	10	6	0	359	304		
New England	d 9	7	0	250	284	Washington	7	9	0	345	387		
NY Jets	8	7	1	372	354	Phoenix	7	9	0	344	398		
Miami	6	10	0	319	380	Dallas	3	13	0	265	381		
AFC WILD C	ARD	PI AYC	FF: I	Housto	n 24. C	leveland 23							

AFC PLAYOFFS: Cincinnati 21, Seattle 13; Buffalo 17, Houston 10

AFC CHAMPIONSHIP: Cincinnati 21, Buffalo 10

NFC WILD CARD PLAYOFF: Minnesota 28, LA Rams 17

NFC PLAYOFFS: Chicago 20, Philadelphia 12; San Francisco 34, Minnesota 9

NFC CHAMPIONSHIP: San Francisco 28, Chicago 3 SUPER BOWL XXIII: San Francisco 20, Cincinnati 16

1989

AMERI W		CON rn Div					NATIONAL CONFERENCE Western Division						
Team	W	L	Т	Pts	Opp	Team	W	L	Т	Pts	Opp		
Denver	11	5	0	362	226	San Francisco	14	2	0	442	253		
Kansas City	8	7	1	318	286	LA Rams	11	5	0	426	344		
Raiders	8	8	0	315	297	New Orleans	9	7	0	386	301		
Seattle	7	9	0	241	327	Atlanta	3	13	0	279	437		
San Diego	6	10	0	266	290								
_ (Centr	al Div	ision				Central Division						
Cleveland	9	6	1	334	254	Minnesota	10	6	0	351	275		
Houston	9	7	0	365	412	Green Bay	10	6	0	362	356		
Pittsburgh	9	7	0	265	326	Detroit	7	9	0	312	364		
Cincinnati	8	8	0	404	285	Chicago	6	10	0	358	377		
						Tampa Bay	5	11	0	320	419		
E	astei	n Divi	ision			· · · · · · · · · · · · · · · · · · ·	Easte	rn Div	/isio	n			
Buffalo	9	7	0	409	317	NY Giants	12	4	0	348	252		
Indianapolis	8	8	0	298	301	Philadelphia	11	5	0	342	274		
Miami	8	8	0	331	379	Washington	10	6	0	386	308		
New England	1 5	11	0	297	391	Phoenix	5	11	0	258	377		
NY Jets	4	12	0	253	411	Dallas	1	15	0	204	393		
AEC WILD CA	ARD I		JEE: I	Dittehu	rah 26	Houston 23 (OT)							

AFC WILD CARD PLAYOFF: Pittsburgh 26, Houston 23 (OT)

AFC PLAYOFFS: Cleveland 34, Buffalo 30; Denver 24, Pittsburgh 23

AFC CHAMPIONSHIP: Denver 37. Cleveland 21

NFC WILD CARD PLAYOFF: L.A. Rams 21, Philadelphia 7

NFC PLAYOFFS: LA Rams 19, NY Giants 13; San Francisco 41, Minnesota 13

NFC CHAMPIONSHIP: San Francisco 30, LA Rams 3 SUPER BOWL XXIV: San Francisco 55, Denver 10

AMER	ICAN	I CONI	FERE	NCE		NATI	IATIONAL CONFERENCE				
V	Veste	ern Div	isior	1		1	Veste	rn Di	visio	n	
Team	W	L	Т	Pts	Opp	Team	W	L	Т	Pts	Opp
Raiders	12	4	0	337	268	San Francisco	14	2	0	353	239
Kansas City	11	5	0	369	257	New Orleans	8	8	0	274	275
Seattle	9	7	0	306	286	LA Rams	5	11	0	345	412
San Diego	6	10	0	315	281	Atlanta	5	11	0	348	365
Denver	5	11	0	331	374						
	Centi	ral Divi	sion				Centr	al Div	/isio	n	
Cincinnati	9	7	0	360	352	Chicago	11	5	0	348	280
Houston	9	7	0	405	307	Tampa Bay	6	10	0	264	367
Pittsburgh	9	7	0	292	240	Detroit	6	10	0	373	413
Cleveland	3	13	0	228	462	Green Bay	6	10	0	271	347
						Minnesota	6	10	0	351	326
Е	Easte	rn Divi	sion				Easte	rn Div	visio	n	
Buffalo	13	3	0	428	263	NY Giants	13	3	0	335	211
Miami	12	4	0	336	242	Philadelphia	10	6	0	396	299
Indianapolis	7	9	0	281	353	Washington	10	6	0	381	301
NY Jets	6	10	0	295	345	Dallas	7	9	0	244	308
New England	d 1	15	0	181	446	Phoenix	5	11	0	268	396
AFC WILD C	ARD	PLAYO	FFS:	Miam	i 17, Ka	nsas City 16; Cincir	nati 4	1, Ho	usto	n 14	
AFC PLAYOR	AFC PLAYOFFS: Buffalo 44, Miami 34; Raiders 20, Cincinnati 10										

AFC CHAMPIONSHIP: Buffalo 51, Raiders 3

NFC WILD CARD PLAYOFFS: Washington 20, Philadelphia 6; Chicago 16, New Orleans 6

NFC PLAYOFFS: San Francisco 28, Washington 10; NY Giants 31, Chicago 3

NFC CHAMPIONSHIP: NY Giants 15, San Francisco 13

SUPER BOWL XXV: NY Giants 20, Buffalo 19

1991

AMER	_	CON rn Div						. CON		RENCE on	
Team	W	L	Т	Pts	Opp	Team	W	L	Т	Pts	Opp
Denver	12	4	0	304	235	New Orleans	11	5	0	341	211
Kansas City	10	6	0	322	252	Atlanta	10	6	0	361	338
Raiders	9	7	0	298	297	San Francisco	10	6	0	393	239
Seattle	7	9	0	276	261	LA Rams	3	13	0	234	390
San Diego	4	12	0	274	342						
	Centr	al Div	ision		(Central Division					
Houston	11	5	0	386	251	Detroit	12	4	0	339	295
Pittsburgh	7	9	0	292	344	Chicago	11	5	0	299	269
Cleveland	6	10	0	293	298	Minnesota	8	8	0	301	306
Cincinnati	3	13	0	263	435	Green Bay	4	12	0	273	313
						Tampa Bay	3	13	0	199	365
E	Easte	rn Divi	ision				Easte	rn Div	/isio	n	
Buffalo	13	3	0	458	318	Washington	14	2	0	485	244
NY Jets	8	8	0	314	293	Dallas	11	5	0	342	310
Miami	8	8	0	343	349	Philadelphia	10	6	0	285	244
New Englan	d 6	10	0	211	305	NY Giants	8	8	0	281	297
Indianapolis	1	15	0	143	381	Phoenix	4	12	0	196	344
AEC WILD C	\DD	ם אער	IEEQ.	Kanc	ac City 10	Daidore 6: Hou	cton	17 NI	/ lot	c 10	

AFC WILD CARD PLAYOFFS: Kansas City 10, Raiders 6; Houston 17, NY Jets 10

AFC PLAYOFFS: Denver 26, Houston 24; Buffalo 37, Kansas 14

AFC CHAMPIONSHIP: Buffalo 10. Denver 7

NFC WILD CARD PLAYOFFS: Atlanta 27, New Orleans 20; Dallas 17, Chicago 13

NFC PLAYOFFS: Washington 24, Atlanta 7; Detroit 38, Dallas 6

NFC CHAMPIONSHIP: Washington 31, Detroit 10 SUPER BOWL XXVI: Washington 37, Buffalo 24

AMER	_	CONI					NATIONAL CONFERENCE Western Division					
	W	L	T		0		W	L	T		0	
Team		_	-	Pts	Opp	Team		_	•	Pts	Opp	
San Diego	11	5	0	335	241	San Francisco	14	2	0	431	236	
Kansas City	10	6	0	348	282	New Orleans	12	4	0	330	202	
Denver	8	8	0	262	329	Atlanta	6	10	0	327	414	
Raiders	7	9	0	249	281	LA Rams	6	10	0	313	383	
Seattle	2	14	0	140	312							
(Centra	al Divi	sion			C	Centra	al Div	risio	n		
Pittsburgh	11	5	0	299	225	Minnesota	11	5	0	374	249	
Houston	10	6	0	352	258	Green Bay	9	7	0	276	296	
Cleveland	7	9	0	272	275	Detroit	5	11	0	273	332	
Cincinnati	5	11	0	274	364	Chicago	5	11	0	295	361	
						Tampa Bay	5	11	0	267	365	
E	Easter	n Divi	sion			E	aste	rn Div	/isio	n		
Miami	11	5	0	340	281	Dallas	13	3	0	409	243	
Buffalo	11	5	0	381	283	Philadelphia	11	5	0	354	245	
Indianapolis	9	7	0	216	302	Washington	9	7	0	300	255	
NY Jets	4	12	0	220	315	NY Giants	6	10	0	306	367	
New England	d 2	14	0	205	363	Phoenix	4	12	0	243	332	
AFC WILD C	AFC WILD CARD PLAYOFFS: San Diego 17, Kansas City 0; Buffalo 41, Houston 38 (OT)											
AFC PLAYOR	AFC PLAYOFFS: Buffalo 24, Pittsburgh 3; Miami 31, San Diego 0											
AFC CHAMP	PIONS	HIP:B	uffalo	29, M	liami 10							
NFC WILD C	CARD	PLAY(OFFS	: Was	hington	24, Minnesota 7; Ph	nilade	lphia	36,	New O	rleans	

NFC PLAYOFFS: San Francisco 20, Washington 13; Dallas 34, Philadelphia 10

NFC CHAMPIONSHIP: Dallas 30, San Francisco 20

SUPER BOWL XXVII: Dallas 52, Buffalo 17

1993

1993													
	RICAN						_			RENCE			
,	Weste	rn Div	isior	1		\	Weste	rn Di	visic	n			
Team	W	L	Т	Pts	Opp	Team	W	L	Т	Pts	Opp		
Kansas City	11	5	0	328	291	San Francisco	10	6	0	473	295		
Raiders	10	6	0	306	326	New Orleans	8	8	0	317	343		
Denver	9	7	0	373	284	Atlanta	6	10	0	316	385		
San Diego	8	8	0	322	290	LA Rams	5	11	0	221	367		
Seattle	6	10	0	280	314								
Central Division Central Division													
Houston	12	4	0	368	238	Detroit	10	6	0	298	292		
Pittsburgh	9	7	0	308	281	Minnesota	9	7	0	277	290		
Cleveland	7	9	0	304	307	Green Bay	9	7	0	340	282		
Cincinnati	3	13	0	187	319	Chicago	7	9	0	234	230		
						Tampa Bay	5	11	0	237	376		
1	Easter	n Divi	ision			·	Easte	rn Div	visio	n			
Buffalo	12	4	0	329	242	Dallas	12	4	0	376	229		
Miami	9	7	0	349	351	NY Giants	11	5	0	288	205		
NY Jets	8	8	0	270	247	Philadelphia	8	8	0	293	315		
New Englan	id 5	11	0	238	286	Phoenix	7	9	0	326	269		
Indianapolis		12	0	189	378	Washington	4	12	0	230	345		
AFC WILD C	CARD	PLAYC	FFS	Raid	ers 42.	Denver 24; Kansas	City 2	7, Pit	tsbu	rgh 24	(OT)		
						Kansas City 28, Hou				0	` /		
		` _			/								

AFC CHAMPIONSHIP: Buffalo 30, Kansas City 13

NFC WILD CARD PLAYOFFS: Green Bay 28, Detroit 24; NY Giants 17, Minnesota 10

NFC PLAYOFFS: San Francisco 44, NY Giants 3; Dallas 27, Green Bay 17

NFC CHAMPIONSHIP: Dallas 38, San Francisco 21

SUPER BOWL XXVIII: Dallas 30, Buffalo 13

	AMER	RICAN	CON	FERE	ENCE			NATIONAL CONFERENCE						
	'	Neste	rn Div	isior	1		1	<i>N</i> este	rn Di	visio	n			
	Team	W	L	Т	Pts	Opp	Team	W	L	Т	Pts	Opp		
	San Diego	11	5	0	381	306	San Francisco	13	3	0	505	296		
	Kansas City	9	7	0	319	298	New Orleans	7	9	0	348	407		
	Raiders	9	7	0	303	327	Atlanta	7	9	0	317	385		
	Denver	7	9	0	347	396	LA Rams	4	12	0	286	365		
	Seattle	6	10	0	287	323								
	(Centr	al Divi	sion				Centr	al Div	/isio	n			
	Pittsburgh	12	4	0	316	234	Minnesota	10	6	0	356	314		
	Cleveland	11	5	0	340	204	Green Bay	9	7	0	382	287		
	Cincinnati	3	13	0	276	406	Detroit	9	7	0	357	342		
	Houston	2	14	0	226	352	Chicago	9	7	0	271	307		
							Tampa Bay	6	10	0	251	351		
		Easte	rn Divi	ision				Eastern Division						
	Miami	10	6	0	389	327	Dallas	12	4	0	414	248		
	New Englan	d 10	6	0	351	312	NY Giants	9	7	0	279	305		
	Indianapolis	8	8	0	307	320	Arizona	8	8	0	235	267		
	Buffalo	7	9	0	340	356	Philadelphia	7	9	0	308	308		
	NY Jets	6	10	0	264	320	Washington	3	13	0	320	412		
	AFC WILD C	AFC WILD CARD PLAYOFFS: Miami 27, Kansas City, 17; Cleveland 20, New England 13												
	AFC PLAYO	AFC PLAYOFFS: Pittsburgh 29, Cleveland 9; San Diego 22, Miami 21												
AFC CHAMPIONSHIP: San Diego 17, Pittsburgh 13														
	NICO WILL DO	ADD	DI AVC	VEEC.		- D 4	C Datus 14 4 O. Obissa	- 05	N 4:		- 40			

NFC WILD CARD PLAYOFFS: Green Bay 16, Detroit 12; Chicago 35, Minnesota 18

NFC PLAYOFFS: San Francisco 44, Chicago 15; Dallas 35, Green Bay 9

NFC CHAMPIONSHIP: San Francisco 38, Dallas 28 SUPER BOWL XXIX: San Francisco 49, San Diego 26

1995

AMER V	_	CONI		_			NATIONAL CONFERENCE Western Division						
Team	W	L	Т	Pts	Opp	Team	W	L	Т	Pts	Opp		
Kansas City	13	3	0	358	241	San Francisco	11	5	0	457	258		
San Diego	9	7	0	321	323	Atlanta	9	7	0	362	349		
Raiders	8	8	0	348	332	New Orleans	7	9	0	319	348		
Seattle	8	8	0	363	366	St. Louis	7	9	0	309	418		
Denver	8	8	0	388	345	Carolina	7	9	0	289	325		
(Centr	al Divi	sion			(Team						
Pittsburgh	11	5	0	407	327	Green Bay	11	5	0	404	314		
Cincinnati	7	9	0	349	374	Detroit	10	_	0	436	336		
Houston	7	9	0	348	324	Chicago	9	7	0	392	360		
Cleveland	5	11	0	289	356	Minnesota	8	8	0	412	385		
Jacksonville	4	12	0	275	404	Tampa Bay	7	9	0	238	335		
E	aste	rn Divi	ision			I	Easte	rn Div	/isio	n			
Buffalo	10	6	0	350	335	Dallas	12	4	0	435	291		
Indianapolis	9	7	0	331	316	Philadelphia	10	6	0	318	338		
Miami	9	7	0	398	332	Washington	6	10	0	326	359		
New England	d 6	10	0	294	377	NY Giants	5	11	0	290	340		
NY Jets	3	13	0	233	384				-		422		
AFC WILD CARD PLAYOFFS: Buffalo 37, Miami 22; Indianapolis 35, San Diego 20													

AFC WILD CARD PLAYOFFS: Buffalo 37, Milami 22; Indianapolis 35, San Diego 2

AFC PLAYOFFS: Pittsburgh 40, Buffalo 21; Indianapolis 10, Kansas City 7

AFC CHAMPIONSHIP: Pittsburgh 20, Indianapolis 16

NFC WILD CARD PLAYOFFS: Philadelphia 58, Detroit 37; Green Bay 37, Atlanta 20

NFC PLAYOFFS: Green Bay 27, San Francisco 17; Dallas 30, Philadelphia 11

NFC CHAMPIONSHIP: Dallas 30, Green Bay 27 SUPER BOWL XXX: Dallas 27, Pittsburgh 17

AMER	ICAN	CON	FERE	NCE		NATIO	NATIONAL CONFERENCE						
V	Veste	rn Div	ision			1	Western Division						
Team	W	L	Т	Pts	Opp	Team	W	L	Т	Pts	Opp		
Denver	13	3	0	391	275	Carolina	12	4	0	367	218		
Kansas City	9	7	0	297	300	San Francisco	12	4	0	398	257		
San Diego	8	8	0	310	376	St. Louis	6	10	0	303	409		
Raiders	7	9	0	340	293	Atlanta	3	13	0	309	461		
Seattle	7	9	0	317	376	New Orleans	3	13	0	229	339		
(Centr	al Divi	sion			(Western Division Team W L T Pts Opp Carolina 12 4 0 367 218 San Francisco 12 4 0 398 257 St. Louis 6 10 0 303 409 Atlanta 3 13 0 309 461						
Pittsburgh	10	6	0	344	257	Green Bay	13	3	0	456	210		
Jacksonville	9	7	0	325	335	Minnesota	9	7	0	298	315		
Cincinnati	8	8	0	372	369	Chicago	7	9	0	283	305		
Houston	8	8	0	345	319	Tampa Bay	6	10	0	221	293		
Baltimore	4	12	0	371	441	Detroit	5	11	0	302	368		
E	aste	rn Divi	sion			I	Easte	rn Div	visio	n			
New England	111	5	0	418	313	Dallas	10	6	0	286	250		
Buffalo	10	6	0	319	266	Philadelphia	10	6	0	363	341		
Indianapolis	9	7	0	317	334	Washington		7	0	364	312		
Miami	8	8	0	339	325	Arizona	7	9	0	300	397		
NY Jets	1	15	0	279	454	NY Giants	6	10	0	242	297		
AFC WILD C	ARD	PLAYC	FFS:	Jacks	sonville	30, Buffalo 27; Pittsl	ourgh	42, Ir	ndiar	napolis	14		

AFC PLAYOFFS: Jacksonville 30, Denver 27; New England 28, Pittsburgh 3

AFC CHAMPIONSHIP: New England 20, Jacksonville 6

NFC WILD CARD PLAYOFFS: Dallas 40, Minnesota 15; San Francisco 14, Philadelphia 0

NFC PLAYOFFS: Green Bay 35, San Francisco 14; Carolina 26, Dallas 17

NFC CHAMPIONSHIP: Green Bay 30, Carolina 13 SUPER BOWL XXXI: Green Bay 35, New England 21

1997

AMERI V	_	N CON		_			ONAL Neste			RENCE on	
Team	W	L	Т	Pts	Opp	Team	W	L	Т	Pts	Opp
Kansas City	13	3	0	375	232	San Francisco	13	3	0	375	265
Denver	12	4	0	472	287	Carolina	7	9	0	265	314
Seattle	8	8	0	365	362	Atlanta	7	9	0	320	361
Raiders	4	12	0	324	419	New Orleans	6	10	0	237	327
San Diego	4	12	0	266	425	St. Louis	5	11	0	299	359
C	entr	al Divi	sion			(Centr	al Div	/isic	n	
Pittsburgh	11	5	0	372	307	Green Bay	13	3	0	422	282
Jacksonville	11	5	0	394	318	Tampa Bay	10	6	0	299	263
Tennessee	8	8	0	333	310	Detroit	9	7	0	379	306
Cincinnati	7	9	0	355	405	Minnesota	9	7	0	354	359
Baltimore	6	9	1	326	345	Chicago	4	12	0	263	421
E	aste	rn Divi	ision			I	Easte	rn Div	visio	n	
New England	10	6	0	369	289	NY Giants	10	5	1	307	265
Miami	9	7	0	339	327	Washington	8	7	1	327	289
NY Jets	9	7	0	348	287	Philadelphia	6	9	1	317	372
Buffalo	6	10	0	255	367	Dallas	6	10	0	304	314
Indianapolis	3	13	0	313	401	Arizona	4	12	0	283	379
		DI AVC	VEEC.	. Dans	~ 40	Looksonville 17, Nov.	Fools	- m - d - 1 '	7 1/1	iami o	

AFC WILD CARD PLAYOFFS: Denver 42, Jacksonville 17; New England 17, Miami 3

AFC PLAYOFFS: Pittsburgh 7, New England 6; Denver 14, Kansas City 10

AFC CHAMPIONSHIP: Denver 24. Pittsburgh 21.

NFC WILD CARD PLAYOFFS: Minnesota 23, NY Giants 22; Tampa Bay 20, Detroit 10

NFC PLAYOFFS: Green Bay 21, Tampa Bay 7; San Francisco 38, Minnesota 22

NFC CHAMPIONSHIP: Green Bay 23, San Francisco 10

SUPER BOWL XXXII: Denver 31, Green Bay 24

	_	N CON				NATIONAL CONFERENCE Western Division						
Team	W	EIII DIV	T	Pts	Орр	Team	Weste	L	T	Pts	Орр	
Denver	14	2	Ö	501	309	Atlanta	14	2	0	442	289	
Raiders	8	8	0	288	356	San Francisco	12	4	0	479	328	
	_	_	-					-	-			
Seattle	8	8	0	372	310	New Orleans	6	10	0	305	359	
Kansas City	7	9	0	327	363	Carolina	4	12	0	336	413	
San Diego	5	11	0	241	342	St. Louis	4	12	0	285	378	
	Cent	ral Divi	sion				Central Division					
Jacksonville	11	5	0	392	338	Minnesota	15	1	0	556	296	
Tennessee	8	8	0	330	320	Green Bay	11	5	0	408	319	
Pittsburgh	7	9	0	263	303	Tampa Bay	8	8	0	314	295	
Baltimore	6	10	0	269	335	Detroit	5	11	0	306	378	
Cincinnati	3	13	0	268	452	Chicago	4	12	0	276	368	
E	aste	rn Divi	ision				Easte	rn Di	visio	n		
NY Jets	12	4	0	416	266	Dallas	10	6	0	381	275	
Miami	10	6	0	321	265	Arizona	9	7	0	325	378	
Buffalo	10	6	0	400	333	NY Giants	8	8	0	287	309	
New England	9 b	7	0	337	329	Washington	6	10	0	319	421	
Indianapolis	3	13	0	310	444	Philadelphia	3	13	0	161	344	
AFC WILD C	NGIANAPOIIS 3 13 0 310 444 Philadelphia 3 13 0 161 344 NFC WILD CARD PLAYOFFS: Miami 24. Buffalo 17: Jacksonville 25. New England 10											

AFC PLAYOFFS: Denver 38, Miami 3; NY Jets 34, Jacksonville 24

AFC CHAMPIONSHIP: Denver 23, NY Jets 10

NFC WILD CARD PLAYOFFS: Arizona 20, Dallas 7; San Francisco 30, Green Bay 27

NFC PLAYOFFS: Atlanta 20, San Francisco 18; Minnesota 41, Arizona 21

NFC CHAMPIONSHIP: Atlanta 30, Minnesota 27 (OT)

SUPER BOWL XXXIII: Denver 34, Atlanta 19

1999

AMER V	_	I CON		_		NATIONAL CONFERENCE Western Division					
Team	W	L	Т	Pts	Opp	Team	W	L	Т	Pts	Opp
Seattle	9	7	0	338	298	St. Louis	13	3	0	526	242
Kansas City	9	7	0	390	322	Carolina	8	8	0	421	381
Raiders	8	8	0	390	329	Atlanta	5	11	0	285	380
San Diego	8	8	0	269	316	San Francisco	4	12	0	295	453
Denver	6	10	0	314	318	New Orleans	3	13	0	260	434
(Centr	al Divi	sion				Central Division				
Jacksonville	14	2	0	396	217	Tampa Bay	11	5	0	270	235
Tennessee	13	3	0	392	324	Minnesota	10	6	0	399	335
Baltimore	8	8	0	324	277	Detroit	8	8	0	322	323
Pittsburgh	6	10	0	317	320	Green Bay	8	8	0	357	341
Cincinnati	4	12	0	283	460	Chicago	6	10	0	272	341
Cleveland	2	14	0	217	437						
E	aste	rn Divi	sion				Easte	rn Div	/isio	n	
Indianapolis	13	3	0	423	333	Washington	10	6	0	443	377
Buffalo	11	5	0	320	229	Dallas	8	8	8	352	276
Miami	9	7	0	326	336	NY Giants	7	9	0	299	358
NY Jets	8	8	0	308	309	Arizona	6	10	0	245	382
New England	8 b	8	0	299	284	Philadelphia	5	11	0	272	357
AEC WILD C	ΔRD	DI AVC	FFQ.	Tonna	2000 22	Ruffalo 16: Miami	20 5	altte	17		

AFC WILD CARD PLAYOFFS: Tennessee 22, Buffalo 16; Miami 20, Seattle 17 AFC PLAYOFFS: Jacksonville 62. Miami 7: Tennessee 19. Indianapolis 16

AFC CHAMPIONSHIP: Tennessee 33, Jacksonville 14

NFC WILD CARD PLAYOFFS: Washington 27, Detroit 13; Minnesota 27, Dallas 10

NFC PLAYOFFS: St. Louis 49, Minnesota 37; Tampa Bay 13, Washington 13

NFC CHAMPIONSHIP: St. Louis 11, Tampa Bay 6 SUPER BOWL XXXIV: St. Louis 23. Tennessee 16

AMER	ICAN	I CON	FERE	NCE		NATIONAL CONFERENCE					
V	Veste	ern Div	isior	1		1	Veste	rn Di	visio	n	
Team	W	L	Т	Pts	Opp	Team	W	L	Т	Pts	Opp
Raiders	12	4	0	479	299	New Orleans	10	6	0	354	305
Denver	11	5	0	485	369	St. Louis	10	6	0	540	471
Kansas City	7	9	0	355	354	Carolina	7	9	0	310	310
Seattle	6	10	0	320	405	San Francisco	6	10	0	388	422
San Diego	1	15	0	269	440	Atlanta	4	12	0	252	413
	Centr	al Divi	sion				Centr	al Div	/isio	n	
Tennessee	13	3	0	346	191	Minnesota	11	5	0	397	371
Baltimore	12	4	0	333	165	Tampa Bay	10	6	0	388	269
Pittsburgh	9	7	0	321	255	Green Bay	9	7	0	353	323
Jacksonville	7	9	0	367	327	Detroit	9	7	0	307	307
Cincinnati	4	12	0	185	359	Chicago	5	11	0	216	355
Cleveland	3	13	0	161	419						
E	aste	rn Divi	sion				Easte	rn Div	visio	n	
Miami	11	5	0	323	226	NY Giants	12	4	0	328	246
Indianapolis	10	6	0	429	326	Philadelphia	11	5	0	351	245
NY Jets	9	7	0	321	321	Washington	8	8	0	281	269
Buffalo	8	8	0	315	350	Dallas	5	11	0	294	361
New England	d 5	11	0	276	338	Arizona 3 13 0 210 443					
AFC WILD CARD PLAYOFFS: Baltimore 21, Denver 3; Miami 23, Indianapolis 17 (OT)											

AFC PLAYOFFS: Raiders 27, Miami 0; Baltimore 24, Tennessee 10

AFC CHAMPIONSHIP: Baltimore 16, Raiders 3

NFC WILD CARD PLAYOFFS: New Orleans 31, St. Louis 28; Philadelphia 21, Tampa Bay 3

NFC PLAYOFFS: Minnesota 34, New Orleans 16; NY Giants 20, Philadelphia 10

NFC CHAMPIONSHIP: NY Giants 41, Minnesota 0 SUPER BOWL XXXV: Baltimore 34, NY Giants 7

2001

AMER	ICAN	I CON	FERE	ENCE		NATI	NATIONAL CONFERENCE						
V	Neste	ern Div	isior	1		1	Weste	rn Di	visic	n			
Team	W	L	Т	Pts	Opp	Team	W	L	Т	Pts	Opp		
Raiders	10	6	0	399	327	St. Louis	14	2	0	503	273		
Seattle	9	7	0	301	324	San Francisco	12	4	0	409	282		
Denver	8	8	0	340	339	New Orleans	7	9	0	333	409		
Kansas City	6	10	0	320	344	Atlanta	7	9	0	291	377		
San Diego	5	11	0	332	321	Carolina	1	15	0	253	410		
(Centr	al Divi	sion				Centr	al Div	/isio	n			
Pittsburgh	13	3	0	352	212	Chicago	13	3	0	338	203		
Baltimore	10	6	0	303	265	Green Bay	12	4	0	390	266		
Cleveland	7	9	0	285	319	Tampa Bay	9	7	0	324	280		
Tennessee	7	9	0	336	388	Minnesota	5	11	0	290	390		
Jacksonville	6	10	0	294	286	Detroit	2	14	0	270	424		
Cincinnati	6	10	0	226	309								
E	Easte	rn Divi	sion				Easte	ern Di	visio	on			
New England	d 11	5	0	371	272	Philadelphia	11	5	0	343	208		
Miami	11	5	0	344	290	Washington	8	8	0	256	303		
NY Jets	10	6	0	308	295	NY Giants	7	9	0	294	321		
Indianapolis	6	10	0	413	486	Arizona	7	9	0	295	343		
Buffalo	3	13	0	265	420	Dallas	5	11	0	246	338		
AFC WILD C	ARD	PLAYC	FFS:	Raide	ers 38.	NY Jets 24: Baltimo	ore 20.	Mian	ni 3				

AFC PLAYOFFS: New England 16, Raiders 13 (OT); Pittsburgh 27, Baltimore 10

AFC CHAMPIONSHIP: New England 24, Pittsburgh 17

NFC WILD CARD PLAYOFFS: Philadelphia 31, Tampa Bay 9; Green Bay 25, San Francisco 15

NFC PLAYOFFS: Philadelphia 33, Chicago 19; St. Louis 45, Green Bay 17

NFC CHAMPIONSHIP: St. Louis 29, Philadelphia 24

SUPER BOWL XXXVI: New England 20, St. Louis 17

AMER	ICAN	CON	ERE	NCE		NATIONAL CONFERENCE							
V	Veste	rn Div	isior	1		V	/este	rn Di	visio	on			
Team	W	L	Т	Pts	Opp	Team	W	L	Т	Pts	Opp		
Raiders	11	5	0	450	304	San Francisco	10	6	0	367	351		
Denver	9	7	0	392	344	St. Louis	7	9	0	316	369		
San Diego	8	8	0	333	367	Seattle	7	9	0	355	369		
Kansas City	8	8	0	467	399	Arizona	5	11	0	262	417		
E	aste	rn Divi	sion			E	aste	rn Div	/isic	n			
NY Jets	9	7	0	359	336	Philadelphia	12	4	0	415	241		
New England	9	7	0	381	346	NY Giants	10	6	0	320	279		
Miami	9	7	0	378	301	Washington	7	9	0	307	365		
Buffalo	8	8	0	379	397	Dallas	5	11	0	217	329		
N	orthe	rn Div	isior	1		N	Northern Division						
Pittsburgh	10	5	1	390	345	Green Bay	12	4	0	398	328		
Cleveland	9	7	0	344	320	Minnesota	6	10	0	390	442		
Baltimore	7	9	0	316	354	Chicago	4	12	0	281	379		
Cincinnati	2	14	0	279	456	Detroit	3	13	0	306	451		
Sc	outhe	ern Div	isior	1		S	outhe	ern Di	visi	on			
Tennessee	11	5	0	367	324	Tampa Bay	12	4	0	346	196		
Indianapolis	10	6	0	349	313	Atlanta	9	6	1	402	314		
Jacksonville	6	10	0	328	315	New Orleans	9	7	0	432	388		
Houston	4	12	0	213	356	Carolina	7	9	0	258	302		
AFC WILD C	ARD	PLAYO	FFS:	NY Je	ets 41,	Indianapolis 0; Pittsb	urgh:	36, C	eve	land 33			
	FC PLAYOFFS: Tennessee 34, Pittsburgh 31; Raiders 30, NY Jets 10												
		N HD. P	-:-	44	T	04							

AFC CHAMPIONSHIP: Raiders 41, Tennessee 24

NFC WILD CARD PLAYOFFS: Atlanta 27, Green Bay 7; San Francisco 39, NY Giants 38

NFC PLAYOFFS: Philadelphia 20, Atlanta 6; Tampa Bay 31, San Francisco 6

NFC CHAMPIONSHIP: Tampa Bay 27, Philadelphia 10 SUPER BOWL XXXVII: Tampa Bay 48, Raiders 21

2003

		2000												
	AMERI	CAN	CON	FERE	ENCE		NATIONAL CONFERENCE							
	V	/este	ern Div	isior	1		V	Veste	rn Di	visio	n			
	Team	W	L	Т	Pts	Opp	Team	W	L	Т	Pts	Opp		
	Kansas City	13	3	0	484	332	St. Louis	12	4	0	447	328		
	Denver	10	6	0	381	301	Seattle	10	6	0	404	327		
	Raiders	4	12	0	270	379	San Francisco	7	9	0	384	337		
	San Diego	4	12	0	313	441	Arizona	4	12	0	225	452		
	E	aste	rn Divi	ision				Easte	rn Div	/isio	n			
	New England	14	2	0	348	238	Philadelphia	12	4	0	374	287		
	Miami	10	6	0	311	261	Dallas	10	6	0	289	260		
	Buffalo	6	10	0	243	279	Washington	5	11	0	287	372		
NY Jets 6 10 0 283 299 NY Giants 4 12 0 24														
	No	orth	ern Div	risior	1		N	lorthe	ern Di	visio	on			
	Baltimore	10	6	0	391	281	Green Bay	10	6	0	442	307		
	Cincinnati	8	8	0	346	384	Minnesota	9	7	0	416	353		
	Pittsburgh	6	10	0	300	327	Chicago	7	9	0	283	346		
	Cleveland	5	11	0	254	322	Detroit	5	11	0	270	379		
	Sc	outh	ern Div	/isio	า		S	outhe	ern Di	ivisi	on			
	Indianapolis	12	4	0	447	336	Carolina	11	5	0	325	304		
	Tennessee	12	4	0	435	324	New Orleans	8	8	0	340	326		
	Jacksonville	5	11	0	276	331	Tampa Bay	7	9	0	301	264		
	Houston	5	11	0	255	380	Atlanta	5	11	0	299	422		
	AFC WILD CARD PLAYOFFS: Tennessee 20, Baltimore 17; Indianapolis 41, Denver 10													
	AFC PLAYOF	AFC PLAYOFFS: New England 17, Tennessee 14; Indianapolis 38, Kansas City 31												
	AFC CHAMP	IONS	SHIP: N	lew E	Englan	d 24, lı	ndianapolis 14			-				

NFC WILD CARD PLAYOFFS: Carolina 29, Dallas 10; Green Bay 33, Seattle 27 NFC PLAYOFFS: Carolina 29, St. Louis 23; Philadelphia 20, Green Bay 17

NFC CHAMPIONSHIP: Carolina 14, Philadelphia 3

SUPER BOWL XXXVIII: New England 32, Carolina 29

AMER	ICAN	CON	FERE	ENCE		NATIONAL CONFERENCE							
V	Veste	ern Div	isior	1		V	Veste	rn Di	visio	n			
Team	W	L	Т	Pts	Opp	Team	W	L	Т	Pts	Opp		
San Diego	12	4	0	446	313	Seattle	9	7	0	371	373		
Denver	10	6	0	381	304	St. Louis	8	8	0	319	392		
Kansas City	7	9	0	483	435	Arizona	6	10	0	284	322		
Raiders	5	11	0	320	442	San Francisco	2	14	0	259	452		
E	aste	rn Divi	ision				Easte	rn Di	visio	n			
New England	d 14	2	0	437	260	Philadelphia	13	3	0	386	260		
NY Jets	10	6	0	333	261	NY Giants	6	10	0	303	347		
Buffalo	9	7	0	395	284	Dallas	6	10	0	293	405		
Miami 4 12 0 275 354 Washington 6 10 0 240 265 Northern Division Northern Division													
N	orthe	ern Div	risior	1		N	Northern Division						
Pittsburgh	15	1	0	372	251	Green Bay	10	6	0	424	380		
Baltimore	9	7	0	317	268	Minnesota	8	8	0	405	395		
Cincinnati	8	8	0	374	372	Detroit	6	10	0	296	350		
Cleveland	4	12	0	276	390	Chicago	5	11	0	231	331		
S		ern Div	/isio	า		_	outhe		ivisi	on			
Indianapolis		4	0	522	351	Atlanta	11	5	0	340	337		
Jacksonville	9	7	0	261	280	New Orleans	8	8	0	348	405		
Houston	7	9	0	309	339	Carolina	7	9	0	355	339		
Tennessee	5	11	0	344	439	Tampa Bay	5	11	0	301	304		
						20, San Diego 17 (O							
						Jets 17 (OT); New Er	igland	20,	India	napolis	3 :		
AFC CHAMP													
	NFC WILD CARD PLAYOFFS: St. Louis 27, Seattle 20; Minnesota 31, Green Bay 17												
						Philadelphia 27, Minr	esota	14					
NFC CHAMP	NOIS	SHIP: F	Philac	lelphia	27, Atl	anta 10							

2005

SUPER BOWL XXXIX: New England 24, Philadelphia 21

AMER	ICAN	I CONI	FERE	NCE		NATIO	NATIONAL CONFERENCE					
V	Veste	ern Div	isior	1		V	Veste	rn Di	visio	n		
Team	W	L	Т	Pts	Opp	Team	W	L	Т	Pts	Opp	
Denver	13	3	0	395	258	Seattle	13	3	0	452	271	
Kansas City	10	6	0	403	325	St. Louis	6	10	0	363	429	
San Diego	9	7	0	418	312	Arizona	5	11	0	311	387	
Raiders	4	12	0	290	383	San Francisco	4	12	0	239	428	
E	aste	rn Divi	sion			E	Easte	rn Div	/isio	n		
New England	d 10	6	0	379	338	NY Giants	11	5	0	422	314	
Miami	9	7	0	318	317	Washington	10	6	0	359	293	
Buffalo	5	11	0	271	367	Dallas	9	7	0	325	308	
NY Jets	4	12	0	240	355	Philadelphia	6	10	0	310	388	
N	orthe	ern Div	isior	1		N	orthe	ern Di	visio	on		
Cincinnati	11	5	0	421	350	Chicago	11	5	0	260	202	
Pittsburgh	11	5	0	389	258	Minnesota	9	7	0	306	344	
Baltimore	6	10	0	265	299	Detroit	5	11	0	254	345	
Cleveland	6	10	0	232	301	Green Bay	4	12	0	298	344	
S	outhe	ern Div	risior	1		S	outhe	ern Di	ivisi	on		
Indianapolis	14	2	0	439	247	Tampa Bay	11	5	0	300	274	
Jacksonville	12	4	0	361	269	Carolina	11	5	0	391	259	
Tennessee	4	12	0	299	421	Atlanta	8	8	0	351	341	
Houston	2	14	0	260	431	New Orleans	3	13	0	235	398	
						I 28, Jacksonville 3;				Cincinn	ati 17	
AFC PLAYOR	FS: [Denver	27, I	New E	ngland	13; Pittsburgh 21, In	diana	polis	18			

AFC CHAMPIONSHIP: Pittsburgh 34, Denver 17
NFC WILD CARD PLAYOFFS: Washington 17, Tampa Bay 10; Carolina 23, New York Giants 0

NFC PLAYOFFS: Seattle 20, Washington 10; Carolina 29, Chicago 21

NFC CHAMPIONSHIP: Seattle 34, Carolina 14 SUPER BOWL XL: Pittsburgh 21, Seattle 10

AMERIC	CAN	CONF	EREN	CE		NATIO	NATIONAL CONFERENCE						
W	ester	n Divis	sion			W	este	ern Divi	ision				
Team	W	L	Т	Pts	Opp	Team	W	L	Т	Pts	Opp		
San Diego	14	2	0	492	303	Seattle	9	7	0	335	341		
Kansas City	9	7	0	331	315	St. Louis	8	8	0	367	381		
Denver	9	7	0	319	305	San Francisco	7	9	0	298	412		
Raiders	2	14	0	168	332	Arizona	5	11	0	314	389		
Ea	sterr	n Divis	ion			Eastern Division							
New England	12	4	0	385	237	Philadelphia	10	6	0	328	323		
NY Jets	10	6	0	316	295	Dallas	9	7	0	425	350		
Buffalo	7	9	0	300	311	NY Giants	8	8	0	355	362		
Miami	6	10	0	260	283	Washington	5	11	0	307	376		
No	rther	n Divis	sion			Northern Division							
Baltimore	13	3	0	353	201	Chicago	13	3	0	427	255		
Cincinnati	8	8	0	373	331	Green Bay	8	8	0	301	366		
Pittsburgh	8	8	0	353	315	Minnesota	6	10	0	282	327		
Cleveland	4	12	0	238	356	Detroit	3	13	0	305	398		
So	uther	n Divi	sion			Sc	outh	ern Div	isior	1			
Indianapolis	12	4	0	427	360	New Orleans	10	6	0	413	322		
Tennessee	8	8	0	324	400	Carolina	8	8	0	270	305		
Jacksonville	8	8	0	371	274	Atlanta	7	9	0	292	328		
Houston	6	10	0	267	366	Tampa Bay	4	12	0	211	353		
AFC WILD CAR	D PI A	VOFFS	· India	nanolis	22 Kai	neas City 8: New Eng	land	37 Nov	Vork	lote 1	6		

AFC WILD CARD PLAYOFFS: Indianapolis 23, Kansas City 8; New England 37, New York Jets 16

AFC PLAYOFFS: Indianapolis 15, Baltimore 6; New England 24, San Diego 21

AFC CHAMPIONSHIP: Indianapolis 38, New England 34

NFC WILD CARD PLAYOFFS: Seattle 21, Dallas 20; Philadelphia 23, New York Giants 20

NFC PLAYOFFS: New Orleans 27, Philadelphia 24; Chicago 27, Seattle 24 (OT)

NFC CHAMPIONSHIP: Chicago 39, New Orleans 14

SUPER BOWL XLI: Indianapolis 29, Chicago 17

2007

AMERICAN CONFERENCE NATIONAL CONFERENCE													
	_	I CON					NATIONAL CONFERENCE Western Division						
					_			יום ווו			_		
Team	W	L	Т	Pts	Opp	Team	W	L	Т	Pts	Opp		
San Diego	11	5	0	412	284	Seattle	10	6	0	393	291		
Denver	7	9	0	320	409	Arizona	8	8	0	404	399		
Kansas City	4	12	0	226	335	San Francisco	5	11	0	219	364		
Raiders	4	12	0	283	398	St. Louis	3	13	0	263	438		
E	Easte	rn Divi	ision			E	Easte	rn Div	/isio	n			
New England	d 16	0	0	589	274	Dallas	13	3	0	455	325		
Buffalo	7	9	0	252	354	NY Giants	10	6	0	373	351		
NY Jets	4	12	0	268	355	Washington	9	7	0	334	310		
Miami 1 15 0 267 437 Philadelphia 8 8 0 336 300 Northern Division Northern Division													
N	orthe	ern Div	risior	1		N	orthe	rn Di	visio	on			
Pittsburgh	10	6	0	393	269	Green Bay	13	3	0	435	291		
Cleveland	10	6	0	402	382	Minnesota	8	8	0	365	311		
Cincinnati	7	9	0	380	385	Detroit	7	9	0	346	444		
Baltimore	5	11	0	275	384	Chicago	7	9	0	334	348		
S	outhe	ern Div	isior	ı		S	outhe	ern Di	visio	on			
Indianapolis	13	3	0	450	262	Tampa Bay	9	7	0	334	270		
Jacksonville	11	5	0	411	304	Carolina	7	9	0	267	347		
Tennessee	10	6	0	301	297	New Orleans	7	9	0	379	388		
Houston	8	8	0	379	384	Atlanta	4	12	0	259	414		
AFC WILD C	ARD	PLAYC	FF: ر	Jackso	nville 3	1, Pittsburgh 29; Sar	n Dieg	jo 17,	Ten	nessee	6		
AFC PLAYOR	AFC PLAYOFFS: New England 31, Jacksonville 20; San Diego 28, Indianapolis 24												
AFC CHAMP	PIONS	SHIP: N	lew E	Englan	d 21, S	an Diego 12							
NFC WILD C	ARD	PLAYC)FF: \$	Seattle	35, Wa	ashington 14; NY Gia	nts 2	4, Tan	npa I	Bay 14			

NFC PLAYOFFS: Green Bay 42, Seattle 20; NY Giants 21, Dallas 17

NFC CHAMPIONSHIP: NY Giants 23, Green Bay 20 (OT) SUPER BOWL XLII: NY Giants 17, New England 14

AMER	ICAN	I CON	FERE	ENCE		NATIO	NATIONAL CONFERENCE					
٧	Veste	ern Div	isior	1		V	/este	rn Di	visio	n		
Team	W	L	Т	Pts	Opp	Team	W	L	Т	Pts	Opp	
San Diego	8	8	0	439	347	Arizona	9	7	0	427	426	
Denver	8	8	0	370	448	San Francisco	7	9	0	339	381	
Raiders	5	11	0	263	388	Seattle	4	12	0	294	392	
Kansas City	2	14	0	291	440	St. Louis	2	14	0	232	465	
E	aste	rn Divi	ision			Eastern Division						
Miami	11	5	0	345	317	NY Giants	12	4	0	427	294	
New England	111	5	0	410	309	Philadelphia	9	6	1	416	289	
NY Jets	9	7	0	405	356	Dallas	9	7	0	362	365	
Buffalo												
N	orthe	ern Div	risior	1		N	orthe	rn Di	visio	on		
Pittsburgh	12	4	0	347	223	Minnesota	10	6	0	379	333	
Baltimore	11	5	0	385	244	Chicago	9	7	0	375	350	
Cincinnati	4	11	1	204	364	Green Bay	6	10	0	419	380	
Cleveland	4	12	0	232	350	Detroit	0	16	0	268	517	
So	outh	ern Div	oisiv	1		S	outhe	ern Di	ivisi	on		
Tennessee	13	3	0	375	234	Carolina	12	4	0	414	329	
Indianapolis	12	4	0	377	298	Atlanta	11	5	0	391	325	
Houston	8	8	0	366	394	Tampa Bay	9	7	0	361	323	
Jacksonville	5	11	0	302	367	New Orleans	8	8	0	463	393	
AFC WILD C	AFC WILD CARD PLAYOFF: San Diego 23, Indianapolis 17; Baltimore 27, Miami 9											
AFC PLAYOF	FS:	Baltimo	ore 13	3, Tenr	nessee	10; Pittsburgh 35, Sa	n Die	go 24	1			

AFC PLAYOFFS: Baltimore 13, Tennessee 10; Pittsburgh 35, San Diego 24

AFC CHAMPIONSHIP: Pittsburgh 23, Baltimore 14

NFC WILD CARD PLAYOFF: Arizona 30, Atlanta 24; Philadelphia 26, Minnesota 14 NFC PLAYOFFS: Arizona 33, Carolina 13; Philadelphia 23, NY Giants 11

NFC CHAMPIONSHIP: Arizona 32, Philadelphia 25

SUPER BOWL XLIII: Pittsburgh 27, Arizona 23

2009

AMER	ICAN	CON	FERE	ENCE							
\	Neste	rn Div	isior	1		V	Veste	rn Di	visio	on	
Team	W	L	Т	Pts	Opp	Team	W	L	Т	Pts	Opp
San Diego	13	3	0	454	320	Arizona	10	6	0	375	325
Denver	8	8	0	326	324	San Francisco	8	8	0	330	281
Raiders	5	11	0	197	379	Seattle	5	11	0	280	390
Kansas City	4	12	0	294	424	St. Louis	1	15	0	175	436
E	Eastei	n Divi	ision			I	Easte	rn Di	visio	n	
New Englan	d 10	6	0	427	285	Dallas	11	5	0	361	250
NY Jets	9	7	0	348	236	Philadelphia	11	5	0	429	337
Miami	7	9	0	360	390	N.Y. Giants	8	8	0	402	427
Buffalo	6	10	0	258	326	Washington	4	12	0	266	336
N	orthe	rn Div	risior	1		N	lorthe	rn Di	ivisi	on	
Cincinnati	10	6	0	305	291	Minnesota	12	4	0	470	312
Baltimore	9	7	0	391	261	Green Bay	11	5	0	461	297
Pittsburgh	9	7	0	368	324	Chicago	7	9	0	327	375
Cleveland	5	11	0	245	375	Detroit	2	14	0	262	494
S	outhe	rn Div	/isior	า		S	outhe	ern D	ivisi	on	
Indianapolis	14	2	0	416	307	New Orleans	13	3	0	510	341
Houston	9	7	0	388	333	Atlanta	9	7	0	363	325
Tennessee	8	8	0	354	402	Carolina	8	8	0	315	308
Jacksonville	-	9	0	290	380	Tampa Bay	3	13	0	244	400
						incinnati 14; Baltimo			Eng	gland 14	
AFC PLAYO	FC PLAYOFFS: Indianapolis 20, Baltimore 3; NY Jets 17, San Diego 14										

AFC CHAMPIONSHIP: Indianapolis 30, NY Jets 17

NFC WILD CARD PLAYOFF: Dallas 34, Philadelphia 14; Arizona 51, Green Bay 45 (OT)

NFC PLAYOFFS: New Orleans 45, Arizona 14; Minnesota 34, Dallas 3

NFC CHAMPIONSHIP: New Orleans 31, Minnesota 28 (OT)

SUPER BOWL XLIV: New Orleans 31, Indianapolis 17

ALL-TIME RAIDERS COACHES

HEAD COACHES

CABLE, Tom	. Western Kentucky	2008-10
	. Illinois Benedictine	
	Syracuse	
*	St. Mary's	
	Stanford.	
	. Pacific	
	. Dayton	
	Fresno State	
•	. Cal Poly, San Luis Obispo	
	. Georgia	
	Eastern Illinois	
	. Maryland Eastern Shore	
	Oregon	
	. California	
VVI II I L, IVIIKO	ASSISTANT COACHES	1995-90
ADAMO T		0000
	. Air Force	
	. Akron	
	Florida State	
	Bowling Green	
	Florida State	
	North Carolina A&T	
•	UCLA	
	. Navy	
	. Grambling	
	. Western Kentucky	
	. Idaho	
	. Illinois Benedictine	
*	Brockport State	
	Pittsburgh	
	. Kansas State	
	. UCLA	
· ·	. Purdue	
	Oklahoma	
	. Colorado State	
	Oregon	
	. San Diego State	
	. Western Michigan	
	. James Madison	
	Notre Dame	
	Penn State	
	. UCLA	
, 55 ;	East Tennessee State	
•	. Montclair State	
	San Diego State	
	Long Beach State	
	. Weber State	
, ,	Stanford	
	. Western Carolina	
	. Pacific	
FOX Jaha	. Houston.	2006
	. San Diego State	
FRANKLIN, CRET	. Utah	1980-86

	. TCU
GANSZ, Frank Jr	. Citadel
	. St. Mary's
	Davidson
	Fullerton College
	•
	. Hobart
	. Villanova
GUIDICI, Fred	. San Jose State
GUY John	. North Carolina A&T
	. UC Davis
	Pacific
	. USC
	. Oklahoma
HANSON, Randy	. Pacific (Ore.)
HARBAUGH, Jim	. Michigan
HARRIS Bishop	North Carolina Central
	Indiana of Pennsylvania
	Florida
	. McNeese State
HOLOVAK, Mike	. Boston College
JACKSON, Hue	. Pacific
JENKINS, Robert	. UCLA
	Jersey City State
	Arkansas
•	. Northeast Oklahoma
	. Nevada
KENNAN, Larry	. La Verne
KNAPP, Greg	. Sacramento State
	. Miami (Ohio)
	. Washington
	. Louisiana State
	. Ohio State
	. Stanford
LOPEZ, Clayton	. Nevada
LOWE, Woodrow	. Alabama
	. Mt. Union
	Cal Poly, San Luis Obispo
	Notre Dame
,	
	. Ohio State
	. Mississippi State
MARINOVICH, Marv	. Southern California
MARSHALL, John	. Washington State
MARTIN Don	. Harvard
MARTINDALE Don	. Defiance College
	Northwestern Oklahoma State
	. Pittsburgh
McELWAIN, Jim	. Eastern Washington
	. Colorado
MEYERS, Bill	. Stanford
	. Washington & Lee
*	. Washington State
	. Washington State
	. Army
	. California-Davis
	. Colorado
MORTON, John	. Western Michigan
	Southern Connecticut
	lowa
	La Verne
Un I WATEN, SIEVE	. La veille 1976-80, 1990-94

DAGAC Frod	. Ohio State	2001.06
,	. Wyoming	
	. Kansas	
	. Weber State	
	. Alabama	
	. Penn State	
	. San Francisco State	
	. Michigan State	
RATHMAN, Tom	. Nebraska	2007-08
	. Georgia	
	. Michigan State	
REILLY, Jack	. Long Beach State	1994
ROACH, Paul	. Black Hills State	1972-74
ROBINSON, John	. Oregon	1975
ROBISKIE, Terry	. LSU	1982-93
	. Western State (Colo.)	
	. Stephen F. Austin	
	. Temple.	
	. Washington State	
	Stanford	
	Southwestern Oklahoma State	
	Brigham Young	
· ·	5 5	
	. Sacramento State	
	. Lehigh	
SCHNEIDER, Brian	. Colorado State	2007-08
	. Utah State	
	. Stanford	
,	. New Mexico	
	. Maryland State	
	. UCLA	
SHOOP, John	. University of the South	2005-06
SIMS, Darryl	. Wisconsin	2006
SKIPPER, Kelly	. Fresno State	2007-10
SLATER, Jackie	. Jackson State	2006
SPENCER, Kevin	. Springfield	1995-97
SPENCER, Oliver	. Kansas	1962-79
	. North Carolina State	
	. John Carroll	
	. William & Mary	
	Portland State	
	Northern Arizona.	
	. Cal Poly, San Luis Obispo	
	. Morehead State.	
	Long Beach State	
	Ohio State	
	San Jose State	
	. U.C. Santa Barbara1983	
	. Alabama	
	. Illinois	
	. Tulane	
	. Utah State	
	. California	
•	. Cal Poly, San Luis Obispo	
WHITTINGTON, Arthur	. Southern Methodist	1993-94
WILLSEY, Ray	. California	1978-87
WILSON, Mike	. Washington State	1995-96
WOOD, Dick	. Auburn	1969-70
ZEMAN, Bob	. Wisconsin	7, 1984-86

ALL-TIME RAIDERS PLAYERS

	A	
ACKERMAN, Rick	. Memphis State	.DT1984, 1987
ADAMS, Sam	. Texas A&M	.DT2002
	. Memphis State	
	. East Carolina	
	. South Carolina	
	. New Mexico	
	. Northern Illinois	
	. Kansas State	
	. Penn State	
	. Houston	
	. Baylor	
ALLEN Marcus	Southern California	DB 1092 02
	Stanford	
	. Yankton	
	. Arizona State	
	San Jose State	
	Fort Valley State	
	. UCLA	
ARAGUZ. Leo	. Stephen F. Austin	.P 1996-99
ARCHER, Dan	. Oregon	.T 1967
ARMSTRONG, Ramon	. Texas Christian	.T 1960
ARMSTRONG, Trace	. Florida	.DE
	. Northwestern	
	. Northwestern	
	. Central Oklahoma	
	. California	
	. UCLA	
ATKINS, Pervis	. New Mexico State	.WR1965-66
ATKINSON, George	. Morris Brown	.DB1968-77
	—В—	
	. Stanford	
	. Penn State	
	. Tennessee	
	. Texas A&M	
	. UCLA	
DALL, Jerry	. Southern Methodist	.DI1994-90
BANKS Estos	. Colorado	DD 1067
	. Tulane	
	Southern California	
	. Kent State	
	. Arizona	
BARNES. Jeff	. California	.LB
	. Washington	
BARNES, Larry	. Colorado State	.LB1960
	. California	
	. Rice	
	. Virginia Union	
	. Fresno State	
	. Fresno State	
	. Maryland	
	. Texas A&M	
	. Wisconsin	
	. Michigan State	
	Notre Dame	
	. Norrolk State	
	. Calgary	
	Southern California	
	. Hamline	
	Oklahoma	
	. Nebraska	
	. South Carolina State	
,		

BESSILLIEU, Don	. Georgia Tech	.DB	1983, 1985
BEUERLEIN. Steve	. Notre Dame	.QB	1988-90
	. Colorado		
BILETNIKOFF, Fred	. Florida State	.WR	1965-78
BIRD Rodger	. Kentucky	DB	1966-68
	. Houston		
	. Fresno State		
BLACK, Barry	. Boise State	.G	1987
	. Kentucky		
	. Cal State-Hayward		
BONNESS, Rik	. Nebraska	.LB	1976
	. Cornell		
	. Cincinnati		
	. San Diego State		
BOYD. Jerome	. Oregon	.DB	2009
BOVDSTON May	. Oklahoma	TE	1062
	. East Texas State		
BRABHAM. Carv	. Southern Methodist	.DB	1994
	. California		
	Ohio State		
BRANCH, Calvin	. Colorado State	.DB 1	1997-00. 2005
	. Colorado		
	. Connecticut		
BRANTON, Gene	. Texas Southern	.TE	1987
BRAVO Alex	. Cal Poly, San Luis Obispo	DB	1960-61
BRATION, Tyler	. Colorado	.DE	2003-07
BREECH, Jim	. California	.K	1978-79
BREWINGTON Jim	. North Carolina College	T	1961
	. Washington		
	. Clemson		
BROOKS, Aaron	. Virginia	.QB	2006
	. Fresno State		
	. North Carolina		
BROUGHTON, Willie	. Miami	.DT	1992-93
BROWN Bob	. Nebraska	Т	1971-73
	. Houston		
	. McNeese State		
BROWN Derek	. Notre Dame	TF	1998
	Fresno State		
	. Texas Christian		
BROWN, Ricky	. Boston College	.LB	2006-09
	. Southern California		
	. Arizona State		
BROWN, Tim	. Notre Dame	.WR	1988-03
BROWN Willie	. Grambling	DB	1967-78
	Boston College		
	. Southern California		
BROWNING, Dave	. Washington	.DE-DT	1978-82
BBLICE Aundray	. Auburn	DF	1992-98
	. Colorado		
BRYANT, Desmond	. Harvard	.DT	
BRYANT Tony	. Florida State	DF	1999-02
	Kentucky		
	Louisville		
BUCHANON, Phillip	. Miami (Fla.)	.DB	2002-04
BLICHANON William	Southern California	W/D	2006
BUOTKOWOK B	. Southern Camornia	. Wn	2000
BUCZKOWSKI, Bob	. Pittsburgh	.DE	1987
BUDNESS, Bill	. Boston University	.LB	1964-70
	Stanford		
	. Catawba		
BUNCH, Jarrad	. Michigan	.RB	1994
	. Georgia Tech		
	. Mississippi		
BURTON, Ron	. North Carolina	.LB	1990
BUSH. Michael	. Louisville	.RB	2007-09
	. Wayne State		
BYHD, Darryl	. Illinois	.LB1	983-84, 1987

_	
c —	

CALDWELL Tony	. Washington	LB 1983-85
	. Cal State-Fullerton	
	. Washington	
CAMPBELL, Joe	. Maryland	.DE 1980-81
CAMPBELL Stan	. Iowa State	G 1962
CANNAVINO Ico	. Ohio State	DB 1060.61
	. Louisiana State	
	. Florida	
CARR. Chetti	. Northwest Oklahoma	.WR1987
	. Boise State	
	Northern Arizona	
	. Pittsburgh	
CARTER, Louis	. Maryland	.RB
	. Mississippi	
	Southern Methodist	
	. Texas	
CASPER, Dave	. Notre Dame	.TE
CAVALLI Carmen	. Richmond	DF 1960
	. Southern California	
	. Southern California	
CHAPMAN, Ted	. Maryland	.DE1987
CHARLES. Mike	. Syracuse	.DT1990
	. Morgan State	
CHRISTENSEN, 1000	. Brigham Young	.RB-1E1979-88
CHRISTENSON, Brandon	. Northwest Oklahoma State	.TE2002
CHURCHWELL. Hansen	. Mississippi	.DT1960
	. Illinois	
	. Missouri	
	. Georgia	
CLINE, Tony	. Miami	.DE 1970-75
COLEMAN Kenyon	. UCLA	DF 2002
	East Carolina.	
	. Penn State	
COLLINS, Mo	. Florida	.G-T1998-03
COLLONS, Ferric	. California	.DT1993
COLZIE Neal	. Ohio State	DB 1975-78
	Ohio State	
COMIDS, Derek		. D.D
001100 1		
	. Maryland	.LB-LS
	. Maryland	.LB-LS
CONNERS, Dan	. Maryland	.LB-LS
CONNERS, Dan	. Maryland . Miami . Penn State	LB-LS
CONNERS, Dan	Maryland Miami Penn State Richmond	LB-LS 2007-09 LB 1964-74 .K 2000 .WR 1961
CONNERS, Dan CONWAY, Brett COOLBAUGH, Bob COOPER, Chris	Maryland Miami Penn State Richmond Nebraska-Omaha	LB-LS 2007-09 LB 1964-74 K 2000 WR 1961 DT 2001-03
CONNERS, Dan CONWAY, Brett COOLBAUGH, Bob COOPER, Chris COOPER, Earl	Maryland Miami Penn State Richmond Nebraska-Omaha Rice	LB-LS 2007-09 LB 1964-74 K 2000 WR 1961 DT 2001-03 TE 1986
CONNERS, Dan CONWAY, Brett COOLBAUGH, Bob COOPER, Chris COOPER, Earl	Maryland Miami Penn State Richmond Nebraska-Omaha Rice	LB-LS 2007-09 LB 1964-74 K 2000 WR 1961 DT 2001-03 TE 1986
CONNERS, Dan CONWAY, Brett COOLBAUGH, Bob COOPER, Chris COOPER, Earl COOPER, Jarrod	Maryland Miami Penn State Richmond Nebraska-Omaha Rice Kansas State	LB-LS 2007-09 LB 1964-74 K 2000 WR 1961 DT 2001-03 TE 1986 DB 2004-07
CONNERS, Dan CONWAY, Brett COOLBAUGH, Bob COOPER, Chris COOPER, Earl COOPER, Jarrod COOPER, Marquis	Maryland Miami Penn State Richmond Nebraska-Omaha Rice Kansas State Washington	LB-LS 2007-09 LB 1964-74 K 2000 WR 1961 DT 2001-03 TE 1986 DB 2004-07 LB 2008
CONNERS, Dan CONWAY, Brett COOLBAUGH, Bob COOPER, Chris COOPER, Earl COOPER, Jarrod COOPER, Marquis COPELAND, Horace	Maryland Miami Penn State Richmond Nebraska-Omaha Rice Kansas State Washington Miami	LB-LS 2007-09 LB 1964-74 K 2000 WR 1961 DT 2001-03 TE 1986 DB 2004-07 LB 2008 WR 1999
CONNERS, Dan CONWAY, Brett COOLBAUGH, Bob COOPER, Chris COOPER, Earl COOPER, Jarrod COOPER, Marquis COPELAND, Horace CORMIER, Joe	Maryland Miami Penn State. Richmond Nebraska-Omaha Rice Kansas State Washington Miami Southern California	LB-LS 2007-09 LB 1964-74 K 2000 WR 1961 DT 2001-03 TE 1986 DB 2004-07 LB 2008 WR 1999 LB 1987
CONNERS, Dan CONWAY, Brett COOLBAUGH, Bob COOPER, Chris COOPER, Earl COOPER, Jarrod COOPER, Marquis COPELAND, Horace CORMIER, Joe COSTA, Dave	Maryland Miami Penn State Richmond Nebraska-Omaha Rice Kansas State Washington Miami Southern California Utah	LB-LS 2007-09 LB 1964-74 K 2000 WR 1961 DT 2001-03 TE 1986 DB 2004-07 LB 2008 WR 1999 LB 1987 DT 1963-65
CONNERS, Dan CONWAY, Brett COOLBAUGH, Bob COOPER, Chris COOPER, Earl COOPER, Jarrod COOPER, Marquis COPELAND, Horace CORMIER, Joe COSTA, Dave	Maryland Miami Penn State. Richmond Nebraska-Omaha Rice Kansas State Washington Miami Southern California	LB-LS 2007-09 LB 1964-74 K 2000 WR 1961 DT 2001-03 TE 1986 DB 2004-07 LB 2008 WR 1999 LB 1987 DT 1963-65
CONNERS, Dan CONWAY, Brett COOLBAUGH, Bob COOPER, Chris COOPER, Earl COOPER, Jarrod COOPER, Marquis COPELAND, Horace CORMIER, Joe COSTA, Dave COSTELLO, Joe	Maryland Miami Penn State Richmond Nebraska-Omaha Rice Kansas State Washington Miami Southern California Utah Central Connecticut	LB-LS 2007-09 LB 1964-74 K 2000 WR 1961 DT 2001-03 TE 1986 DB 2004-07 LB 2008 WR 1999 LB 1987 DT 1963-65 LB 1989
CONNERS, Dan CONWAY, Brett COOLBAUGH, Bob COOPER, Chris COOPER, Earl COOPER, Marquis COPELAND, Horace CORMIER, Joe COSTA, Dave COSTELLO, Joe CRAIG, Dobie	Maryland Miami Penn State Richmond Nebraska-Omaha Rice Kansas State Washington Miami Southern California Utah Central Connecticut Howard Payne	LB-LS 2007-09 LB 1964-74 K 2000 WR 1961 DT 2001-03 TE 1986 DB 2004-07 LB 2008 WR 1999 LB 1987 DT 1963-65 LB 1989 WR 1962-63
CONNERS, Dan CONWAY, Brett COOLBAUGH, Bob COOPER, Chris COOPER, Earl COOPER, Marquis COPELAND, Horace CORMIER, Joe COSTA, Dave COSTELLO, Joe CRAIG, Dobie CRAIG, Roger	Maryland Miami Penn State. Richmond Nebraska-Omaha Rice Kansas State Washington Miami Southern California Utah Central Connecticut Howard Payne. Nebraska	LB-LS 2007-09 LB 1964-74 K 2000 WR 1961 DT 2001-03 TE 1986 DB 2004-07 LB 2008 WR 1999 LB 1987 DT 1963-65 LB 1989 WR 1962-63 RB 1991
CONNERS, Dan CONWAY, Brett COOLBAUGH, Bob COOPER, Chris COOPER, Earl COOPER, Jarrod COOPER, Marquis COPELAND, Horace CORMIER, Joe COSTA, Dave COSTELLO, Joe CRAIG, Dobie CRAIG, Roger CROCKETT, Zack	Maryland Miami Penn State. Richmond Nebraska-Omaha Rice Kansas State Washington Miami Southern California Utah Central Connecticut Howard Payne Nebraska Florida State	LB-LS 2007-09 LB 1964-74 K 2000 WR 1961 DT 2001-03 TE 1986 DB 2004-07 LB 2008 WR 1999 LB 1987 DT 1963-65 LB 1989 WR 1962-63 RB 1991 RB 1999-06
CONNERS, Dan CONWAY, Brett COOLBAUGH, Bob COOPER, Chris COOPER, Earl COOPER, Jarrod COOPER, Marquis COPELAND, Horace CORMIER, Joe COSTA, Dave COSTELLO, Joe CRAIG, Dobie CRAIG, Roger CROCKETT, Zack	Maryland Miami Penn State. Richmond Nebraska-Omaha Rice Kansas State Washington Miami Southern California Utah Central Connecticut Howard Payne. Nebraska	LB-LS 2007-09 LB 1964-74 K 2000 WR 1961 DT 2001-03 TE 1986 DB 2004-07 LB 2008 WR 1999 LB 1987 DT 1963-65 LB 1989 WR 1962-63 RB 1991 RB 1999-06
CONNERS, Dan CONWAY, Brett COOLBAUGH, Bob COOPER, Chris COOPER, Earl COOPER, Jarrod COOPER, Marquis COPELAND, Horace CORMIER, Joe COSTA, Dave COSTELLO, Joe CRAIG, Dobie CRAIG, Roger CROCKETT, Zack CROW, Wayne	Maryland Miami Penn State Richmond Nebraska-Omaha Rice Kansas State Washington Miami Southern California Utah Central Connecticut Howard Payne Nebraska Florida State California	LB-LS 2007-09 LB 1964-74 K 2000 WR 1961 DT 2001-03 TE 1986 DB 2004-07 LB 2008 WR 1999 LB 1987 DT 1963-65 LB 1989 WR 1962-63 RB 1991 RB 1999-06 RB-DB 1960-61
CONNERS, Dan CONWAY, Brett COOLBAUGH, Bob COOPER, Chris COOPER, Earl COOPER, Marquis COPELAND, Horace CORMIER, Joe COSTA, Dave COSTELLO, Joe CRAIG, Bobie CRAIG, Roger CROCKETT, Zack CROW, Wayne CRUDUP, Derrick	Maryland Miami Penn State. Richmond Nebraska-Omaha Rice Kansas State Washington Miami Southern California Utah Central Connecticut Howard Payne Nebraska Florida State California Oklahoma	LB-LS 2007-09 LB 1964-74 K 2000 WR 1961 DT 2001-03 TE 1986 DB 2004-07 LB 2008 WR 1999 LB 1987 DT 1963-65 LB 1989 WR 1962-63 RB 1991 RB 1960-61 DB 1989, 1991
CONNERS, Dan CONWAY, Brett COOLBAUGH, Bob COOPER, Chris COOPER, Jarrod COOPER, Marquis COPELAND, Horace CORMIER, Joe COSTA, Dave COSTELLO, Joe CRAIG, Dobie CRAIG, Roger CROCKETT, Zack CROW, Wayne CRUDUP, Derrick CULPEPPER. Daunte	Maryland Miami Penn State. Richmond Nebraska-Omaha Rice Kansas State Washington Miami Southern California Utah Central Connecticut Howard Payne Nebraska Florida State California Oklahoma Central Florida	LB-LS 2007-09 LB 1964-74 K 2000 WR 1961 DT 2001-03 TE 1986 DB 2004-07 LB 2008 WR 1999 LB 1987 DT 1963-65 LB 1989 WR 1962-63 RB 1991 RB 1990-06 RB-DB 1960-61 DB 1989, 1991 QB 2007
CONNERS, Dan CONWAY, Brett COOLBAUGH, Bob COOPER, Chris COOPER, Farl COOPER, Jarrod COOPER, Marquis COPELAND, Horace CORMIER, Joe COSTA, Dave COSTELLO, Joe CRAIG, Dobie CRAIG, Roger CROCKETT, Zack CROW, Wayne CRUDUP, Derrick CULPEPPER, Daunte CUNNINGHAM, Rick	Maryland Miami Penn State. Richmond Nebraska-Omaha Rice Kansas State Washington Miami Southern California Utah Central Connecticut Howard Payne Nebraska Florida State California Oklahoma Central Florida. Texas A & M	LB-LS 2007-09 LB 1964-74 K 2000 WR 1961 DT 2001-03 TE 1986 DB 2004-07 LB 2008 WR 1999 LB 1987 DT 1963-65 LB 1989 WR 1962-63 RB 1991 RB 1999-06 RB-DB 1960-61 DB 1989, 1991 QB 2007 T 1996-98
CONNERS, Dan CONWAY, Brett COOLBAUGH, Bob COOPER, Chris COOPER, Farl COOPER, Jarrod COOPER, Marquis COPELAND, Horace CORMIER, Joe COSTA, Dave COSTELLO, Joe CRAIG, Dobie CRAIG, Roger CROCKETT, Zack CROW, Wayne CRUDUP, Derrick CULPEPPER, Daunte CUNNINGHAM, Rick	Maryland Miami Penn State. Richmond Nebraska-Omaha Rice Kansas State Washington Miami Southern California Utah Central Connecticut Howard Payne Nebraska Florida State California Oklahoma Central Florida	LB-LS 2007-09 LB 1964-74 K 2000 WR 1961 DT 2001-03 TE 1986 DB 2004-07 LB 2008 WR 1999 LB 1987 DT 1963-65 LB 1989 WR 1962-63 RB 1991 RB 1999-06 RB-DB 1960-61 DB 1989, 1991 QB 2007 T 1996-98
CONNERS, Dan CONWAY, Brett COOLBAUGH, Bob COOPER, Chris COOPER, Farl COOPER, Jarrod COOPER, Marquis COPELAND, Horace CORMIER, Joe COSTA, Dave COSTELLO, Joe CRAIG, Dobie CRAIG, Roger CROCKETT, Zack CROW, Wayne CRUDUP, Derrick CULPEPPER, Daunte CUNNINGHAM, Rick	Maryland Miami Penn State. Richmond Nebraska-Omaha Rice Kansas State Washington Miami Southern California Utah Central Connecticut Howard Payne Nebraska Florida State California Oklahoma Ccentral Florida Texas A & M North Carolina	LB-LS 2007-09 LB 1964-74 K 2000 WR 1961 DT 2001-03 TE 1986 DB 2004-07 LB 2008 WR 1999 LB 1987 DT 1963-65 LB 1989 WR 1962-63 RB 1991 RB 1999-06 RB-DB 1960-61 DB 1989, 1991 QB 2007 T 1996-98
CONNERS, Dan CONWAY, Brett COOLBAUGH, Bob COOPER, Chris COOPER, Earl COOPER, Marquis COPELAND, Horace CORMIER, Joe COSTA, Dave COSTELLO, Joe CRAIG, Dobie CRAIG, Roger CROCKETT, Zack CROW, Wayne CRUDUP, Derrick CULPEPPER, Daunte CUNNINGHAM, Rick CURRY, Ronald	Maryland Miami Penn State. Richmond Nebraska-Omaha Rice Kansas State Washington Miami Southern California Utah Central Connecticut Howard Payne Nebraska Florida State California Oklahoma Central Florida Texas A & M North Carolina	LB-LS 2007-09 LB 1964-74 K 2000 WR 1961 DT 2001-03 TE 1986 DB 2004-07 LB 2008 WR 1999 LB 1987 DT 1963-65 LB 1989 WR 1962-63 RB 1991 RB 1990-06 RB-DB 1960-61 DB 1989, 1991 QB 2007 T 1996-98 WR 2002-08
CONNERS, Dan CONWAY, Brett COOLBAUGH, Bob COOPER, Chris COOPER, Earl COOPER, Marquis COPELAND, Horace CORMIER, Joe COSTA, Dave COSTELLO, Joe CRAIG, Dobie CRAIG, Roger CROCKETT, Zack CROW, Wayne CRUDUP, Derrick CULPEPPER, Daunte CUNNINGHAM, Rick CURRY, Ronald DALBY, Dave	Maryland Miami Penn State. Richmond Nebraska-Omaha Rice Kansas State Washington Miami Southern California Utah Central Connecticut Howard Payne Nebraska Florida State California Oklahoma Central Florida Texas A & M North Carolina	LB-LS 2007-09 LB 1964-74 K 2000 WR 1961 DT 2001-03 TE 1986 DB 2004-07 LB 2008 WR 1999 LB 1987 DT 1963-65 LB 1988 WR 1962-63 RB 1991 RB 1999-06 RB-DB 1960-61 DB 1989, 1991 QB 2007 T 1996-98 WR 2002-08 C-G 1972-85
CONNERS, Dan CONWAY, Brett COOLBAUGH, Bob COOPER, Chris COOPER, Earl COOPER, Marquis COPELAND, Horace CORMIER, Joe COSTA, Dave COSTELLO, Joe CRAIG, Dobie CRAIG, Roger CROCKETT, Zack CROW, Wayne CRUDUP, Derrick CULPEPPER, Daunte CUNNINGHAM, Rick CURRY, Ronald DALBY, Dave	Maryland Miami Penn State. Richmond Nebraska-Omaha Rice Kansas State Washington Miami Southern California Utah Central Connecticut Howard Payne Nebraska Florida State California Oklahoma Central Florida Texas A & M North Carolina	LB-LS 2007-09 LB 1964-74 K 2000 WR 1961 DT 2001-03 TE 1986 DB 2004-07 LB 2008 WR 1999 LB 1987 DT 1963-65 LB 1988 WR 1962-63 RB 1991 RB 1999-06 RB-DB 1960-61 DB 1989, 1991 QB 2007 T 1996-98 WR 2002-08 C-G 1972-85
CONNERS, Dan CONWAY, Brett COOLBAUGH, Bob COOPER, Chris COOPER, Jarrod COOPER, Marquis COPER, Marquis COPELAND, Horace CORMIER, Joe COSTA, Dave COSTA, Dave COSTELLO, Joe CRAIG, Dobie CRAIG, Roger CROCKETT, Zack CROW, Wayne CRUDUP, Derrick CULPEPPER, Daunte CUNNINGHAM, Rick CURRY, Ronald DALBY, Dave DALUISO, Brad	Maryland Miami Penn State. Richmond Nebraska-Omaha Rice Kansas State Washington Miami Southern California Utah Central Connecticut Howard Payne Nebraska Florida State California Oklahoma Central Florida. Texas A & M North Carolina	LB-LS 2007-09 LB 1964-74 K 2000 WR 1961 DT 2001-03 TE 1986 DB 2004-07 LB 2008 WR 1999 LB 1987 DT 1963-65 LB 1989 WR 1962-63 RB 1991-88 RB-DB 1960-61 DB 1989, 1991 QB 2007 T 1996-98 WR 2002-08 C-G 1972-85 K 2001
CONNERS, Dan CONWAY, Brett COOLBAUGH, Bob COOPER, Chris COOPER, Jarrod COOPER, Marquis COPER, Marquis COPELAND, Horace CORMIER, Joe COSTA, Dave COSTA, Dave COSTELLO, Joe CRAIG, Dobie CRAIG, Dobie CRAIG, Roger CROCKETT, Zack CROW, Wayne CRUDUP, Derrick CULPEPPER, Daunte CUNNINGHAM, Rick CURRY, Ronald DALBY, Dave DALUISO, Brad DANIELS, Clemon	Maryland Miami Penn State. Richmond Nebraska-Omaha Rice Kansas State Washington Miami Southern California Utah Central Connecticut Howard Payne Nebraska Florida State California Oklahoma Central Florida. Texas A & M North Carolina ——— UCLA UCLA Prairie View	LB-LS 2007-09 LB 1964-74 K 2000 WR 1961 DT 2001-03 TE 1986 DB 2004-07 LB 2008 WR 1999 LB 1987 DT 1963-65 LB 1989 WR 1962-63 RB 1991 RB 1989, 1991 QB 2007 T 1996-98 WR 2002-08 C-G 1972-85 K 2001 RB 1961-67
CONNERS, Dan CONWAY, Brett COOLBAUGH, Bob COOPER, Chris COOPER, Earl COOPER, Jarrod COOPER, Marquis COPELAND, Horace CORMIER, Joe COSTA, Dave COSTELLO, Joe CRAIG, Dobie CRAIG, Roger CROCKETT, Zack CROW, Wayne CRUDUP, Derrick CULPEPPER, Daunte CUNNINGHAM, Rick CURRY, Ronald DALBY, Dave DALUISO, Brad DANIELS, Clemon DANIELS, David	Maryland Miami Penn State. Richmond Nebraska-Omaha Rice Kansas State Washington Miami Southern California Utah Central Connecticut Howard Payne. Nebraska Florida State California Oklahoma Central Florida Texas A & M North Carolina UCLA UCLA Prairie View Florida A&M	LB-LS 2007-09 LB 1964-74 K 2000 WR 1961 DT 2001-03 TE 1986 DB 2004-07 LB 2008 WR 1999 LB 1987 DT 1963-65 LB 1989 WR 1962-63 RB 1991 RB 1999-06 RB-DB 1960-61 DB 1989, 1991 QB 2007 T 1996-98 WR 2002-08 C-G 1972-85 K 2001 RB 1961-67 DT 1966
CONNERS, Dan CONWAY, Brett COOLBAUGH, Bob COOPER, Chris COOPER, Earl COOPER, Jarrod COOPER, Marquis COPELAND, Horace CORMIER, Joe COSTA, Dave COSTELLO, Joe CRAIG, Dobie CRAIG, Roger CROCKETT, Zack CROW, Wayne CRUDUP, Derrick CULPEPPER, Daunte CUNNINGHAM, Rick CURRY, Ronald DALBY, Dave DALUISO, Brad DANIELS, Clemon DANIELS, Clemon DANIELS, David DAVIDSON, Ben	Maryland Miami Penn State. Richmond Nebraska-Omaha Rice Kansas State Washington Miami Southern California Utah Central Connecticut Howard Payne Nebraska Florida State California Oklahoma Central Florida Texas A & M North Carolina UCLA UCLA Prairie View Florida A&M Washington	LB-LS 2007-09 LB 1964-74 K 2000 WR 1961 DT 2001-03 TE 1986 DB 2004-07 LB 2008 WR 1999 LB 1987 DT 1963-65 LB 1989 WR 1962-63 RB 1991 RB 1999-06 RB-DB 1960-61 DB 1989, 1991 QB 2007 T 1996-98 WR 2002-08 C-G 1972-85 K 2001 RB 1961-67 DT 1966 DE 1964-71
CONNERS, Dan CONWAY, Brett COOLBAUGH, Bob COOPER, Chris COOPER, Earl COOPER, Jarrod COOPER, Marquis COPELAND, Horace CORMIER, Joe COSTA, Dave COSTELLO, Joe CRAIG, Dobie CRAIG, Roger CROCKETT, Zack CROW, Wayne CRUDUP, Derrick CULPEPPER, Daunte CUNNINGHAM, Rick CURRY, Ronald DALBY, Dave DALUISO, Brad DANIELS, Clemon DANIELS, Clemon DANIELS, David DAVIDSON, Ben	Maryland Miami Penn State. Richmond Nebraska-Omaha Rice Kansas State Washington Miami Southern California Utah Central Connecticut Howard Payne. Nebraska Florida State California Oklahoma Central Florida Texas A & M North Carolina UCLA UCLA Prairie View Florida A&M	LB-LS 2007-09 LB 1964-74 K 2000 WR 1961 DT 2001-03 TE 1986 DB 2004-07 LB 2008 WR 1999 LB 1987 DT 1963-65 LB 1989 WR 1962-63 RB 1991 RB 1999-06 RB-DB 1960-61 DB 1989, 1991 QB 2007 T 1996-98 WR 2002-08 C-G 1972-85 K 2001 RB 1961-67 DT 1966 DE 1964-71
CONNERS, Dan CONWAY, Brett COOLBAUGH, Bob COOPER, Chris COOPER, Earl COOPER, Jarrod COOPER, Marquis COPELAND, Horace CORMIER, Joe COSTA, Dave COSTELLO, Joe CRAIG, Dobie CRAIG, Roger CROCKETT, Zack CROW, Wayne CRUDUP, Derrick CULPEPPER, Daunte CUNNINGHAM, Rick CURRY, Ronald DALBY, Dave DALUISO, Brad DANIELS, Clemon DANIELS, David DAVIDSON, Ben DAVIDSON, Cotton	Maryland Miami Penn State. Richmond Nebraska-Omaha Rice Kansas State Washington Miami Southern California Utah Central Connecticut Howard Payne Nebraska Florida State California Oklahoma Central Florida Texas A & M North Carolina UCLA UCLA Prairie View Florida A&M Washington Baylor	LB-LS 2007-09 LB 1964-74 K 2000 WR 1961 DT 2001-03 TE 1986 DB 2004-07 LB 2008 WR 1999 LB 1987 DT 1963-65 LB 1989 WR 1962-63 RB 1999-10 RB-DB 1960-61 DB 1989, 1991 QB 2007 T 1996-98 WR 2002-08 C-G 1972-85 K 2001 RB 1961-67 DT 1966 DE 1964-71 QB 1962-69
CONNERS, Dan CONWAY, Brett COOLBAUGH, Bob COOPER, Chris COOPER, Jarrod COOPER, Marquis COPER, Marquis COPELAND, Horace CORMIER, Joe COSTA, Dave COSTA, Dave COSTELLO, Joe CRAIG, Dobie CRAIG, Roger CROCKETT, Zack CROW, Wayne CRUDUP, Derrick CULPEPPER, Daunte CUNNINGHAM, Rick CURRY, Ronald DALBY, Dave DALUISO, Brad DANIELS, Clemon DANIELS, David DAVIDSON, Ben DAVIDSON, Cotton DAVIS, Bruce	Maryland Miami Penn State. Richmond Nebraska-Omaha Rice Kansas State Washington Miami Southern California Utah Central Connecticut Howard Payne Nebraska Florida State California Oklahoma Central Florida. Texas A & M North Carolina UCLA Prairie View Florida A&M Washington Baylor Baylor Baylor Bornia Maryland Resease Richmond PD— UCLA Prairie View Florida A&M Washington Baylor Baylor UCLA	LB-LS 2007-09 LB 1964-74 K 2000 WR 1961 DT 2001-03 TE 1986 DB 2004-07 LB 2008 WR 1999 LB 1987 DT 1963-65 LB 1989 WR 1962-63 RB 1991-88 RB-DB 1960-61 DB 1989, 1991 QB 2007 T 1996-98 WR 2002-08 C-G 1972-85 K 2001 RB 1961-67 DT 1966 DE 1964-71 QB 1962-69 T 1979-87
CONNERS, Dan CONWAY, Brett COOLBAUGH, Bob COOPER, Chris COOPER, Earl COOPER, Marquis COPER, Marquis COPELAND, Horace CORMIER, Joe COSTA, Dave COSTELLO, Joe CRAIG, Dobie CRAIG, Roger CROCKETT, Zack CROW, Wayne CRUDUP, Derrick CULPEPPER, Daunte CUNNINGHAM, Rick CURRY, Ronald DALBY, Dave DALUISO, Brad DANIELS, Clemon DANIELS, David DAVIDSON, Ben DAVIDSON, Cotton DAVIS, Bruce DAVIS, Clarence	Maryland Miami Penn State. Richmond Nebraska-Omaha Rice Kansas State Washington Miami Southern California Utah Central Connecticut Howard Payne. Nebraska Florida State California Oklahoma Central Florida Texas A & M North Carolina UCLA Prairie View Florida A&M Washington Baylor UCLA Southern California	LB-LS 2007-09 LB 1964-74 K 2000 WR 1961 DT 2001-03 TE 1986 DB 2004-07 LB 2008 WR 1999 LB 1987 DT 1963-65 LB 1989 WR 1962-63 RB 1991 RB 1999-06 RB-DB 1980-61 DB 1989, 1991 QB 2007 T 1996-98 WR 2002-08 C-G 1972-85 K 2001 RB 1961-67 DT 1966 DE 1964-71 QB 1962-69 T 1979-87 RB 1962-69 T 1979-87 RB 1971-78
CONNERS, Dan CONWAY, Brett COOLBAUGH, Bob COOPER, Chris COOPER, Earl COOPER, Jarrod COOPER, Marquis COPELAND, Horace CORMIER, Joe COSTA, Dave COSTELLO, Joe CRAIG, Dobie CRAIG, Roger CROCKETT, Zack CROW, Wayne CRUDUP, Derrick CULPEPPER, Daunte CUNNINGHAM, Rick CURRY, Ronald DALBY, Dave DALUISO, Brad DANIELS, Clemon DANIELS, Clemon DANIELS, David DAVIDSON, Cotton DAVIS, Bruce DAVIS, Clarence DAVIS, Greg	Maryland Miami Penn State. Richmond Nebraska-Omaha Rice Kansas State Washington Miami Southern California Utah Central Connecticut Howard Payne Nebraska Florida State California Oklahoma Central Florida Texas A & M North Carolina UCLA UCLA Prairie View Florida A&M Washington Baylor UCLA Southern California The Citadel	LB-LS 2007-09 LB 1964-74 K 2000 WR 1961 DT 2001-03 TE 1986 DB 2004-07 LB 2008 WR 1999 LB 1987 DT 1963-65 LB 1989 WR 1962-63 RB 1991 RB 1999-06 RB-DB 1989, 1991 QB 2007 T 1996-98 WR 2002-08 C-G 1972-85 K 2001 RB 1961-67 DT 1966 DE 1964-71 QB 1962-69 T 1979-87 RB 1962-71 QB 1962-69 T 1979-87 RB 1971-78 R 1971-78 R 1971-78 K 1998
CONNERS, Dan CONWAY, Brett COOLBAUGH, Bob COOPER, Chris COOPER, Earl COOPER, Jarrod COOPER, Marquis COPELAND, Horace CORMIER, Joe COSTA, Dave COSTELLO, Joe CRAIG, Dobie CRAIG, Roger CROCKETT, Zack CROW, Wayne CRUDUP, Derrick CULPEPPER, Daunte CUNNINGHAM, Rick CURRY, Ronald DALBY, Dave DALUISO, Brad DANIELS, Clemon DANIELS, Clemon DANIELS, David DAVIDSON, Cotton DAVIS, Bruce DAVIS, Clarence DAVIS, Greg	Maryland Miami Penn State. Richmond Nebraska-Omaha Rice Kansas State Washington Miami Southern California Utah Central Connecticut Howard Payne. Nebraska Florida State California Oklahoma Central Florida Texas A & M North Carolina UCLA Prairie View Florida A&M Washington Baylor UCLA Southern California	LB-LS 2007-09 LB 1964-74 K 2000 WR 1961 DT 2001-03 TE 1986 DB 2004-07 LB 2008 WR 1999 LB 1987 DT 1963-65 LB 1989 WR 1962-63 RB 1991 RB 1999-06 RB-DB 1989, 1991 QB 2007 T 1996-98 WR 2002-08 C-G 1972-85 K 2001 RB 1961-67 DT 1966 DE 1964-71 QB 1962-69 T 1979-87 RB 1962-71 QB 1962-69 T 1979-87 RB 1971-78 K 1998

DAVIS, Jason	. Illinois	RB2008
DAVIS Mike	. Colorado	DB 1978-85
	. Illinois	
	. Arizona State	
DENNERY, Mike	. Southern Mississippi	LB1974-75
DePOYSTER. Jerry	. Wyoming	K 1971-72
	. Michigan	
	. California Lutheran	
	. Southern Methodist	
DICKEY, Eldridge	. Tennessee State	WR1968-71
DICKINSON Bo	. Southern Mississippi	RB 1964
	. Virginia	
	. Virginia Tech	
	. Wisconsin	
DIXON, Ernest	. South Carolina	LB1998
DIXON. Hewritt	. Florida A&M	RB 1966-70
	. Oklahoma	
	. North Carolina	
DORSETT, Anthony	. Pittsburgh	DB 2000-03
DORSEY. Dick	. Southern California	WR1962
	. Grambling	
	. Kentucky	
	. Michigan	
	. Ohio State	
DUFAULT. Paul	. New Hampshire	C-G 1987
	. New Mexico	
	Fresno State	
	. lowa	
DYAL, Mike	. Texas A&I	TE
DYSON. Matt	. Michigan	DT-LB 1995
	—E—	
EASON. John	. Florida A&M	TE1968
	Penn State	
	. California	
	. Arkansas	
EDWARDS, Kalimba	. South Carolina	DE 2008
EDWARDS, Lloyd	. San Diego State	TE1969
	. Upper lowa	
	. Virginia	
	. San Diego State	
ELLIS, Greg	. North Carolina	DE2009
FLLIS Jim	. Boise State	IB 1987
	. Arkansas	
	. Southern California	
ENIS, Hunter	. Texas Christian	QB
ENYART, Bill	. Oregon State	LB1971
	. Louisiana Tech	
	Southern California	
		QD 1907-90
	—F—	
FAIRBAND, Bill	. Colorado	LB
	. Southern California	
	. Missouri	
	. North Carolina	
	. San Jose State	
FICCA. Dan	. Southern California	G
	. Bakersfield J.C	
	Southern California	
	. Southern California	
FLEMING, George	. Washington	RB
FLEMISTER, Zeron		TF 2005
	. lowa	12
	. Pacific	QB 1960-61, 1963-66
FOLSTON, James	Pacific	QB 1960-61, 1963-66 LB 1994-98
FOLSTON, James	Pacific	QB
FOLSTON, James FORD, Cole FOSCHI, John Paul	Pacific Northeast Louisiana Southern California Georgia Tech	QB
FOLSTON, James FORD, Cole FOSCHI, John Paul	Pacific	QB
FOLSTON, James FORD, Cole FOSCHI, John Paul FOSTER, Ron	Pacific Northeast Louisiana Southern California Georgia Tech Cal State-Northridge	QB 1960-61, 1963-66 LB 1994-98 K 1995-97 FB 2005-06 DB 1987
FOLSTON, James FORD, Cole FOSCHI, John Paul FOSTER, Ron FRANCIS, Carlos	Pacific Northeast Louisiana Southern California Georgia Tech Cal State-Northridge Texas Tech.	QB 1960-61, 1963-66 LB 1994-98 K 1995-97 FB 2005-06 DB 1987 WR 2004-05
FOLSTON, James FORD, Cole FOSCHI, John Paul FOSTER, Ron FRANCIS, Carlos FRANK, Donald	Pacific Northeast Louisiana Southern California Georgia Tech Cal State-Northridge Texas Tech Winston-Salem	QB 1960-61, 1963-66 LB 1994-98 K 1995-97 FB 2005-06 DB 1987 WR 2004-05 DB 1994
FOLSTON, James FORD, Cole FOSCHI, John Paul FOSTER, Ron FRANCIS, Carlos FRANK, Donald FRANKLIN, Keith	Pacific Northeast Louisiana Southern California Georgia Tech Cal State-Northridge Texas Tech Winston-Salem South Carolina	QB 1960-61, 1963-66 LB 1994-98 K 1995-97 FB 2005-06 DB 1987 WR 2004-05 DB 1994 LB 1995
FOLSTON, James FORD, Cole FOSCHI, John Paul FOSTER, Ron FRANCIS, Carlos FRANK, Donald FRANKLIN, Keith	Pacific Northeast Louisiana Southern California Georgia Tech Cal State-Northridge Texas Tech Winston-Salem	QB 1960-61, 1963-66 LB 1994-98 K 1995-97 FB 2005-06 DB 1987 WR 2004-05 DB 1994 LB 1995

EDEDDICKCON Deb	Michigan Ctata	LD	1004.07
	. Michigan State		
FREEMAN, MIKE	. Arizona		1988
	. Georgia Tech		
	. Akron		
	. Arizona State		
	. Miami		
FULLER, Charles	. San Francisco State	.RB	1961-62
	_G _		
GABRIEL Doug	. Central Florida	WR 2	003-05 2006
	. Florida A&M		
	San Jose State		
	. lowa		
	Cal State-Northridge		
	Delaware		
	Fresno State		
	. Tennessee		
	. New Mexico Highlands		
	. Tennessee		
	. San Diego State		
	. Illinois		
	. Sacramento State		
	. North Carolina State		
	. Florida State		
	. Pittsburgh		
	. Los Angeles State		
GINN, Hubie	. Florida A&M	.RB	1976-78
GIPSON, Tom	. North Texas State	.DT	1971
GLOVER, Andrew	. Grambling	.TE	1991-96
	. San Diego State		
	. Washington		
	. North Carolina		
	. Notre Dame		
	. Northern Illinois		
GOLTZ Rick	. Simon Fraser	DE	1987
			1001
GOODI OW Darryl	Oklahoma	IR	1027
	Oklahoma		
GORDON, Alex	. Cincinnati	.LB	1990
GORDON, Alex	. Cincinnati	.LB	1990 999-00, 2002
GORDON, Álex	Cincinnati	.LB	1990 999-00, 2002 1988-96
GORDON, Alex	Cincinnati Stanford Eastern Illinois Tennessee	.LB	1990 999-00, 2002 1988-96 1990-92
GORDON, Alex	Cincinnati Stanford Eastern Illinois Tennessee Toledo	.LB	1990 999-00, 2002 1988-96 1990-92 2009
GORDON, Alex	Cincinnati Stanford Eastern Illinois Tennessee Toledo Nebraska	.LB	1990 999-00, 2002 1988-96 1990-92 2009 2001
GORDON, Alex	Cincinnati Stanford Eastern Illinois Tennessee Toledo Nebraska Appalachian State	LB	1990 999-00, 2002 1988-96 1990-92 2009 2001
GORDON, Álex ÓGORDON, Álex ÓGORDON, Darrien GOSSETT, Jeff GRADDY, Sam GRADKOWSKI, Bruce GRAHAM, Aaron GRAHAM, Derrick GRAHAM, Jeff	Cincinnati Stanford Eastern Illinois Tennessee Toledo Nebraska Appalachian State Long Beach State	LB	1990 999-00, 2002 1988-96 1990-92 2009 2001 1998
GORDON, Alex	Cincinnati Stanford Eastern Illinois Tennessee Toledo Nebraska Appalachian State Long Beach State Oregon State	LB	1990 999-00, 2002 1988-96 1990-92 2009 2001 1998 1995 2001-05
GORDON, Alex GORDON, Darrien GOSSETT, Jeff GRADDY, Sam GRADKOWSKI, Bruce GRAHAM, Aaron GRAHAM, Derrick GRAHAM, Jeff GRANT, DeLawrence GRAVES, Rory	Cincinnati Stanford Eastern Illinois Tennessee Toledo Nebraska Appalachian State Long Beach State Oregon State Ohio State	LB	
GORDON, Alex GORDON, Darrien GOSSETT, Jeff GRADDY, Sam GRADKOWSKI, Bruce GRAHAM, Aaron GRAHAM, Derrick GRAHAM, Jeff GRANT, DeLawrence GRAYSON, David	Cincinnati Stanford Eastern Illinois Tennessee Toledo Nebraska Appalachian State Long Beach State Oregon State Oregon State Oregon	LB	
GORDON, Alex GORDON, Darrien GOSSETT, Jeff GRADDY, Sam GRADKOWSKI, Bruce GRAHAM, Aaron GRAHAM, Derrick GRAHAM, Jeff GRANT, DeLawrence GRAVES, Rory GRAYSON, David GREEN, Charley	Cincinnati Stanford Eastern Illinois Tennessee Toledo Nebraska Appalachian State Long Beach State Oregon State Oregon Wittenberg	LB	1990 999-00, 2002 1988-96 1990-92 2009 2001 1998 1995 2001-05 1988-91 1965-70
GORDON, Alex GORDON, Darrien GOSSETT, Jeff GRADDY, Sam GRADKOWSKI, Bruce GRAHAM, Aaron GRAHAM, Derrick GRAHAM, Jeff GRANT, DeLawrence GRAVES, Rory GRAYSON, David GREEN, Charley GREN, Cornell	Cincinnati Stanford Eastern Illinois Tennessee Toledo Nebraska Appalachian State Long Beach State Oregon State Oregon Wittenberg Central Florida	LB DB 1 P WR QB C G QB DE-LB T DB QB T	
GORDON, Alex GORDON, Darrien GOSSETT, Jeff GRADDY, Sam GRADKOWSKI, Bruce GRAHAM, Aaron GRAHAM, Derrick GRAHAM, Jeff GRANT, DeLawrence GRAYSON, David GREEN, Charley GREEN, Cornell GREENWOOD, David	Cincinnati Stanford Eastern Illinois Tennessee Toledo Nebraska Appalachian State Long Beach State Oregon State Oregon Wittenberg Central Florida Wisconsin	LB	
GORDON, Alex GORDON, Darrien GOSSETT, Jeff GRADDY, Sam GRADKOWSKI, Bruce GRAHAM, Aaron GRAHAM, Derrick GRAHAM, Jeff GRANT, DeLawrence GRAYES, Rory GRAYSON, David GREEN, Charley GREEN, Cornell GREENWOOD, David GRIFFITH, Justin	Cincinnati Stanford Eastern Illinois Tennessee Toledo Nebraska Appalachian State Long Beach State Oregon State Oregon Wittenberg Central Florida Wisconsin Mississippi State	LB	
GORDON, Alex GORDON, Darrien GOSSETT, Jeff GRADDY, Sam GRADKOWSKI, Bruce GRAHAM, Aaron GRAHAM, Derrick GRAHAM, Jeff GRANT, DeLawrence GRAYES, Rory GRAYSON, David GREEN, Charley GREEN, Cornell GREENWOOD, David GRIFFITH, Justin GRIMES, Phil	Cincinnati Stanford Eastern Illinois Tennessee Toledo Nebraska Appalachian State Long Beach State Oregon State Orio State Oregon Wittenberg Central Florida Wisconsin Mississippi State Central Missouri	LB	
GORDON, Alex GORDON, Darrien GOSSETT, Jeff GRADDY, Sam GRADKOWSKI, Bruce GRAHAM, Aaron GRAHAM, Derrick GRAHAM, Jeff GRANT, DeLawrence GRAYES, Rory GRAYSON, David GREEN, Charley GREEN, Cornell GREENWOOD, David GRIFFITH, Justin GRIMES, Phil	Cincinnati Stanford Eastern Illinois Tennessee Toledo Nebraska Appalachian State Long Beach State Oregon State Oregon Wittenberg Central Florida Wisconsin Mississippi State	LB	
GORDON, Alex GORDON, Darrien GOSSETT, Jeff GRADDY, Sam GRADKOWSKI, Bruce GRAHAM, Aaron GRAHAM, Derrick GRAHAM, Jeff GRANT, DeLawrence GRAYSON, David GREEN, Charley GREEN, Cornell GREENWOOD, David GRIFFITH, Justin GRIMES, Phil GROSSART, Kyle GROVE, Jake	Cincinnati Stanford Eastern Illinois Tennessee Toledo Nebraska Appalachian State Long Beach State Oregon State Origon Wittenberg Central Florida Wisconsin Mississippi State Central Missouri Oregon State Central Missouri Oregon State Virginia Tech	LB DB DB 1 P WR QB C G G DE-LB T DB QB T DB RB RB DE QB DE C C C C C C C C C C C C C C C C C C	
GORDON, Alex GORDON, Darrien GOSSETT, Jeff GRADDY, Sam GRADKOWSKI, Bruce GRAHAM, Aaron GRAHAM, Derrick GRAHAM, Jeff GRANT, DeLawrence GRAYSON, David GREEN, Charley GREEN, Cornell GREENWOOD, David GRIFFITH, Justin GRIMES, Phil GROSSART, Kyle GROVE, Jake	Cincinnati Stanford Eastern Illinois Tennessee Toledo Nebraska Appalachian State Long Beach State Oregon State Oregon Wittenberg Central Florida Wisconsin Mississippi State Central Missouri Oregon State	LB DB DB 1 P WR QB C G G DE-LB T DB QB T DB RB RB DE QB DE C C C C C C C C C C C C C C C C C C	
GORDON, Alex GORDON, Darrien GOSSETT, Jeff GRADDY, Sam GRADKOWSKI, Bruce GRAHAM, Aaron GRAHAM, Derrick GRAHAM, Jeff GRANT, DeLawrence GRAYSON, David GREEN, Charley GREEN, Cornell GREENWOOD, David GRIFFITH, Justin GRIMES, Phil GROSSART, Kyle GROVE, Jake GUNHEIM, Greyson	Cincinnati Stanford Eastern Illinois Tennessee Toledo Nebraska Appalachian State Long Beach State Oregon State Origon Wittenberg Central Florida Wisconsin Mississippi State Central Missouri Oregon State Central Missouri Oregon State Virginia Tech	LB DB DB 1 P WR QB C G QB DE-LB T DB QB T DB QB QB DE-LB T DB QB C C C C C C C C C C C C C C C C C C	
GORDON, Alex GORDON, Darrien GOSSETT, Jeff GRADDY, Sam GRADKOWSKI, Bruce GRAHAM, Aaron GRAHAM, Derrick GRAHAM, Jeff GRANT, DeLawrence GRAVES, Rory GRAYSON, David GREEN, Charley GREEN, Cornell GREEN, Cornell GREENWOOD, David GRIFFITH, Justin GRIMES, Phil GROSSART, Kyle GROVE, Jake GUNHEIM, Greyson GUY, Louie	Cincinnati Stanford Eastern Illinois Tennessee Toledo Nebraska Appalachian State Long Beach State Oregon State Orion Oregon Wittenberg Central Florida Wisconsin Mississippi State Central Missouri Oregon State Virginia Tech Washington Mississippi Mississippi	LB .DB .1 .P .WR .QB .C .G .G .QB .DE-LB .T .DB .QB .T .DB .QB .C .G .QB .C	
GORDON, Alex GORDON, Darrien GOSSETT, Jeff GRADDY, Sam GRADKOWSKI, Bruce GRAHAM, Aaron GRAHAM, Derrick GRAHAM, Jeff GRANT, DeLawrence GRAVES, Rory GRAYSON, David GREEN, Charley GREEN, Cornell GREEN, Cornell GREENWOOD, David GRIFFITH, Justin GRIMES, Phil GROSSART, Kyle GROVE, Jake GUNHEIM, Greyson GUY, Louie	Cincinnati Stanford Eastern Illinois Tennessee Toledo Nebraska Appalachian State Long Beach State Oregon State Oregon Wittenberg Central Florida Wisconsin Mississippi State Central Missouri Oregon State Virginia Tech Washington Mississippi Southern Mississippi	LB .DB .1 .P .WR .QB .C .G .G .QB .DE-LB .T .DB .QB .T .DB .QB .C .G .QB .C	
GORDON, Alex GORDON, Darrien GOSSETT, Jeff GRADDY, Sam GRADKOWSKI, Bruce GRAHAM, Aaron GRAHAM, Derrick GRAHAM, Jeff GRANT, DeLawrence GRAVES, Rory GRAYSON, David GREEN, Charley GREEN, Cornell GREENWOOD, David GRIFFITH, Justin GRIMES, Phil GROSSART, Kyle GROVE, Jake GUNHEIM, Greyson GUY, Louie GUY, Ray	Cincinnati Stanford Stanford Eastern Illinois Tennessee Toledo Nebraska Appalachian State Long Beach State Oregon State Oregon Wittenberg Central Florida Wisconsin Mississippi State Central Missouri Oregon State Virginia Tech Washington Mississippi. Southern Mississippi.	LB DB DB 1 PWR QBC GGDE-LBT DB	
GORDON, Alex GORDON, Darrien GOSSETT, Jeff GRADDY, Sam GRADKOWSKI, Bruce GRAHAM, Aaron GRAHAM, Derrick GRAHAM, Jeff GRANT, DeLawrence GRAVES, Rory GRAYSON, David GREEN, Charley GREEN, Cornell GREENWOOD, David GRIFFITH, Justin GRIMES, Phil GROSSART, Kyle GROVE, Jake GUNHEIM, Greyson GUY, Louie GUY, Ray HAGBERG, Roger	Cincinnati Stanford Eastern Illinois Tennessee Toledo Nebraska Appalachian State Long Beach State Oregon State Oregon Wittenberg Central Florida Wisconsin Mississippi State Central Missouri Oregon State Virginia Tech Washington Mississippi. Southern Mississippi.	LB DB DB 1 P WR QB C G G DE-LB T DB	
GORDON, Alex GORDON, Darrien GOSSETT, Jeff GRADDY, Sam GRADKOWSKI, Bruce GRAHAM, Aaron GRAHAM, Derrick GRAHAM, Jeff GRANT, DeLawrence GRAYSON, David GREEN, Charley GREEN, Cornell GREENWOOD, David GRIFFITH, Justin GRIMES, Phil GROVE, Jake GUNHEIM, Greyson GUY, Louie GUY, Ray HAGBERG, Roger HALL, DeAngelo	Cincinnati Stanford Eastern Illinois. Tennessee Toledo Nebraska Appalachian State Long Beach State Oregon State Ohio State Oregon Wittenberg Central Florida Wisconsin Mississippi State Central Missouri Oregon State Virginia Tech Washington Mississippi. Southern Mississippi.	LB DB DB 1 P WR QB C G QB DE-LB T DB QB T DB QB C C G D G C G C G D G	
GORDON, Alex GORDON, Darrien GOSSETT, Jeff GRADDY, Sam GRADKOWSKI, Bruce GRAHAM, Aaron GRAHAM, Derrick GRAHAM, Jeff GRANT, DeLawrence GRAYSON, David GREEN, Charley GREEN, Cornell GREENWOOD, David GRIFFITH, Justin GRIMES, Phil GROSSART, Kyle GROVE, Jake GUNHEIM, Greyson GUY, Louie GUY, Ray HAGBERG, Roger HALL, DeAngelo HALL, Tim	Cincinnati Stanford Eastern Illinois Tennessee Toledo Nebraska Appalachian State Long Beach State Oregon State Ohio State Oregon Wittenberg Central Florida Wisconsin Mississippi State Central Missouri Oregon State Virginia Tech Washington Minnesota Virginia Tech Robert Morris	LB DB DB 1 P WR QB C G G DE-LB T DB QB T DB QB C G C G C G C G C C C G C C C C C C C	
GORDON, Alex GORDON, Darrien GOSSETT, Jeff GRADDY, Sam GRADKOWSKI, Bruce GRAHAM, Aaron GRAHAM, Derrick GRAHAM, Jeff GRANT, DeLawrence GRAVES, Rory GRAYSON, David GREEN, Charley GREEN, Cornell GREENWOOD, David GRIFFITH, Justin GRIMES, Phil GROSSART, Kyle GROVE, Jake GUNHEIM, Greyson GUY, Louie GUY, Ray HAGBERG, Roger HALL, DeAngelo HALL, Tim HALL, Willie	Cincinnati Stanford Eastern Illinois Tennessee Toledo Nebraska Appalachian State Long Beach State Oregon State Oregon Wittenberg Central Florida Wisconsin Mississippi State Central Missouri Oregon State Virginia Tech Washington Mississippi Southern Mississippi ——— Minnesota Virginia Tech Robert Morris Southern California	LB DB DB QB C G QB DE-LB T DB QB T DB QB C G RB DE C G RB RB RB DE C G RB RB DE C RB RB DE RB	
GORDON, Alex GORDON, Darrien GOSSETT, Jeff GRADDY, Sam GRADKOWSKI, Bruce GRAHAM, Aaron GRAHAM, Derrick GRAHAM, Jeff GRANT, DeLawrence GRAVES, Rory GRAYSON, David GREEN, Charley GREEN, Cornell GREENWOOD, David GRIFFITH, Justin GRIMES, Phil GROSSART, Kyle GROVE, Jake GUNHEIM, Greyson GUY, Louie GUY, Ray HAGBERG, Roger HALL, DeAngelo HALL, Tim HALL, Willie HAMILTON, Bobby.	Cincinnati Stanford Stanford Eastern Illinois Tennessee Toledo Nebraska Appalachian State Long Beach State Oregon State Oregon Wittenberg Central Florida Wisconsin Mississippi State Central Missouri Oregon State Virginia Tech Washington Mississippi Southern Mississippi ——— Minnesota Virginia Tech Robert Morris Southern California Southern Mississippi	LB DB DB 1 PWRQBCGGDE-LBTDB	
GORDON, Alex GORDON, Darrien GOSSETT, Jeff GRADDY, Sam GRADKOWSKI, Bruce GRAHAM, Aaron GRAHAM, Derrick GRAHAM, Jeff GRANT, DeLawrence GRAYSON, David GREEN, Charley GREEN, Cornell GREENWOOD, David GRIFFITH, Justin GRIMES, Phil GROSSART, Kyle GROVE, Jake GUNHEIM, Greyson GUY, Louie GUY, Ray HAGBERG, Roger HALL, DeAngelo HALL, Tim HALL, Willie HAMILTON, Bobby HANNAH, Charley	Cincinnati Stanford Eastern Illinois. Tennessee Toledo Nebraska Appalachian State Long Beach State Oregon State Oriegon Wittenberg Central Florida Wisconsin Mississippi State Central Missouri Oregon State Virginia Tech Washington Mississippi Southern Mississippi Southern California Southern Mississippi Alabama	LB .DB .DB .1 .P .WWR .QB .C .G .G .DE-LB .T .DB .QB .T .DB .QB .T .DB .RB .DE .C .QB .C-G .DE	
GORDON, Alex GORDON, Darrien GOSSETT, Jeff GRADDY, Sam GRADKOWSKI, Bruce GRAHAM, Aaron GRAHAM, Derrick GRAHAM, Jeff GRADT, DeLawrence GRAYSON, David GREEN, Charley GREEN, Cornell GREEN, Cornell GREENWOOD, David GRIFFITH, Justin GRIMES, Phil GROSSART, Kyle GROVE, Jake GUNHEIM, Greyson GUY, Louie GUY, Ray HAGBERG, Roger HALL, DeAngelo HALL, Tim HALL, Willie HAMILTON, Bobby HANDEN, Mike	Cincinnati Stanford Eastern Illinois Tennessee Toledo Nebraska Appalachian State Long Beach State Oregon State Ohio State Oregon Wittenberg Central Florida Wisconsin Mississippi State Central Missouri Oregon State Virginia Tech Washington Mississippi Southern Mississippi Minnesota Virginia Tech Robert Morris Southern California Southern Mississippi Alabama Michigan	LB DB DB 1 P WR QB C G G DE-LB T DB DB DB DB DB C C G DB	
GORDON, Alex GORDON, Darrien GOSSETT, Jeff GRADDY, Sam GRADKOWSKI, Bruce GRAHAM, Aaron GRAHAM, Derrick GRAHAM, Jeff GRANT, DeLawrence GRAYSON, David GREN, Charley GREN, Cornell GREEN, Cornell GREEN, Cornell GREEN, GRAYSON, David GRIFFITH, Justin GRIMES, Phil GROSSART, Kyle GROVE, Jake GUNHEIM, Greyson GUY, Louie GUY, Ray HAGBERG, Roger HALL, DeAngelo HALL, Tim HALL, Willie HAMILTON, Bobby. HANNAH, Charley HARDEN, Mike HARDMAN, Cedrick.	Cincinnati Stanford Eastern Illinois Tennessee Toledo Nebraska Appalachian State Long Beach State Oregon State Ohio State Oregon Wittenberg Central Florida Wisconsin Mississippi State Central Missouri Oregon State Virginia Tech Washington Mississippi Southern Mississippi ——— Minnesota Virginia Tech Robert Morris Southern California Southern Mississippi Alabama Michigan North Texas State	LB .DB .DB .1 .P .WR .QB .C .G .QB .DE-LB .T .DB .QB .T .DB .QB .T .DB .RB .DE .QB .C .C .G .QB .DE .DE .DB .DE .DE .DB .DE .DB .DE .DE .DB .DE .DB .DE .DB .DE .DB .DE .DB	
GORDON, Alex GORDON, Darrien GOSSETT, Jeff GRADDY, Sam GRADKOWSKI, Bruce GRAHAM, Aaron GRAHAM, Derrick GRAHAM, Jeff GRANT, DeLawrence GRAVES, Rory GRAYSON, David GREEN, Charley GREEN, Cornell GREENWOOD, David GRIFFITH, Justin GRIMES, Phil GROSSART, Kyle GROVE, Jake GUNHEIM, Greyson GUY, Louie GUY, Ray HAGBERG, Roger HALL, DeAngelo HALL, Tim HALL, Willie HAMILTON, Bobby, HANNAH, Charley HARDEN, Mike HARDMAN, Cedrick, HARDMAN, Cedrick	Cincinnati Stanford Eastern Illinois Tennessee Toledo Nebraska Appalachian State Long Beach State Oregon State Oregon Wittenberg Central Florida Wisconsin Mississippi State Central Missouri Oregon State Virginia Tech Washington Mississippi Southern Mississippi Southern Mississippi Southern Mississippi Southern Mississippi Alabama Michigan North Texas State San Jose State	LB .DB .DB .1 .P .WWR .QB .C .G .G .DE-LB .T .DB .GQB .T .DB .CQB .T .DB .CB .CB .CB .CB .CB .CB .CB .CB .CB .C	
GORDON, Alex GORDON, Darrien GOSSETT, Jeff GRADDY, Sam GRADKOWSKI, Bruce GRAHAM, Aaron GRAHAM, Derrick GRAHAM, Jeff GRANT, DeLawrence GRAVES, Rory GRAYSON, David GREEN, Charley GREEN, Cornell GREENWOOD, David GRIFFITH, Justin GRIMES, Phil GROSSART, Kyle GROVE, Jake GUNHEIM, Greyson GUY, Louie GUY, Ray HAGBERG, Roger HALL, DeAngelo HALL, Tim HALL, Willie HAMILTON, Bobby, HANNAH, Charley HARDEN, Mike HARDMAN, Cedrick, HARDMAN, Cedrick	Cincinnati Stanford Eastern Illinois Tennessee Toledo Nebraska Appalachian State Long Beach State Oregon State Ohio State Oregon Wittenberg Central Florida Wisconsin Mississippi State Central Missouri Oregon State Virginia Tech Washington Mississippi Southern Mississippi ——— Minnesota Virginia Tech Robert Morris Southern California Southern Mississippi Alabama Michigan North Texas State	LB .DB .DB .1 .P .WWR .QB .C .G .G .DE-LB .T .DB .GQB .T .DB .CQB .T .DB .CB .CB .CB .CB .CB .CB .CB .CB .CB .C	
GORDON, Alex GORDON, Darrien GOSSETT, Jeff GRADDY, Sam GRADKOWSKI, Bruce GRAHAM, Derrick GRAHAM, Derrick GRAHAM, Jeff GRANT, DeLawrence GRAYSON, David GREEN, Charley GREEN, Cornell GREENWOOD, David GRIFFITH, Justin GRIMES, Phil GROVE, Jake GUNHEIM, Greyson GUY, Louie GUY, Ray HAGBERG, Roger HALL, DeAngelo HALL, Tim HALL, Willie HAMILTON, Bobby HANNAH, Charley HARDEN, Mike HARDMAN, Cedrick HARDY, Charles	Cincinnati Stanford Eastern Illinois Tennessee Toledo Nebraska Appalachian State Long Beach State Oregon State Oregon Wittenberg Central Florida Wisconsin Mississippi State Central Missouri Oregon State Virginia Tech Washington Mississippi Southern Mississippi Southern Mississippi Southern Mississippi Southern Mississippi Alabama Michigan North Texas State San Jose State	LB .DB .DB .1 .P .WWR .QB .C .G .G .DE-LB .T .DB .GQB .T .DB .RB .DE .CB .C	

HARLOW Pat		_	
	. Southern California		
HARRIS, James	. Temple	.DE	1998-99
	. Santa Monica J.C		
	. Mississippi State		
	. Stanford		
HARRIS, Napoleon	. Northwestern	.LB	2002-04
HARRISON Dwight	. Texas A&I	DB	1980
	. Indiana		
	. Cal State-Sacramento		
HART, Harold	. Texas Southern	.RB	. 1974-75, 1978
HART Roy	. South Carolina	DT	1991
	. Mississippi		
	. Tulane		
HASSELBECK, Don	. Colorado	.TE	1983
HASTY James	. Washington State	DB	2001
	. Florida A&M		
	. Nevada, Reno		
HAWKINS, Mike	. Texas A&I	.LB	1982
HAWKINS Wayne	. Pacific	G	1960-70
LIANATUODNE A	. Wisconsin	DT	0005.00
HAYES, Lester	. Texas A&M	.DB	1977-86
HAYNES. Mike	. Arizona State	.DB	1983-89
	. Washington		
	. Florida State		
HENDRICKS, Ted	. Miami	.LB	1975-83
HERMANN, Dick	. Florida State	.LB	1965
	. West Virginia		
	. Florida State		
HETHERINGTON, Chris	. Yale	.FB	2003-04
HEYWARD-BEY. Darrius	. Maryland	.WR	
HIGGINS Johnnie Lee	.UTÉP	WR	2007-09
LUCUCAUTU Don	. Michigan State	DD	1070 70
	. Oklahoma State		
HILL, Greg	. Oklahoma State	.DB	1987
	. Yale		
	. Arkansas		
HILL, Renaldo	. Michigan State	.CB	
HILL. Rod	. Kentucky State	.DB	1987
	. Alcorn State		
	. Nebraska		
HOBBS, Daryl	. Pacific	.WR	1993-96
HOBERT, Billy Joe	Machinaton		
	. Wasiiiiqioii	.QB	
HOISINGTON AI			1993-96
	. Pasadena J.C	.WR	1993-96
HOLLAND, Jamie	. Pasadena J.C	.WR	1993-96 1960 1990-91
HOLLAND, Jamie	Pasadena J.C Ohio State Louisiana Tech	.WR	1993-96 1960 1990-91 2008-09
HOLLAND, Jamie	. Pasadena J.C	.WR	1993-96 1960 1990-91 2008-09
HOLLAND, Jamie HOLLAND, Jonathan HOLLAS, Donald	Pasadena J.C. Ohio State Louisiana Tech Rice	.WR .WR .WR-DB .QB	1993-96 1960 1990-91 2008-09 1997-98
HOLLAND, Jamie HOLLAND, Jonathan HOLLAS, Donald HOLLOWAY, Brian	Pasadena J.C. Ohio State Louisiana Tech Rice Stanford	.WR	
HOLLAND, Jamie HOLLAND, Jonathan HOLLAS, Donald HOLLOWAY, Brian HOLMBERG, Rob	Pasadena J.C. Ohio State Louisiana Tech Rice Stanford Penn State	.WR	
HOLLAND, Jamie HOLLAND, Jonathan HOLLAS, Donald HOLLOWAY, Brian HOLMBERG, Rob HOLMES, Lester	Pasadena J.C. Ohio State Louisiana Tech Rice Stanford Penn State Jackson State	.WR	
HOLLAND, Jamie HOLLAND, Jonathan HOLLAS, Donald HOLLOWAY, Brian HOLMBERG, Rob HOLMES, Lester	Pasadena J.C. Ohio State Louisiana Tech Rice Stanford Penn State	.WR	
HOLLAND, Jamie HOLLAND, Jonathan HOLLAS, Donald HOLLOWAY, Brian HOLMBERG, Rob HOLMES, Lester HOPKINS, Jerry	Pasadena J.C. Ohio State Louisiana Tech Rice Stanford Penn State Jackson State Texas A&M	WR	
HOLLAND, Jamie HOLLAND, Jonathan HOLLAS, Donald HOLLOWAY, Brian HOLMBERG, Rob HOLMES, Lester HOPKINS, Jerry HORTON, Ethan	Pasadena J.C. Ohio State Louisiana Tech Rice Stanford Penn State Jackson State Texas A&M North Carolina	.WR	
HOLLAND, Jamie HOLLAND, Jonathan HOLLAS, Donald HOLLOWAY, Brian HOLMBERG, Rob HOLMES, Lester HOPKINS, Jerry HORTON, Ethan HOSKINS, Derrick	Pasadena J.C. Ohio State Louisiana Tech Rice Stanford Penn State Jackson State Texas A&M North Carolina Southern Mississippi	WR WR	
HOLLAND, Jamie HOLLAND, Jonathan HOLLAS, Donald HOLLOWAY, Brian HOLMBERG, Rob HOLMES, Lester HOPKINS, Jerry HORTON, Ethan HOSKINS, Derrick HOSTETLER, Jeff	Pasadena J.C. Ohio State Louisiana Tech Rice Stanford Penn State Jackson State Texas A&M North Carolina Southern Mississippi West Virginia	WR	
HOLLAND, Jamie HOLLAND, Jonathan HOLLAS, Donald HOLLOWAY, Brian HOLMBERG, Rob HOLMES, Lester HOPKINS, Jerry HORTON, Ethan HOSKINS, Derrick HOSTETLER, Jeff	Pasadena J.C. Ohio State Louisiana Tech Rice Stanford Penn State Jackson State Texas A&M North Carolina Southern Mississippi	WR	
HOLLAND, Jamie HOLLAND, Jonathan HOLLAS, Donald HOLLOWAY, Brian HOLMBERG, Rob HOLMES, Lester HOPKINS, Jerry HORTON, Ethan HOSKINS, Derrick HOSTETLER, Jeff HOWARD, Desmond	Pasadena J.C. Ohio State Louisiana Tech Rice Stanford Penn State Jackson State Texas A&M North Carolina Southern Mississippi West Virginia Michigan	WR	
HOLLAND, Jamie HOLLAND, Jonathan HOLLAS, Donald HOLLOWAY, Brian HOLMBERG, Rob HOLMES, Lester HOPKINS, Jerry HORTON, Ethan HOSKINS, Derrick HOSTETLER, Jeff HOWARD, Desmond HOWARD, Thomas	Pasadena J.C. Ohio State Louisiana Tech Rice Stanford Penn State Jackson State Texas A&M North Carolina Southern Mississippi West Virginia Michigan UTEP	.WR	
HOLLAND, Jamie HOLLAND, Jonathan HOLLAS, Donald HOLLOWAY, Brian HOLMBERG, Rob HOLMES, Lester HOPKINS, Jerry HORTON, Ethan HOSKINS, Derrick HOSTETLER, Jeff HOWARD, Desmond HOWARD, Thomas HOYING, Bobby	Pasadena J.C. Ohio State Louisiana Tech Rice Stanford Penn State Jackson State Texas A&M North Carolina Southern Mississippi West Virginia Michigan UTEP Ohio State	.WR	
HOLLAND, Jamie HOLLAND, Jonathan HOLLAS, Donald HOLLOWAY, Brian HOLMBERG, Rob HOLMES, Lester HOPKINS, Jerry HORTON, Ethan HOSKINS, Derrick HOSTETLER, Jeff HOWARD, Desmond HOWARD,Thomas HOYING, Bobby HUBBARD, Marv	Pasadena J.C. Ohio State Louisiana Tech Rice Stanford Penn State Jackson State Texas A&M North Carolina Southern Mississippi West Virginia Michigan UTEP Ohio State Colgate	WR WR	
HOLLAND, Jamie HOLLAND, Jonathan HOLLAS, Donald HOLLOWAY, Brian HOLMBERG, Rob HOLMES, Lester HOPKINS, Jerry HORTON, Ethan HOSKINS, Derrick HOSTETLER, Jeff HOWARD, Thomas HOYING, Bobby HUBBARD, Marv HUDDLESTON, John.	Pasadena J.C. Ohio State Louisiana Tech Rice Stanford Penn State Jackson State Texas A&M North Carolina Southern Mississippi West Virginia Michigan UTEP Ohio State Colgate Utah	WR	
HOLLAND, Jamie HOLLAND, Jonathan HOLLAS, Donald HOLLOWAY, Brian HOLMBERG, Rob HOLMES, Lester HOPKINS, Jerry HORTON, Ethan HOSKINS, Derrick HOSTETLER, Jeff HOWARD, Thomas HOYING, Bobby HUBBARD, Marv HUDDLESTON, John.	Pasadena J.C. Ohio State Louisiana Tech Rice Stanford Penn State Jackson State Texas A&M North Carolina Southern Mississippi West Virginia Michigan UTEP Ohio State Colgate	WR	
HOLLAND, Jamie HOLLAND, Jonathan HOLLAS, Donald HOLLOWAY, Brian HOLMBERG, Rob HOLMES, Lester HOPKINS, Jerry HORTON, Ethan HOSKINS, Derrick HOSTETLER, Jeff HOWARD, Desmond HOWARD, Thomas HOYING, Bobby HUBBARD, Marv HUDDLESTON, John HUDSON, Bob	Pasadena J.C. Ohio State Louisiana Tech Rice Stanford Penn State Jackson State Texas A&M North Carolina Southern Mississippi West Virginia Michigan UTEP Ohio State Colgate Utah Northeast Oklahoma	.WR	
HOLLAND, Jamie HOLLAND, Jonathan HOLLAS, Donald HOLLOWAY, Brian HOLMBERG, Rob HOLMES, Lester HOPKINS, Jerry HORTON, Ethan HOSKINS, Derrick HOSTETLER, Jeff HOWARD, Desmond HOWARD, Thomas HOYING, Bobby HUBBARD, Marv HUDDLESTON, John HUDSON, Bob HUFF, Michael	Pasadena J.C. Ohio State Louisiana Tech Rice Stanford Penn State Jackson State Texas A&M North Carolina Southern Mississippi West Virginia Michigan UTEP Ohio State Colgate Utah Northeast Oklahoma Texas	.WR	
HOLLAND, Jamie HOLLAND, Jonathan HOLLAS, Donald HOLLOWAY, Brian HOLMBERG, Rob HOLMES, Lester HOPKINS, Jerry HORTON, Ethan HOSKINS, Derrick HOSTETLER, Jeff HOWARD, Desmond HOWARD, Thomas HOYING, Bobby HUBBARD, Marv HUDDLESTON, John HUDSON, Bob HUFF, Michael HULSEY, Corey	Pasadena J.C. Ohio State Louisiana Tech Rice Stanford Penn State Jackson State Texas A&M North Carolina Southern Mississippi West Virginia Michigan UTEP Ohio State Colgate Utah Northeast Oklahoma Texas Clemson	.WR	
HOLLAND, Jamie HOLLAND, Jonathan HOLLAS, Donald HOLLOWAY, Brian HOLMBERG, Rob HOLMES, Lester HOPKINS, Jerry HORTON, Ethan HOSKINS, Derrick HOSTETLER, Jeff HOWARD, Desmond HOWARD, Thomas HOYING, Bobby HUBBARD, Marv HUDDLESTON, John HUDSON, Bob HUFF, Michael HULSEY, Corey HUMM, David	Pasadena J.C. Ohio State Louisiana Tech Rice Stanford Penn State Jackson State Texas A&M North Carolina Southern Mississippi West Virginia Michigan UTEP Ohio State Colgate Utah Northeast Oklahoma Texas Clemson Nebraska	.WR	
HOLLAND, Jamie HOLLAND, Jonathan HOLLAS, Donald HOLLOWAY, Brian HOLMBERG, Rob HOLMES, Lester HOPKINS, Jerry HORTON, Ethan HOSKINS, Derrick HOSTETLER, Jeff HOWARD, Desmond HOWARD, Thomas HOYING, Bobby HUBBARD, Marv HUDDLESTON, John HUDSON, Bob HUFF, Michael HULSEY, Corey HUMM, David	Pasadena J.C. Ohio State Louisiana Tech Rice Stanford Penn State Jackson State Texas A&M North Carolina Southern Mississippi West Virginia Michigan UTEP Ohio State Colgate Utah Northeast Oklahoma Texas Clemson	.WR	
HOLLAND, Jamie HOLLAND, Jonathan HOLLAS, Donald HOLLOWAY, Brian HOLMBERG, Rob HOLMES, Lester HOPKINS, Jerry HORTON, Ethan HOSKINS, Derrick HOSTETLER, Jeff HOWARD, Thomas HOYING, Bobby HUBBARD, Marv HUDDLESTON, John HUDSON, Bob HUFF, Michael HULSEY, Corey HUMM, David HUNLEY, Ricky	Pasadena J.C. Ohio State Louisiana Tech Rice Stanford Penn State Jackson State Texas A&M North Carolina Southern Mississippi West Virginia Michigan UTEP Ohio State Colgate Utah Northeast Oklahoma Texas Clemson Nebraska Arizona	.WR	
HOLLAND, Jamie HOLLAND, Jonathan HOLLAS, Donald HOLLOWAY, Brian HOLMBERG, Rob HOLMES, Lester HOPKINS, Jerry HORTON, Ethan HOSKINS, Derrick HOSTETLER, Jeff HOWARD, Thomas HOYING, Bobby HUBBARD, Marv HUDDLESTON, John HUDSON, Bob HUFF, Michael HULSEY, Corey HUMM, David HUNLEY, Ricky HUNTLEY, Kevin	Pasadena J.C. Ohio State Louisiana Tech Rice Stanford Penn State Jackson State Texas A&M North Carolina Southern Mississippi West Virginia Michigan UTEP Ohio State Colgate Utah Northeast Oklahoma Texas Clemson Nebraska Arizona Kansas State	.WR	
HOLLAND, Jamie HOLLAND, Jonathan HOLLAS, Donald HOLLOWAY, Brian HOLMBERG, Rob HOLMES, Lester HOPKINS, Jerry HORTON, Ethan HOSKINS, Derrick HOSTETLER, Jeff HOWARD, Thomas HOYING, Bobby HUBBARD, Marv HUDDLESTON, John HUDSON, Bob HUFF, Michael HULSEY, Corey HUMM, David HUNLEY, Ricky HUNTLEY, Kevin	Pasadena J.C. Ohio State Louisiana Tech Rice Stanford Penn State Jackson State Texas A&M North Carolina Southern Mississippi West Virginia Michigan UTEP Ohio State Colgate Utah Northeast Oklahoma Texas Clemson Nebraska Arizona Kansas State	.WR	
HOLLAND, Jamie HOLLAND, Jonathan HOLLAS, Donald HOLLOWAY, Brian HOLMBERG, Rob HOLMES, Lester HOPKINS, Jerry HORTON, Ethan HOSKINS, Derrick HOSTETLER, Jeff HOWARD, Thomas HOYING, Bobby HUBBARD, Marv HUDDLESTON, John HUDSON, Bob HUFF, Michael HULSEY, Corey HUMM, David HUNLEY, Ricky HUNTLEY, Kevin	Pasadena J.C. Ohio State Louisiana Tech Rice Stanford Penn State Jackson State Texas A&M North Carolina Southern Mississippi West Virginia Michigan UTEP Ohio State Colgate Utah Northeast Oklahoma Texas Clemson Nebraska Arizona Kansas State	.WR	
HOLLAND, Jamie HOLLAND, Jonathan HOLLAS, Donald HOLLOWAY, Brian HOLMBERG, Rob HOLMES, Lester HOPKINS, Jerry HORTON, Ethan HOSKINS, Derrick HOSTETLER, Jeff HOWARD, Desmond HOWARD, Thomas HOYING, Bobby HUBBARD, Marv HUDDLESTON, John HUDSON, Bob HJFF, Michael HULSEY, Corey HUMM, David HUNLEY, Ricky HUNTLEY, Kevin HUSTED, Michael	Pasadena J.C. Ohio State Louisiana Tech Rice Stanford Penn State Jackson State Texas A&M North Carolina Southern Mississippi West Virginia Michigan UTEP Ohio State Colgate Utah Northeast Oklahoma Texas Clemson Nebraska Arizona Kansas State Virginia	.WR	
HOLLAND, Jamie HOLLAND, Jonathan HOLLAS, Donald HOLLOWAY, Brian HOLMBERG, Rob HOLMES, Lester HOPKINS, Jerry HORTON, Ethan HOSKINS, Derrick HOSTETLER, Jeff HOWARD, Desmond HOWARD, Thomas HOYING, Bobby HUBBARD, Marv HUDDLESTON, John HUDSON, Bob HUFF, Michael HULSEY, Corey HUMM, David HUNLEY, Ricky HUNTLEY, Kevin HUSTED, Michael	Pasadena J.C. Ohio State Louisiana Tech Rice Stanford Penn State Jackson State Texas A&M North Carolina Southern Mississippi West Virginia Michigan UTEP Ohio State Colgate Utah Northeast Oklahoma Texas Clemson Nebraska Arizona Kansas State Virginia Arizona State Arizona State Arizona State Arizona State	.WR	
HOLLAND, Jamie HOLLAND, Jonathan HOLLAS, Donald HOLLOWAY, Brian HOLMBERG, Rob HOLMES, Lester HOPKINS, Jerry HORTON, Ethan HOSKINS, Derrick HOSTETLER, Jeff HOWARD, Desmond HOWARD, Thomas HOYING, Bobby HUBBARD, Marv HUDDLESTON, John HUDSON, Bob HUFF, Michael HULSEY, Corey HUMM, David HUNLEY, Ricky HUNTLEY, Kevin HUSTED, Michael	Pasadena J.C. Ohio State Louisiana Tech Rice Stanford Penn State Jackson State Texas A&M North Carolina Southern Mississippi West Virginia Michigan UTEP Ohio State Colgate Utah Northeast Oklahoma Texas Clemson Nebraska Arizona Kansas State Virginia	.WR	

	. Notre Dame		
ISMAIL, Raghib	. Notre Dame	.WR	1993-95
	_J _		
IVCKSON BO	. Auburn	DD -	1097 00
	. New Mexico State		
JACKSON, BUDDY	. New Mexico State	.nb	1007.04
	. Knoxville		
	. Oklahoma State		
	. San Diego State		
JACKSON, Richard	. Southern	.LB	1966
	. Louisiana State		
	. Bowie State		
	. California		
	. Washington		
	Indiana		
	. Syracuse		
	. Louisiana State		
JANIKOWSKI, Sebastian	. Florida State	.K	2000-09
JASPER, Ed	. Texas A&M	.DT	. 2005
	. Minnesota		
	. UCLA		
	Northern Arizona		
	. Texas A&M		
	. Maryland		
JENSEN, Derrick	. Texas Arlington	.RB-TE	1979-86
JENSEN, Russ	. California Lutheran	.QB	1985
	. West Virginia		
	. Norfolk State		
	Louisville		
	. Nebraska		
	. Texas Southern		
JOHNSON, Monte	. Nebraska	.LB	1973-80
JOHNSON, Rob	. Southern California	.QB	2003
	. Stanford		
	Youngstown State		
	. Northwestern		
	. Temple		
	. Brigham Young		
JONES, Calvin	. Nebraska	.RB	1994-95
JONES. David	. Delaware State	.TE	1992
	. Louisville		
	. Washington		
	. Missouri		
	. Northeastern		
	. Florida State		
JORDAN, Charles	. Long Beach City College	.WR	1993
	. Maryland		
	. North Carolina		
	. Washington (Mo.)		
	. Miami		
JOSEFFI, WIIIIaIII	. Wildill	.DI	2006-09
	. Diablo Valley J.C		
JUNKIN, Trey	. Louisiana Tech	.TE1985-8	39, 1996
	—K—		
KALIEMAAN, Nieresleer		DD.	1005 00
	. Washington		
KEATING, Tom	. Michigan	.DT	1966-72
KELLY, Joe	. Washington	.LB	1993
KELLY, Tommy	. Mississippi State	.DT	2004-09
	. Washington		
	. Utah		
	San Diego		
	. Arkansas		
	. Syracuse		
KING, Emanuel	. Alabama	.LB	1989
KING, Joe	. Oklahoma State	.DB	1995
KING, Kenny	. Oklahoma	.RB	1980-85
	. Colorado State		
	Oklahoma		
	. Virginia		
KLEIN, DICK	. lowa		1963-64

KLINGER, David	. Houston	.QB 1996-97
KNIGHT Marcus	. Michigan	WR 2001-02
	. Maryland	
	. Wisconsin	
	. Penn State	
KOHN, Tim	. Iowa State	.G
KORVER. Kelvin	. Northwestern (lowa)	.DT
KOWAL CZVK Walt	. Michigan State	PR 1961
	. Texas	
KRAKOSKI, Joe	. Illinois	.DB 1963-66
KRUSE, Bob	. Wayne State	.G 1967-68
	. Colorado	
	. Penn State	
KVSAD loff	. Arizona State	T 1005.06
KI SAN, Jell		.1
	—L—	
LACHEY .lim	. Ohio State	T 1988
	Notre Dame	
	. Albany State	
	. Florida State	
LARSCHEID, Jack	. Pacific	.RB1960-61
	. California	
	. Michigan	
	. St. Augustine	
LATHAN, Greg	. Cincinnati	.WR1987
LAWRENCE, Henry	. Florida A&M	.T
LAWRENCE Larry	. lowa	OB 1974-75
	. McNeese State	
	. Texas A&M	
LEE, ReShard	. Middle Tennessee State	.RB 2006
LEE. Zeph	. Southern California	.RB-DB 1987-89
LEKKERKERKER Brad	. California-Davis	T 2005
	. Hawaii	
	. Cornell	
LEWIS, Albert	. Grambling	.DB 1994-98
LEWIS. Bill	. Nebraska	.C-G1986-89
	. Alcorn State	
	. Houston	
	. Nebraska	
LILES, Alva	. Boise State	.DT1980
LLOYD, Doug	. North Dakota State	.RB
	. Cal State-Fullerton	
LOCKLIN Billy Day	New Mexico State	0 1000
	. Stanford	
LONG, Howie	. Villanova	.DE-DT 1981-93
LOSMAN. J.P	. Tulane	.QB
	. Mississippi	
	Southern California	
	. San Jose State	
	. Toledo	
LYNCH, Lorenzo	. Sacramento State	.DB 1996-97
	. Washington	
2.0.10, 20.10.	_	
	—M—	
MacKINNON Jacque	. Colgate	TF 1970
	. Pacific	
	. Utah	
MANN, Errol	. North Dakota	.K1976-78
MANOUKIAN, Don	. Stanford	.G
MARINOVICH Mary	. Southern California	G 1965
	Southern California	
	. Washington	
MARTEN, James	. Boston College	.T2008
MARTIN, Rod	. Southern California	.LB1977-88
	. Tennessee	
	. California-Davis	
	. Tennessee	
	. Miami	
MASON, Lindsey		
	. Kansas	.T1978-81
	. Kansas	

	. Wisconsin		
MATUSZAK, John	. Tampa	.DE-DT	. 1976-82
	. Texas A&M		
	. Utah State		
	. Pittsburgh		
McCALLUM, Napoleon	. U.S. Naval Academy	.RB 1986	, 1990-94
	. Southwestern Louisiana		
	. Nebraska		
	. Stanford		
McCOWN, Josh	. Sam Houston State	.QB	2007
McCOY. Larry	. Lamar	.LB	1984
	. Notre Dame		
	. Tennessee		
	. West Texas State		
McELROY, Vann	. Baylor	.DB	. 1982-90
McFADDEN, Darren	. Arkansas	.RB	. 2008-09
	. Brigham Young		
	. Southern California		
	. Clemson		
McKENZIE. Reggie	. Tennessee	.LB	. 1985-88
McKINNEY Odis	. Colorado	DB	1980-86
	. Arizona		
	. Morningside		
McMILLEN, Dan	. Colorado	.LB	1987
McMILLIN. Jim	. Colorado State	.DB	. 1963-64
	. Whittier		
	. Weber State		
MCQUISTAIN, Faul	. Weber State	. 9	. 2006-09
	. Tennessee		
MEDLIN, Dan	. North Carolina State	.G 1974	-76, 1979
MENDENHALL Terry	. San Diego State	IB	1971-72
	Northern Arizona		
	. Minnesota		
MICKELL, Darren	. Florida	.DE	2001
MICKENS. Terry	. Florida A&M	.WR	. 1998-00
	A 1	_	
MIDDLETON Frank	Arizona	(- i	2001-04
MIDDLETON, Frank			
MILLEN, Matt	. Penn State	.LB	. 1980-88
MILLEN, Matt	. Penn State	.LB	. 1980-88 -63, 1965
MILLEN, Matt	. Penn State	.LB	. 1980-88 -63, 1965
MILLEN, Matt	. Penn State	.LB	. 1980-88 -63, 1965 , 1966-68
MILLEN, Matt	Penn State	.LB	. 1980-88 -63, 1965 , 1966-68 2006
MILLEN, Matt MILLER, Alan MILLER, Bill MILLER, Derek MILLER, Justin	Penn State. Boston College Miami Maryland Clemson	LB	. 1980-88 -63, 1965 , 1966-68 2006 . 2008-09
MILLEN, Matt MILLER, Alan MILLER, Bill MILLER, Derek MILLER, Justin MILLER, Nick	Penn State. Boston College Miami Maryland Clemson Southern Utah	LB	. 1980-88 -63, 1965 , 1966-68 2006 2008-09
MILLEN, Matt MILLER, Alan MILLER, Bill MILLER, Derek MILLER, Justin MILLER, Nick MILLER, Zach	Penn State. Boston College. Miami Maryland Clemson Southern Utah Arizona State.	LB RB 1961 WR 1964 TE DB WR TE	. 1980-88 -63, 1965 , 1966-68 2006 . 2008-09 2009 2007-09
MILLEN, Matt MILLER, Alan MILLER, Bill MILLER, Derek MILLER, Justin MILLER, Nick MILLER, Zach	Penn State. Boston College Miami Maryland Clemson Southern Utah	LB RB 1961 WR 1964 TE DB WR TE	. 1980-88 -63, 1965 , 1966-68 2006 . 2008-09 2009 2007-09
MILLEN, Matt MILLER, Alan MILLER, Bill MILLER, Derek MILLER, Justin MILLER, Nick MILLER, Zach MILLES, John Henry	Penn State. Boston College. Miami Maryland Clemson Southern Utah Arizona State.	LB	. 1980-88 -63, 1965 , 1966-68 2006 . 2008-09 2009 2007-09 . 1997-98
MILLEN, Matt MILLER, Alan MILLER, Bill MILLER, Derek MILLER, Justin MILLER, Nick MILLER, Zach MILLER, John Henry MINCY, Charles	Penn State. Boston College Miami Maryland Clemson Southern Utah Arizona State. Wake Forest Washington	LB RB 1961 WR 1964 TE DB WR TE LB-TE DB DB	. 1980-88 -63, 1965 , 1966-68 2006 . 2008-09 2009 2007-09 . 1997-98 1999
MILLEN, Matt MILLER, Alan MILLER, Bill MILLER, Derek MILLER, Justin MILLER, Nick MILLER, Zach MILLS, John Henry MINCY, Charles MINGO, Gene	Penn State. Boston College Miami Maryland Clemson Southern Utah Arizona State Wake Forest Washington None	LB RB 1961 .WR 1964 .TE	. 1980-88 -63, 1965 , 1966-68 2006 . 2008-09 2009 2007-09 . 1997-98 1999 . 1964-65
MILLEN, Matt MILLER, Alan MILLER, Bill MILLER, Derek MILLER, Justin MILLER, Nick MILLER, Zach MILLS, John Henry MINCY, Charles MINGO, Gene MIRALDI, Dean	Penn State. Boston College. Miami Maryland Clemson Southern Utah Arizona State. Wake Forest Washington None Utah	LB RB 1961 WR 1964 TE DB WR TE LB-TE DB LB-TE DB K K	. 1980-88 -63, 1965 , 1966-68 2006 2009 2007-09 2007-09 1997-98 1999 . 1964-65 1987
MILLEN, Matt MILLER, Alan MILLER, Bill MILLER, Derek MILLER, Justin MILLER, Nick MILLER, Zach MILLS, John Henry MINCY, Charles MINGO, Gene MIRER, Rick	Penn State. Boston College Miami Maryland Clemson Southern Utah Arizona State Wake Forest Washington None Utah Notre Dame.	LB RB 1961 RB 1964 TE DB WR TE LB-TE DB K G QB	. 1980-88 -63, 1965 , 1966-68 2006 . 2008-09 2007-09 . 1997-98 1999 . 1964-65 1987 . 2002-03
MILLEN, Matt MILLER, Alan MILLER, Bill MILLER, Derek MILLER, Justin MILLER, Nick MILLER, Zach MILLER, Zach MILLER, Zach MINCY, Charles MINGO, Gene MIRALDI, Dean MIRER, Rick MIRICH, Rex	Penn State. Boston College. Miami Maryland Clemson Southern Utah Arizona State. Wake Forest Washington None Utah Notre Dame Northern Arizona.	LB RB 1961 .WR 1964 .TE	. 1980-88 -63, 1965 , 1966-68 2006 2009 2007-09 1997-98 1999 1964-65 1987 2002-03 1964-66
MILLEN, Matt MILLER, Alan MILLER, Bill MILLER, Derek MILLER, Justin MILLER, Nick MILLER, Zach MILLER, Zach MILLER, Zach MINCY, Charles MINGO, Gene MIRALDI, Dean MIRER, Rick MIRICH, Rex	Penn State. Boston College Miami Maryland Clemson Southern Utah Arizona State Wake Forest Washington None Utah Notre Dame.	LB RB 1961 .WR 1964 .TE	. 1980-88 -63, 1965 , 1966-68 2006 2009 2007-09 1997-98 1999 1964-65 1987 2002-03 1964-66
MILLEN, Matt MILLER, Alan MILLER, Bill MILLER, Derek MILLER, Justin MILLER, Nick MILLER, Zach MILLER, Zach MILLES, John Henry MINCY, Charles MINGO, Gene MIRALDI, Dean MIRER, Rick MIRICH, Rex MISCHAK, Bob	Penn State. Boston College. Miami Maryland Clemson Southern Utah. Arizona State. Wake Forest Washington None Utah Notre Dame Northern Arizona. U.S. Military Academy.	LB RB 1961 WR 1964 TE DB WR TE LB-TE DB K G QB DT TE-G	. 1980-88 -63, 1965 , 1966-68 2006 . 2008-09 2009 2007-09 1997-98 1999 .1964-65 1987 .2002-03 .1964-66 .1963-65
MILLEN, Matt MILLER, Alan MILLER, Bill MILLER, Derek MILLER, Justin MILLER, Nick MILLER, Zach MILLS, John Henry MINCY, Charles MINGO, Gene MIRALDI, Dean MIRER, Rick MIRICH, Rex MISCHAK, Bob MITCHELL, Mike	Penn State. Boston College. Miami Maryland Clemson Southern Utah. Arizona State. Wake Forest Washington None Utah Notre Dame. Northern Arizona. U.S. Military Academy. Ohio.	LB RB RB 1961 WR 1964 TE DB WR TE LB-TE LB-TE DB K G QB DT TE-G DB DS DB DB DT TE-G DB	. 1980-88 -63, 1965 , 1966-68 2006 2009 2009 2009 1997-98 1999 1987 2002-03 1964-65 1963-65 2009
MILLEN, Matt MILLER, Alan MILLER, Bill MILLER, Derek MILLER, Uustin MILLER, Nick MILLER, Zach MILLS, John Henry MINCY, Charles MINGO, Gene MIRALDI, Dean MIRER, Rick MIRICH, Rex MISCHAK, Bob MITCHELL, Mike MITCHELL, Tom	Penn State. Boston College. Miami Maryland Clemson Southern Utah. Arizona State. Wake Forest Washington None Utah Notre Dame. Northern Arizona. U.S. Military Academy. Ohio Bucknell	LB RB RB 1961 WR 1964 TE DB WR TE LB-TE CB K G G DB TE-G DB TE	. 1980-88 -63, 1965 , 1966-68 . 2008-09 2009 2007-09 . 1997-98 1999 . 1964-65 1987 . 2002-03 . 1964-66 . 1963-65 2009
MILLEN, Matt MILLER, Alan MILLER, Bill MILLER, Derek MILLER, Justin MILLER, Nick MILLER, Zach MILLER, Zach MILLS, John Henry MINCY, Charles MINGO, Gene MIRALDI, Dean MIRER, Rick MIRICH, Rex MISCHAK, Bob MITCHELL, Mike MITCHELL, Tom MIX, Ron	Penn State. Boston College. Miami Maryland Clemson Southern Utah. Arizona State. Wake Forest Washington. None Utah Notre Dame. Northern Arizona. U.S. Military Academy. Ohio. Bucknell Southern California	LB RB 1961 .WR 1964 .TE	. 1980-88 -63, 1965 -63, 1965 2006 2009 2009 2009 1997 1999 1987 1987 1987 1964-65 2009 1966
MILLEN, Matt MILLER, Alan MILLER, Bill MILLER, Derek MILLER, Justin MILLER, Nick MILLER, Zach MILLER, Zach MILLS, John Henry MINCY, Charles MINGO, Gene MIRALDI, Dean MIRER, Rick MIRICH, Rex MISCHAK, Bob MITCHELL, Mike MITCHELL, Tom MIX, Ron	Penn State. Boston College. Miami Maryland Clemson Southern Utah. Arizona State. Wake Forest Washington None Utah Notre Dame. Northern Arizona. U.S. Military Academy. Ohio Bucknell	LB RB 1961 .WR 1964 .TE	. 1980-88 -63, 1965 -63, 1965 2006 2009 2009 2009 1997 1999 1987 1987 1987 1964-65 2009 1966
MILLEN, Matt MILLER, Alan MILLER, Bill MILLER, Derek MILLER, Justin MILLER, Nick MILLER, Zach MILLER, Zach MILLER, Zach MINGO, Gene MIRALDI, Dean MIRER, Rick MIRICH, Rex MISCHAK, Bob MITCHELL, Mike MITCHELL, Tom MIX, Ron MOFFETT, Tim	Penn State. Boston College. Miami Maryland Clemson Southern Utah Arizona State. Wake Forest Washington None Utah Notre Dame Northern Arizona. U.S. Military Academy Ohio Bucknell Southern California Mississippi.	LB RB 1961 WR 1964 TE DB WR TE LB-TE DB K G QB DT TE-G DB TE TE TE TE TE T WR	. 1980-88 -63, 1965 . 1966-68 2006 . 2008-09 2009 2009 1997-98 1999 . 1964-65 1987 2002-03 . 1964-66 2009 1966
MILLEN, Matt MILLER, Alan MILLER, Bill MILLER, Derek MILLER, Justin MILLER, Nick MILLER, Zach MILLER, Zach MILLES, John Henry MINCY, Charles MINGO, Gene MIRALDI, Dean MIRER, Rick MIRICH, Rex MISCHAK, Bob MITCHELL, Mike MITCHELL, Tom MIX, Ron MOFFETT, Tim MONTALBO, Mel	Penn State Boston College Miami Maryland Clemson Southern Utah Arizona State Wake Forest Washington None Utah Notre Dame Northern Arizona U.S. Military Academy Ohio Bucknell Southern California Mississippi Utah State	LB RB RB 1961 WR 1964 TE DB .WR TE .B-TE .DB .K .G .QB .DT .TE-G .DB .TE .T .WR .TE .T .WR .TE .DB .WR .DB	. 1980-88 -63, 1965 , 1966-68 2006 . 2008-09 2009 . 2007-09 . 1997-98 1999 . 1964-65 1987 . 2002-03 . 1964-66 . 1963-65 2009 1971 . 1985-86 1962
MILLEN, Matt MILLER, Alan MILLER, Bill MILLER, Derek MILLER, Justin MILLER, Nick MILLER, Zach MILLS, John Henry MINCY, Charles MINGO, Gene MIRALDI, Dean MIRER, Rick MIRICH, Rex MISCHAK, Bob MITCHELL, Mike MITCHELL, Tom MIX, Ron MOFFETT, Tim MONTALBO, Mel MONTEZ, Alfred	Penn State. Boston College. Miami Maryland Clemson Southern Utah. Arizona State. Wake Forest Washington None Utah Notre Dame. Northern Arizona. U.S. Military Academy. Ohio Bucknell Southern California Mississippi. Utah State Western New Mexico	LB RB RB 1961 WR 1964 TE DB WR TE LB-TE DB K G G DB DT TE-G DB TE T WR TE TE URB TE T WR TE TE T WR DB	. 1980-88 -63, 1965 , 1966-68 2006 2009 2009 2009 1997-98 1999 1987 2002-03 1964-66 1963-65 2009 1966 1971 1985-86 1962 1996
MILLEN, Matt MILLER, Alan MILLER, Bill MILLER, Derek MILLER, Justin MILLER, Nick MILLER, Zach MILLER, Zach MILLS, John Henry MINCY, Charles MINGO, Gene MIRALDI, Dean MIRER, Rick MIRICH, Rex MISCHAK, Bob MITCHELL, Mike MITCHELL, Tom MIX, Ron MOFFETT, Tim MONTALBO, Mel MONTEZ, Alfred MONTGOMERY, Cle	Penn State. Boston College. Miami Maryland Clemson Southern Utah. Arizona State. Wake Forest Washington. None Utah Notre Dame. Northern Arizona. U.S. Military Academy. Ohio. Bucknell Southern California Mississippi. Utah State Western New Mexico Abilene Christian	LB RB 1961 .WR 1964 .TE	. 1980-88 -63, 1965 -63, 1965 -2006 -2008-092009 -2007-09 -1997-981999 -1964-651987 -2002-03 -1964-66 -1963-652009 -19661971 -1985-86196619961966199619661996
MILLEN, Matt MILLER, Alan MILLER, Bill MILLER, Derek MILLER, Justin MILLER, Nick MILLER, Zach MILLER, Zach MILLS, John Henry MINCY, Charles MINGO, Gene MIRALDI, Dean MIRER, Rick MIRICH, Rex MISCHAK, Bob MITCHELL, Mike MITCHELL, Tom MIX, Ron MOFFETT, Tim MONTALBO, Mel MONTEZ, Alfred MONTGOMERY, Cle MONTGOMERY, Tyrone	Penn State. Boston College. Miami Maryland Clemson Southern Utah. Arizona State. Wake Forest Washington. None Utah Notre Dame. Northern Arizona. U.S. Military Academy. Ohio. Bucknell Southern California Mississippi. Utah State Western New Mexico Abilene Christian Mississippi.	LB RB 1961 WR 1964 TE DB WR TE LB-TE DB K G QB DT TE-G DB TE T WR DB TE T WR DB RB RB	. 1980-88 . 63, 1965 . 63, 1965 . 2006 . 2008-09 2009 2009 1999 1999 1999 1987 1987 2009 2009 1964-65 2009 1966 1971 . 1985-86 1996 1996 1996 1996 1996 1981-85 . 1993-94
MILLEN, Matt MILLER, Alan MILLER, Bill MILLER, Derek MILLER, Justin MILLER, Nick MILLER, Zach MILLER, Zach MILLS, John Henry MINCY, Charles MINGO, Gene MIRALDI, Dean MIRER, Rick MIRICH, Rex MISCHAK, Bob MITCHELL, Mike MITCHELL, Tom MIX, Ron MOFFETT, Tim MONTALBO, Mel MONTEZ, Alfred MONTGOMERY, Cle MONTGOMERY, Tyrone	Penn State. Boston College. Miami Maryland Clemson Southern Utah. Arizona State. Wake Forest Washington. None Utah Notre Dame. Northern Arizona. U.S. Military Academy. Ohio. Bucknell Southern California Mississippi. Utah State Western New Mexico Abilene Christian Mississippi.	LB RB 1961 WR 1964 TE DB WR TE LB-TE DB K G QB DT TE-G DB TE T WR DB TE T WR DB RB RB	. 1980-88 . 63, 1965 . 63, 1965 . 2006 . 2008-09 2009 2009 1999 1999 1999 1987 1987 2009 2009 1964-65 2009 1966 1971 . 1985-86 1996 1996 1996 1996 1996 1981-85 . 1993-94
MILLEN, Matt MILLER, Alan MILLER, Alan MILLER, Bill MILLER, Derek MILLER, Justin MILLER, Nick MILLER, Zach MILLES, John Henry MINCY, Charles MINGO, Gene MIRALDI, Dean MIRER, Rick MIRICH, Rex MISCHAK, Bob MITCHELL, Mike MITCHELL, Tom MIX, Ron MOFFETT, Tim MONTALBO, Mel MONTEZ, Alfred MONTGOMERY, Cle MONTGOMERY, Tyrone MONTOYA, Max	Penn State Boston College Miami Maryland Clemson Southern Utah Arizona State Wake Forest Washington None Utah Notre Dame Northern Arizona U.S. Military Academy Ohio Bucknell Southern California Mississippi Utah State Western New Mexico Abilene Christian Mississippi UCLA	LB RB RB 1961 WR 1964 TE DB WR TE DB K G G QB DT TE-G DB TE T WR DB RB RB RB G	. 1980-88 -63, 1965 , 1966-68 2006 2009 2009 2009 1997-98 1999 1987 2002-03 1964-65 2009 1966 1971 1985-86 1996 1996 1996 1996 1996 1997 1998
MILLEN, Matt MILLER, Alan MILLER, Bill MILLER, Derek MILLER, Justin MILLER, Vick MILLER, Zach MILLES, John Henry MINCY, Charles MINGO, Gene MIRALDI, Dean MIRER, Rick MIRICH, Rex MISCHAK, Bob MITCHELL, Mike MITCHELL, Tom MIX, Ron MOFFETT, Tim MONTALBO, Mel MONTEZ, Alfred MONTGOMERY, Cle MONTGOMERY, Cle MONTOYA, Max MOODY, Keith	Penn State Boston College Miami Maryland Clemson Southern Utah Arizona State Wake Forest Washington None Utah Notre Dame Northern Arizona U.S. Military Academy Ohio Bucknell Southern California Mississippi Utah State Western New Mexico Abilene Christian Mississippi UCLA Syracuse	LB RB RB 1961 WR 1964 TE DB .WR TE LB-TE DB .K .G .QB .DT .TE-G .DB .TE .T .WR .TE .DB .RE .TE .T .RE .T .T .RE .RE .RE .RE .RE .RE .RE .G .DB	. 1980-88 -63, 1965 , 1966-68 2006 2009 2009 2009 1997-98 1999 1987 2002-03 1964-66 1963-65 2009 1966 1971 1985-86 1962 1996 1996 1981-85 1990-94 1980
MILLEN, Matt MILLER, Alan MILLER, Alan MILLER, Bill MILLER, Derek MILLER, Justin MILLER, Nick MILLER, Zach MILLS, John Henry MINCY, Charles MINGO, Gene MIRALDI, Dean MIRER, Rick MIRICH, Rex MISCHAK, Bob MITCHELL, Mike MITCHELL, Tom MIX, Ron MOFFETT, Tim MONTALBO, Mel MONTEZ, Alfred MONTGOMERY, Cle MONTGOMERY, Tyrone MONTOYA, Max MOODY, Keith MOORE, Bob	Penn State. Boston College. Miami Miami Maryland Clemson Southern Utah Arizona State. Wake Forest Washington None Utah Notre Dame. Northern Arizona. U.S. Military Academy. Ohio. Bucknell Southern California Mississippi. Utah State Western New Mexico Abilene Christian Mississippi. UCLA Syracuse Stanford	LB RB 1961 WR 1964 TE DB WR TE DB WR TE LB-TE DB K G G G DB DT TE-G DB TE T UWR DB TE T DB T DB T T DB T DB T DB T DB T	. 1980-88 . 63, 1965 . 63, 1965 . 2006 . 2008-09 2009 2009 1997-98 1999 . 1964-65 1987 . 2002-03 . 1964-66 . 1963-65 2009 1996 1971 . 1985-86 1962 1996 1993-94 . 1990-94 1980 1980 1980
MILLEN, Matt MILLER, Alan MILLER, Alan MILLER, Bill MILLER, Derek MILLER, Justin MILLER, Nick MILLER, Zach MILLS, John Henry MINCY, Charles MINGO, Gene MIRALDI, Dean MIRER, Rick MIRICH, Rex MISCHAK, Bob MITCHELL, Mike MITCHELL, Tom MIX, Ron MOFFETT, Tim MONTALBO, Mel MONTEZ, Alfred MONTGOMERY, Cle MONTGOMERY, Tyrone MONTOYA, Max MOODY, Keith MOORE, Bob MOORE, Manfred	Penn State. Boston College. Miami Maryland Clemson Southern Utah. Arizona State. Wake Forest Washington. None. Utah Notre Dame. Northern Arizona. U.S. Military Academy. Ohio. Bucknell Southern California Mississippi. Utah State Western New Mexico Abilene Christian Mississippi. UCLA Syracuse Stanford Southern California	LB RB 1961 WR 1964 TE DB WR TE DB WR TE DB K G QB DT TE-G DB TE T WR DB RE T WR DB CG CG CD TE T WR DB CD TE T WR DB CD T WR DB CD CD T WR DB CD CD CD T T WR DB CD	. 1980-88 . 63, 1965 . 63, 1965 . 2006 . 2008-09 2009 2009 1997-98 1999 . 1964-65 1987 . 2002-03 . 1964-66 . 1963-65 2009 1966 1971 . 1985-86 1962 1996 1981-85 . 1993-94 1980 1971-75 1976
MILLEN, Matt MILLER, Alan MILLER, Alan MILLER, Bill MILLER, Derek MILLER, Justin MILLER, Nick MILLER, Zach MILLS, John Henry MINCY, Charles MINGO, Gene MIRALDI, Dean MIRER, Rick MIRICH, Rex MISCHAK, Bob MITCHELL, Mike MITCHELL, Tom MIX, Ron MOFFETT, Tim MONTALBO, Mel MONTEZ, Alfred MONTGOMERY, Cle MONTGOMERY, Tyrone MONTOYA, Max MOODY, Keith MOORE, Bob MOORE, Manfred	Penn State. Boston College. Miami Maryland Clemson Southern Utah. Arizona State. Wake Forest Washington. None. Utah Notre Dame. Northern Arizona. U.S. Military Academy. Ohio. Bucknell Southern California Mississippi. Utah State Western New Mexico Abilene Christian Mississippi. UCLA Syracuse Stanford Southern California	LB RB 1961 WR 1964 TE DB WR TE DB WR TE DB K G QB DT TE-G DB TE T WR DB RE T WR DB CG CG CD TE T WR DB CD TE T WR DB CD T WR DB CD CD T WR DB CD CD CD T T WR DB CD	. 1980-88 . 63, 1965 . 63, 1965 . 2006 . 2008-09 2009 2009 1997-98 1999 . 1964-65 1987 . 2002-03 . 1964-66 . 1963-65 2009 1966 1971 . 1985-86 1962 1996 1981-85 . 1993-94 1980 1971-75 1976
MILLEN, Matt MILLER, Alan MILLER, Alan MILLER, Bill MILLER, Derek MILLER, Justin MILLER, Nick MILLER, Zach MILLS, John Henry MINCY, Charles MINGO, Gene MIRALDI, Dean MIRER, Rick MIRICH, Rex MISCHAK, Bob MITCHELL, Mike MITCHELL, Tom MIX, Ron MOFFETT, Tim MONTALBO, Mel MONTEZ, Alfred MONTGOMERY, Cle MONTGOMERY, Tyrone MONTOYA, Max MOODY, Keith MOORE, Bob MOORE, Manfred MORANT, Johnnie	Penn State Boston College Miami Maryland Clemson Southern Utah Arizona State Wake Forest Washington None Utah Notre Dame Northern Arizona U.S. Military Academy Ohio Bucknell Southern California Mississippi Utah State Western New Mexico Abilene Christian Mississippi UCLA Syracuse Stanford Southern California	LB RB 1961 WR 1964 TE DB WR TE LB-TE DB .K G QB DT TE-G DB TE T WR DB RB-WR RB G DB RB-WR RB G DB TE T RB WR RB WR RB RB WR RB RB RB WR RB RB RB WR RB RB RB RB WR RB RB WR RB WR RB RB RB RB RB RB WR WR WR WR RB WR RB WR RB WR	. 1980-88 . 63, 1965 . 63, 1965 . 2006 . 2008-09 2009 2009 1997-98 1999 . 1964-65 1987 . 2002-03 . 1964-66 . 1963-65 2009 1966 1971 . 1985-86 1962 1996 1981-85 . 1993-94 1980 . 1971-75 1976 . 2004-06
MILLEN, Matt MILLER, Alan MILLER, Alan MILLER, Derek MILLER, Justin MILLER, Nick MILLER, Nick MILLER, Zach MILLES, John Henry MINCY, Charles MINGO, Gene MIRALDI, Dean MIRER, Rick MIRICH, Rex MISCHAK, Bob MITCHELL, Mike MITCHELL, Tom MIX, Ron MOFFETT, Tim MONTALBO, Mel MONTEZ, Alfred MONTGOMERY, Cle MONTGOMERY, Tyrone MONTOYA, Max MOODY, Keith MOORE, Bob MOORE, Manfred MORANT, Johnnie MORRIS, Chris	Penn State Boston College Miami Maryland Clemson Southern Utah Arizona State Washington None Utah Notre Dame Northern Arizona. U.S. Military Academy Ohio Bucknell Southern California Mississippi Utah State Western New Mexico Abilene Christian Mississippi UCLA Syracuse Stanford Southern California	LB RB RB 1961 WR 1964 TE DB .WR TE .DB .WR .TE .DB .K .G .QB .DT .TE-G .DB .TE .T .WR .DB .GB .GB .GB .GB .GB .GB .GB .GB .GB .G	. 1980-88 -63, 1965 , 1966-68 2006 2009 2009 2009 1997-98 1999 1987 2002-03 1964-65 2009 1966 1971 1985-86 1996 1996 1996 1980 1980 1980 1971
MILLEN, Matt MILLER, Alan MILLER, Alan MILLER, Bill MILLER, Derek MILLER, Justin MILLER, Nick MILLER, Zach MILLS, John Henry MINCY, Charles MINGO, Gene MIRALDI, Dean MIRER, Rick MIRICH, Rex MISCHAK, Bob MITCHELL, Mike MITCHELL, Mike MITCHELL, Tom MIX, Ron MOFFETT, Tim MONTALBO, Mel MONTEZ, Alfred MONTGOMERY, Cle MONTGOMERY, Tyrone MONTOYA, Max MOODY, Keith MOORE, Bob MOORE, Manfred MORNIS, Ohnnie MORRIS, Chris MORRIS, Chris MORRIS, Siley	Penn State. Boston College. Miami Maryland Clemson Southern Utah Arizona State. Wake Forest Washington None Utah Notre Dame. Northern Arizona. U.S. Military Academy. Ohio. Bucknell Southern California Mississippi. Utah State Western New Mexico Abilene Christian Mississippi. UCLA Syracuse Stanford Southern California Syracuse Michigan State Florida A&M	LB RB 1961 WR 1964 TE DB WR TE DB WR TE LB-TE DB K G G QB DT TE-G DB TE T T WR DB CQB RB-WR RB G G CQB TE RB WR RB G C-G DE	. 1980-88 . 63, 1965 . 63, 1965 . 2006 . 2008-09 2009 2009 1997-98 1999 . 1964-65 1987 . 2002-03 . 1964-66 . 1963-65 2009 1996 1971 . 1985-86 1962 1996 1996 1996 1996 1996 1996 1996 1996 1996 1996 1996 1996 1980-94 1980 1971-75 1976 . 2004-06 . 2006-09 . 1960-62
MILLEN, Matt MILLER, Alan MILLER, Alan MILLER, Bill MILLER, Derek MILLER, Justin MILLER, Nick MILLER, Zach MILLS, John Henry MINCY, Charles MINGO, Gene MIRALDI, Dean MIRER, Rick MIRICH, Rex MISCHAK, Bob MITCHELL, Mike MITCHELL, Tom MIX, Ron MOFFETT, Tim MONTALBO, Mel MONTEZ, Alfred MONTGOMERY, Tyrone MONTGOMERY, Tyrone MONTOYA, Max MOODY, Keith MOORE, Bob MOORE, Manfred MORANT, Johnnie MORRIS, Chris MORRIS, Riley MORRISON, Dave	Penn State. Boston College. Miami Maryland Clemson Southern Utah. Arizona State. Wake Forest Washington. None Utah Notre Dame. Northern Arizona. U.S. Military Academy. Ohio. Bucknell Southern California Mississippi. Utah State Western New Mexico Abilene Christian Mississippi. UCLA Syracuse Stanford Southern California Syracuse Michigan State Florida A&M Southwest Texas State	LB RB 1961 WR 1964 TE DB WR TE LB-TE DB K G QB DT TE-G DB TE TE T WR B TE T WR B B B TE T WR B	. 1980-88 . 63, 1965 . 63, 1965 . 2006 . 2008-09 2009 2009 1997-98 1999 . 1964-65 1964-66 . 1963-65 2009 1966 1971 . 1985-86 1996 1996 1996 1996 1971 . 1985-86 1962 1966 1971 . 1985-86 1966 1971 . 1976 1976 . 2004-06 . 2006-09 . 1960-62 1968
MILLEN, Matt MILLER, Alan MILLER, Alan MILLER, Bill MILLER, Derek MILLER, Justin MILLER, Nick MILLER, Zach MILLS, John Henry MINCY, Charles MINGO, Gene MIRALDI, Dean MIRER, Rick MIRICH, Rex MISCHAK, Bob MITCHELL, Mike MITCHELL, Tom MIX, Ron MOFFETT, Tim MONTALBO, Mel MONTEZ, Alfred MONTGOMERY, Cle MONTGOMERY, Tyrone MONTOYA, Max MOODY, Keith MOORE, Bob MOORE, Manfred MORRIS, Chris MORRISON, Dave MORRISON, Dave MORRISON, Dave MORRISON, Dave	Penn State Boston College Miami Maryland Clemson Southern Utah Arizona State Wake Forest Washington None Utah Notre Dame Northern Arizona U.S. Military Academy Ohio Bucknell Southern California Mississippi Utah State Western New Mexico Abilene Christian Mississippi UCLA Syracuse Stanford Southern California Syracuse Michigan State Florida A&M Southwest Texas State San Diego State	LB RB 1961 WR 1964 TE DB WR TE LB-TE DB CB TE	. 1980-88 . 63, 1965 . 63, 1965 . 2006 . 2008-09 2009 2009 2009 1999 1999 1999 1964-65 1964-65 2009 1966 1971 . 1985-86 1962 1996 1981 1980 1996 1971 . 1985-86 1962 1966 1971 . 1985-86 1962 1968 1968 1968 1971-75 1976 . 2004-06 . 2006-09 . 1960-62 1968 . 2005-09
MILLEN, Matt MILLER, Alan MILLER, Alan MILLER, Bill MILLER, Derek MILLER, Justin MILLER, Nick MILLER, Zach MILLS, John Henry MINCY, Charles MINGO, Gene MIRALDI, Dean MIRER, Rick MIRICH, Rex MISCHAK, Bob MITCHELL, Mike MITCHELL, Tom MIX, Ron MOFFETT, Tim MONTALBO, Mel MONTEZ, Alfred MONTGOMERY, Cle MONTGOMERY, Tyrone MONTOYA, Max MOODY, Keith MOORE, Bob MOORE, Manfred MORRIS, Chris MORRISON, Dave MORRISON, Dave MORRISON, Dave MORRISON, Dave	Penn State. Boston College. Miami Maryland Clemson Southern Utah. Arizona State. Wake Forest Washington. None Utah Notre Dame. Northern Arizona. U.S. Military Academy. Ohio. Bucknell Southern California Mississippi. Utah State Western New Mexico Abilene Christian Mississippi. UCLA Syracuse Stanford Southern California Syracuse Michigan State Florida A&M Southwest Texas State	LB RB 1961 WR 1964 TE DB WR TE LB-TE DB CB TE	. 1980-88 . 63, 1965 . 63, 1965 . 2006 . 2008-09 2009 2009 2009 1999 1999 1999 1964-65 1964-65 2009 1966 1971 . 1985-86 1962 1996 1981 1980 1996 1971 . 1985-86 1962 1966 1971 . 1985-86 1962 1968 1968 1968 1971-75 1976 . 2004-06 . 2006-09 . 1960-62 1968 . 2005-09
MILLEN, Matt MILLER, Alan MILLER, Alan MILLER, Bill MILLER, Derek MILLER, Justin. MILLER, Nick MILLER, Zach MILLS, John Henry MINCY, Charles MINGO, Gene MIRALDI, Dean MIRER, Rick MIRICH, Rex MISCHAK, Bob MITCHELL, Mike MITCHELL, Tom MIX, Ron MOFFETT, Tim MONTALBO, Mel MONTEZ, Alfred MONTGOMERY, Cle MONTGOMERY, Tyrone MONTOYA, Max MOODY, Keith MOORE, Bob MOORE, Bob MOORE, Manfred MORANT, Johnnie MORRIS, Chris MORRISON, Lirk MORRISON, Dave MORRISON, Lirk MORNOW, Tom	Penn State Boston College Miami Maryland Clemson Southern Utah Arizona State Wake Forest Washington None Utah Notre Dame Northern Arizona U.S. Military Academy Ohio Bucknell Southern California Mississippi Utah State Western New Mexico Abilene Christian Mississippi UCLA Syracuse Stanford Southern California Syracuse Michigan State Florida A&M Southwest Texas State San Diego State Southern Mississippi	LB RB RB 1961 WR 1964 TE DB .WR TE .DB .WR TE .LB-TE .DB .K .G .QB .DT .TE-G .DB .TE .T .WR .DB .QB .QB .DB .TE .T .WR .DB .QB .QB .QB .QB .QB .QB .QB .QB .QB .Q	. 1980-88 . 63, 1965 . 1966-68 2006 . 2008-09 2009 2009 1997-98 1999 . 1964-65 1987 . 2002-03 . 1964-66 . 1963-65 2009 1996 1996 1981 . 1980 . 1971-75 . 1980 . 1971-75 . 2004-06 . 2006-09 . 1960-62 1968 . 2005-09 . 1962-64
MILLEN, Matt MILLER, Alan MILLER, Alan MILLER, Bill MILLER, Derek MILLER, Justin MILLER, Nick MILLER, Zach MILLS, John Henry MINCY, Charles MINGO, Gene MIRALDI, Dean MIRER, Rick MIRICH, Rex MISCHAK, Bob MITCHELL, Mike MITCHELL, Tom MIX, Ron MOFFETT, Tim MONTALBO, Mel MONTEZ, Alfred MONTGOMERY, Cle MONTGOMERY, Tyrone MONTOYA, Max MOODY, Keith MOORE, Bob MOORE, Manfred MORANT, Johnnie MORRIS, Chris MORRIS, Chris MORRISON, Dave MORRISON, Dave MORROW, Tom MORTON, Mike	Penn State Boston College Miami Maryland Clemson Southern Utah Arizona State Wake Forest Washington None Utah Notre Dame Northern Arizona U.S. Military Academy Ohio Bucknell Southern California Mississippi Utah State Western New Mexico Abilene Christian Mississippi UCLA Syracuse Stanford Southern California Syracuse Michigan State Florida A&M Southwest Texas State San Diego State	LB RB RB 1961 WR 1964 TE DB WR TE DB WR TE LB-TE DB K G G QB DT TE-G DB TE T T WR DB CQB RB-WR RB G G CDB TE RB WR C-G C-G DE DB LB	. 1980-88 . 63, 1965 . 63, 1965 . 2006 . 2008-09 2009 2009 1997 . 1997-98 1999 . 1964-65 1987 . 2002-03 . 1964-66 . 1963-65 2009 1966 1971 . 1985-86 1962 1996 1996 1971 . 1985-86 1962 1996 1966 1971 . 1986-86 1962 1988 . 2005-09 . 1960-62 1968 . 2005-09 . 1962-64 . 1995-98

MOSS Randy	. Marshall	WR 2005-0	16
	. Miami		
	. Kent State		
MRAZ, Mark	. Utah State	.DE198	39
MUELLER, Vance	. Occidental	.RB 1986-9	91
	. Texas Southern		
	. Brigham Young		
	. Michigan		
	. California Western		
MURPHY, Louis	. Florida	.WR	9
MUSTAFAA. Naiee	. Georgia Tech	.DB	95
	. lowa		
WITLES, TODY	. Jackson State	.G-12000-0)
	—N—		
NASH Kovon	. Albany State	DB 300	14
	. San Jose State		
	. Nebraska		
NEWBERRY, Jeremy	. California	.C)7
NEWMAN, Anthony	. Oregon	.DB 1998-9	99
	. Baylor		
	. BYU		
	. Stanford		
NORRIS, Jim	. Houston	.DT 1962-6	64
NORRIS Slade	. Oregon State	IB 200)9
	. Tulsa		
NOVSER, JUE		.DL190)_
	-0-		
OATS Carleton	. Florida A&M	DT 1965-7	2
OCAS Davis	San Diego State	ID 106	20
OGLESBY, Paul	.UCLA	. I	60
OLIVER, Ralph	. Southern California	.LB1968-6	69
OSBORNE. Chuck	. Arizona	.DT	99
	. Arizona State		
	. Arkansas State		
O'STEEN, Dwayne	. San Jose State		
OTTO, Gus	. Missouri	.LB 1965-7	'2
OTTO, Gus			
OTTO. Jim	. Miami	.C 1960-7	4
OTTO. Jim	. Miami	.C 1960-7	4
OTTO. Jim	. Miami	.C 1960-7	4
OTTO, Jim OWENS, Burgess	. Miami	.C	'4 32
OTTO, Jim	. Miami	.C	74 32 07
OTTO, Jim	. Miami	.C	74 32 07 61
OTTO, Jim OWENS, Burgess PALMER, Jonathan PAPAS, Nick PARILLI, Babe	Miami Miami —P— Auburn Fresno State Kentucky	.C	74 32 07 61 60
OTTO, Jim OWENS, Burgess PALMER, Jonathan PAPAS, Nick PARILLI, Babe PARKER, Andy	Miami Miami —P— Auburn Fresno State Kentucky Utah	.C	74 32 07 31 30
OTTO, Jim OWENS, Burgess PALMER, Jonathan PAPAS, Nick PARILLI, Babe PARKER, Andy	Miami Miami —P— Auburn Fresno State Kentucky	.C	74 32 07 31 30
OTTO, Jim OWENS, Burgess PALMER, Jonathan PAPAS, Nick PARILLI, Babe PARKER, Andy PARKS, Nate	Miami Miami —P— Auburn Fresno State Kentucky Utah Stanford	.C 1960-7 .DB 1980-8 .G 200 .GB 196 .QB 196 .TE 1984-88, 199 .G-T 1999-0	74 32 37 31 30 90
OTTO, Jim OWENS, Burgess PALMER, Jonathan PAPAS, Nick PARILLI, Babe PARKER, Andy PARKS, Nate PARRELLA, John	Miami Miami —P— Auburn Fresno State Kentucky Utah Stanford Nebraska	.C 1960-7 .DB 1980-8 .G 200 .QB 196 .QB 196 .TE 1984-88, 199 .G-T 1999-0 .DT 2002-0	74 32 07 31 30 90 90 94
OTTO, Jim OWENS, Burgess PALMER, Jonathan PAPAS, Nick PARILLI, Babe PARKER, Andy PARKS, Nate PARRELLA, John PASTORINI, Dan	Miami Miami —P— Auburn Fresno State Kentucky Utah Stanford Nebraska Santa Clara	.C 1960-7 .DB 1980-8 .G 200 .QB 196 .QB 196 .TE 1984-88, 199 .G-T 1999-0 .DT 2002-0 .QB 198	74 32 07 31 30 90 90 94 80
OTTO, Jim. OWENS, Burgess PALMER, Jonathan PAPAS, Nick PARILLI, Babe PARKER, Andy PARKS, Nate PARRELLA, John PASTORINI, Dan PATTEN, Joel	Miami Miami —P— Auburn Fresno State Kentucky Utah Stanford Nebraska Santa Clara Duke	.C 1960-7 .DB 1980-8 .G 200 .QB 1960 .DB 196 .TE 1984-88, 199 .G-T 1999-0 .DT 2002-0 .QB 198 .T 199	74 32 07 31 60 90 90 94 80
OTTO, Jim. OWENS, Burgess PALMER, Jonathan PAPAS, Nick PARILLI, Babe PARKER, Andy PARKS, Nate PARRELLA, John PASTORINI, Dan PATTEN, Joel PATTERSON, Elvis	Miami Miami —P— Auburn Fresno State Kentucky Utah Stanford Nebraska Santa Clara Duke Kansas	.C 1960-7 .DB 1980-8 .G 200 .QB 1960 .QB 196 .TE 1984-88, 199 .G-T 1999-0 .DT 2002-0 .QB 1988 .T 1990-9 .DB 1990-9	74 32 37 31 30 30 30 30 31 33
OTTO, Jim. OWENS, Burgess PALMER, Jonathan PAPAS, Nick PARILLI, Babe PARKER, Andy PARKS, Nate PARRELLA, John PASTORINI, Dan PATTEN, Joel PATTERSON, Elvis	Miami Miami —P— Auburn Fresno State Kentucky Utah Stanford Nebraska Santa Clara Duke	.C 1960-7 .DB 1980-8 .G 200 .QB 1960 .QB 196 .TE 1984-88, 199 .G-T 1999-0 .DT 2002-0 .QB 1988 .T 1990-9 .DB 1990-9	74 32 37 31 30 30 30 30 31 33
OTTO, Jim OWENS, Burgess PALMER, Jonathan PAPAS, Nick PARILLI, Babe PARKER, Andy PARKS, Nate PARRELLA, John PASTORINI, Dan PATTEN, Joel PATTERSON, Elvis PATTISON, Mark	Miami Miami —P— Auburn Fresno State Kentucky Utah Stanford Nebraska Santa Clara Duke Kansas Washington	.C 1960-7 .DB 1980-8 .G 200 .GB 1966 .QB 196 .TE 1984-88, 199 .G-T 1999-0 .DT 2002-0 .QB 198 .T 199 .DB 1990-9 .WR 198	74 32 07 31 30 00 00 04 30 01 03 36
OTTO, Jim OWENS, Burgess PALMER, Jonathan PAPAS, Nick PARILLI, Babe PARKER, Andy PARKS, Nate PARRELLA, John PASTORINI, Dan PATTER, Joel PATTERSON, Elvis PATTISON, Mark PEAR, Dave	Miami Miami —P— Auburn Fresno State Kentucky Utah Stanford Nebraska Santa Clara Duke Kansas Washington Washington	.C 1960-7 .DB 1980-8 .G 200 .QB 1960 .QB 196 .TE 1984-88, 199 .GT 1999-0 .DT 2002-0 .QB 198 .T 199 .DB 1990-9 .DB 1980-9 .DWR 198 .DT 1979-8	74 32 37 31 30 90 90 91 93 36 36
OTTO, Jim OWENS, Burgess PALMER, Jonathan PAPAS, Nick PARILLI, Babe PARKER, Andy PARKS, Nate PARRELLA, John PASTORINI, Dan PATTEN, Joel PATTERSON, Elvis PATTISON, Mark PEAR, Dave PEARS, Erik	Miami Miami —P— Auburn Fresno State Kentucky Utah Stanford Nebraska Santa Clara Duke Kansas Washington Washington Colorado State	.C 1960-7 .DB 1980-8 .G 200 .QB 1960 .DB 1960 .TE 1984-88, 199 .G-T 1999-0 .DT 2002-0 .QB 198 .T 199 .DB 1990-9 .WR 198 .DT 1979-8 .G-T 2000 .G-T 1999-0	74 32 07 31 30 00 00 04 33 36 36 30 99
OTTO, Jim. OWENS, Burgess PALMER, Jonathan PAPAS, Nick PARILLI, Babe PARKER, Andy PARKS, Nate PARRELLA, John PASTORINI, Dan PATTEN, Joel PATTERSON, Elvis PATTISON, Mark PEAR, Dave PEARS, Erik PEAT, Todd	Miami Miami —P— Auburn Fresno State Kentucky Utah Stanford Nebraska Santa Clara Duke Kansas Washington Colorado State Northern Illinois	.C 1960-7 .DB 1980-8 .G 200 .QB 1960 .QB 196 .TE 1984-88, 199 .G-T 1999-0 .DT 2002-0 .QB 1988 .T 199 .DB 1990-9 .WR 198 .DT 1979-8 .DT 2006 .G-T 200 .G 1990, 1992-9	74 32 07 31 30 90 90 94 38 38 38 38 99 93
OTTO, Jim. OWENS, Burgess PALMER, Jonathan PAPAS, Nick PARILLI, Babe PARKER, Andy PARKS, Nate PARRELLA, John PASTORINI, Dan PATTEN, Joel PATTERSON, Elvis PATTISON, Mark PEAR, Dave PEARS, Erik PEAT, Todd	Miami Miami —P— Auburn Fresno State Kentucky Utah Stanford Nebraska Santa Clara Duke Kansas Washington Washington Colorado State	.C 1960-7 .DB 1980-8 .G 200 .QB 1960 .QB 196 .TE 1984-88, 199 .G-T 1999-0 .DT 2002-0 .QB 1988 .T 199 .DB 1990-9 .WR 198 .DT 1979-8 .DT 2006 .G-T 200 .G 1990, 1992-9	74 32 07 31 30 90 90 94 38 38 38 38 99 93
OTTO, Jim. OWENS, Burgess PALMER, Jonathan PAPAS, Nick PARILLI, Babe PARKER, Andy PARKS, Nate PARRELLA, John PASTORINI, Dan PATTEN, Joel PATTERSON, Elvis PATTISON, Mark PEAR, Dave PEARS, Erik PEAT, Todd PEETE, Rodney	Miami Miami —P— Auburn Fresno State Kentucky Utah Stanford Nebraska Santa Clara Duke Kansas Washington Colorado State Northern Illinois	.C 1960-7 .DB 1980-8 .G 200 .QB 1960 .DB 1960 .DB 1960 .TE 1984-88, 199 .G-T 1999-0 .DT 2002-0 .QB 1988 .T 199 .DB 1990-9 .WR 198 .DT 1979-8 .G-T 2000 .GG 1990, 1992-9 .QB 2000-0	74 32 07 31 30 00 00 04 30 00 09 33 36 36 09 93
OTTO, Jim OWENS, Burgess PALMER, Jonathan PAPAS, Nick PARILLI, Babe PARKER, Andy PARKS, Nate PARRELLA, John PASTORINI, Dan PATTEN, Joel PATTERSON, Elvis PATTISON, Mark PEAR, Dave PEARS, Erik PEAT, Todd PEETE, Rodney PERRY, Gerald	Miami Miami —P— Auburn Fresno State Kentucky Utah Stanford Nebraska Santa Clara Duke Kansas Washington Washington Colorado State Northern Illinois Southern California Southern	.C 1960-7 .DB 1980-8 .G 200 .QB 1960 .QB 196 .TE 1984-88, 199 .G-T 1999-0 .DT 2002-0 .QB 198 .T 199 .DB 1990-9 .WR 198 .DT 1979-8 .G-T 200 .G 1990, 1992-9 .QB 2000-0 .QB 2000-0 .T 1993-8	74 32 07 31 30 00 00 04 30 09 09 33 36 36 99 31 95 95 95 95 95 95 95 95 95 95 95 95 95
OTTO, Jim OWENS, Burgess PALMER, Jonathan PAPAS, Nick PARILLI, Babe PARKER, Andy PARKS, Nate PARRELLA, John PASTORINI, Dan PATTEN, Joel PATTERSON, Elvis PATTISON, Mark PEAR, Dave PEARS, Erik PEAT, Todd PEETE, Rodney PERRY, Gerald PERRY, Gerald PERRY, Mario	Miami Miami —P— Auburn Fresno State Kentucky Utah Stanford Nebraska Santa Clara Duke Kansas Washington Washington Colorado State Northern Illinois Southern California Southern Mississippi.	.C 1960-7 .DB 1980-8 .G 200 .QB 1960 .GB 196 .TE 1984-88, 199 .G-T 1999-0 .DT 2002-0 .QB 198 .T 199 .DB 1990-9 .WR 198 .DT 1979-8 .G-T 200 .GG 1990, 1992-9 .QB 2000-0 .T 1993-9 .TE 198	74 74 75 75 75 75 75 75 75 75 75 75 75 75 75
OTTO, Jim OWENS, Burgess PALMER, Jonathan PAPAS, Nick PARILLI, Babe PARKER, Andy PARKS, Nate PARRELLA, John PASTORINI, Dan PATTEN, Joel PATTERSON, Elvis PATTISON, Mark PEAR, Dave PEARS, Erik PEAT, Todd PEETE, Rodney PERRY, Gerald PERRY, Mario PERRY, Mario PERRY, Mario	Miami Miami —P— Auburn Fresno State Kentucky Utah Stanford Nebraska Santa Clara Duke Kansas Washington Washington Colorado State Northern Illinois Southern Mississippi Northern Arizona	.C 1960-7 .DB 1980-8 .G 200 .QB 1960 .GB 196 .TE 1984-88, 199 .G-T 1999-0 .DT 2002-0 .QB 198 .T 199 .DB 1990-9 .WR 198 .DT 1979-8 .G-T 200 .G 1990, 1992-9 .GB 2000-0 .T 1993-9 .TE 198 .DB 2000	74 32 37 31 30 30 30 30 31 33 36 30 31 31 31 31 31 31 31 31 31 31 31 31 31
OTTO, Jim. OWENS, Burgess PALMER, Jonathan PAPAS, Nick PARILLI, Babe PARKER, Andy PARKS, Nate PARRELLA, John PASTORINI, Dan PATTEN, Joel PATTERSON, Elvis PATTISON, Mark PEAR, Dave PEARS, Erik PEAT, Todd PEETE, Rodney PERRY, Gerald PERRY, Mario PERRYMAN, Raymond PETERS, Volney	Miami Miami —P— Auburn Fresno State Kentucky Utah Stanford Nebraska Santa Clara Duke Kansas Washington Washington Colorado State Northern Illinois Southern Mississippi Northern Arizona Southern California	.C 1960-7 .DB 1980-8 .G 200 .QB 1960 .QB 196 .TE 1984-88, 199 .G-T 1999-0 .DT 2002-0 .QB 1980 .T 199 .DB 1990-9 .WR 198 .DT 1979-8 .DT 2002 .GG 1990, 1992-9 .QB 2000-0 .T 1993-9 .TE 1988 .DB 2000 .DT 1993-9 .TE 1988 .DB 200 .DT 196	74 32 07 31 30 00 00 00 04 30 09 09 33 09 09 33 09 09 09 09 09 09 09 09 09 09 09 09 09
OTTO, Jim. OWENS, Burgess PALMER, Jonathan PAPAS, Nick PARILLI, Babe PARKER, Andy PARKS, Nate PARRELLA, John PASTORINI, Dan PATTEN, Joel PATTERSON, Elvis PATTISON, Mark PEAR, Dave PEARS, Erik PEAT, Todd PEETE, Rodney PERRY, Gerald PERRY, Mario PERRYMAN, Raymond PETERS, Volney	Miami Miami —P— Auburn Fresno State Kentucky Utah Stanford Nebraska Santa Clara Duke Kansas Washington Washington Colorado State Northern Illinois Southern Mississippi Northern Arizona	.C 1960-7 .DB 1980-8 .G 200 .QB 1960 .QB 196 .TE 1984-88, 199 .G-T 1999-0 .DT 2002-0 .QB 1980 .T 199 .DB 1990-9 .WR 198 .DT 1979-8 .DT 2002 .GG 1990, 1992-9 .QB 2000-0 .T 1993-9 .TE 1988 .DB 2000 .DT 1993-9 .TE 1988 .DB 200 .DT 196	74 32 07 31 30 00 00 00 04 30 09 09 33 09 09 33 09 09 09 09 09 09 09 09 09 09 09 09 09
OTTO, Jim OWENS, Burgess PALMER, Jonathan PAPAS, Nick PARILLI, Babe PARKER, Andy PARKS, Nate PARRELLA, John PASTORINI, Dan PATTEN, Joel PATTERSON, Elvis PATTISON, Mark PEAR, Dave PEARS, Erik PEAT, Todd PEETE, Rodney PERRY, Gerald PERRY, Mario PERRYMAN, Raymond PETERS, Volney PETERSON, Calvin	Miami Miami —P— Auburn Fresno State Kentucky Utah Stanford Nebraska Santa Clara Duke Kansas Washington Washington Colorado State Northern Illinois Southern Mississippi Northern Arizona Southern California	.C 1960-7 .DB 1980-8 .G 200 .QB 1960 .QB 1960 .TE 1984-88, 199 .GT 1990-9 .DT 2002-0 .QB 198 .T 199 .DB 1990-9 .DB 1990-9 .DT 200 .GG 1990, 1992-9 .GG 1990, 1992-9 .GG 1990, 1992-9 .T 1979-8 .DT 1979-9 .DB 2000-0 .T 1983-9 .TE 198 .DB 2000 .DT 1966 .DB 1990 .DT 1966 .DB 1990 .DT 1966 .DB 1980	74 32 37 31 30 30 30 30 30 30 30 30 30 30 30 30 30
OTTO, Jim OWENS, Burgess PALMER, Jonathan PAPAS, Nick PARILLI, Babe PARKER, Andy PARKS, Nate PARRELLA, John PASTORINI, Dan PATTEN, Joel PATTERSON, Elvis PATTISON, Mark PEAR, Dave PEARS, Erik PEAT, Todd PEETE, Rodney PERRY, Gerald PERRY, Mario PERRY, Mario PERRYMAN, Raymond PETERS, Volney PETERSON, Calvin PHILLIPS, Charles	Miami Miami —P— Auburn Fresno State Kentucky Utah Stanford Nebraska Santa Clara Duke Kansas Washington Washington Colorado State Northern Illinois Southern California Southern Southern Arizona Southern California UCLA Southern California	.C 1960-7 .DB 1980-8 .G 200 .QB 1960 .QB 196 .TE 1984-88, 199 .G-T 1999-9 .DT 2002-0 .QB 198 .T 199 .DB 1990-9 .WR 198 .DT 1979-8 .G-T 200 .GG 1990, 1992-9 .QB 2000-0 .T 1993-9 .TE 198 .DB 200 .DT 197 .DB 200 .DT 197 .DB 200 .DT 197 .DB 200 .DT 197 .DB 1993-9 .DB 200 .DT 1983-9 .DB 1995-8 .DB 1975-8	74 32 37 31 36 30 30 30 30 30 30 30 30 30 30 30 30 30
OTTO, Jim OWENS, Burgess PALMER, Jonathan PAPAS, Nick PARILLI, Babe PARKER, Andy PARKS, Nate PARRELLA, John PASTORINI, Dan PATTEN, Joel PATTERSON, Elvis PATTISON, Mark PEAR, Dave PEARS, Erik PEAT, Todd PEETE, Rodney PERRY, Gerald PERRY, Mario PERRY, Mario PERRYMAN, Raymond PETERS, Volney PETERSON, Calvin PHILLIPS, Charles PHILLIPS, Irvin	Miami Miami —P— Auburn Fresno State Kentucky Utah Stanford Nebraska Santa Clara Duke Kansas Washington Washington Colorado State Northern Illinois Southern California Southern Arizona Southern California UCLA Southern California Arkansas Tech	.C 1960-7 .DB 1980-8 .G 200 .QB 1960 .GB 1960 .TE 1984-88, 199 .G-T 1999-0 .DT 2002-0 .QB 198 .T 199 .DB 1990-9 .WR 198 .DT 1979-8 .G-T 200 .G 1990, 1992-9 .QB 2000-0 .T 1993-9 .T 1983-9 .TE 198 .DB 200 .DT 196 .DB 1990 .DB 1995-8 .DB 1975-8 .DB 1975-8 .DB 1975-8 .DB 1980-8	74 32 37 31 36 30 30 30 31 31 32 33 33
OTTO, Jim. OWENS, Burgess PALMER, Jonathan PAPAS, Nick PARILLI, Babe PARKER, Andy PARKS, Nate PARRELLA, John PASTORINI, Dan PATTEN, Joel PATTERSON, Elvis PATTISON, Mark PEAR, Dave PEARS, Erik PEAT, Todd PEETE, Rodney PERRY, Gerald PERRY, Mario PERRYMAN, Raymond PETERS, Volney PETERSON, Calvin PHILLIPS, Charles PHILLIPS, Charles PHILLIPS, Irvin PHILLIPS, Jess	Miami Miami —P— Auburn Fresno State Kentucky Utah Stanford Nebraska Santa Clara Duke Kansas Washington Washington Colorado State Northern Illinois Southern California Southern Mississippi Northern Arizona Southern California UCLA Southern California UCLA Southern California Arkansas Tech Michigan State	.C	74 32 07 31 30 30 30 30 30 30 30 30 30 30 30 30 30
OTTO, Jim OWENS, Burgess PALMER, Jonathan PAPAS, Nick PARILLI, Babe PARKER, Andy PARKS, Nate PARRELLA, John PASTORINI, Dan PATTEN, Joel PATTERSON, Elvis PATTISON, Mark PEAR, Dave PEARS, Erik PEAT, Todd PEETE, Rodney PERRY, Gerald PERRY, Mario PERRYMAN, Raymond PETERS, Volney PETERSON, Calvin PHILLIPS, Charles PHILLIPS, Irvin PHILLIPS, Jess PHILYAW, Charles	Miami Miami —P— Auburn Fresno State Kentucky Utah Stanford Nebraska Santa Clara Duke Kansas Washington Washington Colorado State Northern Illinois Southern California Southern Mississippi Northern Arizona Southern California UCLA Southern California UCLA Southern California Arkansas Tech Michigan State Texas Southern	.C	74 32 761 60 60 60 60 60 60 60 60 60 60 60 60 60
OTTO, Jim OWENS, Burgess PALMER, Jonathan PAPAS, Nick PARILLI, Babe PARKER, Andy PARKS, Nate PARRELLA, John PASTORINI, Dan PATTEN, Joel PATTERSON, Elvis PATTISON, Mark PEAR, Dave PEARS, Erik PEAT, Todd PEETE, Rodney PERRY, Gerald PERRY, Mario PERRYMAN, Raymond PETERS, Volney PETERSON, Calvin PHILLIPS, Charles PHILLIPS, Irvin PHILLIPS, Jess PHILYAW, Charles	Miami Miami —P— Auburn Fresno State Kentucky Utah Stanford Nebraska Santa Clara Duke Kansas Washington Washington Colorado State Northern Illinois Southern California Southern Mississippi Northern Arizona Southern California UCLA Southern California UCLA Southern California Arkansas Tech Michigan State	.C	74 32 761 60 60 60 60 60 60 60 60 60 60 60 60 60
OTTO, Jim OWENS, Burgess PALMER, Jonathan PAPAS, Nick PARILLI, Babe PARKER, Andy PARKS, Nate PARRELLA, John PASTORINI, Dan PATTEN, Joel PATTERSON, Elvis PATTISON, Mark PEAR, Dave PEARS, Erik PEAT, Todd PEETE, Rodney PERRY, Gerald PERRY, Mario PERRY, Mario PERRYMAN, Raymond PETERS, Volney PETERSON, Calvin PHILLIPS, Charles PHILLIPS, Jess PHILLIPS, Jess PHILLIPS, Jess PHILLIPM, Charles PICKEL, Bill	Miami Miami —P— Auburn Fresno State Kentucky Utah Stanford Nebraska Santa Clara Duke Kansas Washington Colorado State Northern Illinois Southern California Southern Mississippi Northern Arizona Southern California UCLA Southern California Arkansas Tech Michigan State Texas Southern Rutgers	.C 1960-7 .DB 1980-8 .G 200 .QB 1960 .QB 1960 .TE 1984-88, 199 .G-T 1989-9 .DT 2002-0 .QB 198 .T 199 .DB 1990-9 .WR 198 .DT 1979-8 .G-T 200 .GG 1990, 1992-9 .QB 2000-0 .T 1993-9 .TE 1983-9 .DE 1988 .DB 1988 .DB 1990 .DT 1975-8 .DB 1988 .DB 1975-8 .DB 1988 .DB 1975-8 .DB 1988 .DB 1988 .DB 1975-8 .DB 1988 .DB 1976-7 .DE 1976-7 .DT-DE 1983-9	74 32 37 36 36 36 36 36 36 36 37 37 37 37 37 37 37 37 37 37 37 37 37
OTTO, Jim OWENS, Burgess PALMER, Jonathan PAPAS, Nick PARILLI, Babe PARKER, Andy PARKS, Nate PARRELLA, John PASTORINI, Dan PATTEN, Joel PATTERSON, Elvis PATTISON, Mark PEAR, Dave PEARS, Erik PEAT, Todd PEETE, Rodney PERRY, Gerald PERRY, Garald PERRY, Mario PERRYMAN, Raymond PETERS, Volney PETERSON, Calvin PHILLIPS, Charles PHILLIPS, Irvin PHILLIPS, Jess PHILLYAW, Charles PHILYAW, Charles PICKEL, Bill PICKENS, Bruce	Miami Miami —P— Auburn Fresno State Kentucky Utah Stanford Nebraska Santa Clara Duke Kansas Washington Washington Colorado State Northern Illinois Southern California Southern Arizona Southern California UCLA Southern California Arkansas Tech Michigan State Texas Southern Rutgers Nebraska	.C 1960-7 .DB 1980-8 .G 200 .QB 1960 .QB 1960 .DB 1960 .TE 1984-88, 199 .G-T 1999-0 .DT 2002-0 .QB 1981 .T 199 .DB 1990-9 .WR 198 .DT 1979-8 .G-T 200 .G 1990, 1992-9 .QB 2000-0 .T 1993-9 .TE 1983-9 .DB 1997-8 .DB 1997-8 .DB 1997-8 .DB 1997-8 .DB 1997-8 .DB 1975-8 .DB 1975-8 .DB 1976-8	74 32 731 60 60 60 60 60 60 60 60 60 60 60 60 60
OTTO, Jim. OWENS, Burgess PALMER, Jonathan PAPAS, Nick PARILLI, Babe PARKER, Andy PARKS, Nate PARRELLA, John PASTORINI, Dan PATTEN, Joel PATTERSON, Elvis PATTISON, Mark PEAR, Dave PEARS, Erik PEAT, Todd PEETE, Rodney PERRY, Gerald PERRY, Mario PHILLIPS, Charles PHILLIPS, Irvin PHILLIPS, Irvin PHILLIPS, Jess PHILYAW, Charles PICKEL, Bill PICKENS, Bruce PIERSON, Shurron	Miami Miami —P— Auburn Fresno State Kentucky Utah Stanford Nebraska Santa Clara Duke Kansas Washington Washington Colorado State Northern Illinois Southern California Southern Mississippi Northern Arizona Southern California UCLA Southern California UCLA Southern California Arkansas Tech Michigan State Texas Southern Rutgers Nebraska South Florida.	.C 1960-7 .DB 1980-8 .G 200 .QB 1960 .QB 1960 .TE 1984-88, 199 .G-T 1999-0 .DT 2002-0 .QB 198 .T 199 .DB 1990-9 .WR 198 .DT 1979-8 .G-T 200 .G 1990, 1992-9 .QB 2000-0 .T 1993-9 .T 1993-9 .DB 1990 .DB 1975-8 .DB 1980 .DB 1976-7 .DT-DE 1983-9 .DB 1980 .DB 1990	74 32 75 160 160 160 160 160 160 160 160 160 160
OTTO, Jim OWENS, Burgess PALMER, Jonathan PAPAS, Nick PARILLI, Babe PARKER, Andy PARKS, Nate PARRELLA, John PASTORINI, Dan PATTEN, Joel PATTERSON, Elvis PATTISON, Mark PEAR, Dave PEARS, Erik PEAT, Todd PEETE, Rodney PERRY, Gerald PERRY, Mario PERRY, Mario PERRYMAN, Raymond PETERS, Volney PETERSON, Calvin PHILLIPS, Ivin PHILLIPS, Ivin PHILLIPS, Jess PHILLIPS, Jess PHILLIPS, Jess PICKEL, Bill PICKENS, Bruce PIERSON, Shurron PITTS, Frank	Miami Miami —P— Auburn Fresno State Kentucky Utah Stanford Nebraska Santa Clara Duke Kansas Washington Colorado State Northern Illinois Southern California Southern Mississippi Northern Arizona Southern California UCLA Southern California Arkansas Tech Michigan State Texas Southern Rutgers Nebraska South Florida South Florida Southern Southern Southern Southern Mississippi Northern Arizona Southern Southern Southern Southern Southern Rutgers Nebraska South Florida Southern	.C 1960-7 .DB 1980-8 .G 200 .QB 1960 .QB 196 .QB 196 .TE 1984-88, 199 .G-T 1999-0 .DT 2002-0 .QB 198 .T 199 .DB 1990-9 .WR 198 .DT 1979-8 .G-T 200 .G 1990, 1992-9 .CG 1990, 1992-9 .CG 1990, 1992-9 .CB 2000-0 .T 1978 .DB 2000 .DT 1978 .DB 1980 .DB 1990 .DB 1980 .DB 1990 .DB 1980 .DB 1990	74 32 761 761 761 761 761 761 761 761 761 761
OTTO, Jim OWENS, Burgess PALMER, Jonathan PAPAS, Nick PARILLI, Babe PARKER, Andy PARKS, Nate PARRELLA, John PASTORINI, Dan PATTEN, Joel PATTERSON, Elvis PATTISON, Mark PEAR, Dave PEARS, Erik PEAT, Todd PEETE, Rodney PERRY, Gerald PERRY, Mario PERRY, Mario PERRYMAN, Raymond PETERS, Volney PETERSON, Calvin PHILLIPS, Ivin PHILLIPS, Ivin PHILLIPS, Jess PHILLIPS, Jess PHILLIPS, Jess PICKEL, Bill PICKENS, Bruce PIERSON, Shurron PITTS, Frank PLUNKETT, Jim	Miami Miami —P— Auburn Fresno State Kentucky Utah Stanford Nebraska Santa Clara Duke Kansas Washington Colorado State Northern Illinois Southern California Southern Mississippi Northern Arizona Southern California UCLA Southern California Arkansas Tech Michigan State Texas Southern Rutgers Nebraska South Florida Southern Stanford	.C 1960-7 .DB 1980-8 .G 200 .QB 1960 .QB 1960 .QB 1960 .TE 1984-88, 199 .G-T 1999-9 .DT 2002-0 .QB 1980 .T 199 .DB 1990-9 .WR 198 .DT 1979-8 .G-T 200 .G 1990, 1992-9 .QB 2000-0 .T 1979-8 .DE 1983-9 .DE 1988 .DB 1988 .DB 1988 .DB 1975-8 .DB 1988 .DB 1975-8 .DB 1988 .DB 1988 .DB 1975-8 .DB 1988 .DB 1976-7 .DT-DE 1983-9 .DB 1990 .DB 1990 .DB 1990 .DB 1990 .DB 1990 .DB 1976-7 .DT-DE 1983-9 .DB 1990	74 32 751 761 761 761 761 761 761 761 761 761 76
OTTO, Jim OWENS, Burgess PALMER, Jonathan PAPAS, Nick PARILLI, Babe PARKER, Andy PARKS, Nate PARRELLA, John PASTORINI, Dan PATTEN, Joel PATTERSON, Elvis PATTISON, Mark PEAR, Dave PEARS, Erik PEAT, Todd PEETE, Rodney PERRY, Gerald PERRY, Mario PERRY, Mario PERRYMAN, Raymond PETERS, Volney PETERSON, Calvin PHILLIPS, Ivin PHILLIPS, Ivin PHILLIPS, Jess PHILLIPS, Jess PHILLIPS, Jess PICKEL, Bill PICKENS, Bruce PIERSON, Shurron PITTS, Frank PLUNKETT, Jim	Miami Miami —P— Auburn Fresno State Kentucky Utah Stanford Nebraska Santa Clara Duke Kansas Washington Colorado State Northern Illinois Southern California Southern Mississippi Northern Arizona Southern California UCLA Southern California Arkansas Tech Michigan State Texas Southern Rutgers Nebraska South Florida South Florida Southern Southern Southern Southern Mississippi Northern Arizona Southern Southern Southern Southern Southern Rutgers Nebraska South Florida Southern	.C 1960-7 .DB 1980-8 .G 200 .QB 1960 .QB 1960 .QB 1960 .TE 1984-88, 199 .G-T 1999-9 .DT 2002-0 .QB 1980 .T 199 .DB 1990-9 .WR 198 .DT 1979-8 .G-T 200 .G 1990, 1992-9 .QB 2000-0 .T 1979-8 .DE 1983-9 .DE 1988 .DB 1988 .DB 1988 .DB 1975-8 .DB 1988 .DB 1975-8 .DB 1988 .DB 1988 .DB 1975-8 .DB 1988 .DB 1976-7 .DT-DE 1983-9 .DB 1990 .DB 1990 .DB 1990 .DB 1990 .DB 1990 .DB 1976-7 .DT-DE 1983-9 .DB 1990	74 32 751 761 761 761 761 761 761 761 761 761 76
OTTO, Jim OWENS, Burgess PALMER, Jonathan PAPAS, Nick PARILLI, Babe PARKER, Andy PARKS, Nate PARRELLA, John PASTORINI, Dan PATTEN, Joel PATTERSON, Elvis PATTISON, Mark PEAR, Dave PEARS, Erik PEAT, Todd PEETE, Rodney PERRY, Gerald PERRY, Mario PERRYMAN, Raymond PETERS, Volney PETERSON, Calvin PHILLIPS, Charles PHILLIPS, Irvin PHILLIPS, Irvin PHILLIPS, Isss PHILYAW, Charles PICKEL, Bill PICKENS, Bruce PIERSON, Shurron PITTS, Frank PLUNKETT, Jim POOLE, Tyrone	Miami Miami —P— Auburn Fresno State Kentucky Utah Stanford Nebraska Santa Clara Duke Kansas Washington Colorado State Northern Illinois Southern California Southern Mississippi Northern Arizona Southern California UCLA Southern California Arkansas Tech Michigan State Texas Southern Rutgers Nebraska South Florida Southern Stanford	.C 1960-7 .DB 1980-8 .G 200 .QB 1960 .QB 1960 .DB 1960 .DB 1960 .TE 1984-88, 199 .G-T 1999-0 .DT 2002-0 .QB 1988 .T 199 .DB 1990-9 .WR 198 .DT 1979-8 .G-T 200 .G 1990, 1992-9 .QB 2000-0 .T 1993-9 .TE 1983-9 .DB 1990 .DT 1968 .DB 1975-8 .DB 1976-8 .DB 1978-8 .DB 1990 .DB 1997 .DB 1998	74 32 751 761 761 761 761 761 761 761 761 761 76

PORTER, Kerry	. West Virginia	.RB
POWERS, Warren	Nebraska Boston University UCLA Washington State	.DB
PRUITT, Greg	. Knox College Oklahoma Michigan State Miami (Ohio)	.RB
QUEEN, Jeff	 . Morgan State	.RB-TE
545.44	_R_	00
	. Southern California	
	. Washington	
	. Nebraska	
	. Michigan	
	. Arizona State	
	. Washington	
	. Clemson	
	. Boston College	
	Pittsburgh	
	Louisiana State	
	. Midwestern State	
	. Alcorn A&M	
	. Tennessee State	
	. Mississippi Valley State	
	. Auburn	
	. New Mexico	
RIDDICK Louis	. Pittsburgh	DB 1998
	. California	
RIDLEHUBER, Preston	. Georgia	.RB
	. Ohio State	
	. Houston	
	. Michigan State	
	Oregon State	
	. Western Carolina	
	. North Carolina	
	. Texas Christian	
	. Cornell	
	. Illinois	
	Northeast Louisiana	
	Louisiana Tech	
	Louisiana State	
	. Southern Methodist	
RODRIGUEZ, Mike	. Alabama	.DT1987
ROEDEL, Herb	. Marquette	.G
ROMANOWSKI BIII	Penn State	.C
ROSENSTEIL Bob	Eastern Illinois	TF 1997
	. Nebraska	
	. Houston	
	. Penn State	
	. Southern California	
	Southwest Texas State	
	. Southern California	
RUSSELL, Gary	LSU	QB 2007-09
	—S—	
SARAL Ron	. Purdue	T 1060 61
	. Tennessee Chattanooga	
5. 1.150, Totaon	oooo onalanooga	.2

	. Kent State		
	. Miami (Fla.)		
	. Hawaii		
	. San Diego State		
	. San Diego State		
	. UCLA		
	. Memphis State		
	. Purdue		
	. Kentucky State		
	. Buffalo		
	. Western State (Col.)		
	. Notre Dame		
	. Georgia		
	. New Mexico State		
	. Wisconsin		
	. Kentucky		
SHAW, Terrance	. Stephen F. Austin	.DB	2002-03
	. Northern Iowa		
	. Maryland State		
	. Southern California		
	. Oklahoma		
	. Stephen F. Austin		
	. Villanova		
	. Mississippi		
	. San Francisco State		
	. Utah		
SISTRUNK, Otis	. None	.DE-DT	1972-79
SKREPENAK, Greg	. Michigan	.T	1992-95
	. Alcorn State		
	. North Carolina College		
	. Southern California		
	. Arizona		
	. Michigan State		
	. Utah		
	. UCLA		
	. Compton J.C		
	. Michigan		
	. Elon		
	. Alabama		
	. UCLA		
	. Wisconsin		
	. Penn State		
	. Oklahoma		
	. Michigan		
	. George Washington		
	. Kansas		
	. Colorado		
	. Illinois		
	. Alabama		
	. Northern Colorado		
	. Miami		
	. Boston College		
	. Wisconsin		
	. Tulsa		
STEWART, Joe	. Missouri	.WR	1978-79
STEWART, Tony	Penn State	.TE	2007-09
	. Georgia		
	. Eastern Michigan		
	. Oregon		
	. Wake Forest		
STONE, Ron	. Boston College	.G	2004-05
STRACHAN, Steve	. Boston College	.KB	1985-89
	. Pacific		
	. Pittsburgh		
	. Kansas		
	. Southern California		
	. California		
	. Georgia Tech		
	. Michigan		
SYLVESTER, Steve	. Notre Dame	.U-G-I	1975-83

	-1-	
TALLEY. Stan	. Texas Christian	.K 1987
		.DB 1971-79
	. UCLA	
	. Northeastern	
		.RB1982
		.DT
		.WR2007
TEAL, Willie	. Louisiana State	.DB1987
		.RB1960
		.DB2004
THOMAS, Robert	. UCLA	.LB
THOMAS, Skip	. Southern California	.DB 1972-77
THOMAS. William	. Texas A&M	.LB
		.DT 1969-76
		.DB
		.RB1965-70
TONGUE, Reggie	. Oregon State	.S 2005
		.DE1977-79
		.DB1984-88
		.DE-LB 1983-93, 1997
		.DB 1993-97
		.DT1962
TREU, Adam	. Nebraska	.C-G-T1997-06
		.DT1960
		.WR1996-97
		.QB 2001-06, 2008
		.LB2004
		.C
TUDNED E	. WISCOTISTI	.0 1909-90
TURNER, ERC	. UCLA	.DB1997-99
TYSON, Richard		.G 1966
	_U _	
LIPSHAW Gene	. Texas A&I	G 1967-81
		.DE
or or have, riegair	. Odilioitila	.DL2000-02
LIDENIDA Horman	Pacific	\MD 1062
URENDA, Herman		.WR1963
URENDA, Herman	. Pacific	.WR1963
	v	.WR
VALDEZ, Vernon	-V San Diego University	.DB1962
VALDEZ, Vernon	. San Diego University	.DB
VALDEZ, Vernon	San Diego University Washington Colgate	.DB
VALDEZ, Vernon	San Diego University Washington Colgate East Carolina	.DB
VALDEZ, Vernon	San Diego University Washington Colgate East Carolina Michigan State	.DB .1962 .G .1982 .RB .1974-81 .LB .1988 .LB .1984-85
VALDEZ, Vernon VAN DIVIER, Randy van EEGHEN, Mark VANN, Norwood VAN PELT, Brad VAUGHAN, Ruben	San Diego University Washington Colgate East Carolina Michigan State Colorado	.DB
VALDEZ, Vernon	San Diego University Washington Colgate East Carolina Michigan State Colorado Southern California	.DB
VALDEZ, Vernon VAN DIVIER, Randy van EEGHEN, Mark VANN, Norwood VAN PELT, Brad VAUGHAN, Ruben VELLA, John VILLAPIANO, Phil	San Diego University Washington Colgate East Carolina Michigan State Colorado Southern California Bowling Green	.DB .1962 .G .1982 .RB .1974-81 .LB .1988 .LB .1984-85 .DT-DE .1982 .G-T .1972-79 .LB .1971-79
VALDEZ, Vernon VAN DIVIER, Randy van EEGHEN, Mark VANN, Norwood VAN PELT, Brad VAUGHAN, Ruben VELLA, John VILLAPIANO, Phil	San Diego University Washington Colgate East Carolina Michigan State Colorado Southern California Bowling Green Los Angeles State	.DB .1962 .G .1982 .RB .1974-81 .LB .1988 .LB .1984-85 .DT-DE .1982 .G-T .1972-79 .LB .1971-79
VALDEZ, Vernon VAN DIVIER, Randy van EEGHEN, Mark VANN, Norwood VAN PELT, Brad VAUGHAN, Ruben VELLA, John VILLAPIANO, Phil	San Diego University Washington Colgate East Carolina Michigan State Colorado Southern California Bowling Green	.DB .1962 .G .1982 .RB .1974-81 .LB .1988 .LB .1984-85 .DT-DE .1982 .G-T .1972-79 .LB .1971-79
VALDEZ, Vernon VAN DIVIER, Randy van EEGHEN, Mark VANN, Norwood VAN PELT, Brad VAUGHAN, Ruben VELLA, John VILLAPIANO, Phil VOIGHT, Bob	San Diego University Washington Colgate East Carolina Michigan State Colorado Southern California Bowling Green Los Angeles State —W—	.DB
VALDEZ, Vernon VAN DIVIER, Randy van EEGHEN, Mark VANN, Norwood VAN PELT, Brad VAUGHAN, Ruben VELLA, John VILLAPIANO, Phil VOIGHT, Bob WADDELL, Michael	San Diego University Washington Colgate East Carolina Michigan State Colorado Southern California Bowling Green Los Angeles State —W— North Carolina.	.DB
VALDEZ, Vernon VAN DIVIER, Randy van EEGHEN, Mark VANN, Norwood VAN PELT, Brad VAUGHAN, Ruben VELLA, John VILLAPIANO, Phil VOIGHT, Bob WADDELL, Michael WADE, John	San Diego University Washington Colgate East Carolina Michigan State Colorado Southern California Bowling Green Los Angeles State ——— North Carolina Marshall	.DB
VALDEZ, Vernon VAN DIVIER, Randy van EEGHEN, Mark VANN, Norwood VAN PELT, Brad VAUGHAN, Ruben VELLA, John VILLAPIANO, Phil VOIGHT, Bob WADDELL, Michael WADE, John WAKEFIELD, Fred	San Diego University Washington Colgate East Carolina Michigan State Colorado Southern California Bowling Green Los Angeles State ———— North Carolina Marshall Illinois	.DB
VALDEZ, Vernon VAN DIVIER, Randy van EEGHEN, Mark VANN, Norwood VAN PELT, Brad VAUGHAN, Ruben VELLA, John VILLAPIANO, Phil VOIGHT, Bob WADDELL, Michael WADE, John WAKEFIELD, Fred WALKER, Denard	San Diego University Washington Colgate East Carolina Michigan State Colorado Southern California Bowling Green Los Angeles State W North Carolina Marshall Illinois LSU	.DB
VALDEZ, Vernon VAN DIVIER, Randy van EEGHEN, Mark VANN, Norwood VAN PELT, Brad VAUGHAN, Ruben VELLA, John VILLAPIANO, Phil VOIGHT, Bob WADDELL, Michael WADE, John WAKEFIELD, Fred WALKER, Denard WALKER, Denrick	San Diego University Washington Colgate East Carolina Michigan State Colorado Southern California Bowling Green Los Angeles State —W— North Carolina Marshall Illinois LSU Michigan	.DB
VALDEZ, Vernon VAN DIVIER, Randy van EEGHEN, Mark VANN, Norwood VAN PELT, Brad VAUGHAN, Ruben VELLA, John VILLAPIANO, Phil VOIGHT, Bob WADDELL, Michael WADE, John WAKEFIELD, Fred WALKER, Denrick WALKER, Derrick WALKER, Fulton	San Diego University Washington Colgate East Carolina Michigan State Colorado Southern California Bowling Green Los Angeles State ———— North Carolina Marshall Illinois LSU Michigan West Virginia	.DB
VALDEZ, Vernon VAN DIVIER, Randy van EEGHEN, Mark VANN, Norwood VAN PELT, Brad VAUGHAN, Ruben VELLA, John VILLAPIANO, Phil VOIGHT, Bob WADDELL, Michael WADE, John WAKEFIELD, Fred WALKER, Denard WALKER, Derrick WALKER, Fulton WALKER, Javon	San Diego University Washington Colgate East Carolina Michigan State Colorado Southern California Bowling Green Los Angeles State ——— North Carolina Marshall Illinois LSU Michigan West Virginia Florida State	.DB
VALDEZ, Vernon VAN DIVIER, Randy van EEGHEN, Mark VANN, Norwood VAN PELT, Brad VAUGHAN, Ruben VELLA, John VILLAPIANO, Phil VOIGHT, Bob WADDELL, Michael WADE, John WAKEFIELD, Fred WALKER, Denrick WALKER, Denrick WALKER, Fulton WALKER, Javon WALKER, Javon	San Diego University Washington Colgate East Carolina Michigan State Colorado Southern California Bowling Green Los Angeles State W North Carolina Marshall Illinois LSU Michigan West Virginia Florida State California	DB 1962 G 1982 RB 1974-81 LB 1988 LB 1984-85 DT-DE 1982 G-T 1972-79 DE 1961 DB 2008 C 2008 C 2008 DB 2004-05 TE 1999 DB 1985-86 WR 2008-09 T-G 2009
VALDEZ, Vernon VAN DIVIER, Randy van EEGHEN, Mark VANN, Norwood VAN PELT, Brad VAUGHAN, Ruben VELLA, John VILLAPIANO, Phil VOIGHT, Bob WADDELL, Michael WADE, John WAKEFIELD, Fred WALKER, Denard WALKER, Denard WALKER, Javon WALKER, Langston WALKER, Langston WALKER, Marquis	San Diego University Washington Colgate East Carolina Michigan State Colorado Southern California Bowling Green Los Angeles State ——— North Carolina Marshall Illinois LSU Michigan West Virginia Florida State California Southern Missouri	.DB
VALDEZ, Vernon VAN DIVIER, Randy van EEGHEN, Mark VANN, Norwood VAN PELT, Brad VAUGHAN, Ruben VELLA, John VILLAPIANO, Phil VOIGHT, Bob WADDELL, Michael WADE, John WAKEFIELD, Fred WALKER, Denard WALKER, Denard WALKER, Javon WALKER, Langston WALKER, Langston WALKER, Marquis	San Diego University Washington Colgate East Carolina Michigan State Colorado Southern California Bowling Green Los Angeles State ——— North Carolina Marshall Illinois LSU Michigan West Virginia Florida State California Southern Missouri	.DB
VALDEZ, Vernon VAN DIVIER, Randy van EEGHEN, Mark VANN, Norwood VAN PELT, Brad VAUGHAN, Ruben VELLA, John VILLAPIANO, Phil VOIGHT, Bob WADDELL, Michael WADE, John WAKEFIELD, Fred WALKER, Denard WALKER, Denard WALKER, Jerrick WALKER, Javon WALKER, Langston WALKER, Marquis WALLACE, Aaron	San Diego University Washington Colgate East Carolina Michigan State Colorado Southern California Bowling Green Los Angeles State ———— North Carolina Marshall Illinois LSU Michigan West Virginia Florida State California Southern Missouri Texas A&M	DB 1962 G 1982 RB 1974-81 LB 1988 LB 1984-85 DT-DE 1982 G-T 1972-79 DE 1961 DB 2008 C 2008 C 2008 DB 2004-05 TE 1999 DB 1985-86 WR 2008-09 T-G 2009
VALDEZ, Vernon VAN DIVIER, Randy van EEGHEN, Mark VANN, Norwood VAN PELT, Brad VAUGHAN, Ruben VELLA, John VILLAPIANO, Phil VOIGHT, Bob WADDELL, Michael WADE, John WAKEFIELD, Fred WALKER, Denrick WALKER, Denrick WALKER, Javon WALKER, Javon WALKER, Langston WALKER, Marquis WALLACE, Aaron WALTER, Andrew	San Diego University Washington Colgate East Carolina Michigan State Colorado Southern California Bowling Green Los Angeles State ———— North Carolina Marshall Illinois LSU Michigan West Virginia Florida State California Southern Missouri Texas A&M Arizona State	.DB
VALDEZ, Vernon VAN DIVIER, Randy van EEGHEN, Mark VANN, Norwood VAN PELT, Brad VAUGHAN, Ruben VELLA, John VILLAPIANO, Phil VOIGHT, Bob WADDELL, Michael WADE, John WAKEFIELD, Fred WALKER, Denard WALKER, Denard WALKER, Eulton WALKER, Javon WALKER, Javon WALKER, Langston WALKER, Marquis WALLACE, Aaron WALTER, Andrew WAND, Seth	San Diego University Washington Colgate East Carolina Michigan State Colorado Southern California Bowling Green Los Angeles State W North Carolina Marshall Illinois LSU Michigan West Virginia Florida State California Southern Missouri Texas A&M Arizona State N.W. Missouri State	DB 1962 G 1982 RB 1974-81 LB 1988 LB 1984-85 DT-DE 1982 G-T 1972-79 DE 1961 DB 2008 C 2008 C 2008 DB 2004-05 TE 1999 DB 1985-86 WR 2008-09 T-G 2002-06, 2009 DB 1998-99 LB-DE 1990-98 T 2005-08 T 2007-08
VALDEZ, Vernon VAN DIVIER, Randy van EEGHEN, Mark VANN, Norwood VAN PELT, Brad VAUGHAN, Ruben VELLA, John VILLAPIANO, Phil VOIGHT, Bob WADDELL, Michael WADE, John WAKEFIELD, Fred WALKER, Denard WALKER, Denrick WALKER, Fulton WALKER, Javon WALKER, Javon WALKER, Marquis WALLACE, Aaron WALTER, Andrew WAND, Seth WARD, B.J	San Diego University Washington Colgate East Carolina Michigan State Colorado Southern California Bowling Green Los Angeles State ————— North Carolina Marshall Illinois LSU Michigan West Virginia Florida State California Southern Missouri Texas A&M Arizona State N.W. Missouri State Florida State Florida State	.DB
VALDEZ, Vernon VAN DIVIER, Randy van EEGHEN, Mark VANN, Norwood VAN PELT, Brad VAUGHAN, Ruben VELLA, John VILLAPIANO, Phil VOIGHT, Bob WADDELL, Michael WADE, John WAKEFIELD, Fred WALKER, Denard WALKER, Denard WALKER, Fulton WALKER, Javon WALKER, Langston WALKER, Marquis WALLACE, Aaron WALTER, Andrew WAND, Seth WAND, Seth WARD, B.J WARE, Jandy	San Diego University Washington Colgate East Carolina Michigan State Colorado Southern California Bowling Green Los Angeles State ———— North Carolina Marshall Illinois LSU Michigan West Virginia Florida State California Southern Missouri Texas A&M Arizona State N.W. Missouri State Florida State Southern California	.DB
VALDEZ, Vernon VAN DIVIER, Randy van EEGHEN, Mark VANN, Norwood VAN PELT, Brad VAUGHAN, Ruben VELLA, John VILLAPIANO, Phil VOIGHT, Bob WADDELL, Michael WADE, John WAKEFIELD, Fred WALKER, Denrick WALKER, Denrick WALKER, Javon WALKER, Javon WALKER, Langston WALKER, Marquis WALKER, Marquis WALLACE, Aaron WALTER, Andrew WAND, Seth WARD, B.J WARE, Tim WARREN, Gerard	San Diego University Washington Colgate East Carolina Michigan State Colorado Southern California Bowling Green Los Angeles State ———————————————————————————————————	.DB
VALDEZ, Vernon VAN DIVIER, Randy van EEGHEN, Mark VANN, Norwood VAN PELT, Brad VAUGHAN, Ruben VELLA, John VILLAPIANO, Phil VOIGHT, Bob WADDELL, Michael WADE, John WAKEFIELD, Fred WALKER, Denard WALKER, Denard WALKER, Javon WALKER, Javon WALKER, Javon WALKER, Marquis WALKER, Marquis WALLACE, Aaron WALTER, Andrew WAND, Seth WARD, B.J WARE, Tim WARREN, Gerard WARREN, Gerard WARREN, Jimmy	San Diego University Washington Colgate East Carolina Michigan State Colorado Southern California Bowling Green Los Angeles State ——————————————————————————————————	.DB
VALDEZ, Vernon VAN DIVIER, Randy van EEGHEN, Mark VANN, Norwood VAN PELT, Brad VAUGHAN, Ruben VELLA, John VILLAPIANO, Phil VOIGHT, Bob WADDELL, Michael WADE, John WAKEFIELD, Fred WALKER, Denard WALKER, Denard WALKER, Javon WALKER, Javon WALKER, Langston WALKER, Marquis WALLACE, Aaron WALTER, Andrew WAND, Seth WARD, B.J WARE, Tim WARREN, Gerard WARZEKA, Ron	San Diego University Washington Colgate East Carolina. Michigan State Colorado Southern California Bowling Green Los Angeles State ——————————————————————————————————	.DB
VALDEZ, Vernon VAN DIVIER, Randy van EEGHEN, Mark VANN, Norwood VAN PELT, Brad VAUGHAN, Ruben VELLA, John VILLAPIANO, Phil VOIGHT, Bob WADDELL, Michael WADE, John WAKEFIELD, Fred WALKER, Denard WALKER, Derrick WALKER, Fulton WALKER, Langston WALKER, Langston WALKER, Marquis WALLACE, Aaron WALTER, Andrew WAND, Seth WARD, B.J WARE, Tim WARREN, Gerard WARREN, Jimmy WARZEKA, Ron WASHINGTON, Fabian	San Diego University Washington Colgate East Carolina Michigan State Colorado Southern California Bowling Green Los Angeles State —W— North Carolina Marshall Illinois LSU Michigan West Virginia Florida State California Southern Missouri Texas A&M Arizona State N.W. Missouri State Southern California Florida State Southern Missouri State Southern California Florida State Southern California Florida State Southern California Florida State M.W. Missouri State Southern California Florida Illinois Montana State Nebraska	.DB
VALDEZ, Vernon VAN DIVIER, Randy van EEGHEN, Mark VANN, Norwood VAN PELT, Brad VAUGHAN, Ruben VELLA, John VILLAPIANO, Phil VOIGHT, Bob WADDELL, Michael WADE, John WAKEFIELD, Fred WALKER, Denard WALKER, Denard WALKER, Javon WALKER, Javon WALKER, Javon WALKER, Marquis WALKER, Marquis WALLACE, Aaron WALTER, Andrew WAND, Seth WARD, B.J WARE, Tim WARREN, Jimmy WARZEKA, Ron WASHINGTON, Fabian WASHINGTON, Fabian	San Diego University Washington Colgate East Carolina Michigan State Colorado Southern California Bowling Green Los Angeles State ———————————————————————————————————	.DB
VALDEZ, Vernon VAN DIVIER, Randy van EEGHEN, Mark VANN, Norwood VAN PELT, Brad VAUGHAN, Ruben VELLA, John VILLAPIANO, Phil VOIGHT, Bob WADDELL, Michael WADE, John WAKEFIELD, Fred WALKER, Denrick WALKER, Denrick WALKER, Javon WALKER, Javon WALKER, Javon WALKER, Marquis WALKER, Marquis WALLACE, Aaron WALTER, Andrew WAND, Seth WARD, B.J WARE, Tim WARREN, Gerard WARREN, Jimmy WARZEKA, Ron WASHINGTON, Fabian WASHINGTON, Fonnie	San Diego University Washington Colgate East Carolina Michigan State Colorado Southern California Bowling Green Los Angeles State ——————————————————————————————————	.DB
VALDEZ, Vernon VAN DIVIER, Randy van EEGHEN, Mark VANN, Norwood VAN PELT, Brad VAUGHAN, Ruben VELLA, John VILLAPIANO, Phil VOIGHT, Bob WADDELL, Michael WADE, John WAKEFIELD, Fred WALKER, Denard WALKER, Denard WALKER, Javon WALKER, Javon WALKER, Hangston WALKER, Marquis WALLACE, Aaron WALTER, Andrew WAND, Seth WARD, B.J WARE, Tim WARREN, Gerard WARREN, Jimmy WARZEKA, Ron WASHINGTON, Fabian WASHINGTON, Teol WASHINGTON, Teol	San Diego University Washington Colgate East Carolina. Michigan State Colorado Southern California Bowling Green Los Angeles State ——————————————————————————————————	.DB
VALDEZ, Vernon VAN DIVIER, Randy van EEGHEN, Mark VANN, Norwood VAN PELT, Brad VAUGHAN, Ruben VELLA, John VILLAPIANO, Phil VOIGHT, Bob WADDELL, Michael WADE, John WAKEFIELD, Fred WALKER, Denard WALKER, Denard WALKER, Javon WALKER, Javon WALKER, Hangston WALKER, Marquis WALLACE, Aaron WALTER, Andrew WAND, Seth WARD, B.J WARE, Tim WARREN, Gerard WARREN, Jimmy WARZEKA, Ron WASHINGTON, Fabian WASHINGTON, Teol WASHINGTON, Teol	San Diego University Washington Colgate East Carolina. Michigan State Colorado Southern California Bowling Green Los Angeles State ——————————————————————————————————	.DB

WATTS, Ted	. Boston College		
WAYMER, Dave	. Texas Tech	DB	
WAYMER, Dave			1981-84
	. Notre Dame	.DB	1992
WEATHERS Carl	. San Diego State	IR	1970-71
WEAVER Con	. Fresno State	ID	1070 71
	. Texas Southern		
	. Colorado		
WHEATLEY, Tyrone	. Michigan	.RB	1999-03
WHEELER, Dwight	. Tennessee State	.C-T	. 1984. 1987-88
	. Washington		
	. Texas Southern		
	. Florida A&M		
	. Clemson		
	. Kansas		
WHITTED. Alvis	. North Carolina State	.WR	2002-06
WHITTINGTON Arthur	. Southern Methodist	RB	1978-81
	. Tennessee		
WILKERSON, Brack	. Notre Dame	. u-i	. 1307-34, 1330
	. Illinois		
WILLIAMS, Demise	. Oklahoma State	.DB	1987
WILLIAMS. Dokie	. UCLA	.WR	1983-87
	. Louisiana State		
	San Diego State		
WILLIAMS, Helly	. San Diego State	.DD	
WILLIAMS, Howie	. Howard	.DB	1964-69
	. Nebraska		
WILLIAMS, Jermaine	. Houston	.RB	1998-99
WILLIAMS, K.D	. Henderson State	.LB	1999
	. Washington State		
WILLIAMS Mike	Southern California	\MD	2007
	. New Hampshire		
	. Langston		
WILLIAMS, Rodney	. Arizona	.WR	1998-99
WILLIAMS Roland	. Syracuse	TF	2001-02 2004
WILLIAMS Sam	Fresno State	IB	2003-09
WILLIAMO, Odini	Grambling	. LD	1000
	. Northwestern		
WILLIAMSON, J.R	. Louisiana Tech	.LB	1964-67
WILLIS, Chester	. Auburn	.RB	1981-84
WILLIS Mitch	. Southern Methodist	DT	1985-88
	. Tennessee		
	. Brigham Young		
	. Virginia		
	. California		
WILSON, Nemiah	. Grambling	.DB	1968-74
WILSON Otis	. Louisville	I B	1989
	. East Texas State		
	. Southern California		
	. California-Davis		
WISNIEWSKI, Steve	. Penn State	.G	1989-01
WOLFF. Scott	. Mt. Union	.QB	1987
	. Brigham Young		
	. Auburn		
	. Syracuse		
	. Auburn		
WOODSON, Charles	. Michigan	.DB	1998-05
WOODSON Rod	. Purdue	DB	2002-03
	. Auburn		
	. Northern Iowa		
WYATI, Alvin	. Bethune-Cookman	.DR	1970
	_Y _		
VOLICO Frank	-	-	1000.05
TOUSO, Frank	. Minnesota	. 1	1963-65
	_z _		
ZECHED Dich	-	т	1005
	. Utah State		
	. West Virginia		
ZOGG, John	. Boise State	.G	1987

RAIDERS ALL-TIME DRAFTS

(First selections)

Jim Andreotti, C, Northwestern Maxie Baughan, C, Georgia Tech George Blanch, HB, Texas Cloyd Boyette, T-G, Texas Willie Boykin, T. Michigan Carmen Cavalli, E, Richmond Jim Chastain, T-G, Michigan State Fran Curci, QB, Miami Carroll Dale, E, Virginia Tech Purcell Daniels, FB, Pepperdine Don Deskin, T, Michigan Leon Dumbrowski, T-G. Delaware Ken Fitch, T. Kansas Dale Hackbart, QB, Wisconsin Abner Haynes, HB, No. Texas St. Vin Hogan, HB, Boston College Bob Jarus, HB, Purdue Earl Kohlhaas, G, Penn State Bobby Lackey, QB, Texas Neil MacLean, FB, Wake Forest Larry Muff, E, Benedictine Don Norton, E, Iowa Jim O'Brien, T, Boston College Jim Otto, C, Miami Chuck Pollard, E, Rice Billy Roland, G. Georgia Ray Smith, FB, UCLA Wade Smith, HB, North Carolina

Jerry Stalcup, G, Wisconsin

Silas Woods, HB, Marquette

John Wilcox, T, Oregon

Al Witcher, E, Baylor

Mike Wright, T, Minnesota (Second selections)

C.J. Alexander, HB. Southeastern Pervis Atkins, HB, New Mexico St. Al Bansavage, T-G, USC Walter Beach, HB, Central Michigan Johnny Brewer, E, Mississippi Don Edington, E, Florida Howard Evans, C, Houston Fred Hageman, C. Kansas Bill Herron, E, Georgia Bob Hogue, T-G, Shepherd Gerald Lambert, T-G, Texas A&I Sam McCord, QB, East Texas St. Rich Mostardo, HB, Kent State Bob Parker, T-G, East Texas State Tony Polychronis, T-G, Utah Dan Sheehan, T-G, Tenn.-Chattanooga Howard Turley, E, Louisville Jim Williams, T-G. North Carolina Jim Woodward, T-G, Lamar

1961

- Joe Rutgens, T, Illinois
- 2 George Fleming, HB, Washington
- Myron Pottios, G, Notre Dame 3
- Elbert Kimbrough, E, Northwestern 4
- 5 Dick Norman, QB, Stanford

- Bobby Crespino, HB, Mississippi
- 7 Ray Purdin, HB, Northwestern
- 8 Tom Watkins, HB, Iowa State
- 9 Lowndes Shingler, QB, Clemson
- 10 Ken Peterson, T, Utah
- 11 Dave Mayberry, FB, Utah State
- 12 Bob Schmitz, G. Montana State
- 13 Gerald Burch, E, Georgia Tech
- 14 Clark Miller, T, Utah State
- 15 Bob Coolbaugh, E, Richmond
- 16 Chuck Lamson, HB, Wyoming
- 17 Joe Novsek, T, Tulsa
- 18 Joe Krakoski, HB, Illinois
- 19 Charles Fuller, HB, San Francisco St.
- 20 Preston Fuller, FB, Grambling
- 21 Mike Jones, QB, San Jose State
- 22 Blayne Jones, G, Idaho State
- 23 Roger Fisher, C, Utah State
- 24 Jack Novak, G. Miami 25
 - Paul Yanke, E, Northwestern 26 Dean Hinshaw, T, Stanford
 - 27 Clair Appledoom, E, San Jose St.
 - 28 Dave Grosz, QB, Oregon
 - 29 Ed Morris, T, Indiana
- 30 Bill Face, HB, Stanford

- 1 Roman Gabriel, QB, No. Carolina St
- 3 Ed Pine, C, Utah
- 4 John Myers, T. Washington
- 5 Joe Hernandez, HB, Arizona
- 6 Dan Birdwell, C. Houston
- 7 Jim Norris, T. Houston
- 8 Ferrell Yarbrough, E, Northwestern
- 9 Jim Dillard, HB, Oklahoma State
- 10 Henry Rivera, HB, Oregon State
- 12 Jim Skaggs, G, Washington
- 12 Oscar Donahue, E, San Jose State
- 13 George Pierovich, FB, California
- Floyd Dean, E, Florida 15
- 16 Pat Russ, T, Purdue
- 17 Larry Ferguson, HB, Iowa
- 18
- Jim Vollenweider, FB, Miami
- 19 Dennis Spurlock, QB, Whitworth
- 19 Kent Horne, T, BYU
- 20 John Sutro, G, San Jose State
- 21 Bill Tunnicliff, FB, Michigan
- 22 Jim Cadile, E. San Jose State
- 23 Elvin Basham, G, Kansas
- 24 Mickey Bruce, G, Oregon
- 25 Tom Cagaanan, HB, Utah State
- 26 Fred Miller, T, LSU
- 27 Keith Luhnow, FB, Santa Ana J.C.
- Marv Marinovich, T, USC 28
- 29 Leon Donahue, E, San Jose State
- 30 Pete Nicklas, T, Baylor
- 31 Bob Elliot, FB. North Carolina
- 32 Eugene White, HB, Florida A&M
- 34 Bill Worrell, T, Georgia

- 6 Butch Wilson, HB, Alabama
- 7 Dave Costa, T, Utah
- 8 Roger Locke, E, Arizona State
- 9 Jerry Logan, HB, West Texas State
- 10 Ray Schoenke, G. SMU
- Walt Burdin, LB, McNeese State 12
- 12 Doyle Branson, HB, So. Oregon
- Darnell Haney, E, Utah State 13
- 13 Drew Roberts, E, Humboldt State
- 15 Vern Burke, E, Oregon
- Jim Moss, HB, West Virginia 16
- 17 John Murio, HB, Whitworth
- 18 Terry Dillon, HB, Montana
- 18 George Hogan, G, Texas A&M
- 19 Tony Fiorentino, G, UCLA
- 20 Rex Mirich, T. Arizona State
- 21 Neal Petties, HB, San Diego State
- 22 Hugh Campbell, E. Washington St.
- 23 Jon Anabo, QB, Fresno State
- 24 Dick Peters, T, Whittier
- 25 Bill McFarland, FB, Oklahoma St.
- 26 Dennis Claridge, QB, Nebraska
- 27 Dick Skelly, HB, Florida
- 28 Larry Campbell, FB, Utah State
- 29 Dick Anderson, E, Penn State

1964

- Tony Lorick, HB, Arizona State 1
- 2 Dan Conners, T, Miami
- 3 George Bednar, T, Notre Dame
- 4 Bill Budness, LB, Boston University
- 5 Don Green, DB, Susquehanna
- John Sapinsky, T, William & Mary 7
- 8 Vince Petno, DB, Citadel
- 9 John Williamson, G. Louisiana Tech
- 9 Herschel Turner, T. Kentucky
- 10 Mel Renfro, HB, Oregon
- 11 Larry Rakestraw, QB, Georgia
- 12 Billy Lothridge, QB, Georgia Tech
- 13 Mickey Babb, E, Georgia
- Fred Polser, G, East Texas State 14
- 15 Mike Geirs, T, USC
- Ron Wilkening, HB, No. Dakota St. 16
- 17 Fred Lewis, HB, Massachusetts
- Ron Calcagno, QB, Santa Clara 18
- 19 Tom Michel, FB, East Carolina
- 20 Ed Beard, T. Tennessee
- Carleton Oats, E, Florida A&M 21
- 22 Jim Long, FB, Fresno State
- 23 Bill Curry, C, Georgia Tech
- 24 Kent Francisco, T, UCLA
- 25 Terry Sieg, HB, Virginia
- Gordon Guest, QB, Arkansas 26

1965

- 1 Harry Schuh ,T, Memphis State
- 2 Fred Biletnikoff, WR. Florida State
- 3 Bob Svihus, T. USC
- 4 Gus Otto. LB. Missouri
- 9 Rich Zecher, T, Utah State
- 10 Craig Morton, QB, California
- 11 Bill Minor, LB, Illinois
- 13 Wally Mahle, DB, Syracuse
- Loren Hawley, DB, California 14
- 15 Bill Cronin, DE, Boston College

- 16 Fred Hill, E, USC
- 17 Gary Porterfield, E, Tulsa
- 18 John Dugan, T, Holy Cross
- 19 Frank McClendon, T. Alabama
- 20 Bo Scott. HB. Ohio State

1965 REDSHIRT

- Larry Todd, HB, Arizona State 1
- 2 Jim Harvey ,T, Mississippi
- 3 Stave Mass ,T, Detroit
- 4 Mickey Cox. T. LSU
- 5
- Bob Taylor, G, Cincinnati 6
- Gregg Kent, T, Utah 7 John Carroll, T. Texas
- 8 Henry Pinkett, HB, Baylor
- 9 Frank Pennie, T, Florida State
- 10 Brent Berry, T, San Jose State
- Tom Longo, DB, Notre Dame 11
- 12 Dennis Duncan, HB, Louisiana College

1966

- Rodger Bird, DB, Kentucky 1
- 2 Butch Allison, T, Missouri
- 3 Tom Mitchell, E, Bucknell
- 4 Richard Tyson, G. Tulsa
- 5 Pete Banaszak, HB, Miami
- 7 Franklin McRae, T, Tennessee St.
- 9 Clifton Kinney, LB, San Diego State
- 10 Tony Jeter, E, Nebraska
- 11 Joe Labruzzo, HB, LSU
- 12 Wayne Foster, T, Washington State
- John Niland, G, Iowa 13
- 14 Mike Johnson, HB, Kansas
- 15 Steve Renko, FB, Kansas
- 16 Craig Ritchey, DB, Stanford 17 Ted Holman, DB, Syracuse
- 18 Art Robinson, E, Florida A&M
- 19 Jack Shinholser, LB. Florida State
- 20 Steve Bowman, FB, Alabama

1966 REDSHIRT

1

- Rod Sherman, HB, USC
- 2 Tom Cichowski, T, Maryland
- 3 Ron Parson, E, Austin Peay
- 4 John Crumbacher, T, Tennessee
- 5 George Patton, T, Georgia 6
- Dan Archer, T, Oregon 7 Bill Thomas, HB, Oklahoma
- 8 Ray Schmautz, LB, San Diego St.
- Mel Tom, LB, San Jose State 9
- 10 Joe O'Brien, FB, Texas-Arlington
- 11 Mike Brundage, QB, Oregon

- 1 Gene Upshaw, G, Texas A&I
- 3 Bill Fairband, LB, Colorado
- 4 James Roy Jackson, E, Oklahoma
- 5 Gerald Wakefield, HB, Mississippi
- 5 Mike Hibler, LB, Stanford
- 6 Rick Egloff, QB, Wyoming
- 7 Ron Lewellen, DT. Tennessee-Martin
- 8 Estes Banks, RB, Colorado 9
- Mark Devilling, LB, Muskingum 10 Richard Sligh, T, No. Carolina Central
- 11 Dwayne Benson, LB, Hamline
- 12 Bob Kruse, T, Wayne State
- 13 Len Kleinpete, E, SW Louisiana
- 14 Casey Boyett, E, BYU

- 15 Ben Woodson, HB, Utah
- 16 Don Bruce, G, Virginia Tech
- 17 Mike Cullin, DE, Slippery Rock

- 1 Eldridge Dickey, QB, Tennessee St.
- 2 Ken Stabler, QB, Alabama
- 3 Art Shell, T, Maryland State
- 4 Charlie Smith, RB, Utah
- 5 John Naponic, T, Virginia
- 7 John Harper, C, Adams State
- 7 George Atkinson, DB, Morris Brown
- 9 John Eason, TE, Florida A&M
- 10 Rick Owens, DB, Pennsylvania
- 11 Marv Hubbard, FB, Colgate
- 11 Ralph Oliver, LB, San Diego State12 Larry Plantz, WR, Colorado
- 13 Larry Blackstone, RB, Fairmont St.
- 13 Larry blackstone, Rb, Fairmont S
- 14 Ray Carlson, LB, Hamline
- 15 Mike Leinert, RB, Texas Tech
- 16 David Morrison, DB, SW Texas
- 17 Steve Berry, E, Catawba

1969

- 1 Art Thoms, DL, Syracuse
- 2 George Buehler, OL, Stanford
- 3 Lloyd Edwards, TE, San Diego St.
- 4 Ruby Jackson, DL, New Mexico St.
- 6A Ken Newfield, RB, LSU
- 6B Jackie Allen, DB, Baylor
 - 7 Finnis Taylor, DB, Prairie View
- 9 Drew Buie, WR, Catawba
- 11 Harold Rice, LB, Tennessee A&I
- 12 Al Goddard, DB, J.C. Smith
- 13 Dave Husted, LB, Wabash
- 14 Harold Busby, WR, UCLA
- 15 Alvin Presnell, RB, Alabama A&M
- 16 Junior Davis, LB, Alabama
- 17 Billy Austin, G, Arkansas AM&N

1970

- Raymond Chester, TE, Morgan St.
- 2 Ted Koy, RB, Texas
- 3 Gerald Irons, LB, Maryland State
- 4 Tony Cline, LB, Miami
- 5 Art Laster, T, Maryland State
- 6 Alvin Wyatt, DB, Bethune-Cookman
- 7 Steve Svitak, LB, Boise State
- 8 Mike Wynn, DE, Nebraska
- 9 Ike Hill, DB, Catawba
- 10 Gordon Bosserman, T, UCLA
- 11 Emery Hicks, LB, Kansas
- 12 Jerry DeLoach, G, U.C. Davis
- 13 Don Highsmith , RB, Michigan St.
- 14 John Riley, K, Auburn
- 15 Fred Moore, DB, Washington
- Tim Roth, C, South Dakota StateEric Stolberg, WR, Indiana
- 17 End Stolberg, Wh, indiana

1971

- Jack Tatum, DB, Ohio State
- 2A Warren Koegel, C, Penn State
- 2B Phil Villapiano, LB, Bowling Green
 - 4 Clarence Davis, RB, USC
 - 5 Bob Moore, TE, Stanford
 - 6 Greg Slough, LB, USC
 - 7 Don Martin, DB, Yale

- 9 Dave Garnett, RB, Pittsburgh
- Bill West, DB, Tennessee StateTim Oesterling, DT, UCLA
- 11 James Poston, DT, South Carolina
- 12 Horace Jones, DE, Louisville
- 13 Mick Natzel, DB, Central Michigan
- 14 Tom Gipson, DT, North Texas State
- 15 Andy Giles, LB, William & Mary
- 16 Tony Stawarz, DB, Miami
- 17 Chuck Hill, WR, Sam Houston St.

1972

- Mike Siani, WR, Villanova
- 2A Kelvin Korver, DT, NW Iowa
- 2B John Vella, T, USC
- 3 Mel Lunsford, DE, Central St.
- 4A Cliff Branch, WR, Colorado
- 4B Dave Dalby, C, UCLA
- 6 Dan Medlin, DT, North Carolina St.
- 7A Skip Thomas, DB, USC
- 7B Dennis Pete, DB, San Francisco St.
 - 8 Jackie Brown, RB, Stanford
 - 9 Dave Bigler, RB, Morningside
- 10 Phil Price, DB, Idaho State
- 11 Joe Carroll, LB, Pittsburgh
- 12 Kent Gaydos, TE, Florida State
- 13 Ted Covington, WR, San Fernando St.
- 14 Dennis Cambal, RB, William & Mary
- 15A Charles Hester, RB, Central St.15B Dave Snesrud, LB, Hamline
- 16 Willie Wright, WR, No.Carolina A&T

1973

- Ray Guy, P, Southern Mississippi
- 2 Monte Johnson, LB, Nebraska
- 4A Perry Smith, DB, Colorado State
- 4B Joe Wylie, WR, Oklahoma
- 5A Louis Neal, WR, Prairie View
- 5B Ron Mikalojczyk, T, Tampa 6 Brent Myers. T. Purdue
 - 7 Gary Weaver, LB. Fresno State
 - 8 Mike Rae, QB, USC
 - 9 Steve Sweeney, WR, California
- 10 Leo Allen, WR, Tuskegee
- 11 Jerry List, RB, Nebraska
- 12 James Krapf, LB, Alabama
- 14 Bruce Polen, DB, William Penn
- 15 David Leffers, G, Vanderbilt
- 16 Jerry Gadlin, WR, Wyoming
- 17 Mike Ryan, C, USC

- 1 Henry Lawrence, T, Florida A&M
- 2 Dave Casper, TE, Notre Dame
- 3 Mark van Eeghen, RB, Colgate
- 4 Morris Bradshaw, WR, Ohio State
- Pete Wessel , DB, NorthwesternJames McAlister, RB, UCLA
- 7 Rod Garcia, K, Stanford
- 9 Kenith Pope, DB, Oklahoma
- 10 Chris Arnold, DB, Virginia State
- 11 Harold Hart, RB, Texas Southern
- Noe Gonzalez, RB, SW Texas St.Mike Dennery, LB, So. Mississippi
- 14 Don Willingham, RB, Wisc.-Milwaukee
- 15 Greg Mathis, DB, Idaho State

16	Delario Robinson, WR, Kansas	8	Robert Hawkins, RB, Kentucky
17	James Morris, DT, Missouri Valley	9	Jim Rourke, T, Boston College
1975		10	Ricky Smith, DB, Tulane
1	Neal Colzie, DB, Ohio State	11 12A	Bruce Davis, T, UCLA Dirk Abernathy, DB, Bowling Green
2	Charles Phillips, DB, USC	12B	Reggie Kinlaw, DT, Oklahoma
3	Louis Carter, RB, Maryland		rioggio raman, bi, onanoma
5	David Humm, QB, Nebraska	1980	
7	James Daniels, DB, Texas A&M	1	Marc Wilson, QB, BYU
9 10	Harry Knight, QB, Richmond Steve Sylvester, G, Notre Dame	2 5A	Matt Millen, LB, Penn State Kenny Lewis, RB, Virginia Tech
12	Jack Magee, C, Boston College	5B	John Adams, LB, LSU
14	Tom Doyle, DB, Yale	5C	William Bowens, LB, North Carolina
15	Paul Careathers, RB, Tennessee	7	Malcolm Barnwell, WR, Virginia Union
1976		8	Kenny Hill, DB, Yale
2A	Charles Philyaw DE Toyas Southern	10	Walter Carter, DT, Florida State
2B	Charles Philyaw, DE, Texas Southern Jeb Blount, QB, Tulsa	11	Mike Massey, LB, Arkansas
3	Rik Bonness, LB, Nebraska	12	Calvin Muhammad, WR, Texas Southern
4	Herb McMath, DE, Morningside	1981	
5	Fred Steinfort, K, Boston College	1A	Ted Watts, CB, Texas Tech
7	Clarence Chapman, WR, E. Michigan	1B	Curt Marsh, T, Washington
8A	Jerome Dove, DB, Colorado State	2	Howie Long, DT, Villanova
8B	Terry Kunz, RB, Colorado	4	Johnny Robinson, DT, Louisiana Tech
10 11	Dwight Lewis, DB, Purdue	5	James Davis, CB, Southern
12	Rick Jennings, RB, Maryland Cedric Brown, DB, Kent State	9 10	Curt Mohl, T, UCLA Frank Hawkins, RB, Nevada-Reno
13A	Craig Crnick, DE, Idaho	11	Chester Willis, RB, Auburn
13B	Mark Young, G, Washington State	12	Phil Nelson, TE, Delaware
14	Calvin Young, RB, Fresno State		, , ,
	Carrin roung, rib, rroome clate	1092	
15	Carl Hargrave, DB, Upper Iowa	1982	Margue Allon DR LISC
15 16	Carl Hargrave, DB, Upper Iowa Doug Hogan, DB, USC	1	Marcus Allen, RB, USC
15 16 17A	Carl Hargrave, DB, Upper Iowa Doug Hogan, DB, USC Buddy Tate, DB, Tulsa	1 2A	Jack Squirek, LB, Illinois
15 16	Carl Hargrave, DB, Upper Iowa Doug Hogan, DB, USC	1	
15 16 17A	Carl Hargrave, DB, Upper Iowa Doug Hogan, DB, USC Buddy Tate, DB, Tulsa	1 2A 2B	Jack Squirek, LB, Illinois Jim Romano, C, Penn State
15 16 17A 17B 1977 2A	Carl Hargrave, DB, Upper Iowa Doug Hogan, DB, USC Buddy Tate, DB, Tulsa Nate Beasley, RB, Delaware Mike Davis, DB, Colorado	1 2A 2B 3 4 5	Jack Squirek, LB, Illinois Jim Romano, C, Penn State Vann McElroy, S, Baylor Ed Muransky, T, Michigan Ed Jackson, LB, Louisiana Tech
15 16 17A 17B 1977 2A 2B	Carl Hargrave, DB, Upper Iowa Doug Hogan, DB, USC Buddy Tate, DB, Tulsa Nate Beasley, RB, Delaware Mike Davis, DB, Colorado Ted McKnight, RB, Minnesota-Duluth	1 2A 2B 3 4 5	Jack Squirek, LB, Illinois Jim Romano, C, Penn State Vann McElroy, S, Baylor Ed Muransky, T, Michigan Ed Jackson, LB, Louisiana Tech Jeff Jackson, DE, Toledo
15 16 17A 17B 1977 2A 2B 4	Carl Hargrave, DB, Upper Iowa Doug Hogan, DB, USC Buddy Tate, DB, Tulsa Nate Beasley, RB, Delaware Mike Davis, DB, Colorado Ted McKnight, RB, Minnesota-Duluth Mickey Marvin, G, Tennessee	1 2A 2B 3 4 5 7	Jack Squirek, LB, Illinois Jim Romano, C, Penn State Vann McElroy, S, Baylor Ed Muransky, T, Michigan Ed Jackson, LB, Louisiana Tech Jeff Jackson, DE, Toledo Rich D'Amico, LB, Penn State
15 16 17A 17B 1977 2A 2B 4 5A	Carl Hargrave, DB, Upper Iowa Doug Hogan, DB, USC Buddy Tate, DB, Tulsa Nate Beasley, RB, Delaware Mike Davis, DB, Colorado Ted McKnight, RB, Minnesota-Duluth Mickey Marvin, G, Tennessee Lester Hayes, DB, Texas A&M	1 2A 2B 3 4 5 7 10	Jack Squirek, LB, Illinois Jim Romano, C, Penn State Vann McElroy, S, Baylor Ed Muransky, T, Michigan Ed Jackson, LB, Louisiana Tech Jeff Jackson, DE, Toledo Rich D'Amico, LB, Penn State Willie Turner, WR, LSU
15 16 17A 17B 1977 2A 2B 4 5A 5B	Carl Hargrave, DB, Upper Iowa Doug Hogan, DB, USC Buddy Tate, DB, Tulsa Nate Beasley, RB, Delaware Mike Davis, DB, Colorado Ted McKnight, RB, Minnesota-Duluth Mickey Marvin, G, Tennessee Lester Hayes, DB, Texas A&M Jeff Barnes, LB, California	1 2A 2B 3 4 5 7 10 11	Jack Squirek, LB, Illinois Jim Romano, C, Penn State Vann McElroy, S, Baylor Ed Muransky, T, Michigan Ed Jackson, LB, Louisiana Tech Jeff Jackson, DE, Toledo Rich D'Amico, LB, Penn State
15 16 17A 17B 1977 2A 2B 4 5A 5B 7	Carl Hargrave, DB, Upper Iowa Doug Hogan, DB, USC Buddy Tate, DB, Tulsa Nate Beasley, RB, Delaware Mike Davis, DB, Colorado Ted McKnight, RB, Minnesota-Duluth Mickey Marvin, G, Tennessee Lester Hayes, DB, Texas A&M Jeff Barnes, LB, California Rich Martini, WR, Cal-Davis	1 2A 2B 3 4 5 7 10 11 12	Jack Squirek, LB, Illinois Jim Romano, C, Penn State Vann McElroy, S, Baylor Ed Muransky, T, Michigan Ed Jackson, LB, Louisiana Tech Jeff Jackson, DE, Toledo Rich D'Amico, LB, Penn State Willie Turner, WR, LSU Randy Smith, WR, East Texas State
15 16 17A 17B 1977 2A 2B 4 5A 5B	Carl Hargrave, DB, Upper Iowa Doug Hogan, DB, USC Buddy Tate, DB, Tulsa Nate Beasley, RB, Delaware Mike Davis, DB, Colorado Ted McKnight, RB, Minnesota-Duluth Mickey Marvin, G, Tennessee Lester Hayes, DB, Texas A&M Jeff Barnes, LB, California	1 2A 2B 3 4 5 7 10 11 12 1983	Jack Squirek, LB, Illinois Jim Romano, C, Penn State Vann McElroy, S, Baylor Ed Muransky, T, Michigan Ed Jackson, LB, Louisiana Tech Jeff Jackson, DE, Toledo Rich D'Amico, LB, Penn State Willie Turner, WR, LSU Randy Smith, WR, East Texas State Don Mosebar, T, USC
15 16 17A 17B 1977 2A 2B 4 5A 5B 7 8	Carl Hargrave, DB, Upper Iowa Doug Hogan, DB, USC Buddy Tate, DB, Tulsa Nate Beasley, RB, Delaware Mike Davis, DB, Colorado Ted McKnight, RB, Minnesota-Duluth Mickey Marvin, G, Tennessee Lester Hayes, DB, Texas A&M Jeff Barnes, LB, California Rich Martini, WR, Cal-Davis Terry Robiskie, RB, LSU	1 2A 2B 3 4 5 7 10 11 12 1983 1	Jack Squirek, LB, Illinois Jim Romano, C, Penn State Vann McElroy, S, Baylor Ed Muransky, T, Michigan Ed Jackson, LB, Louisiana Tech Jeff Jackson, DE, Toledo Rich D'Amico, LB, Penn State Willie Turner, WR, LSU Randy Smith, WR, East Texas State Don Mosebar, T, USC Bill Pickel, DT, Rutgers
15 16 17A 17B 1977 2A 2B 4 5A 5B 7 8 12A 12B	Carl Hargrave, DB, Upper Iowa Doug Hogan, DB, USC Buddy Tate, DB, Tulsa Nate Beasley, RB, Delaware Mike Davis, DB, Colorado Ted McKnight, RB, Minnesota-Duluth Mickey Marvin, G, Tennessee Lester Hayes, DB, Texas A&M Jeff Barnes, LB, California Rich Martini, WR, Cal-Davis Terry Robiskie, RB, LSU Rod Martin, LB, USC	1 2A 2B 3 4 5 7 10 11 12 1983 1 2 3	Jack Squirek, LB, Illinois Jim Romano, C, Penn State Vann McElroy, S, Baylor Ed Muransky, T, Michigan Ed Jackson, LB, Louisiana Tech Jeff Jackson, DE, Toledo Rich D'Amico, LB, Penn State Willie Turner, WR, LSU Randy Smith, WR, East Texas State Don Mosebar, T, USC Bill Pickel, DT, Rutgers Tony Caldwell, LB, Washington
15 16 17A 17B 1977 2A 2B 4 5A 5B 7 8 12A 12B	Carl Hargrave, DB, Upper Iowa Doug Hogan, DB, USC Buddy Tate, DB, Tulsa Nate Beasley, RB, Delaware Mike Davis, DB, Colorado Ted McKnight, RB, Minnesota-Duluth Mickey Marvin, G, Tennessee Lester Hayes, DB, Texas A&M Jeff Barnes, LB, California Rich Martini, WR, Cal-Davis Terry Robiskie, RB, LSU Rod Martin, LB, USC Rolf Benirschke, K, Cal-Davis	1 2A 2B 3 4 5 7 10 11 12 1983 1 2 3 4	Jack Squirek, LB, Illinois Jim Romano, C, Penn State Vann McElroy, S, Baylor Ed Muransky, T, Michigan Ed Jackson, LB, Louisiana Tech Jeff Jackson, DE, Toledo Rich D'Amico, LB, Penn State Willie Turner, WR, LSU Randy Smith, WR, East Texas State Don Mosebar, T, USC Bill Pickel, DT, Rutgers Tony Caldwell, LB, Washington Greg Townsend, DE, TCU
15 16 17A 17B 1977 2A 2B 4 5A 5B 7 8 12A 12B 1978	Carl Hargrave, DB, Upper Iowa Doug Hogan, DB, USC Buddy Tate, DB, Tulsa Nate Beasley, RB, Delaware Mike Davis, DB, Colorado Ted McKnight, RB, Minnesota-Duluth Mickey Marvin, G, Tennessee Lester Hayes, DB, Texas A&M Jeff Barnes, LB, California Rich Martini, WR, Cal-Davis Terry Robiskie, RB, LSU Rod Martin, LB, USC Rolf Benirschke, K, Cal-Davis Dave Browning, DE, Washington	1 2A 2B 3 4 5 7 10 11 12 1983 1 2 3 4 5 5	Jack Squirek, LB, Illinois Jim Romano, C, Penn State Vann McElroy, S, Baylor Ed Muransky, T, Michigan Ed Jackson, LB, Louisiana Tech Jeff Jackson, DE, Toledo Rich D'Amico, LB, Penn State Willie Turner, WR, LSU Randy Smith, WR, East Texas State Don Mosebar, T, USC Bill Pickel, DT, Rutgers Tony Caldwell, LB, Washington Greg Townsend, DE, TCU Dokie Williams, WR, UCLA
15 16 17A 17B 1977 2A 2B 4 5A 5B 7 8 12A 12B	Carl Hargrave, DB, Upper Iowa Doug Hogan, DB, USC Buddy Tate, DB, Tulsa Nate Beasley, RB, Delaware Mike Davis, DB, Colorado Ted McKnight, RB, Minnesota-Duluth Mickey Marvin, G, Tennessee Lester Hayes, DB, Texas A&M Jeff Barnes, LB, California Rich Martini, WR, Cal-Davis Terry Robiskie, RB, LSU Rod Martin, LB, USC Rolf Benirschke, K, Cal-Davis	1 2A 2B 3 4 5 7 10 11 12 1983 1 2 3 4	Jack Squirek, LB, Illinois Jim Romano, C, Penn State Vann McElroy, S, Baylor Ed Muransky, T, Michigan Ed Jackson, LB, Louisiana Tech Jeff Jackson, DE, Toledo Rich D'Amico, LB, Penn State Willie Turner, WR, LSU Randy Smith, WR, East Texas State Don Mosebar, T, USC Bill Pickel, DT, Rutgers Tony Caldwell, LB, Washington Greg Townsend, DE, TCU
15 16 17A 17B 1977 2A 2B 4 5A 5B 7 8 12A 12B 1978 2 3A	Carl Hargrave, DB, Upper Iowa Doug Hogan, DB, USC Buddy Tate, DB, Tulsa Nate Beasley, RB, Delaware Mike Davis, DB, Colorado Ted McKnight, RB, Minnesota-Duluth Mickey Marvin, G, Tennessee Lester Hayes, DB, Texas A&M Jeff Barnes, LB, California Rich Martini, WR, Cal-Davis Terry Robiskie, RB, LSU Rod Martin, LB, USC Rolf Benirschke, K, Cal-Davis Dave Browning, DE, Washington Derrick Jensen, RB, Texas-Arlington	1 2A 2B 3 4 5 7 10 11 12 1983 1 2 3 4 5 7	Jack Squirek, LB, Illinois Jim Romano, C, Penn State Vann McElroy, S, Baylor Ed Muransky, T, Michigan Ed Jackson, LB, Louisiana Tech Jeff Jackson, DE, Toledo Rich D'Amico, LB, Penn State Willie Turner, WR, LSU Randy Smith, WR, East Texas State Don Mosebar, T, USC Bill Pickel, DT, Rutgers Tony Caldwell, LB, Washington Greg Townsend, DE, TCU Dokie Williams, WR, UCLA Jeff McCall, RB, Clemson
15 16 17A 17B 1977 2A 2B 4 5A 5B 7 8 12A 12B 1978 2 3A 4A 4B	Carl Hargrave, DB, Upper Iowa Doug Hogan, DB, USC Buddy Tate, DB, Tulsa Nate Beasley, RB, Delaware Mike Davis, DB, Colorado Ted McKnight, RB, Minnesota-Duluth Mickey Marvin, G, Tennessee Lester Hayes, DB, Texas A&M Jeff Barnes, LB, California Rich Martini, WR, Cal-Davis Terry Robiskie, RB, LSU Rod Martin, LB, USC Rolf Benirschke, K, Cal-Davis Dave Browning, DE, Washington Derrick Jensen, RB, Texas-Arlington Lindsey Mason, T, Kansas Maurice Harvey, DB, Ball State Joe Stewart, WR, Missouri	1 2A 2B 3 4 5 7 10 11 12 1983 1 2 3 4 5 7 8 9 10	Jack Squirek, LB, Illinois Jim Romano, C, Penn State Vann McElroy, S, Baylor Ed Muransky, T, Michigan Ed Jackson, LB, Louisiana Tech Jeff Jackson, DE, Toledo Rich D'Amico, LB, Penn State Willie Turner, WR, LSU Randy Smith, WR, East Texas State Don Mosebar, T, USC Bill Pickel, DT, Rutgers Tony Caldwell, LB, Washington Greg Townsend, DE, TCU Dokie Williams, WR, UCLA Jeff McCall, RB, Clemson Mike Dotterer, RB, Stanford Kent Jordan, TE, St. Mary's Mervyn Fernandez, WR, San Jose St.
15 16 17A 17B 1977 2A 2B 4 5A 5B 7 8 12A 12B 1978 2 3A 3B 4A 4B 5	Carl Hargrave, DB, Upper Iowa Doug Hogan, DB, USC Buddy Tate, DB, Tulsa Nate Beasley, RB, Delaware Mike Davis, DB, Colorado Ted McKnight, RB, Minnesota-Duluth Mickey Marvin, G, Tennessee Lester Hayes, DB, Texas A&M Jeff Barnes, LB, California Rich Martini, WR, Cal-Davis Terry Robiskie, RB, LSU Rod Martin, LB, USC Rolf Benirschke, K, Cal-Davis Dave Browning, DE, Washington Derrick Jensen, RB, Texas-Arlington Lindsey Mason, T, Kansas Maurice Harvey, DB, Ball State Joe Stewart, WR, Missouri Derrick Ramsey, TE, Kentucky	1 2A 2B 3 4 5 7 10 11 12 1983 1 2 3 4 5 7 8 9	Jack Squirek, LB, Illinois Jim Romano, C, Penn State Vann McElroy, S, Baylor Ed Muransky, T, Michigan Ed Jackson, LB, Louisiana Tech Jeff Jackson, DE, Toledo Rich D'Amico, LB, Penn State Willie Turner, WR, LSU Randy Smith, WR, East Texas State Don Mosebar, T, USC Bill Pickel, DT, Rutgers Tony Caldwell, LB, Washington Greg Townsend, DE, TCU Dokie Williams, WR, UCLA Jeff McCall, RB, Clemson Mike Dotterer, RB, Stanford Kent Jordan, TE, St. Mary's
15 16 17A 17B 1977 2A 2B 4 5A 5B 7 8 12A 12B 12B 1978 2 3A 3B 4A 4B 5 6A	Carl Hargrave, DB, Upper Iowa Doug Hogan, DB, USC Buddy Tate, DB, Tulsa Nate Beasley, RB, Delaware Mike Davis, DB, Colorado Ted McKnight, RB, Minnesota-Duluth Mickey Marvin, G, Tennessee Lester Hayes, DB, Texas A&M Jeff Barnes, LB, California Rich Martini, WR, Cal-Davis Terry Robiskie, RB, LSU Rod Martin, LB, USC Rolf Benirschke, K, Cal-Davis Dave Browning, DE, Washington Derrick Jensen, RB, Texas-Arlington Lindsey Mason, T, Kansas Maurice Harvey, DB, Ball State Joe Stewart, WR, Missouri Derrick Ramsey, TE, Kentucky Tom Davis, C, Nebraska	1 2A 2B 3 4 5 7 10 11 12 1983 1 2 3 4 5 7 8 9 10	Jack Squirek, LB, Illinois Jim Romano, C, Penn State Vann McElroy, S, Baylor Ed Muransky, T, Michigan Ed Jackson, LB, Louisiana Tech Jeff Jackson, DE, Toledo Rich D'Amico, LB, Penn State Willie Turner, WR, LSU Randy Smith, WR, East Texas State Don Mosebar, T, USC Bill Pickel, DT, Rutgers Tony Caldwell, LB, Washington Greg Townsend, DE, TCU Dokie Williams, WR, UCLA Jeff McCall, RB, Clemson Mike Dotterer, RB, Stanford Kent Jordan, TE, St. Mary's Mervyn Fernandez, WR, San Jose St.
15 16 17A 17B 1977 2A 2B 4 5A 5B 7 8 12A 12B 1978 2 3A 3B 4A 4B 5 6A 6B	Carl Hargrave, DB, Upper Iowa Doug Hogan, DB, USC Buddy Tate, DB, Tulsa Nate Beasley, RB, Delaware Mike Davis, DB, Colorado Ted McKnight, RB, Minnesota-Duluth Mickey Marvin, G, Tennessee Lester Hayes, DB, Texas A&M Jeff Barnes, LB, California Rich Martini, WR, Cal-Davis Terry Robiskie, RB, LSU Rod Martin, LB, USC Rolf Benirschke, K, Cal-Davis Dave Browning, DE, Washington Derrick Jensen, RB, Texas-Arlington Lindsey Mason, T, Kansas Maurice Harvey, DB, Ball State Joe Stewart, WR, Missouri Derrick Ramsey, TE, Kentucky Tom Davis, C, Nebraska Mike Levenseller, WR, Washington St.	1 2A 2B 3 4 5 7 100 11 12 1983 1 2 3 4 5 7 8 8 9 10 11	Jack Squirek, LB, Illinois Jim Romano, C, Penn State Vann McElroy, S, Baylor Ed Muransky, T, Michigan Ed Jackson, LB, Louisiana Tech Jeff Jackson, DE, Toledo Rich D'Amico, LB, Penn State Willie Turner, WR, LSU Randy Smith, WR, East Texas State Don Mosebar, T, USC Bill Pickel, DT, Rutgers Tony Caldwell, LB, Washington Greg Townsend, DE, TCU Dokie Williams, WR, UCLA Jeff McCall, RB, Clemson Mike Dotterer, RB, Stanford Kent Jordan, TE, St. Mary's Mervyn Fernandez, WR, San Jose St.
15 16 17A 17B 1977 2A 2B 4 5A 5B 7 8 12A 12B 1978 2 3A 3B 4A 4B 5 6A 6B 7A	Carl Hargrave, DB, Upper Iowa Doug Hogan, DB, USC Buddy Tate, DB, Tulsa Nate Beasley, RB, Delaware Mike Davis, DB, Colorado Ted McKnight, RB, Minnesota-Duluth Mickey Marvin, G, Tennessee Lester Hayes, DB, Texas A&M Jeff Barnes, LB, California Rich Martini, WR, Cal-Davis Terry Robiskie, RB, LSU Rod Martin, LB, USC Rolf Benirschke, K, Cal-Davis Dave Browning, DE, Washington Derrick Jensen, RB, Texas-Arlington Lindsey Mason, T, Kansas Maurice Harvey, DB, Ball State Joe Stewart, WR, Missouri Derrick Ramsey, TE, Kentucky Tom Davis, C, Nebraska Mike Levenseller, WR, Washington St. Arthur Whittington, RB, SMU	1 2A 2B 3 4 5 7 10 11 12 1983 1 2 3 4 5 7 8 8 9 10 11 1984	Jack Squirek, LB, Illinois Jim Romano, C, Penn State Vann McElroy, S, Baylor Ed Muransky, T, Michigan Ed Jackson, LB, Louisiana Tech Jeff Jackson, DE, Toledo Rich D'Amico, LB, Penn State Willie Turner, WR, LSU Randy Smith, WR, East Texas State Don Mosebar, T, USC Bill Pickel, DT, Rutgers Tony Caldwell, LB, Washington Greg Townsend, DE, TCU Dokie Williams, WR, UCLA Jeff McCall, RB, Clemson Mike Dotterer, RB, Stanford Kent Jordan, TE, St. Mary's Mervyn Fernandez, WR, San Jose St. Scott Lindquist, QB, No. Arizona
15 16 17A 17B 1977 2A 2B 4 5A 5B 7 8 12A 12B 1978 2 3A 3B 4A 4B 5 6A 6B 7A 7B	Carl Hargrave, DB, Upper Iowa Doug Hogan, DB, USC Buddy Tate, DB, Tulsa Nate Beasley, RB, Delaware Mike Davis, DB, Colorado Ted McKnight, RB, Minnesota-Duluth Mickey Marvin, G, Tennessee Lester Hayes, DB, Texas A&M Jeff Barnes, LB, California Rich Martini, WR, Cal-Davis Terry Robiskie, RB, LSU Rod Martin, LB, USC Rolf Benirschke, K, Cal-Davis Dave Browning, DE, Washington Derrick Jensen, RB, Texas-Arlington Lindsey Mason, T, Kansas Maurice Harvey, DB, Ball State Joe Stewart, WR, Missouri Derrick Ramsey, TE, Kentucky Tom Davis, C, Nebraska Mike Levenseller, WR, Washington St. Arthur Whittington, RB, SMU Earl Inmon, LB, Bethune-Cookman	1 2A 2B 3 4 5 7 10 11 12 1983 1 2 3 4 4 5 7 8 9 10 11 1984 2 3 5	Jack Squirek, LB, Illinois Jim Romano, C, Penn State Vann McElroy, S, Baylor Ed Muransky, T, Michigan Ed Jackson, LB, Louisiana Tech Jeff Jackson, DE, Toledo Rich D'Amico, LB, Penn State Willie Turner, WR, LSU Randy Smith, WR, East Texas State Don Mosebar, T, USC Bill Pickel, DT, Rutgers Tony Caldwell, LB, Washington Greg Townsend, DE, TCU Dokie Williams, WR, UCLA Jeff McCall, RB, Clemson Mike Dotterer, RB, Stanford Kent Jordan, TE, St. Mary's Mervyn Fernandez, WR, San Jose St. Scott Lindquist, QB, No. Arizona Sean Jones, DT, Northeastern Joe McCall, RB, Pittsburgh Andy Parker, TE, Utah
15 16 17A 17B 1977 2A 2B 4 5A 5B 7 8 12A 12B 1978 2 3A 3B 4A 4B 5 6A 6B 7A	Carl Hargrave, DB, Upper Iowa Doug Hogan, DB, USC Buddy Tate, DB, Tulsa Nate Beasley, RB, Delaware Mike Davis, DB, Colorado Ted McKnight, RB, Minnesota-Duluth Mickey Marvin, G, Tennessee Lester Hayes, DB, Texas A&M Jeff Barnes, LB, California Rich Martini, WR, Cal-Davis Terry Robiskie, RB, LSU Rod Martin, LB, USC Rolf Benirschke, K, Cal-Davis Dave Browning, DE, Washington Derrick Jensen, RB, Texas-Arlington Lindsey Mason, T, Kansas Maurice Harvey, DB, Ball State Joe Stewart, WR, Missouri Derrick Ramsey, TE, Kentucky Tom Davis, C, Nebraska Mike Levenseller, WR, Washington St. Arthur Whittington, RB, SMU	1 2A 2B 3 4 5 7 10 11 12 1983 1 2 3 4 4 5 7 8 9 10 11 1984 2 3 5 6	Jack Squirek, LB, Illinois Jim Romano, C, Penn State Vann McElroy, S, Baylor Ed Muransky, T, Michigan Ed Jackson, LB, Louisiana Tech Jeff Jackson, DE, Toledo Rich D'Amico, LB, Penn State Willie Turner, WR, LSU Randy Smith, WR, East Texas State Don Mosebar, T, USC Bill Pickel, DT, Rutgers Tony Caldwell, LB, Washington Greg Townsend, DE, TCU Dokie Williams, WR, UCLA Jeff McCall, RB, Clemson Mike Dotterer, RB, Stanford Kent Jordan, TE, St. Mary's Mervyn Fernandez, WR, San Jose St. Scott Lindquist, QB, No. Arizona Sean Jones, DT, Northeastern Joe McCall, RB, Pittsburgh Andy Parker, TE, Utah Stacey Toran, S, Notre Dame
15 16 17A 17B 1977 2A 2B 4 5A 5B 7 8 12A 12B 1978 2 3A 3B 4A 4B 5 6A 6B 7A 7B 8	Carl Hargrave, DB, Upper Iowa Doug Hogan, DB, USC Buddy Tate, DB, Tulsa Nate Beasley, RB, Delaware Mike Davis, DB, Colorado Ted McKnight, RB, Minnesota-Duluth Mickey Marvin, G, Tennessee Lester Hayes, DB, Texas A&M Jeff Barnes, LB, California Rich Martini, WR, Cal-Davis Terry Robiskie, RB, LSU Rod Martin, LB, USC Rolf Benirschke, K, Cal-Davis Dave Browning, DE, Washington Derrick Jensen, RB, Texas-Arlington Lindsey Mason, T, Kansas Maurice Harvey, DB, Ball State Joe Stewart, WR, Missouri Derrick Ramsey, TE, Kentucky Tom Davis, C, Nebraska Mike Levenseller, WR, Washington St. Arthur Whittington, RB, SMU Earl Inmon, LB, Bethune-Cookman Mark Nickols, LB, Colorado State	1 2A 2B 3 4 5 7 10 11 12 1983 1 2 3 4 4 5 7 8 9 10 11 1984 2 3 5	Jack Squirek, LB, Illinois Jim Romano, C, Penn State Vann McElroy, S, Baylor Ed Muransky, T, Michigan Ed Jackson, LB, Louisiana Tech Jeff Jackson, DE, Toledo Rich D'Amico, LB, Penn State Willie Turner, WR, LSU Randy Smith, WR, East Texas State Don Mosebar, T, USC Bill Pickel, DT, Rutgers Tony Caldwell, LB, Washington Greg Townsend, DE, TCU Dokie Williams, WR, UCLA Jeff McCall, RB, Clemson Mike Dotterer, RB, Stanford Kent Jordan, TE, St. Mary's Mervyn Fernandez, WR, San Jose St. Scott Lindquist, QB, No. Arizona Sean Jones, DT, Northeastern Joe McCall, RB, Pittsburgh Andy Parker, TE, Utah

2 Willie Jones, DE, Florida State 6A Ira Matthews, KR, Wisconsin

6B Henry Williams, DB, San Diego State

Jack Matia, T, Drake 7

1 Jessie Hester, WR, Florida State ЗА Tim Moffett, WR, Mississippi Stefon Adams, DB, East Carolina 3B

Gardner Williams, CB, St. Mary's

Randy Essington, QB, Colorado

11

12

- 4 Jamie Kimmel, LB, Syracuse
- 5 Dan Reeder, RB, Delaware
- 6 Rusty Hilger, QB, Oklahoma State
- 7A Kevin Belcher, T, Wisconsin
- 7B Mark Pattison, WR. Washington
- 7C Bret Clark, DB, Nebraska
- Nick Haden, C, Penn State 7D
 - 8 Leonard Wingate, DT, So. Carolina St.
- 9 Chris Sydnor, DB, Penn State
- Reggie McKenzie, LB, Tennessee 10A
- 10B Albert Myres, DB, Tulsa
- 11 Steve Strachan, RB, Boston College
- 12 Raymond Polk, DB, Oklahoma St.

- 1 Bob Buczkowski, DE, Pittsburgh
- 3 Brad Cochran, CB, Michigan
- 4A Mike Wise, DE, U.C. Davis
- 4B Vance Mueller, RB, Occidental
- 4C Napoleon McCallum, RB, Navy
- 6 Doug Marrone, T, Syracuse 7 Bill Lewis, C, Nebraska
- 8 Joe Mauntel, LB, Eastern Kentucky
- 9 Zeph Lee, RB, USC
- 10 Jeff Reinke, DE, Mankato State
- Randall Webster, LB, SW Oklahoma St 11
- 12 Larry Shephard, WR, Houston

1987

- John Clay, T, Missouri 1
- Bruce Wilkerson, T, Tennessee 2
- 3 Steve Smith, RB, Penn State
- Steve Beuerlein, QB, Notre Dame 4
- 7 Bo Jackson, RB, Auburn
- Scott Eccles, TE, E. New Mexico 9
- 10A Rob Harrison, RB, Sacramento St. John Gesek, G, Sacramento St. 10B
- Jim Ellis, LB, Boise State 10C
- 11A Chris McLemore, RB, Arizona
- 11B Mario Perry, TE, Mississippi

1988

- 1A Tim Brown, WR, Notre Dame
- 1B Terry McDaniel, CB, Tennessee
- 1C Scott Davis, DE, Illinois
- 4 Tim Rother, DT, Nebraska
- 5 Dennis Price, CB, UCLA
- 6 Erwin Grabisna. LB. Case W. Reserve
- 7 Derrick Crudup, DB, Oklahoma
- 8 Mike Alexander, WR, Penn State
- Reggie Ware, RB, Auburn 9A
- 9B Scott Tabor, P. California
- Newt Harrell, G, West Texas State 10
- 11 David Weber, QB, Carroll College
- 12 Greg Kunkel, G, Kentucky

1989

- Steve Wisniewski, G, Penn State 2
- 6A Jeff Francis, QB, Tennessee
- 6B Doug Lloyd, RB, North Dakota St.
- 8 Derrick Gainer, RB, Florida A&M
- 9 Gary Gooden, WR, Indiana
- 10 Charles Jackson, DT, Jackson St.

1990

- Anthony Smith, DE, Arizona
- 2 Aaron Wallace, LB, Texas A&M

- 4 Torin Dorn, CB, North Carolina
- 6 Marcus Wilson, RB, Virginia 7
- Garry Lewis, CB, Alcorn State
- 8 A.J. Jimerson, LB, Norfolk State
- Leon Perry, RB, Oklahoma 9
- 11A Ron Lewis. WR. Jackson State
- 11B Myron Jones, RB, Fresno State
- 12A Major Harris, QB, West Virginia
 - Demetruis Davis, TE, Nevada-Reno

12B 1991

- 1 Todd Marinovich, QB, USC
- 2 Nick Bell, RB, Iowa
- 4 Raghib Ismail, WR, Notre Dame
- 6 Nolan Harrison, DT, Indiana
- 8A Brian Jones, LB, Texas
- 8B Todd Woulard, LB, Alabama A&M
- 9 Tahaun Lewis, CB, Nebraska 10
 - Andrew Glover, TE, Grambling
- 12 Dennis Johnson, CB, Winston-Salem

1992

- 1 Chester McGlockton, DT, Clemson
- 2 Greg Skrepenak, T, Michigan
- 5 Derrick Hoskins, S, So. Mississippi
- 6 Tony Rowell, C, Florida
- 7A Curtis Cotton, S, Nebraska
- 7B Kevin Smith, RB, UCLA
- 10 Alberto White, LB, Texas Southern
- Tom Roth, G. Southern Illinois 12

1993

- 1 Patrick Bates, S, Texas A&M
- ЗА Billy Joe Hobert, QB, Washington
- 3B James Trapp, CB, Clemson 5 Olanda Truitt, WR, Mississippi St.
- 7 Greg Biekert, LB. Colorado
- 8 Greg Robinson, RB, NE Louisiana

1994 2

- 1 Rob Fredrickson, LB, Michigan St.
 - James Folston, DE, NE Louisiana
- 3 Calvin Jones, RB, Nebraska
- 4 Austin Robbins, DT. North Carolina 5 Roosevelt Patterson, G. Alabama
- 7 Rob Holmberg, LB, Penn State

1995

- 1 Napoleon Kaufman, RB, Washington
- 2 Barret Robbins, C, TCU
- 3 Joe Aska, RB, Central State
- 4 Mike Morton, LB, North Carolina
- 5A Matt Dyson, LB, Michigan
- 5B Jeff Kysar, T, Arizona State
 - 6 Eli Herring, T, Brigham Young

1996

- 1 Rickey Dudley, TE, Ohio State
- 2 Lance Johnstone, DE, Temple
- 5 La'Roi Glover, DT, San Diego State
- 6 Tim Hall, RB, Robert Morris
- 7A Sedric Clark, LB, Tulsa
- 7B Darius Smith, C, Sam Houston St. 7C Joey Wylie, G, Stephen F. Austin

- 1 Darrell Russell, DT, USC
- ЗА Adam Treu, G. Nebraska

- 3B Tim Kohn, G, Iowa State Chad Levitt, RB, Cornell 4
- 6A Calvin Branch, CB, Colorado St. 6B Grady Jackson, DT, Knoxville
- 1998
- 1A Charles Woodson, CB, Michigan
- 1B Mo Collins, T. Florida
- Leon Bender, DT, Washington St. 2
- 3 Jon Ritchie, RB, Stanford
- 4 Gennaro DiNapoli, G, Virginia Tech
- 5A Jeremy Brigham, TE, Washington
- 5B Travian Smith, LB, Oklahoma
- 7A Vince Amey, DE, Arizona State
- David Sanders, DE, Arkansas 7B

- 1 Matt Stinchcomb, T, Georgia
- 2 Tony Bryant, DE, Florida State
- Dameane Douglas, WR, California 4
- 5A Eric Barton, LB, Maryland
- Rod Coleman, LB, East Carolina 5B
- 6 Daren Yancey, DT, BYU
- 7 JoJuan Armour, LB, Miami (Ohio)

2000

- 1 Sebastian Janikowski, K. Florida State
- 2 Jerry Porter, WR, West Virginia
- 4 Junior Ioane, DT, Arizona State
- 5 Shane Lechler, P. Texas A&M
- 7A Mondriel Fulcher, TE, Miami
- 7B Cliffton Black, S, SW Texas State

2001

- 1 Derrick Gibson, S. Florida State
- 2 Marques Tuiasosopo, QB, Washington
- 3 DeLawrence Grant, DE, Oregon State
- 5 Raymond Perryman, S, Northern Arizona
- 6 Chris Cooper, DT, Nebraska-Omaha
- 7A Derek Combs, RB, Ohio State
- Ken-Yon Rambo, WR. Ohio State 7B

2002

- 1A Phillip Buchanon, CB, Miami (Fla.)
- 1B Napoleon Harris, LB, Northwestern
- 2A Langston Walker, OL, California
- 2B Doug Jolley, TE, Brigham Young
- 5 Kenyon Coleman, DE, UCLA
- 6A Keyon Nash, S, Albany State (Ga.)
- Larry Ned, RB, San Diego State 6B
- Ronald Curry, QB, North Carolina 7

2003

- 1A Nnamdi Asomudha, CB, California
- 1B Tyler Brayton, DE, Colorado
- 2 Teyo Johnson, TE, Stanford
- зА Sam Williams, DE, Fresno State
- 3В Justin Fargas, RB, USC
 - 4 Shurron Pierson, DE, S. Florida
 - 5 Doug Gabriel, WR, Central Florida
- Dustin Rykert, T, Brigham Young 6
- 7A Siddeeq Shabazz, S, New Mexico State
- 7B Ryan Hoag, WR, Gustavus Adolphus

2004

- Robert Gallery, T, Iowa 1
- 2 Jake Grove, C, Virginia Tech
- 3 Stuart Schweigert, S, Purdue

- Carlos Francis, WR, Texas Tech 4
- 5 Johnnie Morant, WR, Syracuse
- Shawn Johnson, DE, Delaware 6A
- 6B Cody Spencer, LB, North Texas
- 7A Courtney Anderson, TE, San Jose State 7B
 - Andre Sommersell, LB, Colorado State

2005

- 1 Fabian Washington, CB, Nebraska
- 2 Stanford Routt, CB, Houston
- зА Andrew Walter, QB, Arizona State
- 3B Kirk Morrison, LB, San Diego State
- 6A Anttaj Hawthorne, DT, Wisconsin
- 6B Ryan Riddle, LB, California
- 6C Pete McMahon, T, Iowa

2006

- 1 Michael Huff, DB, Texas
- 2 Thomas Howard, LB, UTEP
- 3 Paul McQuistan, OL, Weber State
- 4 Darnell Bing, LB, USC
- 6 Kevin Boothe, OL, Cornell
- 7A Chris Morris, OL, Michigan State
- 7B Kevin McMahan, WR, Maine

2007

- 1 JaMarcus Russell, QB, LSU
- 2 Zach Miller, TE, Arizona State
- ЗА Quentin Moses, DE, Georgia
- 3B Mario Henderson, T, Florida State
- 3C Johnnie Lee Higgins, WR, UTEP Michael Bush. RB. Louisville
- 4A 4B John Bowie, CB, Cincinnati
- 5A Jay Richardson, DE, Ohio State
- 5B Eric Frampton, S, Washington State
- 6 Oren O'Neal, RB, Arkansas State
- Jonathan Holland, WR, Louisiana Tech 7

2008

- 1 Darren McFadden, RB, Arkansas
- 4A Tvvon Branch, DB, Connecticut 4B
- Arman Shields, WR, Richmond Trevor Scott, DE, Buffalo
- 7 Chaz Schilens, WR, San Diego State

2009 1

- Darrius Heyward-Bey, WR, Maryland
- 2 Mike Mitchell, S, Ohio
- 3 Matt Shaughnessy, DE, Wisconsin
- 4A Louis Murphy, WR, Florida
- 4B Slade Norris, LB, Oregon State
- 6A Strvker Sulak, DE, Missouri
- 6B Brandon Myers, TE, Iowa

- 1 Rolando McClain, LB, Alabama
- 2 Lamarr Houston, DE, Texas 3 Jared Veldheer, T, Hillsdale
- 4A Bruce Campbell, T, Maryland
- 4B Jacoby Ford, WR, Clemson
- Walter McFadden, CB, Auburn 5
- 6 Travis Goethel, LB, Arizona State 7A Jeremy Ware, CB, Michigan State
- 7B Stevie Brown, S. Michigan

RAIDERS HISTORICAL HIGHLIGHTS

1959

August 14—First organizational meeting held under leadership of league founder Lamar Hunt. August 22—American Football League chosen as official name. November 22—First draft meeting held, with first round choices composed of: Boston—Gerhard Schwedes; Buffalo—Richie Lucas; Dallas—Don Meredith; Denver—Roger LeClerc; Houston—Billy Cannon; Los Angeles—Monty Stickles; Minneapolis—Dale Hackbart; New York—George Izo. November 23—Cooperative television plan adopted by AFL. November 30—Joe Foss named league commissioner.

1960

January 26—Lamar Hunt of the Dallas Texans named first AFL president. January 27—First 14-game home-and-away schedule adopted. January 30—Oakland group awarded former Minneapolis franchise. February 9—Eddie Erdelatz appointed as first head coach of Raiders. March 3—Special draft plan adopted to stock Oakland club. June 9—AFL signs five-year contract with ABC for network televising of games. July 30—First pre-season game held: Boston defeats Buffalo, 28-7, before 16,000 at Buffalo. September 9—First league game held: Denver defeats Boston, 13-10, before 21,597 at Boston. September 11—Raiders open at home, losing to Houston, 37-22. December 6—AFL establishes Player Benefit Fund.

1961

January 1—First AFL Championship game held: Houston defeats Los Angeles, 24-16, before 32,183. **January 17**—E.W. McGah named president of Raiders as partnership reorganized.

1062

January 7—First AFL All-Star Game held: West defeats East, 47-27, before 20,973 at San Diego. **June 27**—Special draft of veteran players established to assist Oakland and Denver.

1963

January 15—Al Davis named head coach and general manager of Raiders. February 8—Dallas Texans announce move of franchise to Kansas City, becoming the Chiefs. March 28—New York Titans sold to group headed by David (Sonny) Werblin. Club becomes the Jets. May 11—AFL allowed Oakland and New York to select players from other franchises to provide more competitive balance. December 22—Raiders down Houston, 52-49, to finish one game out of playoffs with 10-4-0 record, first winning season in club history.

1964

January 17—AFL owners vote to recognize AFL Players' Association, formed just three days earlier. **January 29**—AFL and NBC sign a five-year, \$36-million television contract to begin with 1965 season. **June 1**— AFL announces establishment of pension and hospitalization plans.

1965

February 1—Construction started on 54,000-seat Oakland Coliseum, completion date set for Aug. 25, 1966. **August 16**—AFL awards expansion franchise for 1966 to Miami.

1966

April 8—Al Davis, general manager and head coach of Oakland Raiders, is named second Commissioner of American Football League, succeeding Joe Foss. John Rauch hired as Raiders head coach. June 8—American Football League and National Football League agree to an alliance that includes common draft and Championship Game. July 25—Al Davis resigns as League Commissioner. Milt Woodard appointed President of the American Football League. Davis rejoins Raiders as Managing General Partner. September 18—Oakland Raiders open 54,000-seat Oakland-Alameda County Coliseum against Kansas City Chiefs.

1967

January 15—First World Championship Game played at Los Angeles. NFL champion Green Bay Packers pull away from AFL champion Kansas City in second half to win, 35-10. January 21—AFL All-Star Game held in Oakland. East posts first series win, 30-23. March 14-15—First AFL-NFL common draft held. May 24—Cincinnati awarded AFL expansion franchise. August-September—First preseason games between AFL and NFL held, including Sept. 3 meeting between Oakland Raiders and San Francisco 49ers. December 24—Raiders finish season with 13-1 mark, best record in AFL history. December 31—Raiders rout Houston, 40-7, to win AFL Championship.

January 14—Super Bowl II: Green Bay pulled away from AFL champions, the Oakland Raiders, to win 33-14. November 17—"Heidi" becomes part of sports vocabulary when final minutes of Raiders 43-32 comeback win over New York were cut off to permit television special to begin on time. Viewers were unaware that Raiders scored two late touchdowns to win. December 22—Raiders wallop visiting Kansas City, 41-6, to capture Western Division Playoff. December 29—Raiders fall to New York Jets, 27-23, in AFL Championship Game at Shea Stadium before 62,627.

1969

February 4—John Madden appointed Raiders head coach to replace John Rauch, who left to go with Buffalo Bills. May 10—Pro football realignment finds Cleveland Browns, Baltimore Colts and Pittsburgh Steelers moving to American League (Conference) in 1970. Colts join Boston, Buffalo, Miami and New York in one division. Browns and Steelers join Houston and Cincinnati in another and Kansas City, Denver, San Diego and Oakland remain together in third division. June 1—Veteran AFL player personnel director and administrator Al LoCasale named Executive Assistant for the Raiders. June 26—ABC acquires rights to televise NFL regular season Monday night games. October 19—Raiders quarterback Daryle Lamonica sets pro record with six touchdown passes in first half to direct a 50-21 win over Buffalo. October 26—Raiders defeat San Diego, 24-12, to equal AFL record of unbeaten games at 15. December 13—Raiders beat Kansas City, 10-6, in regular season finale and win record-tying third straight AFL Western Division title. December 21—Raiders win playoff, set club scoring mark in 56-7 win over Houston.

1970

January 4—Raiders bow to Kansas City, 17-7, in AFL Championship Game before record Oakland Coliseum crowd of 54,544. March 16-21—Pro football owners meet in Honolulu. Uniform rules adopted, including discarding of AFL's two-point conversion option in favor of the one-point kick, acceptance of the NFL game ball and use of players' names on the back of team jerseys. December 12—Raiders become first AFC club ever to capture four consecutive Western Division crowns with a 20-6 triumph over the Kansas City Chiefs. December 27—Raiders win third straight playoff by defeating AFC Eastern Conference runner-up Miami Dolphins, 21-14, at the Oakland Coliseum.

1971

January 3—Baltimore Colts defeat Raiders, 27-17, in American Football Conference title game at Baltimore's Memorial Stadium. **September 26**—Raiders commence nine-week unbeaten string by blanking Chargers, 34-0, in San Diego. **December 12**—Field goal with 1:34 left provides Kansas City Chiefs 16-14 victory over visiting Raiders to end Oakland string of four division titles.

1972

March 20-24—Owners move the in-bounds markers in to 23 yards, 21 inches from each sideline. Former location was 20 yards in from sideline. December 3—Raiders return to glory by capturing fifth AFC Western Division title in six seasons with a 21-19 victory against the Chargers in San Diego. December 17—Raiders boast winningest record of 1963-72 10-year period (94-36-10) with 10-3-1 finish. December 23—Controversial pass deflection on fourth down in final 22 seconds provides Pittsburgh with a 13-7 playoff decision over Raiders, who had taken 7-6 lead with 1:13 left to play.

1973

September 23—Largest Bay Area crowd to attend a pro game (74,121) fills California Memorial Stadium as Raiders stun Super Bowl Champion Miami, 12-7, on four George Blanda field goals. Dolphin win streak stopped at 18. December 16—Raiders down Denver Broncos, 21-17, to capture third consecutive AFC Western Division title and sixth in seven seasons. December 22—Oakland returns to AFC Championship Game with 33-14 playoff triumph against Pittsburgh. December 30—Miami wins third consecutive AFC title, topping Raiders, 27-10.

1974

April 25—Rule changes, culminating three years of study, are announced at NFL Owners' meeting in New York. Preseason and regular season games tied after regulation time will be allotted a single 15 minute or sudden death overtime. Goal posts moved to the end line, kickoffs are from the 35-yard line, missed field goals are returned to line of scrimmage or 20-yard line, whichever is farther from goal line; and members of a team kicking from scrimmage (punt or field goal) cannot cross line of scrimmage until ball is kicked. Offensive holding penalty, illegal use of hands and tripping infractions occurring in area of line of scrimmage and three yards beyond are reduced from 15 to 10 yards. Wide receivers blocking back toward the ball three yards from line of scrimmage cannot block below the waist. September 22—Raiders begin nine-game winning streak with 27-7 victory

over rival Kansas City. **November 18**—Oakland captures seventh AFC Western Division title after only 10 regular season games as Kansas City topples Denver in Monday night clash following Raiders 17-10 Sunday victory over San Diego. **December 14**—Raiders complete 1974 campaign with 27-23 victory over Dallas and best won-loss record in NFL (12-2). **December 21**—Miami's fourth consecutive Super Bowl appearance bid is ended as Raiders defeat the World Champions, 68-26, at the Oakland Coliseum in AFC Playoffs. **December 29**—Pittsburgh defeats Oakland, 24-13. and advances to Super Bowl.

1975

February 7—Long Island Athletic Club selects Al Davis as NFL Executive of the Year. March 17—Pro football owners meet in Honolulu. Rule changes include: Penalties for having an illegal player downfield and offensive pass interference are reduced from 15 to 10 yards. September 3—Jim Otto, last original Raider, retires after 15 years as the Raiders' starting center. September 22—Raiders snap Miami's 31-game Orange Bowl winning streak with a 31-21 Monday night victory. November 3—Raiders become pro football's all-time winningest team since 1960 with a victory over New Orleans to up its all-time record to 129-77-11, a winning percentage of .626. November 23—Raiders go into overtime for the first time in history, defeating the Washington Redskins, 26-23, at 7:13 of the extra period. November 30—Raiders clinch eighth AFC Western Division title in past nine seasons with a 37-34 overtime victory over Atlanta. December 21—George Blanda's second of four extra-point kicks against Kansas City made the 26-year veteran the first player in pro football history to score 2,000 points. December 28—Raiders advance to AFC title game with 31-28 win over Cincinnati at home.

1976

January 4—Raiders bow 16-10 at Pittsburgh in AFC Championship Game. March 15—Pro football owners meet in Coronado, Calif. Rule changes adopted include: Official coin toss moved to three minutes before kickoff; two 30-second time clocks will be placed in each end zone so fans can see how long it takes offense to put ball in play. March 30—Tampa Bay Buccaneers and Seattle Seahawks complete their selection of veteran players in NFL Expansion draft. Raiders losing Bob Moore, Harold Hart and Louis Carter. November 21—Raiders clinch ninth Western Division Championship in 10 years with 26-7 win over the Eagles in Philadelphia. December 12—With 24-0 victory over San Diego, Raiders conclude league season with 13-1 record, the best in pro football. December 18—Raiders defeat New England, 24-21, in AFC Playoff to advance to Conference Championship. December 26—Raiders win AFC Championship with impressive 24-7 win over Pittsburgh at home.

1977

January 9—Raiders defeat the Minnesota Vikings, 32-14, in Super Bowl XI at the Rose Bowl in Pasadena before a record crowd of 103,424, plus a world-wide television audience of over 130 million. January 10—Over 20,000 fans turn out at the Coliseum to greet World Champions on their return to Oakland. January 29—Raider Head Coach John Madden named the Washington Touchdown Club's Coach of the Year. March 5—AI Davis, Raiders managing general partner, named NFL Executive of the Year. March 29—At NFL meetings in Phoenix, owners vote to go to four preseason, 16 regular season game schedule in 1978; Seattle assigned to the AFC Western Division. June 8—Raiders players and staff receive World Championship rings. October 9—Raiders down Cleveland, 26-10, to win 17th consecutive game, a record topped only seven times in NFL history. December 11—Raiders clinch 10th playoff appearance in 11 years with 35-13 win over Minnesota in Coliseum. December 18—Raiders beat Kansas City, 21-20, to become first NFL team to win 150 league games since 1960. December 24—Raiders defeat Colts at Baltimore, 37-31, in second overtime period to win AFC Playoff and advance to Conference Championship. At 75 minutes and 43 seconds, this game was longest in Raider history and third longest played in NFL to date.

1978

January 1—Raiders lose, 20-17, at Denver in AFC Championship Game. March 13—NFL owners meet in Palm Springs. Rule changes adopted include: liberalized pass protection blocking, elimination of defenders bumping eligible pass receivers more than five yards downfield and the addition of a seventh game official. June 7—NFL owners vote to increase active rosters to 45 players. October 1—Raiders record in overtime games goes to 4-0 with 25-19 fifth-quarter win over Bears in Chicago. November 5—John Madden becomes 13th coach in NFL history to win 100 games as Oakland wins in Kansas City, 20-10. December 17—Raiders beat Minnesota Vikings in Coliseum, 27-20. to wrap up 14th consecutive winning season.

January 4—John Madden retires from football coaching after 12 years with Raiders — two as linebackers coach and 10 as head coach. February 8—Tom Flores named as head coach of the Oakland Raiders by Managing General Partner Al Davis. March 12—NFL owners meet in Honolulu. Rule changes adopted include: eliminating blocking below the waist on punt and kickoff returns, officials instructed to blow the play dead as soon as the quarterback is in the grasp of any tackler. Active roster for 1979 will be 45 players. May 11-Pete Banaszak retires after 13 seasons at running back for the Raiders. July 1—Cornerback Willie Brown retires after 12 seasons with Raiders and 16 seasons in the league. July 9-Raiders close season ticket sales at an all-time high of 51,825. July 28—Raiders play in Pro Football Hall of Fame Game for first time in Canton, Ohio, defeating Dallas, 20-13. September 2-New Head Coach Tom Flores gets his first league win as Raiders down the Rams, 24-17, at L.A. Coliseum. October 14-Raiders score 50 points for fifth time in team history, defeating Atlanta, 50-19, **December 3—**Raiders run Monday Night record to 13-1-1 with great comeback win against Saints in New Orleans, 42-35, **December 9**—Win over Cleveland, 19-14, earns Raiders 15th straight winning season, tying all-time NFL record set 35 years prior by Chicago. December 16—Raiders complete 1979 season having scored in 198 consecutive games.

1980

April 29—Raiders select BYU quarterback Marc Wilson, nation's leading passer, in first round of college player draft. August 2—Original Raider Jim Otto, starting center for 210 consecutive league games from 1960 through 1974, is inducted into Pro Football Hall of Fame in Canton, Ohio. September 7—Raiders open 21st season with 27-14 win over Chiefs in Kansas City. December 1—Raiders become first team in NFL history to earn 16 consecutive winning seasons. The 9-3 win over Denver runs Monday Night Football record to 16-1-1, best record in NFL. December 21—With a 33-17 victory over the N.Y. Giants, the Raiders concluded the league season with an 11-5 record, tied for first place in AFC West and entered the playoffs for the 11th time since 1967. Raiders now have scored in 214 consecutive league games. December 28—Raiders defeat Houston, 27-7, in AFC Wild Card Playoff.

1981

January 4—Raiders defeat Cleveland, 14-12, in AFC Playoff Game played in sub-zero weather to advance to Conference Championship. January 11—Raiders win AFC Championship against Chargers in San Diego, 34-27. January 25—Raiders win World Championship of Professional Football for second time in five years by downing Philadelphia Eagles, 27-10, in Super Bowl XV at the Superdome in New Orleans before a crowd of 75,500, plus a world-wide television audience of over 125 million. March 15—NFL owners meet in Hawaii. Rule changes adopted include prohibition against use of adhesive or slippery substances on the body, equipment or uniform of any player. April 28—With two first round draft choices for first time in club history, Raiders select Texas Tech defensive back Ted Watts and University of Washington offensive tackle Curt Marsh. August 1—Raider quarterback and place kicker George Blanda, leading scorer in both NFL and Raider history, is inducted into Pro Football Hall of Fame in Canton, Ohio. August 2—Raiders players and staff receive World Championship rings in ceremony at Kaiser Center. September 20—Raiders score in 217th consecutive game, downing Seattle, 20-10. December 7—Raiders down Pittsburgh, 30-27, to run Monday Night Football record to 18-1-1.

1982

April 27—Raiders select USC running back Marcus Allen, 1981 Heisman Trophy winner, in first round of draft. May 7—U.S. Federal District Court Jury unanimously finds for the Raiders and against the NFL on both the antitrust count and bad faith charges setting up court order to prevent Raiders from being illegally stopped from moving to Los Angeles. August 29—Los Angeles Raiders play first home preseason game in the L.A. Coliseum downing the Green Bay Packers, 24-3. September 12—Raiders open 23rd season with 23-17 win over defending Super Bowl Champion 49ers in San Francisco. November 22—After 57-day strike by NFL players, season resumes and Los Angeles Raiders finally play their first home league game, overcoming a 24-point deficit to defeat the San Diego Chargers, 28-24. December 12—Raiders down Chiefs in final seconds in Kansas City, 21-16, to clinch 17th winning season in last 18 years and earn 200th league win in club's history. December 18—Raiders record first million-dollar home league game gate in NFL history while downing the Rams, 37-31.

1983

January 2—In game added to original schedule as part of strike settlement, Raiders beat Chargers in San Diego, 41-34, to finish shortened 1982 league season with a league-best 8-1-0 record. Raiders win 10th Division Championship since 1967 and enter playoffs for the 12th time. **January**

8—Raiders triumph, 27-10, over Cleveland Browns in Coliseum in first round of playoffs and record 16th postseason game win since 1967. January 15—Record playoff gate established as 90,688 tickets issued for Raiders Coliseum playoff game against the Jets, won by New York, 17-14. Only 651 no-shows as home crowd of 90,037 is top non-Super Bowl attendance in recent years of NFL play. April 13—Federal District Court jury awards Los Angeles Raiders almost \$35,000.000 in compensatory damages from NFL for anti-trust and bad faith violations. Los Angeles Memorial Coliseum awarded nearly \$15 million in damages in same decision. April 26—Raiders select USC offensive tackle Don Mosebar in first round of college draft. May 5—Raiders hold their first workouts at new Los Angeles area facility in El Segundo during off-season rookie camp. May 19—Raider veterans have initial opportunity to utilize team's new facilities at first mini-camp held in Los Angeles. May 31-50,000 watt KRLA Radio becomes the flagship station of the expanding Raider Radio Network for 1983-85. July 15—Raiders open 1983 training camp at El Rancho Motel complex in Santa Rosa, July 22—California State Superior Court upholds the Raiders move to Los Angeles by ruling against City of Oakland and for the Raiders in Eminent Domain case heard in Monterey County. Court rules City does not have the right to acquire the Raiders through condemnation. August 6—Raiders begin 24th season of play in preseason opener against San Francisco in the L.A. Coliseum. September 4—Raiders open 24th season with 20-10 victory over Bengals in Cincinnati. September 17—E.W. McGah, courageous Raider General Partner and the only remaining original partner, who added stability and credibility to the franchise for three decades, dies at age 84. September 19—With 27-14 win over Miami in Coliseum. Raiders raise Monday Night Football record to an incredible 20-2-1. November 13—Raiders down Bills in final seconds in Buffalo, 27-24, to clinch 18th winning season in last 19 years.

1984

January 1—Raiders triumph, 38-10, over Pittsburgh Steelers in AFC Playoff Game before AFC record playoff crowd (92,434 tickets issued). January 8—Raiders down Seattle Seahawks, 30-14, before largest championship game crowd in AFC history (92,335 tickets issued) to win 11th conference championship. January 22-Raiders win World Championship of Professional Football for third time in eight years by defeating Washington Redskins, 38-9, in Super Bowl XVIII at Tampa Stadium in Tampa, Florida before crowd of 72,290 and a world-wide radio and television audience of over 125 million. January 24—World Champion Raiders presented with key to City of Los Angeles in ceremony on steps of City Hall before record crowd for sports celebration. February 28—Federal Court of Appeals upholds unanimous jury verdict for Raiders reached earlier in Federal District Court on both the anti-trust count and the bad faith charges. May 26-Raiders players and staff receive World Championship rings in ceremony at Beverly Hilton Hotel. July 16—California State Superior Court again upholds Raiders move to Los Angeles by ruling against City of Oakland and for the Raiders in Eminent Domain case. July 28—Former cornerback Willie Brown becomes third Raider player inducted into Pro Football Hall of Fame in Canton, Ohio. September 2—Raiders open 25th anniversary season with 24-14 win over Oilers in Houston. September 16—Raiders down Chiefs in Kansas City, 22-20, to earn Tom Flores his 50th league win since becoming head coach in 1979. October 28-92,469 tickets issued for game against Denver in the Los Angeles Memorial Coliseum sets all-time Raider record. November 5—United States Supreme Court upholds Raider victory in antitrust case against the NFL by refusing to alter previous favorable decisions for the Raiders made by United States Federal Court of Appeals panel and United States Federal District Court jury. November 25—Raiders down Indianapolis Colts, 21-7, in Coliseum to clinch 19th winning season in last 20 years. December 9—Raiders assured of postseason playoff berth for 14th time in last 18 years. December 10—With 24-3 win over Detroit in Pontiac Silverdome, Raiders raise Monday Night Football record to an unparalleled 22-3-1. December 22—Raiders lose, 13-7, at Seattle in AFC Wild Card Playoff Game.

1985

January 27—Eight Raiders play with victorious AFC All-Stars who down NFC, 22-14, in Pro Bowl in Honolulu. April 9—Raiders enter into agreement to hold preseason training camps in Oxnard. April 30—Raiders select Florida State wide receiver Jessie Hester in first round of college draft. July 18—Raiders open first Southern California preseason training camp in Oxnard. August 3—Raiders host first Family Day in Southern California before club record 12,000 fans at Oxnard High. September 3—Largest crowd in Los Angeles Chamber of Commerce sports banquet history turns out to honor Raiders prior to opening of season. September 8—Raiders open 26th season in Coliseum with 31-0 shutout of N.Y. Jets before largest first home crowd in team history. September 22—92,487 tickets issued for home game against San Francisco in the Los Angeles Memorial Coliseum sets all-time Raider ticket record and new NFL league game gate record. November 15—California State Court of Appeals rules in favor of the Raiders in the Eminent Domain case initiated by the City of Oakland. Court determines that Oakland's "proposed exercise of eminent domain power would violate the commerce clause of the U.S. Constitution." December 1—Raiders defeat Falcons, 34-24, in Atlanta to clinch 20th winning season in last 21 years. December

15—Raiders earn playoff berth for 15th time in last 19 years and fourth time in their four seasons in Los Angeles by downing Seattle, 13-3, in Coliseum. Win assures Raiders of 13th Western Division Championship or co-championship. **December 23**—With 16-6 win over Rams in Anaheim, Raiders raise league's best Monday night record to 24-3-1. Victory gives Tom Flores his 70th league game win in seven years as Raiders head coach.

1986

January 5—Raiders lose to New England, 27-20, in AFC Playoff Game before NFL postseason high of 89,289 in Coliseum. February 27—California State Supreme Court again upholds Raiders move to Los Angeles by refusing to alter previous favorable decision in State Court of Appeals for the Raiders and against City of Oakland in Eminent Domain case. April 29—Raiders select University of Pittsburgh defensive end Bob Buczkowski in first round of college draft. June 11—George Anderson, Raider head trainer since 1960, inducted into National Athletic Trainers' Association Hall of Fame. June 30—U.S. Supreme Court upholds Raiders move to Los Angeles by refusing to alter prior series of favorable decisions in California state courts for Raiders and against City of Oakland in Eminent Domain case. October 12—Raiders defeat Seattle, 14-10, to record 200th league victory against an AFC team. November 2—Raiders set all-time club single game record with 92,496 tickets issued for home game against Denver. November 16—Raiders down Cleveland, 27-14, to win 50th league game since relocation to Los Angeles in 1982.

1987

January 24—Former offensive guard Gene Upshaw becomes fourth Raider voted into Pro Football Hall of Fame, joining center Jim Otto, quarterback-kicker George Blanda and cornerback Willie Brown. April 28—Raiders select Missouri offensive tackle John Clay in first round of college draft. July 22—Raiders open new training camp headquarters at Radisson Hotel in Oxnard. August 8—Former Raider offensive guard Gene Upshaw inducted into Pro Football Hall of Fame in ceremony at Canton, Ohio, with presentation speech made by Raider Owner-Managing General Partner Al Davis. September 13—Raiders open 28th league season with 20-0 shutout victory against Packers in Green Bay. November 30—Raiders become first NFL team to win 250 league games since 1960 by defeating Seattle, 37-14. Win raises Raiders Monday Night Football record to league-best 25-5-1. December 27—Ticket count of 86,011 for Raiders home game against Chicago is tops in NFL for 1987.

1988

January 20—Tom Flores retires as Raiders head football coach after nine years and 91 wins including two World Championships. January 30—Former wide receiver Fred Biletnikoff becomes fifth Raider voted into Pro Football Hall of Fame. February 29—Mike Shanahan named as head coach of the Raiders. April 24—Raiders have three first round draft choices for first time in club history, select Notre Dame wide receiver Tim Brown, University of Tennessee cornerback Terry McDaniel and University of Illinois defensive end Scott Davis. July 30—Former Raider wide receiver Fred Biletnikoff inducted into Pro Football Hall of Fame in ceremony at Canton, Ohio with presentation speech made by Raider Owner-Managing General Partner Al Davis. September 26—Raiders defeat Broncos in overtime, 30-27, in Denver to run Monday Night Football record to 26-5-1. November 16—Raiders agree to settlement offer for damages from City of Oakland to complete victory in Eminent Domain case that began in 1980. December 18—Final game loss to Seahawks in Coliseum prevents Raiders from winning AFC Western Division title and being in playoffs.

1989

January 21—Former 15-year offensive tackle Art Shell becomes sixth Raider voted into Pro Football Hall of Fame, joining teammates center Jim Otto, quarterback-kicker George Blanda, cornerback Willie Brown, guard Gene Upshaw and wide receiver Fred Biletnikoff. March 4—Raiders agree to settlement offer for damages from National Football League to complete Federal Anti-Trust case won by Raiders over right to relocate. April 23—Raiders use second round choice obtained in draft-day trade with Dallas Cowboys to select Penn State guard Steve Wisniewski as Raiders top pick in 1989 college player draft. August 5—Former Raider offensive tackle Art Shell inducted into Pro Football Hall of Fame in ceremony in Canton, Ohio with presentation speech made by Raider Owner-Managing General Partner Al Davis. October 3—Art Shell named as head coach of Raiders, replacing Mike Shanahan who was released the previous day. October 9—Art Shell records first win as head coach with 14-7 victory over N.Y. Jets in Giants Stadium to run Monday Night Football record to 27-6-1. December 3— Raiders defeat Denver Broncos, 16-13, in overtime before 90,016, largest ticket count in NFL in 1989.

1990

January 27—Ted Hendricks, who wore the Silver and Black from 1975-83, becomes seventh Raider voted into Pro Football Hall of Fame. April 22—Raiders select Arizona defensive end Anthony

Smith in first round of college draft. **August 4**—Ted Hendricks inducted into Pro Football Hall of Fame in ceremony in Canton, Ohio, with presentation speech made by Raider Owner Al Davis. **August 5**—Raiders play New Orleans Saints in historic Wembley Stadium in London in first Raider preseason game ever in a foreign country. **September 9**—Raiders open 31st season and ninth in Los Angeles with 14-9 win over Denver Broncos in the L.A. Memorial Coliseum for the Silver and Black's 150th home league game victory. **December 10**—Win over Detroit, 38-31, in Pontiac Silverdome earns Raiders their 275th league game victory — most by any NFL team since 1960. **December 30**—Win over San Diego Chargers, 17-12, in Coliseum earns Raiders their 14th AFC Division Championship and 16th season in the playoffs.

1991

January 13—Raiders defeat Cincinnati Bengals, 20-10, to record 20th postseason victory. Coliseum ticket count of 92,488 is largest in NFL for the 1990 season. April 21—Raiders select University of Southern California quarterback Todd Marinovich in first round of college player draft. May 24—Raider Owner Al Davis presented first NFL Players Association Award of Excellence "for his contributions to the men who played the game." August 4—Raiders pay first visit to Japan to play preseason game against the Miami Dolphins. September 29—Raiders defeat San Francisco, 12-6, before 92,488 at Los Angeles Memorial Coliseum, top ticket count in NFL for 1991.

1992

January 25—Raiders Owner-Leader Al Davis voted into Pro Football Hall of Fame. February 2—Eight Raider players, as many as any other NFL team, play in Pro Bowl in Honolulu. April 26—Raiders select Clemson defensive lineman Chester McGlockton in first round of draft. August 1—Raiders Owner-Leader Al Davis inducted into Pro Football Hall of Fame in ceremony in Canton, Ohio, with presentation speech made by former Raiders head coach and TV analyst John Madden. August 8—Los Angeles Raiders begin second decade of play since relocating from Oakland on the road with preseason game against the 49ers in San Francisco.

1993

February 7—Raider cornerback Terry McDaniel, who along with defensive lineman Howie Long represented the Raiders, scoops up fumble and returns it 27 yards for touchdown to lead AFC over NFC in Pro Bowl in Honolulu. February 17—Renovation begins on Los Angeles Memorial Coliseum to provide more "intimate" facility for Raiders and their fans. Stadium capacity will be reduced from NFL-high 92,488 to 67,800. April 25—Raiders select Texas A&M safety Patrick Bates in the first round of college player draft. September 5—Raiders play first game in renovated Coliseum, beating Minnesota Vikings, 24-7, in 1993 NFL league season opener.

1994

January 2—In front of a sellout crowd of 67,800 at the Coliseum, the Raiders overcome a 17-point fourth quarter deficit to beat Denver, 33-30, in overtime to qualify for the playoffs for the 18th time. January 9—The Raiders, in front of another sellout at the Coliseum, beat Denver for the third time during the 1993 season in the AFC Wild Card Playoff, 42-24. January 15—The Raiders, playing in sub-zero temperatures in Buffalo, narrowly lose to the Bills, 29-23, falling one win short of the AFC Championship Game. April 24—The Raiders select Michigan State linebacker Rob Fredrickson in the first round of the 1994 college player draft. July 31—The Silver and Black travel overseas for their third American Bowl in five years to play in Barcelona, Spain against Denver. The game was played in Montjuic Stadium, the site of the opening and closing ceremonies of the 1992 Summer Olympics.

1995

February 2—Mike White becomes 10th head coach in 35-year history of the Raiders, replacing Art Shell. April 22—The Raiders select University of Washington running back Napoleon Kaufman in the first round of the 1995 draft. June 23—Letter of intent is signed between the Raiders and the Oakland Coliseum. August 7—Agreement is signed during ceremony held in locker room at Oakland-Alameda County Coliseum. Coliseum representatives declared a sold out stadium for 1995 and Board President George Vukasin stated that the Raiders will enjoy "sellouts" for decades to come. August 12—Raiders play first home preseason game after relocating to Oakland against St. Louis Rams at Oakland-Alameda County Coliseum. September 3—Raiders kick off their 23rd league season in Oakland with a 1995 home opener against defending AFC Champion San Diego Chargers.

1996

March 27—Raiders announce plans to hold summer training camp in Napa, Calif. with team being housed at the Napa Marriott Hotel and practices held on the grounds of the adjacent Redwood Middle School. April 20—The Raiders select Ohio State tight end Rickey Dudley in the first round

of the 1996 draft. **June 17**—Raiders move into Alameda facility, just one mile from the team's old training facility on Doolittle Drive. "This is the final step in a tremendous process of relocating the organization. This state-of-the-art facility will provide the Raiders organization a positive, winning environment. When completed, this facility will be the finest in all of professional sports and will provide a solid base for years to come, as the true greatness of the Raiders is in its future." **July 12**—Raiders open training camp in Napa. **July 27**—Raiders open 1996 preseason vs. Cowboys in Dallas. **September 1**—Raiders open their 37th league season of pro football with inaugural league contest in Baltimore vs. Ravens. **September 15**—Raiders open 1996 home league schedule against Jacksonville in newly-renovated Oakland-Alameda County Coliseum.

1997

January 25—Former defensive back Mike Haynes becomes the ninth Raider voted into Pro Football Hall of Fame. January 30—Raiders name Joe Bugel — whose coaching career has spanned four decades — as head coach. Bugel, 56, becomes the 11th head coach in the organization's 37 years of professional football competition. Bugel is a veteran with over 30 years of coaching, including 21 in the NFL and the last two with the Silver and Black as the team's assistant head coach/offense. February 2—Three Raiders play in Pro Bowl in Honolulu: wide receiver Tim Brown, cornerback Terry McDaniel and defensive tackle Chester McGlockton. March 31-The Raiders moved up eight spots in the first round of the NFL Draft, acquiring the second overall selection in a trade with the New Orleans Saints. April 19-Raiders select USC defensive lineman Darrell Russell in the first round of the 1997 NFL Draft. May 8-The Silver and Black and Susquehanna Radio Corp. announce that Raider games will be carried on "The Ticket," 1050 AM, the Bay Area's newest all-sports radio station. July 19-Raiders open second year of training camp in Napa. July 26—Former Raider cornerback Mike Haynes inducted into Pro Football Hall of Fame in ceremony in Canton, Ohio, August 31—Silver and Black open their 38th league season of pro football and 25th year as Oakland Raiders with inaugural league contest vs. the Tennessee Oilers in Memphis. September 8—Raiders open 1997 home league schedule on Monday Night against Kansas City Chiefs at the Oakland- Alameda County Coliseum. December 21—Tim Brown passed Pro Football Hall of Famer Fred Biletnikoff for the top spot on the Raiders all-time receiving list after catching a 20-yard pass from Jeff George in the first quarter of Raiders-Jacksonville contest. Biletnikoff, the Raiders receivers coach, had 589 career catches. Brown also set a Raiders record for receptions in a single game against Jacksonville with 14, breaking his own record of 12 on Nov. 19, 1995 against Dallas.

1998

January 22—Jon Gruden named as head coach of the Oakland Raiders. Gruden, 34, becomes the youngest head coach employed in the NFL and the third-youngest in the history of the Silver and Black. Raiders Owner Al Davis was 33 when he was named head coach and general manager in 1963 while John Madden was 32 when he was promoted to head coach in 1969. February 1—Three Raiders play in Pro Bowl: wide receiver Tim Brown, defensive tackle Chester McGlockton and guard Steve Wisniewski. April 19—Raiders select Michigan defensive back Charles Woodson with the fourth overall pick in the 1998 draft. Woodson is the first primarily defensive player to ever win the Heisman. The Raiders made a draft day trade to acquire Tampa Bay's first round pick and select Florida tackle Mo Collins. July 21— Raiders open training camp in Napa. August 8—Raiders open 1998 preseason in Dallas vs. Cowboys. September 6—Raiders open league season on the road with Sunday night contest in Kansas City against Chiefs. December 26—Raiders play regular season finale vs. their season opening opponent, Kansas City, this time at Network Associates Coliseum.

1999

February 7—Two Raider players — second-year defensive tackle Darrell Russell and rookie cornerback Charles Woodson — play in the NFC-AFC Pro Bowl in Honolulu. April 17—Raiders select University of Georgia offensive lineman Matt Stinchcomb in the first round of the NFL Draft. July 23—Raiders open training camp in Napa, Calif. August 7—Raiders open 1999 preseason in St. Louis vs. Rams. Former Raider running back Eric Dickerson is inducted into Pro Football Hall of Fame in ceremony in Canton, Ohio. September 12—Raiders open 40th regular season in Green Bay vs. Packers.

2000

February 6—Three Raider players, quarterback Rich Gannon, defensive tackle Darrell Russell and cornerback Charles Woodson, play in the NFC-AFC Pro Bowl in Honolulu. Another Raider, Tim Brown, was voted to his eighth Pro Bowl (which ties a Raiders record) but did not play. April 15—Raiders select Florida State placekicker Sebastian Janikowski in the first round of the NFL Draft. July 21—Raiders open training camp in Napa. July 29—Former Raider greats Howie Long and Ronnie Lott inducted into Pro Football Hall of Fame in Canton, Ohio ceremony. August 5—Raiders

open 2000 preseason in St. Louis vs. Super Bowl champion Rams. **September 3**— Raiders open 41st regular season at home vs. San Diego Chargers.

2001

January 6—Raiders, AFC West Champs and following a bye, defeat Miami Dolphins 27-0 in Divisional Playoff game at Network Associates Coliseum. January 14—Raiders host AFC Championship Game vs. Baltimore Ravens. February 4—Four Raider players — quarterback Rich Gannon, cornerback Charles Woodson, and offensive linemen Lincoln Kennedy and Steve Wisniewski — play for victorious AFC in Pro Bowl at Honolulu that was coached by Jon Gruden and his Raiders assistants. Gannon is also named the game's MVP. April 21—Raiders select Florida State defensive back Derrick Gibson in the first round of the NFL Draft. July 20—Raiders open training camp in Napa. August 4—Raiders open 2001 preseason vs. Dallas Cowboys at Network Associates Coliseum. August 27—Raiders face Cowboys in Monday Night American Bowl preseason contest in Mexico City. September 9—Raiders open 42nd regular season in Kansas City vs. Chiefs.

2002

January 12—Raiders, AFC West Champs for the second straight year, defeat New York Jets, 38-24, in Wild Card Playoff game at Network Associates Coliseum. January 19-Raiders lose controversial Divisional Playoff Game to New England Patriots, 16-13, in overtime. February 9—Five Raider players — wide receiver Tim Brown, quarterback Rich Gannon, cornerback Charles Woodson, offensive lineman Lincoln Kennedy and punter Shane Lechler - play for victorious AFC in Pro Bowl at Honolulu. Gannon is named the game's MVP for the second straight year. March 12—Offensive Coordinator Bill Callahan is named as the 13th head coach in Raiders history. April 20—Raiders select Miami defensive back Phillip Buchanon and Northwestern linebacker Napoleon Harris in the first round of the NFL Draft, July 25— Raiders open training camp in Napa, August 3—Raiders Legend Dave Casper is inducted into Pro Football Hall of Fame in ceremony at Canton. Ohio. August 9—Raiders open 2002 preseason against Cowboys in Dallas. September 8—Raiders open 43rd regular season of pro football competition against the Seattle Seahawks at Network Associates Coliseum. September 15—Rich Gannon sets an NFL record for most completions in non-overtime game with 43 during 30-17 win at Pittsburgh. September 29—With 151 yards during 52-25 win over Tennessee. Jerry Rice becomes the NFL's all-time leader in yards from scrimmage. In same game, Rod Woodson returns interception 82 yards for score to become NFL leader for most career interception return yards. November 11—Rich Gannon sets NFL record for consecutive completions with 21 during 34-10 win at Denver. November 17-Tim Brown breaks Gene Upshaw's Raiders record for most games played in Silver and Black (217). November 24—Raiders reach 400-win mark in regular and postseason contests with 41-20 win over Arizona. December 2—Tim Brown joins Raiders teammate Jerry Rice and Cris Carter as only the third player in NFL history to catch 1,000 passes during 26-20 win over N.Y. Jets. December 22—Raiders clinch third straight AFC West title with 28-16 win over Denver. After connecting on 18 passes in that game, Rich Gannon sets new NFL single season completions record (404).

2003

January 19—Raiders record 25th postseason victory — most of any AFC team — in 41-24 win over Tennessee for AFC Championship before second-largest crowd (62,544) in Oakland postseason history. January 26—Raiders become only team in pro football history to play in Super Bowls in four different decades with appearance in Super Bowl XXXVII in San Diego. February 2—Four Raiders — quarterback Rich Gannon, tackle Lincoln Kennedy, wide receiver Jerry Rice and safety Rod Woodson — play in Pro Bowl in Honolulu. April 19—Raiders select defensive back Nnamdi Asomugha and defensive lineman Tyler Brayton in the first round of the 2003 NFL Draft. September 7—Raiders open 44th season in a nationally televised game at Tennessee against the Titans.

2004

January 26—The Raiders name Norv Turner head coach. January 31—Bob Brown was selected for induction into the Pro Football Hall of Fame. April 24—Raiders select offensive tackle Robert Gallery in the first round of the 2004 NFL Draft. May 7—The Raiders accept an offer to have its 2004 games broadcast on KSFO 560 AM, the Bay Area's Talk Leader. KSFO, the popular Bay Area talk radio station, will serve as the anchor for the multi-state, multi-station Raiders Radio Network. Raider broadcasts will include extensive pre-and postgame shows as well as Raider-specific programming during the week. July 30—Raiders open training camp in Napa. August 7—Bob Brown becomes 15th Raider to be inducted into the Pro Football Hall of Fame. August 14—Raiders open preseason play on road vs. San Francisco 49ers. September 12—Raiders begin 45th season of pro football competition with regular season opener against Steelers in Pittsburgh. September 19—Raiders begin home slate vs. Buffalo.

2005

February 12—Defensive end Derrick Burgess, among the top free agent acquisitions in the NFL, represents the Raiders in the Pro Bowl. Burgess led the NFL in sacks with a team-record 16. April 24—Raiders select cornerback Fabian Washington in the first round of the 2005 NFL Draft. July 28—Raiders open training camp in Napa. August 13—Raiders open preseason play on road vs. San Francisco 49ers. September 8—Raiders begin 46th season of pro football competition with regular season opener vs. Patriots in New England in Thursday night NFL inaugural contest for 2005. September 18—Raiders begin home slate against Kansas City.

2006

February 10—Pro Football Hall of Famer Art Shell returns for his second stint as Raiders head coach. April 29—Raiders select University of Texas defensive back Michael Huff in the first round of the 2006 NFL Draft. July 24—Raiders open training camp in Napa. August 5—John Madden, former Raiders head coach and leading pro football television analyst, inducted into the Pro Football Hall of Fame with presentation speech made by Raider Owner Al Davis. August 6—Raiders open preseason play in Hall of Fame game vs. Philadelphia in Canton, Ohio. September 11—Raiders begin 47th season of pro football competition with regular season opener vs. San Diego Chargers in nationally televised prime time-contest on ESPN at McAfee Coliseum in Oakland.

2007

January 23—Lane Kiffin introduced as new Raiders head coach. April 28—Raiders select LSU quarterback JaMarcus Russell with the first overall pick in the 2007 NFL Draft. July 26—Raiders open training camp in Napa. August 11—Raiders open preseason vs. Arizona Cardinals at McAfee Coliseum in Oakland. September 9—Raiders begin 48th season of pro football competition with regular season opener vs. Detroit Lions at McAfee Coliseum. December 2—Raiders record 400th all-time regular season victory with 34-20 win over Denver Broncos at McAfee Coliseum.

2008

April 26—Raiders select Arkansas running back Darren McFadden in the first round of the 2008 NFL Draft. July 24—Raiders open training camp in Napa. August 8—Raiders open preseason vs. San Francisco 49ers at McAfee Coliseum in Oakland. September 8—Raiders begin 49th season of pro football competition with regular season opener on Monday Night vs. Denver Broncos at McAfee Coliseum. September 30—Tom Cable introduced as Raiders interim head coach. October 19—Sebastian Janikowski sets a franchise and NFL overtime record by kicking a 57-yard field goal to beat the New York Jets, 16-13. November 9—Sebastian Janikowski becomes Raiders all-time scoring leader, surpassing Pro Football Hall of Famer George Blanda's franchise mark of 863 career points.

2009

February 4—Raiders name Tom Cable permanent head coach. February 8—Cornerback Nnamdi Asomugha and punter Shane Lechler represent the Raiders at the Pro Bowl. April 26—Raiders select Maryland wide receiver Darrius Heyward-Bey in the first round of the 2009 NFL Draft. July 29—Raiders open training camp in Napa. August 8—Former Raiders safety Rod Woodson inducted into the Pro Football Hall of Fame. August 13—Raiders open preseason vs. Dallas Cowboys at Oakland-Alameda County Coliseum. September 14—Raiders begin 50th season of pro football competition with regular season opener on Monday Night vs. San Diego Chargers at Oakland-Alameda County Coliseum. December 27—Sebastian Janikowski sets a Raiders record with a 61-yard field goal at Cleveland, marking the third-longest field goal in NFL history.

2010

January 3—Sebastian Janikowski reaches 1,000 career points with a 39-yard field goal against the Baltimore Ravens. January 31—Cornerback Nnamdi Asomugha, long snapper Jon Condo and punter Shane Lechler represent the Raiders at the Pro Bowl. March 31—Raiders announce multi-year agreement with CBS RADIO San Francisco's Live 105 (105.3 KITS-FM) and KFRC-AM 1550 to broadcast all preseason, regular season and postseason games. April 22—Raiders select Alabama linebacker Rolando McClain in the first round of the 2009 NFL Draft. July 28—Raiders open training camp in Napa. August 7—Former Raiders wide receiver Jerry Rice inducted into the Pro Football Hall of Fame. August 12—Raiders open preseason against the Dallas Cowboys on the road. September 12—Raiders begin 51st season of pro football competition at Tennessee. September 19—Raiders open home slate against St. Louis Rams at Oakland-Alameda County Coliseum.

RAIDERS RADIO NETWORK

The Oakland Raiders announced a multi-year agreement in March for CBS RADIO San Francisco's LIVE 105 (105.3 KITS-FM) to broadcast play-by-play coverage of the team's preseason, regular season and postseason games. Listeners can hear the games on-air and in HD quality through HD Radio receivers in the Bay Area.

In addition to LIVE 105's coverage, CBS RADIO San Francisco's KFRC-AM 1550 will simulcast games. The station will offer listeners a wealth of Raiders-related content, including extensive pre- and postgame programming designed to both entertain and engage the Raider Nation

LIVE 105



The exclusive agreement was negotiated by Compass Media Networks, owner and syndicator of the broadcast rights for all Oakland Raiders English language broadcasts.

Greg Papa returns for his 14th season broadcasting the Silver and Black. Papa currently hosts the "Chronicle Live" television show on Comcast SportsNet Bay Area and has previously served as the radio and television voice of the Oakland Athletics and San Francisco Giants. Papa got his start in broadcasting in 1984 as the Indiana Pacers back-up announcer and in 1986, did play-by-play for the Golden State Warriors.

Papa will once again team up with former Raiders quarterback and Head Coach Tom Flores. Flores is one of only two people in NFL history to have a Super Bowl ring as a player, assistant coach and head coach. He earned his rings as a reserve quarterback with the Kansas City Chiefs in Super Bowl IV, as a Raiders assistant coach in Super Bowl XI and as a head coach of the Silver and Black in Super Bowls XV and XVIII.

Raiders Legends George Atkinson and David Humm will again collaborate on the pre and postgame shows.



GREG PAPA



TOM FLORES



GEORGE ATKINSON



DAVID HUMM

RAIDERS RADIO NETWORK AFFILIATES

CALIFORNIA KITS 105.3 FM San Francisco Flagship KFRC 1550 AM

KTKZ 1380 AM Sacramento KNRO 1670 AM Redding KRKC 1490 AM King City KMJ 105.9 FM Fresno KLAA 830 AM Los Angeles KHKK 104.1 FM Modesto KDJK 103.9 FM Merced KVTA 1520 AM Ventura KAHI 950 AM Auburn KXTK 1280 AM San Luis Obispo KVON 1440 AM Napa KPSI 920 AM Palm Springs KXFX 101.7 FM Santa Rosa

ARKANSAS

KASR 92.7 FM Little Rock

IDAHO

KFXD 630 AM Boise

NEBRASKA

KOIL 1180 AM Omaha

NEVADA

KOWN 720 AM Las Vegas

NEW HAMPSHIRE

WKXL 1450 AM Concord

NEW MEXICO

KBZU 96.3 FM Alburquerque

OREGON

KUIK 1360 AM Portland

PENNSYLVANIA

WQWK 1450 AM State College

UTAH

KACP 570 AM Salt Lake City

HAWAII

KHNR 690 AM Honolulu

RAIDERS SPANISH RADIO

Rico and Fernando Arias call the action on KZSF 1370 AM— "La Kaliente"— the official flagship Spanish radio station for the Oakland Raiders 2010 season.



La Kaliente is a full-power radio station based in San Jose and covers the entire Bay Area. One of the most listened to radio stations in the Bay Area for its variety of programming, air personalities and its format content which is Hispanic Regional Mexican, La Kaliente has almost 100 hours of sports shows per month, plus talk shows and music. La Kaliente is also the official station of Chivas Mexican Championship Soccer Team, broadcasting all of their games live directly from Mexico.

Rico returns for his sixth season and second stint of broadcasting Raiders football in Spanish. He previously served as radio broadcaster in Spanish for Raider games from 2001-05. The Mexico City native played football for 10 seasons as a defensive end in both high school and at the University of Mexico, where he graduated with a degree in Sports Medicine. He also served as an assistant coach at the high school level in México City for two seasons and as a high school head athletic trainer for one season. Rico also served as an athletic trainer for a semi-professional soccer team based in San Francisco. In addition, Rico previously was on the Spanish radio broadcasting team for the San Francisco 49ers.

Arias is a longtime Bay Area resident and native of Guanajuato, Mexico. He attended high school in México City and went to college at City College of San Francisco. Arias has

a broad array of broadcasting experience, having served as a radio personality in the Bay Area for KIQI and as a sports anchor on television for KBI, Channel 30. Arias, who has worked a number of Raiders games, also served as commentator for football with the San Francisco 49ers and for baseball with the Oakland Athletics. He also has broadcast NFL games in SAP for CBS, was an entertainment reporter and has interviewed celebrities such as Ricky Martin and Placido Domingo.







AMBROSIO RICO

RAIDERS IN NAVAJO


he Oakland Raiders will broadcast one 2010 home game in Navajo through an agreement with KTNN 660 AM. The Raiders have had 11 games broadcast in Navajo over the past five seasons and will continue the tradition during the 2010 campaign.



The first Raider game to be broadcast in Navajo was in 2005 and was the first of two home contests featured that season. After two home games were again broadcast in 2006, an all-time high four games were broadcast live in Navajo from the Oakland-Alameda County Coliseum in 2007. Two games were broadcast by KTNN in 2008 and last season's contest against Kansas City was the 11th Raider home game to be covered in Navajo. The date and opponent for the 2010 broadcast will be announced early in the season

KTNN, "The Voice of the Navajo Nation," broadcasts a 50,000-watt clear channel signal from its Window Rock, Ariz. studio that reaches the entire western United States and Northern Mexico.

RAIDERS TV



JIM PLUNKETT AND GREG PAPA

Ilver and Black Productions, the Raiders Emmy Award-winning in-house television production operation, provides viewers with innovative, cutting edge and behind-the-scenes content devoted solely to The Oakland Raiders. Two dynamic television shows air in the Bay Area as well as in additional television outlets throughout California, Oregon, and Nevada. These shows feature the per-

RAIDERS TELEVISION NETWORK

KTVU/KICU (Bay Area): Fox KAME (Reno): Fox KCRA (Sacramento): NBC KERO (Bakersfield): ABC KMVU (Medford, Ore.): Fox KTLA (Los Angeles): CW KVMY (Las Vegas): NBC KOTR (Monterey): CW Comcast SportsNet California

sonalities that make up the NFL's most dynamic organization.

In 2010, popular radio personality JT the Brick will again join the Raiders television broad-casting team for the preseason. JT the Brick will be joined with The Voice of the Oakland Raiders, Greg Papa, two-time Super Bowl-winning Head Coach Tom Flores, Super Bowl XV MVP Jim Plunkett and Super Bowl XI-winning defensive back George Atkinson. The cast will not only provide inside analysis of the Raiders as they make final preparations for the season, but relive the great moments in Raiders history that make up the fabric of this organization.

"The Silver and Black Show" consists of an in-depth, comprehensive, week-by-week analysis of the Raiders throughout the 2010 NFL season. The show also offers a retrospective look at the previous week's Raider game and a breakdown of the upcoming contest with a look at the matchups. Features on players past and present are part of the cutting-edge program profiling the Silver and Black. Papa hosts the half-hour show alongside Plunkett.

"The Raiders Report" is a half-hour show which combines analysis and a behind- thescenes look at the Oakland Raiders hosted by JT the Brick with further analysis from Papa and Plunkett. "The Raiders Report" focuses on extensive, in-depth pieces featuring the Team of the Decades. Both shows originate from Silver and Black Productions state-of-the-art production facility located within the Raiders 100,000-square foot Alameda facility. Archived episodes can be found online at www.raiders.com.

RAIDERS.COM



he Raiders were one of the first professional sports teams to launch an official web site when the team went online in 1995. Since then, the site has evolved into one of the top online destinations in sports.

Raiders.com also offers original and translated content in Spanish, Chinese, German, Japanese and Tagalog. The official web site of the Silver and Black is the first and only official team web site in the NFL to offer original content in six different languages.

Raiders.com continues to provide exclusive video interviews, comprehensive photography, official press releases, transactions, player bi-




ographies, profiles on current and former players and team personnel, press conference video and more.

During games, fans can access the Raiders.com Game Center and check out live updates, view action photos and listen to a live audio stream from the Raiders flagship radio station — Live 105 (KITS, 105.3 FM). Comprehensive game recaps, postgame press conferences and complete game statistics are available after each game.

In addition, complete NFL Draft, team mini-camp, training camp and Raiderette coverage can be found at www.raiders.com. In 2010, The Official Web Site of The Oakland Raiders — www.raiders.com — will continue to use cutting edge technology to provide the Raider Nation with news, information, team history and entertainment, offering visitors an in-depth, state-of-the-art look at the Silver and Black.

THE RAIDER IMAGE



HE RAIDER IMAGE, LLC (The Image) is the official team shop of The Oakland Raiders. All stores are owned and operated by The Oakland Raiders out of the team's headquarters in Alameda. The Image began as a retail catalog while the team was in Los Angeles.

In addition, The Image currently operates 13 brick and mortar locations throughout California. The Raider Image online store opened for business in September 1999 on the Raiders official web site, Raiders.com.

The Image e-commerce store provides the best selection of Raider merchandise to Raider fans around the world. In August 2000, the Raiders followed up their Internet success with their first store located in Southland Mall in Hayward, giving Bay Area fans an opportunity to shop in a store dedicated to Raiders merchandise.

There are four Bay Area Raider Image locations — including Hegenberger Gateway in Oakland, Oakridge Mall in San Jose, Sunvalley Mall in Concord and Southland Mall in Hayward. The Image has also expanded outside of the Bay Area with stores in Arden Fair Mall in Sacramento, Fashion Fair Mall in Fresno, Weberstown Mall in Stockton, Solano Mall in Fairfield and Roseville Galleria in Roseville. To serve our Southern California fans, locations were opened at Montebello Town Center, Ontario Mills and Moreno Valley Mall. In addition, The Image added a new twist with the June 2003 opening of its Signature Store at Universal City Walk in Universal City.

The successful chain of stores will continue to expand to meet the growing needs of Raider fans around the world.

For more information, please contact: www.raiders.com 1-800-RAIDERS

The Raider Image Southland Mall, Hayward 510-783-9100

The Raider Image Sunvalley Mall, Concord 925-687-3600

The Raider Image Arden Fair, Sacramento 916-922-4300

The Raider Image Westfield Solano Shopping Center, Fairfield 707-421-2724

The Raider Image
The Shops at
Montabello,
Montebello
323-725-7600

The Raider Image Universal Studio City Walk, Universal City* 818-763-4000

The Raider Image Ontario Mills, Ontario 909-476-3800

The Raider Image Weberstown Mall, Stockton 209-475-9100

The Raider Image Westfield Oakridge Shopping Center, San Jose 408-578-7000

The Raider Image Hegenberger Gateway Retail Center, Oakland 510-632-0202

The Raider Image Fashion Fair, Fresno 559-226-5064

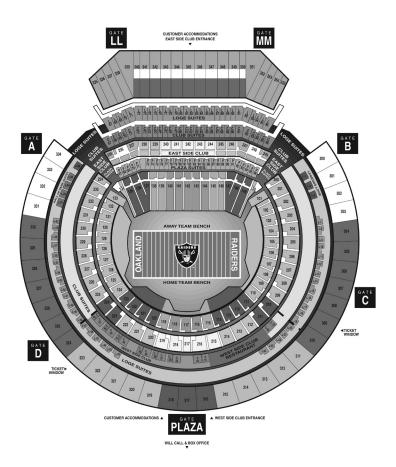
The Raider Image Moreno Valley Mall, Moreno Valley 951-571-0057

The Raider Image Westfield Galleria at Roseville, Roseville 916-791-0109

 * — Raiders Signature Store

TICKET INFORMATION

For ticket and suite information, call 1-800-RAIDERS or visit www.raiders.com



RAIDERS TRAIN IN NAPA

he Oakland Raiders are now in their 15th year of summer training in Napa, Calif. The Raiders are housed at the Napa Valley Marriott Hotel and Conference Center with practice sessions held at the adjacent Redwood Middle School.

The state-of-the-art facility located in the Napa Valley has two, 100-yard practice fields with an additional 50-yard field.

The Raiders summer training facility also consists of a 10,000-square foot field house that includes locker rooms, showers, training and equipment quarters. There's an additional 3,000-square foot outdoor weight training area.

The facilities serve the Raiders during the summer training camp period and are available for Napa youth activities and other community functions during the year.

MEDIA INFORMATION

OAKLAND RAIDERS P.R.: 510-780-3028 P.R. FAX: 510-864-5160 PRESS BOX: 510-567-0702, 0703 VISITING P.R.: 510-567-0704

PRESS BOX FAX: 510-382-1520

CREDENTIAL REQUESTS: Credential requests will be honored only for working media on specific assignment for a recognized news or sports organization. Credentials will not be issued to freelance writers or photographers unless requested by a recognized news or sports organization. All credential requests must be issued to the Raiders Public Relations Department. The credential request can be faxed or emailed to raiderspr@raiders.com on outlet letterhead. Please mail any requests to: 2010 MEDIA CREDENTIALS, c/o Oakland Raiders, 1220 Harbor Bay Parkway, Alameda, Calif. 94502 or faxed to 510-864-5160. Media headshots can be emailed to raiderspr@raiders.com. All season-long requests must be received by Aug. 9, 2010 and all game-by-game requests must be received by Noon on the Monday prior to each home game.

PARKING: Media parking is limited. Every effort will be made to accommodate requests for parking passes, but parking cannot be provided for all credentialed media. The appropriate parking pass will be required for access to stadium parking. TV trucks which provide satellite, uplink or microwave functions will need to make prior arrangements with Ron Little (ronlittle@coliseum.com) at the Oakland-Alameda County Coliseum at 510-383-4817 to secure locations.

MEDIA WILL CALL: The Media Will Call booth is located in a kiosk on the east side of the "F" parking area. Each media member must pick up their own individual credential and present corresponding photo identification. Photographers and videographers can retrieve appropriate sideline vests at the booth. Media Will Call will open three hours before the scheduled kickoff.

MEDIA ENTRANCE: The Media entrance is located on the Plaza Level between the West Side Club and West Side Customer Accommodations and will be clearly marked. Media credentials will not be honored at any other gate. All media must check in at the media entrance before entering the Oakland-Alameda County Coliseum. Individuals and their belongings will be searched upon entry into the stadium.

MEDIA DINING ROOM: Individuals will need to present a valid credential to access the media dining room. The media dining room is located on Level One of the Oakland-Alameda County Coliseum and can be accessed via the press elevator.

PHOTOGRAPHERS: Sideline access for NFL games is limited to photographers and videographers on assignment for a recognized news or sports organization. All field photographers must remain outside the bench areas and outside the yellow border surrounding the playing field. All media (photographers, videographers and sideline reporters) staying on the field during the game must wear a vest which can be obtained at Media Will Call.

POSTGAME INTERVIEWS: Raiders Head Coach Tom Cable conducts his postgame news conference in the interview room adjacent to the Raiders locker room. Selected players will also be brought into the interview room following the game. The opponent's head coach and selected players will be available in the interview room located adjacent to the visitor's locker room.

PRESS BOX, SERVICES: The press box and all broadcast positions are located on Level Three and can be accessed via the press elevator. Programs, lineups, depth charts, statistics and game notes are provided. Game stats are provided at the end of each quarter. Complete team and individual statistics, lineups and substitutions, scoring summary, coaches and players comments and quarter summaries are available after the game. If postgame faxing of final stats or play-by-play is needed, contact a member of the Raiders Public Relations staff. There is a nominal charge for faxing postgame stats, as agreed upon by the Pro Football Writers Association.

BAY AREA MEDIA

NEWSPAPERS

ALAMEDA JOURNAL

Mike Wood

ASSOCIATED PRESS

Janie McCauley Josh Dubow

BAY AREA NEWS GROUP CONTRA COSTA TIMES OAKLAND TRIBUNE

Mike Lefkow (S.E.)
Jon Becker (A.S.E.)
Steve Corkran (Beat)
Jerry McDonald (Beat)
Gary Peterson
Monte Poole
Cam Inman
Carl Steward

DAVIS ENTERPRISE

Bill Galludet (S.E.)

FAIRFIELD DAILY REPUBLIC

Paul Farmer (S.E.) Tony Wade

FRESNO BEE

Matt Lloyd (S.E.) Matt James

MARIN INDEPENDENT JOURNAL

Dave Allen (S.E.)

MARTINEZ NEWS-GAZETTE

Chuck Nan Tod Fierner

MERCED SUN-STAR

James Burns (S.E.)

MODESTO BEE

Brian Clark (S.E.)

NAPA VALLEY REGISTER Marty James (E.S.E.)

Randy Johnson (S.E)

POST NEWSPAPERS

Malaika Bobino (S.E.) Paul Cobb

SACRAMENTO BEE

Bill Bradley (S.E.) Paul Gutierrez (Beat) Victor Contreras Ailene Voisin

SAN FRANCISCO CHRONICLE

Al Saracevic (S.E.) Mark Smoyer (A.S.E.) Vittorio Tafur (Beat) Scott Ostler Gwen Knapp Ray Ratto Bruce Jenkins

SAN FRANCISCO EXAMINER

Dylan Kruse (S.E.) Art Spander Patrick Patterson

SAN JOSE MERCURY NEWS

Bud Geracie (S.E.) Tim Kawakami Mark Purdy

SANTA CRUZ SENTINEL

Julie Jag (S.E.)

SANTA ROSA PRESS DEMOCRAT

Bill Pinella (S.E.) Phil Barber Lowell Cohn Bob Padecky

SPORTS XCHANGE

Frank Cooney
Rick Vacek
Howard Balzer

STOCKTON RECORD

Bob Highfill (S.E.) Scott Linesburgh Sam Smith

TRACY PRESS

Bob Brownne (S.E.)

VACAVILLE REPORTER

Tim Roe (S.E.) Matt Miller

VALLEJO TIMES-HERALD

Derek Wilson (S.E.) Dan Nied

TELEVISION

KGO, Channel 7 (ABC)

Larry Beil Colin Resch Mike Shumann

KPIX, Channel 5 (CBS)

Kim Coyle Dennis O'Donnell Dave Ramezzano Brian Stites

KNTV, Channel 11 (NBC)

Laura Behnke Craig Fierro Raj Mathai Laurence Scott

KTVU, Channel 2 (FOX)

Mark Ibanez Fred Inglis Joe Fonzi Pete Lupetti

Comcast SportsNet Bay Area

Willard Ogan Scott Gourvitz Jaymee Sire Damon Andrews Dave Benz Kate Longworth Henry Wofford

KCRA, Channel 3 (NBC)

Del Rogers

KXTV, Channel 10 (ABC)

Brian May Ryan Yamamoto

KOVR. Channel 13 (CBS)

Cameron Beck

KTXL, Channel 40 (FOX)

Jim Crandell Mark Dempsky

KRON, Channel 4 (Ind.)

Jason Applebaum
Gary Radnich
Vernon Glenn

KICU, Channel 36 (Ind.)

Mike Sklut

KFTY, Channel 50 (Ind.)

Nazy Javid Maria Bremer

RADIO

KITS-LIVE 105 (105.3 FM) KFRC (1550 AM)

FLAGSHIP STATION Doug Harvill Michelle Salvatore

KZSF AM 1370

Reyna Santillan

KCBS (740 AM)

Hal Ramey Steve Bitker

KGO (810 AM)

Rich Walcoff Kevin Radich

KFBK (1530 AM)

Pat Walsh

KHTK (1140 AM)

Grant Napear Sean Cunningham Jodi Bacon Mike Lamb Carmichael Dave

KNBR (680/1050 AM)

Lee Hammer (P.D.)
Patrick Conner
Dan Dibley
Rod Brooks
Paul McCaffrey
Bob Fitzgerald
Brian Murphy
Gary Radnich
Tom Tolbert
Jennifer Violet Kennedy

KTRB XTRA SPORTS (860 AM)

Kevin Barrett (P.D.) Darren Peck Roxy Bernstein

SPORT BYLINE USA

Ron Barr Doug McCormick

2010 NFL Preseason Schedule

(All game times subject to change and are local to the home team site, except for Raiders games, which are Pacific Time.)

(All game times subject to chang	ge and are local to the home team site, except for Haiders games	s, which are Pacific Time.)
Sunday, August 8	HALL OF FAME WEEKEND — AUGUST 7-8 Cincinnati vs. Dallas (Canton, Ohio)	NBC 8:00p (ET)
	WEEK 1 — AUGUST 12-16	
Thursday, August 12	Carolina at Baltimore	
	New Orleans at New England	7:30p (ET)
	Oakland at Dallas	
Friday, August 13	Buffalo at Washington	
	Jacksonville at Philadelphia	
	Kansas City at Atlanta	
Saturday, August 14	Tampa Bay at Miami	
	Detroit at Pittsburgh	
	Cleveland at Green Bay	
	Houston at Arizona	
	Minnesota at St. Louis.	
	Chicago at San Diego	
0	Tennessee at Seattle	
Sunday, August 15	San Francisco at Indianapolis	
Monday August 16	Denver at Cincinnati N.Y. Giants at N.Y. Jets	
Monday, August 16		ESFN 6.00p (E1)
	WEEK 2 — AUGUST 19-23	
Thursday, August 19	New England at Atlanta	FOX 8:00p (E1)
F:1 4 100	Indianapolis at Buffalo (Toronto, Ontario)	
Friday, August 20	Philadelphia at Cincinnati	
Saturday, August 21	Baltimore at Washington	7:00p (E1)
	Pittsburgh at N.Y. Giants	7:20° (ET)
	Kansas City at Tampa Bay	
	St. Louis at Cleveland	
	Houston at New Orleans	7:00p (CT)
	NY Jets at Carolina	
	Oakland at Chicago	
	Dallas at San Diego	
	Detroit at Denver	
	Green Bay at Seattle	
Sunday, August 22	Minnesota at San Francisco	
Monday, August 23	Arizona at Tennessee	
	WEEK 3 — AUGUST 26-29	
Thursday, August 26	Indianapolis at Green Bay	ESPN 7:00p (CT)
marsaay, August 20	St. Louis at New England	
Friday, August 27	San Diego at New Orleans	
. naay, nagaot 27	Atlanta at Miami	
	Washington at NY Jets	
	Philadelphia at Kansas City	
Saturday, August 28	Dallas at Houston	
,, ,	Cleveland at Detroit	5:30p (ET)
	Cincinnati at Buffalo	6:30p (ET)
	Jacksonville at Tampa Bay	7:30p (ET)
	N.Y. Giants at Baltimore	7:30p (ET)
	Seattle at Minnesota	
	Tennessee at Carolina	
	Arizona at Chicago	
	San Francisco at Oakland	
Sunday, August 29	Pittsburgh at Denver	FOX 6:00p (MT)
	WEEK 4 — SEPTEMBER 2	
Thursday, September 2	Buffalo at Detroit	7:00p (ET)
	Cincinnati at Indianapolis	7:00p (ET)
	New England at N.Y. Giants	7:00p (ET)
	Atlanta at Jacksonville	
	Carolina at Pittsburgh	7:30p (ET)
	N.Y. Jets at Philadelphia	
	Baltimore at St. Louis	
	Chicago at Cleveland	
	Denver at Minnesota	
	Green Bay at Kansas City	
	Miami at Dallas	
	New Orleans at Tennessee	
	Tampa Bay at Houston	
	San Diego at San Francisco	7:00p (PT)
	Seattle at Oakland	
	Washington at Arizona	/:uup (MST)

2010 NFL REGULAR SEASON SCHEDULE

THURSDAY, SEPTEMBER 9	SUNDAY, OCTOBER 3
(FIRST WEEKEND)	(FOURTH WEEKEND)
MINNESOTA AT NEW ORLEANS 7:30p (CT)	(BYES: DALLAS, KANSAS CITY, MINNESOTA, TAMPA BAY)
SUNDAY, SEPTEMBER 12	SAN FRANCISCO AT ATLANTA
MIAMI AT BUFFALO1:00p (ET)	CINCINNATI AT CLEVELAND
DETROIT AT CHICAGO12:00p (CT)	DETROIT AT GREEN BAY
INDIANAPOLIS AT HOUSTON	CAROLINA AT NEW ORLEANS
DENVER AT JACKSONVILLE	BALTIMORE AT PITTSBURGH 1:00p (ET)
CINCINNATI AT NEW ENGLAND	SEATTLE AT ST. LOUIS
CAROLINA AT NEW YORK GIANTS	DENVER AT TENNESSEE
ATLANTA AT PITTSBURGH	INDIANAPOLIS AT JACKSONVILLE 4:05p (ET)
OAKLAND AT TENNESSEE	HOUSTON AT OAKLAND
GREEN BAY AT PHILADELPHIA 4:15p (ET)	WASHINGTON AT PHILADELPHIA 4:15p (ET)
ARIZONA AT ST. LOUIS	ARIZONA AT SAN DIEGO 1:15p (PT)
SAN FRANCISCO AT SEATTLE	CHICAGO AT NEW YORK GIANTS 8:20p (ET)
DALLAS AT WASHINGTON	MONDAY, OCTOBER 4
, , ,	NEW ENGLAND AT MIAMI 8:30p (ET)
MONDAY, SEPTEMBER 13	SUNDAY, OCTOBER 10
BALTIMORE AT NEW YORK JETS	(FIFTH WEEKEND)
	(BYES: MIAMI, NEW ENGLAND, PITTSBURGH, SEATTLE)
SUNDAY, SEPTEMBER 19	DENVER AT BALTIMORE
(SECOND WEEKEND)	JACKSONVILLE AT BUFFALO 1:00p (ET)
ARIZONA AT ATLANTA	CHICAGO AT CAROLINA 1:00p (ET)
TAMPA BAY AT CAROLINA	TAMPA BAY AT CINCINNATI 1:00p (ET)
KANSAS CITY AT CLEVELAND 1:00p (ET)	ATLANTA AT CLEVELAND 1:00p (ET)
CHICAGO AT DALLAS	ST. LOUIS AT DETROIT 1:00p (ET)
PHILADELPHIA AT DETROIT	KANSAS CITY AT INDIANAPOLIS1:00p (ET)
BUFFALO AT GREEN BAY 12:00p (CT)	NEW YORK GIANTS AT HOUSTON 12:00p (CT)
MIAMI AT MINNESOTA	GREEN BAY AT WASHINGTON 1:00p (ET)
PITTSBURGH AT TENNESSEE	NEW ORLEANS AT ARIZONA 1:05p (MST)
SEATTLE AT DENVER2:05p (MT)	TENNESSEE AT DALLAS
ST. LOUIS AT OAKLAND1:05p (PT)	SAN DIEGO AT OAKLAND
NEW ENGLAND AT NEW YORK JETS 4:15p (ET)	PHILADELPHIA AT SAN FRANCISCO 5:20p (PT)
JACKSONVILLE AT SAN DIEGO 1:15p (PT)	MONDAY, OCTOBER 11
HOUSTON AT WASHINGTON 4:15p (ET)	MINNESOTA AT NEW YORK JETS 8:30p (ET)
N.Y. GIANTS AT INDIANAPOLIS 8:20p (ET)	SUNDAY, OCTOBER 17
MONDAY, SEPTEMBER 20	(SIXTH WEEKEND)
NEW ORLEANS AT SAN FRANCISCO 5:30p (PT)	(BYES: ARIZONA, BUFFALO, CAROLINA, CINCINNATI)
SUNDAY, SETPEMBER 26	SEATTLE AT CHICAGO
(THIRD WEEKEND)	MIAMI AT GREEN BAY
CLEVELAND AT BALTIMORE 1:00p (ET)	KANSAS CITY AT HOUSTON
CINCINNATI AT CAROLINA1:00p (ET)	BALTIMORE AT NEW ENGLAND 1:00p (ET)
DALLAS AT HOUSTON 12:00p (CT)	DETROIT AT NEW YORK GIANTS 1:00p (ET)
SAN FRANCISCO AT KANSAS CITY 12:00p (CT)	ATLANTA AT PHILADELPHIA
DETROIT AT MINNESOTA 12:00p (CT)	SAN DIEGO AT ST. LOUIS
BUFFALO AT NEW ENGLAND 1:00p (ET)	NEW ORLEANS AT TAMPA BAY
ATLANTA AT NEW ORLEANS 12:00p (CT)	NEW YORK JETS AT DENVER
TENNESSEE AT NEW YORK GIANTS 1:00p (ET)	OAKLAND AT SAN FRANCISCO1:05p (PT)
PITTSBURGH AT TAMPA BAY	DALLAS AT MINNESOTA
PHILADELPHIA AT JACKSONVILLE 4:05p (ET)	INDIANAPOLIS AT WASHINGTON 8:20p (ET)
WASHINGTON AT ST. LOUIS	MONDAY, OCTOBER 18
INDIANAPOLIS AT DENVER	TENNESSEE AT JACKSONVILLE 8:30p (ET)
SAN DIEGO AT SEATTLE	TENNICOSEE AT OACHGONVILLE 6.30p (E1)
NEW YORK JETS AT MIAMI 8:20p (ET)	
MONDAY, SEPTEMBER 27	
CDEEN DAY AT CHICAGO 7:205 (CT)	

GREEN BAY AT CHICAGO 7:30p (CT)

SUNDAY, OCTOBER 24 (SEVENTH WEEKEND)

(BYES: DETROIT, HOUSTON, INDIANPOLIS,

NEW YORK JETS)		
CINCINNATI AT ATLANTA 1:00p (ET)		
BUFFALO AT BALTIMORE		
SAN FRANCISCO AT CAROLINA 1:00p (ET)		
WASHINGTON AT CHICAGO 12:00p (CT)		
JACKSONVILLE AT KANSAS CITY 12:00p (CT)		
PITTSBURGH AT MIAMI 1:00p (ET)		
CLEVELAND AT NEW ORLEANS 12:00p (CT)		
ST. LOUIS AT TAMPA BAY 1:00p (ET)		
PHILADELPHIA AT TENNESSEE 12:00p (CT)		
ARIZONA AT SEATTLE 1:05p (PT)		
NEW ENGLAND AT SAN DIEGO		
OAKLAND AT DENVER1:15p (PT)		
MINNESOTA AT GREEN BAY 7:20p (CT)		
MONDAY, OCTOBER 25		
NEW YORK GIANTS AT DALLAS 7:30p (CT)		
SUNDAY, OCTOBER 31		
(EIGHTH WEEKEND)		
(BYES: ATLANTA, BALTIMORE, CHICAGO, CLEVELAND,		
NEW YORK GIANTS, PHILADELPHIA)		
MIAMI AT CINCINNATI		
JACKSONVILLE AT DALLAS 12:00p (CT)		
WASHINGTON AT DETROIT 1:00p (ET)		
BUFFALO AT KANSAS CITY 12:00p (CT)		
GREEN BAY AT NEW YORK JETS 1:00p (ET)		
CAROLINA AT ST. LOUIS		
DENVER AT SAN FRANCISCO (LONDON)5:00p (GMT)		
TENNESSEE AT SAN DIEGO 1:05p (PT)		
MINNESOTA AT NEW ENGLAND 4:15p (ET)		
SEATTLE AT OAKLAND		
TAMPA BAY AT ARIZONA		
PITTSBURGH AT NEW ORLEANS 7:20p (CT)		
MONDAY, NOVEMBER 1		
- , -		
HOUSTON AT INDIANAPOLIS 8:30p (ET)		
SUNDAY, NOVEMBER 7		
(NINTH WEEKEND)		
(BYES: DENVER, JACKSONVILLE, ST. LOUIS,		
SAN FRANCISCO, TENNESSEE, WASHINGTON)		
TAMPA BAY AT ATLANTA 1:00p (ET)		
MIAMI AT BALTIMORE1:00p (ET)		
CHICAGO AT BUFFALO (TORONTO) 1:00p (ET)		
NEW ORLEANS AT CAROLINA 1:00p (ET)		
NEW ENGLAND AT CLEVELAND		
NEW YORK JETS AT DETROIT 1:00p (ET)		
SAN DIEGO AT HOUSTON		
ARIZONA AT MINNESOTA		
NEW YORK GIANTS AT SEATTLE 1:05p (PT)		
INDIANAPOLIS AT PHILADELPHIA 4:15p (ET)		
KANSAS CITY AT OAKLAND1:15p (PT)		
DALLAS AT GREEN BAY		
MONDAY, NOVEMBER 8		
PITTSBURGH AT CINCINNATI 8:30p (ET)		
, ,		

THURSDAY, NOVEMBER 11 (TENTH WEEKEND)

(TENTH WEEKEND)
(BYES: GREEN BAY, NEW ORLEANS, OAKLAND , SAN DIEGO)
BALTIMORE AT ATLANTA 8:20p (ET)
SUNDAY, NOVEMBER 14
DETROIT AT BUFFALO 1:00p (ET)
MINNESOTA AT CHICAGO
NEW YORK JETS AT CLEVELAND 1:00p (ET)
CINCINNATI AT INDIANAPOLIS 1:00p (ET)
HOUSTON AT JACKSONVILLE 1:00p (ET)
TENNESSEE AT MIAMI
CAROLINA AT TAMPA BAY 1:00p (ET)
KANSAS CITY AT DENVER 2:05p (MT)
DALLAS AT NEW YORK GIANTS 4:15p (ET)
SEATTLE AT ARIZONA 2:15p (MT)
ST. LOUIS AT SAN FRANCISCO 1:15p (PT)
NEW ENGLAND AT PITTSBURGH 8:20p (ET)
MONDAY, NOVEMBER 15
PHILADELPHIA AT WASHINGTON 8:30p (ET)
THURSDAY, NOVEMBER 18
(ELEVENTH WEEKEND)*
CHICAGO AT MIAMI 8:20p (ET)
SUNDAY, NOVEMBER 21
· · · · · · · · · · · · · · · · · · ·
BALTIMORE AT CAROLINA
BUFFALO AT CINCINNATI
DETROIT AT DALLAS
CLEVELAND AT JACKSONVILLE 1:00p (ET)
ARIZONA AT KANSAS CITY
GREEN BAY AT MINNESOTA 12:00p (CT)
HOUSTON AT NEW YORK JETS 1:00p (ET)
OAKLAND AT PITTSBURGH10:00a (PT)
WASHINGTON AT TENNESSEE 12:00p (CT)
SEATTLE AT NEW ORLEANS 3:05p (CT)
ATLANTA AT ST. LOUIS
TAMPA BAY AT SAN FRANCISCO 1:05p (PT)
INDIANAPOLIS AT NEW ENGLAND 4:15p (ET)
NEW YORK GIANTS AT PHILADELPHIA* 8:20p (ET)
MONDAY, NOVEMBER 22
DENVER AT SAN DIEGO
THURSDAY, NOVEMBER 25
(TWELFTH WEEKEND)*
NEW ENGLAND AT DETROIT
NEW ORLEANS AT DALLAS 3:15p (CT)
CINCINNATI AT NEW YORK JETS 8:20p (ET)
SUNDAY, NOVEMBER 28
GREEN BAY AT ATLANTA 1:00p (ET)
TAMPA BAY AT BALTIMORE 1:00p (ET)
PITTSBURGH AT BUFFALO 1:00p (ET)
PHILADELPHIA AT CHICAGO
CAROLINA AT CLEVELAND
TENNESSEE AT HOUSTON
JACKSONVILLE AT NEW YORK GIANTS 12:00p (CT)
MINNESOTA AT WASHINGTON
KANSAS CITY AT SEATTLE
MIAMI AT OAKLAND1:05p (PT)
ST. LOUIS AT DENVER
SAN DIEGO AT INDIANAPOLIS* 8:20p (ET)
MONDAY, NOVEMBER 29
SAN FRANCISCO AT ARIZONA 6:30p (MT)

THURSDAY, DECEMBER 2	THURSDAY, DECEMBER 23
(THIRTEENTH WEEKEND)	(SIXTEENTH WEEKEND)
HOUSTON AT PHILADELPHIA 8:20p (ET)	CAROLINA AT PITTSBURGH 8:20p (ET)
SUNDAY, DECEMBER 5	SATURDAY, DECEMBER 25
NEW ORLEANS AT CINCINNATI1:00p (ET)	DALLAS AT ARIZONA
CHICAGO AT DETROIT 1:00p (ET)	SUNDAY, DECEMBER 26
SAN FRANCISCO AT GREEN BAY 12:00p (CT)	NEW ENGLAND AT BUFFALO 1:00p (ET)
DENVER AT KANSAS CITY	NEW YORK JETS AT CHICAGO 12:00p (CT)
CLEVELAND AT MIAMI 1:00p (ET)	BALTIMORE AT CLEVELAND
BUFFALO AT MINNESOTA 12:00p (CT)	WASHINGTON AT JACKSONVILLE 1:00p (ET)
WASHINGTON AT NEW YORK GIANTS 1:00p (ET)	TENNESSEE AT KANSAS CITY
ATLANTA AT TAMPA BAY	DETROIT AT MIAMI 1:00p (ET)
JACKSONVILLE AT TENNESSEE	MINNESOTA AT PHILADELPHIA1:00p (ET)
OAKLAND AT SAN DIEGO	SAN FRANCISCO AT ST. LOUIS 12:00p (CT)
DALLAS AT INDIANAPOLIS	SEATTLE AT TAMPA BAY 1:00p (ET)
CAROLINA AT SEATTLE	HOUSTON AT DENVER 2:05p (MT)
PITTSBURGH AT BALTIMORE* 8:20p (ET)	INDIANAPOLIS AT OAKLAND1:05p (PT)
, , ,	NEW YORK GIANTS AT GREEN BAY 3:15p (CT)
MONDAY, DECEMBER 6	SAN DIEGO AT CINCINNATI*8:20p (ET)
NEW YORK JETS AT NEW ENGLAND 8:30p (ET)	MONDAY, DECEMBER 27
THURSDAY, DECEMBER 9	NEW ORLEANS AT ATLANTA 8:30p (ET)
(FOURTEENTH WEEKEND)	SUNDAY, JANUARY 2
INDIANAPOLIS AT TENNESSEE7:20p (CT)	(SEVENTEENTH WEEKEND)**
SUNDAY, DECEMBER 12	CAROLINA AT ATLANTA 1:00p (ET)
NEW ENGLAND AT CHICAGO	CINCINNATI AT BALTIMORE1:00p (ET)
CLEVELAND AT BUFFALO	PITTSBURGH AT CLEVELAND 1:00p (ET)
CINCINNATI AT PITTSBURGH	MINNESOTA AT DETROIT
TAMPA BAY AT WASHINGTON	CHICAGO AT GREEN BAY
GREEN BAY AT DETROIT	TENNESSEE AT INDIANAPOLIS 1:00p (ET)
NEW YORK GIANTS AT MINNESOTA 12:00p (CT)	OAKLAND AT KANSAS CITY10:00a (PT)
ATLANTA AT CAROLINA	MIAMI AT NEW ENGLAND
ST. LOUIS AT NEW ORLEANS	TAMPA BAY AT NEW ORLEANS
31. LOUIS AT NEW ORLEANS	TAMPA DAT AT NEW URLEANS 12.000 (CT)
SEATTLE AT SAN FRANCISCO	BUFFALO AT NEW YORK JETS 12:00p (CT)
SEATTLE AT SAN FRANCISCO 1:05p (PT)	BUFFALO AT NEW YORK JETS 1:00p (ET)
SEATTLE AT SAN FRANCISCO 1:05p (PT) DENVER AT ARIZONA. 2:15p (MT) MIAMI AT NEW YORK JETS 4:15p (ET) KANSAS CITY AT SAN DIEGO 1:15p (PT)	BUFFALO AT NEW YORK JETS 1:00p (ET) DALLAS AT PHILADELPHIA 1:00p (ET) NEW YORK GIANTS AT WASHINGTON 1:00p (ET) SAN DIEGO AT DENVER 2:15p (MT)
SEATTLE AT SAN FRANCISCO 1:05p (PT) DENVER AT ARIZONA. 2:15p (MT) MIAMI AT NEW YORK JETS 4:15p (ET)	BUFFALO AT NEW YORK JETS 1:00p (ET) DALLAS AT PHILADELPHIA 1:00p (ET) NEW YORK GIANTS AT WASHINGTON 1:00p (ET) SAN DIEGO AT DENVER 2:15p (MT) ARIZONA AT SAN FRANCISCO 1:15p (PT)
SEATTLE AT SAN FRANCISCO 1:05p (PT) DENVER AT ARIZONA. 2:15p (MT) MIAMI AT NEW YORK JETS 4:15p (ET) KANSAS CITY AT SAN DIEGO 1:15p (PT)	BUFFALO AT NEW YORK JETS 1:00p (ET) DALLAS AT PHILADELPHIA 1:00p (ET) NEW YORK GIANTS AT WASHINGTON 1:00p (ET) SAN DIEGO AT DENVER 2:15p (MT)
SEATTLE AT SAN FRANCISCO 1:05p (PT) DENVER AT ARIZONA. 2:15p (MT) MIAMI AT NEW YORK JETS 4:15p (ET) KANSAS CITY AT SAN DIEGO 1:15p (PT) PHILADELPHIA AT DALLAS* 7:20p (CT)	BUFFALO AT NEW YORK JETS 1:00p (ET) DALLAS AT PHILADELPHIA 1:00p (ET) NEW YORK GIANTS AT WASHINGTON 1:00p (ET) SAN DIEGO AT DENVER. 2:15p (MT) ARIZONA AT SAN FRANCISCO 1:15p (PT) ST. LOUIS AT SEATTLE 1:15p (PT)
SEATTLE AT SAN FRANCISCO 1:05p (PT) DENVER AT ARIZONA. 2:15p (MT) MIAMI AT NEW YORK JETS 4:15p (ET) KANSAS CITY AT SAN DIEGO 1:15p (PT) PHILADELPHIA AT DALLAS* 7:20p (CT) MONDAY, DECEMBER 13	BUFFALO AT NEW YORK JETS 1:00p (ET) DALLAS AT PHILADELPHIA 1:00p (ET) NEW YORK GIANTS AT WASHINGTON 1:00p (ET) SAN DIEGO AT DENVER 2:15p (MT) ARIZONA AT SAN FRANCISCO 1:15p (PT) ST. LOUIS AT SEATTLE 1:15p (PT) NOTE:
SEATTLE AT SAN FRANCISCO 1:05p (PT) DENVER AT ARIZONA. 2:15p (MT) MIAMI AT NEW YORK JETS 4:15p (ET) KANSAS CITY AT SAN DIEGO 1:15p (PT) PHILADELPHIA AT DALLAS* 7:20p (CT) MONDAY, DECEMBER 13 BALTIMORE AT HOUSTON 7:30p (CT)	BUFFALO AT NEW YORK JETS 1:00p (ET) DALLAS AT PHILADELPHIA 1:00p (ET) NEW YORK GIANTS AT WASHINGTON 1:00p (ET) SAN DIEGO AT DENVER. 2:15p (MT) ARIZONA AT SAN FRANCISCO 1:15p (PT) ST. LOUIS AT SEATTLE 1:15p (PT)
SEATTLE AT SAN FRANCISCO 1:05p (PT) DENVER AT ARIZONA. 2:15p (MT) MIAMI AT NEW YORK JETS 4:15p (ET) KANSAS CITY AT SAN DIEGO 1:15p (PT) PHILADELPHIA AT DALLAS* 7:20p (CT) MONDAY, DECEMBER 13 BALTIMORE AT HOUSTON 7:30p (CT) THURSDAY, DECEMBER 16	BUFFALO AT NEW YORK JETS 1:00p (ET) DALLAS AT PHILADELPHIA 1:00p (ET) NEW YORK GIANTS AT WASHINGTON 1:00p (ET) SAN DIEGO AT DENVER 2:15p (MT) ARIZONA AT SAN FRANCISCO 1:15p (PT) ST. LOUIS AT SEATTLE 1:15p (PT) NOTE: *— Sunday night games in Weeks 11-16 subject to change.
SEATTLE AT SAN FRANCISCO 1:05p (PT) DENVER AT ARIZONA. 2:15p (MT) MIAMI AT NEW YORK JETS 4:15p (ET) KANSAS CITY AT SAN DIEGO 1:15p (PT) PHILADELPHIA AT DALLAS* 7:20p (CT) MONDAY, DECEMBER 13 BALTIMORE AT HOUSTON 7:30p (CT) THURSDAY, DECEMBER 16 (FIFTEENTH WEEKEND)	BUFFALO AT NEW YORK JETS 1:00p (ET) DALLAS AT PHILADELPHIA 1:00p (ET) NEW YORK GIANTS AT WASHINGTON 1:00p (ET) SAN DIEGO AT DENVER 2:15p (MT) ARIZONA AT SAN FRANCISCO 1:15p (PT) ST. LOUIS AT SEATTLE 1:15p (PT) NOTE: *— Sunday night games in Weeks 11-16 subject to change.
SEATTLE AT SAN FRANCISCO 1:05p (PT) DENVER AT ARIZONA. 2:15p (MT) MIAMI AT NEW YORK JETS 4:15p (ET) KANSAS CITY AT SAN DIEGO 1:15p (PT) PHILADELPHIA AT DALLAS* 7:20p (CT) MONDAY, DECEMBER 13 BALTIMORE AT HOUSTON 7:30p (CT) THURSDAY, DECEMBER 16 (FIFTEENTH WEEKEND) SAN FRANCISCO AT SAN DIEGO 5:20p (PT)	BUFFALO AT NEW YORK JETS 1:00p (ET) DALLAS AT PHILADELPHIA 1:00p (ET) NEW YORK GIANTS AT WASHINGTON 1:00p (ET) SAN DIEGO AT DENVER. 2:15p (MT) ARIZONA AT SAN FRANCISCO 1:15p (PT) ST. LOUIS AT SEATTLE. 1:15p (PT) NOTE: *— Sunday night games in Weeks 11-16 subject to change. **— Sunday night game in Week 17 TBD POSTSEASON
SEATTLE AT SAN FRANCISCO 1:05p (PT) DENVER AT ARIZONA. 2:15p (MT) MIAMI AT NEW YORK JETS 4:15p (ET) KANSAS CITY AT SAN DIEGO 1:15p (PT) PHILADELPHIA AT DALLAS* 7:20p (CT) MONDAY, DECEMBER 13 BALTIMORE AT HOUSTON 7:30p (CT) THURSDAY, DECEMBER 16 (FIFTEENTH WEEKEND) SAN FRANCISCO AT SAN DIEGO 5:20p (PT) SUNDAY, DECEMBER 19	BUFFALO AT NEW YORK JETS 1:00p (ET) DALLAS AT PHILADELPHIA 1:00p (ET) NEW YORK GIANTS AT WASHINGTON 1:00p (ET) SAN DIEGO AT DENVER 2:15p (MT) ARIZONA AT SAN FRANCISCO 1:15p (PT) ST. LOUIS AT SEATTLE 1:15p (PT) NOTE: *— Sunday night games in Weeks 11-16 subject to change. **— Sunday night game in Week 17 TBD POSTSEASON Saturday, January 8 AFC and NFC Wild Card Playoffs
SEATTLE AT SAN FRANCISCO	BUFFALO AT NEW YORK JETS 1:00p (ET) DALLAS AT PHILADELPHIA 1:00p (ET) NEW YORK GIANTS AT WASHINGTON 1:00p (ET) SAN DIEGO AT DENVER 2:15p (MT) ARIZONA AT SAN FRANCISCO 1:15p (PT) ST. LOUIS AT SEATTLE 1:15p (PT) NOTE: *— Sunday night games in Weeks 11-16 subject to change. **— Sunday night game in Week 17 TBD POSTSEASON Saturday, January 8 AFC and NFC Wild Card Playoffs (NBC)
SEATTLE AT SAN FRANCISCO	BUFFALO AT NEW YORK JETS 1:00p (ET) DALLAS AT PHILADELPHIA 1:00p (ET) NEW YORK GIANTS AT WASHINGTON 1:00p (ET) SAN DIEGO AT DENVER 2:15p (MT) ARIZONA AT SAN FRANCISCO 1:15p (PT) ST. LOUIS AT SEATTLE 1:15p (PT) NOTE: *— Sunday night games in Weeks 11-16 subject to change. **— Sunday night game in Week 17 TBD POSTSEASON Saturday, January 8 AFC and NFC Wild Card Playoffs (NBC) Sunday, January 9 AFC and NFC Wild Card Playoffs
SEATTLE AT SAN FRANCISCO	BUFFALO AT NEW YORK JETS 1:00p (ET) DALLAS AT PHILADELPHIA 1:00p (ET) NEW YORK GIANTS AT WASHINGTON 1:00p (ET) SAN DIEGO AT DENVER 2:15p (MT) ARIZONA AT SAN FRANCISCO 1:15p (PT) ST. LOUIS AT SEATTLE 1:15p (PT) NOTE: * — Sunday night games in Weeks 11-16 subject to change. ** — Sunday night game in Week 17 TBD POSTSEASON Saturday, January 8 AFC and NFC Wild Card Playoffs (NBC) Sunday, January 9 AFC and NFC Wild Card Playoffs (CBS and FOX)
SEATTLE AT SAN FRANCISCO	BUFFALO AT NEW YORK JETS 1:00p (ET) DALLAS AT PHILADELPHIA 1:00p (ET) NEW YORK GIANTS AT WASHINGTON 1:00p (ET) SAN DIEGO AT DENVER. 2:15p (MT) ARIZONA AT SAN FRANCISCO 1:15p (PT) ST. LOUIS AT SEATTLE 1:15p (PT) NOTE: *— Sunday night games in Weeks 11-16 subject to change. **— Sunday night game in Week 17 TBD POSTSEASON Saturday, January 8 AFC and NFC Wild Card Playoffs (NBC) Sunday, January 9 AFC and NFC Wild Card Playoffs (CBS and FOX) Saturday, January 15 AFC and NFC Divisional Playoffs
SEATTLE AT SAN FRANCISCO	BUFFALO AT NEW YORK JETS 1:00p (ET) DALLAS AT PHILADELPHIA 1:00p (ET) NEW YORK GIANTS AT WASHINGTON 1:00p (ET) SAN DIEGO AT DENVER. 2:15p (MT) ARIZONA AT SAN FRANCISCO 1:15p (PT) ST. LOUIS AT SEATTLE 1:15p (PT) NOTE: *— Sunday night games in Weeks 11-16 subject to change. **— Sunday night game in Week 17 TBD POSTSEASON Saturday, January 8 AFC and NFC Wild Card Playoffs (NBC) Sunday, January 9 AFC and NFC Wild Card Playoffs (CBS and FOX) Saturday, January 15 AFC and NFC Divisional Playoffs (CBS and FOX)
SEATTLE AT SAN FRANCISCO	BUFFALO AT NEW YORK JETS 1:00p (ET) DALLAS AT PHILADELPHIA 1:00p (ET) NEW YORK GIANTS AT WASHINGTON 1:00p (ET) SAN DIEGO AT DENVER 2:15p (MT) ARIZONA AT SAN FRANCISCO 1:15p (PT) ST. LOUIS AT SEATTLE 1:15p (PT) NOTE: *— Sunday night games in Weeks 11-16 subject to change. **— Sunday night game in Week 17 TBD POSTSEASON Saturday, January 8 AFC and NFC Wild Card Playoffs (NBC) Sunday, January 9 AFC and NFC Wild Card Playoffs (CBS and FOX) Saturday, January 15 AFC and NFC Divisional Playoffs (CBS and FOX) Sunday, January 16 AFC and NFC Divisional Playoffs
SEATTLE AT SAN FRANCISCO	BUFFALO AT NEW YORK JETS 1:00p (ET) DALLAS AT PHILADELPHIA 1:00p (ET) NEW YORK GIANTS AT WASHINGTON 1:00p (ET) SAN DIEGO AT DENVER. 2:15p (MT) ARIZONA AT SAN FRANCISCO 1:15p (PT) ST. LOUIS AT SEATTLE 1:15p (PT) NOTE: *— Sunday night games in Weeks 11-16 subject to change. **— Sunday night game in Week 17 TBD POSTSEASON Saturday, January 8 AFC and NFC Wild Card Playoffs (NBC) Sunday, January 9 AFC and NFC Wild Card Playoffs (CBS and FOX) Saturday, January 15 AFC and NFC Divisional Playoffs (CBS and FOX)
SEATTLE AT SAN FRANCISCO	BUFFALO AT NEW YORK JETS 1:00p (ET) DALLAS AT PHILADELPHIA 1:00p (ET) NEW YORK GIANTS AT WASHINGTON 1:00p (ET) SAN DIEGO AT DENVER 2:15p (MT) ARIZONA AT SAN FRANCISCO 1:15p (PT) ST. LOUIS AT SEATTLE 1:15p (PT) NOTE: *— Sunday night games in Weeks 11-16 subject to change. **— Sunday night game in Week 17 TBD POSTSEASON Saturday, January 8 AFC and NFC Wild Card Playoffs (NBC) Sunday, January 9 AFC and NFC Wild Card Playoffs (CBS and FOX) Saturday, January 15 AFC and NFC Divisional Playoffs (CBS and FOX) Sunday, January 16 AFC and NFC Divisional Playoffs (CBS and FOX)
SEATTLE AT SAN FRANCISCO	BUFFALO AT NEW YORK JETS 1:00p (ET) DALLAS AT PHILADELPHIA 1:00p (ET) NEW YORK GIANTS AT WASHINGTON 1:00p (ET) SAN DIEGO AT DENVER 2:15p (MT) ARIZONA AT SAN FRANCISCO 1:15p (PT) ST. LOUIS AT SEATTLE 1:15p (PT) NOTE: *— Sunday night games in Weeks 11-16 subject to change. **— Sunday night game in Week 17 TBD POSTSEASON Saturday, January 8 AFC and NFC Wild Card Playoffs (NBC) Sunday, January 9 AFC and NFC Wild Card Playoffs (CBS and FOX) Saturday, January 15 AFC and NFC Divisional Playoffs (CBS and FOX) Sunday, January 16 AFC and NFC Divisional Playoffs (CBS and FOX) Sunday, January 23 AFC and NFC Championship Games
SEATTLE AT SAN FRANCISCO	BUFFALO AT NEW YORK JETS 1:00p (ET) DALLAS AT PHILADELPHIA 1:00p (ET) NEW YORK GIANTS AT WASHINGTON 1:00p (ET) SAN DIEGO AT DENVER. 2:15p (MT) ARIZONA AT SAN FRANCISCO 1:15p (PT) ST. LOUIS AT SEATTLE 1:15p (PT) NOTE: *— Sunday night games in Weeks 11-16 subject to change. **— Sunday night game in Week 17 TBD POSTSEASON Saturday, January 8 AFC and NFC Wild Card Playoffs (NBC) Sunday, January 9 AFC and NFC Wild Card Playoffs (CBS and FOX) Saturday, January 15 AFC and NFC Divisional Playoffs (CBS and FOX) Sunday, January 16 AFC and NFC Divisional Playoffs (CBS and FOX) Sunday, January 23 AFC and NFC Championship Games (CBS and FOX)
SEATTLE AT SAN FRANCISCO	BUFFALO AT NEW YORK JETS 1:00p (ET) DALLAS AT PHILADELPHIA 1:00p (ET) NEW YORK GIANTS AT WASHINGTON 1:00p (ET) SAN DIEGO AT DENVER. 2:15p (MT) ARIZONA AT SAN FRANCISCO 1:15p (PT) ST. LOUIS AT SEATTLE 1:15p (PT) NOTE: *— Sunday night games in Weeks 11-16 subject to change. **— Sunday night game in Week 17 TBD POSTSEASON Saturday, January 8 AFC and NFC Wild Card Playoffs (NBC) Sunday, January 9 AFC and NFC Divisional Playoffs (CBS and FOX) Sunday, January 16 AFC and NFC Divisional Playoffs (CBS and FOX) Sunday, January 23 AFC and NFC Divisional Playoffs (CBS and FOX) Sunday, January 23 AFC and NFC Championship Games (CBS and FOX) Sunday, January 30 AFC-NFC Pro Bowl in Hawaii (FOX)
SEATTLE AT SAN FRANCISCO	BUFFALO AT NEW YORK JETS 1:00p (ET) DALLAS AT PHILADELPHIA 1:00p (ET) NEW YORK GIANTS AT WASHINGTON 1:00p (ET) SAN DIEGO AT DENVER. 2:15p (MT) ARIZONA AT SAN FRANCISCO 1:15p (PT) ST. LOUIS AT SEATTLE 1:15p (PT) NOTE: *— Sunday night games in Weeks 11-16 subject to change. **— Sunday night game in Week 17 TBD POSTSEASON Saturday, January 8 AFC and NFC Wild Card Playoffs (NBC) Sunday, January 9 AFC and NFC Wild Card Playoffs (CBS and FOX) Saturday, January 15 AFC and NFC Divisional Playoffs (CBS and FOX) Sunday, January 16 AFC and NFC Divisional Playoffs (CBS and FOX) Sunday, January 23 AFC and NFC Divisional Playoffs (CBS and FOX) Sunday, January 30 AFC and NFC Championship Games (CBS and FOX) Sunday, January 30 AFC-NFC Pro Bowl in Hawaii (FOX) Sunday, February 6 Super Bowl XLV in North Texas
SEATTLE AT SAN FRANCISCO	BUFFALO AT NEW YORK JETS 1:00p (ET) DALLAS AT PHILADELPHIA 1:00p (ET) NEW YORK GIANTS AT WASHINGTON 1:00p (ET) SAN DIEGO AT DENVER. 2:15p (MT) ARIZONA AT SAN FRANCISCO 1:15p (PT) ST. LOUIS AT SEATTLE 1:15p (PT) NOTE: *— Sunday night games in Weeks 11-16 subject to change. **— Sunday night game in Week 17 TBD POSTSEASON Saturday, January 8 AFC and NFC Wild Card Playoffs (NBC) Sunday, January 9 AFC and NFC Wild Card Playoffs (CBS and FOX) Saturday, January 15 AFC and NFC Divisional Playoffs (CBS and FOX) Sunday, January 16 AFC and NFC Divisional Playoffs (CBS and FOX) Sunday, January 23 AFC and NFC Divisional Playoffs (CBS and FOX) Sunday, January 30 AFC and NFC Championship Games (CBS and FOX) Sunday, January 30 AFC-NFC Pro Bowl in Hawaii (FOX) Sunday, February 6 Super Bowl XLV in North Texas

THE GREATNESS OF THE RAIDERS WILL CONTINUE IN ITS FUTURE









COMMITMENT TO EXCELLENCE